KENTUCK

2015-16 WOMEN'S BASKETBALL MEDIA GUIDE

IN THE LAST SIX YEARS

KENTUCKY HAS:





- 13 NCAA Tournament wins.
- FOUR Sweet 16 appearances.
- THREE Elite Eight finishes.
- **161-49** (76.7%) overall record.
- Won an average of **26.8** games per season.
- Ranked in the AP poll **197** times, including a current school-record **103** straight weeks.
- Defeated **31** ranked teams, including **14** in the top 10.
- Upset **15** higher-ranked teams, including **10** in the top 10.
- Won the **SEC** regular-season title.
- **89-10** (89.9%) record in Memorial Coliseum.
- FOUR SEC Player of the Year award winners.
- TWO SEC Freshman of the Year award winners.
- TWO SEC Co-6th Player of the Year and ONE SEC 6th Player of the Year award winners.















On, on, U of K
we are right
for the **fight** today

Hold that ball and hit that line;

Ev'ry Wildcat star will **shine**

We'll fight, fight, fight for the blue and white

As we roll to that **goal**, Varsity,

And we'll kick, pass and run, 'til the battle is won

And we'll bring home the **Victory**.

KENTUCKY

WOMEN'S BASKETBALL



@UKHoopCats



TABLE OF CONTENTS

Quick FactsTV/Radio Chart	5
THIS IS KENTUCKY BASKETBALL	
Kentucky Basketball	. 8-11
March Madness	
Definition of Success	
Award Winners	
WNBA Draft Picks	15
Nike	
Impact Leadership	17
Media Exposure	
Big Blue Madness	
Travel with the Cats	20
Majors and Colleges	21
Graduates/C.A.T.S	22-23
President Dr. Eli Capilouto and Athletics Director Mitch Barnhart .	24
Cats Who Care	25
Memorial Coliseum	26
Rupp Arena	27
Joe Craft Center	28
Living at UK	29
Athletic Trainer	30
Strength and Conditioning	31
Nutrition	32
MEET THE WILDCATS	
Junior Makayla Epps	34-35
Junior Kyvin Goodin-Rogers	
Junior Linnae Harper	
Sophomore Alexis Jennings	
Sophomore Alyssa Rice	
Sopriorities Alyssa Micc	42-43
Senior Janee Thompson	
	44-45
Senior Janee Thompson	44-45 46
Senior Janee Thompson	44-45 46 47
Senior Janee Thompson	44-45 46 47
Senior Janee Thompson Junior Evelyn Akhator Freshman Batouly Camara Sophomore Makenzie Cann	44-45 46 47 48
Senior Janee Thompson Junior Evelyn Akhator Freshman Batouly Camara Sophomore Makenzie Cann Senior Ivana Jakubcova Freshman Maci Morris Freshman Taylor Murray	44-45 47 48 49 50
Senior Janee Thompson Junior Evelyn Akhator Freshman Batouly Camara Sophomore Makenzie Cann Senior Ivana Jakubcova Freshman Maci Morris	44-45 47 48 49 50
Senior Janee Thompson Junior Evelyn Akhator Freshman Batouly Camara Sophomore Makenzie Cann Senior Ivana Jakubcova Freshman Maci Morris Freshman Taylor Murray Freshman Morgan Rich	44-45 47 48 49 50
Senior Janee Thompson Junior Evelyn Akhator Freshman Batouly Camara Sophomore Makenzie Cann Senior Ivana Jakubcova Freshman Maci Morris Freshman Taylor Murray Freshman Morgan Rich COACHING AND SUPPORT STAFF	44-45 46 47 49 50 51
Senior Janee Thompson Junior Evelyn Akhator Freshman Batouly Camara Sophomore Makenzie Cann Senior Ivana Jakubcova Freshman Maci Morris Freshman Taylor Murray Freshman Morgan Rich COACHING AND SUPPORT STAFF Head Coach Matthew Mitchell	44-45 46 49 50 51 52
Senior Janee Thompson Junior Evelyn Akhator Freshman Batouly Camara Sophomore Makenzie Cann Senior Ivana Jakubcova Freshman Maci Morris Freshman Taylor Murray Freshman Morgan Rich COACHING AND SUPPORT STAFF Head Coach Matthew Mitchell Assistant Coach Adeniyi Amadou	44-45 46 47 48 50 51 52
Senior Janee Thompson Junior Evelyn Akhator Freshman Batouly Camara Sophomore Makenzie Cann Senior Ivana Jakubcova Freshman Maci Morris Freshman Taylor Murray Freshman Morgan Rich COACHING AND SUPPORT STAFF Head Coach Matthew Mitchell Assistant Coach Adeniyi Amadou Assistant Coach Camryn Whitaker	44-45 46 47 48 50 51 52 54-59 60-61 62-63
Senior Janee Thompson Junior Evelyn Akhator Freshman Batouly Camara Sophomore Makenzie Cann Senior Ivana Jakubcova Freshman Maci Morris Freshman Taylor Murray Freshman Morgan Rich COACHING AND SUPPORT STAFF Head Coach Matthew Mitchell Assistant Coach Adeniyi Amadou	44-45 46 47 48 50 51 52 54-59 60-61 62-63 64-65
Senior Janee Thompson Junior Evelyn Akhator Freshman Batouly Camara Sophomore Makenzie Cann Senior Ivana Jakubcova Freshman Maci Morris Freshman Taylor Murray Freshman Morgan Rich COACHING AND SUPPORT STAFF Head Coach Matthew Mitchell Assistant Coach Adeniyi Amadou Assistant Coach Camryn Whitaker Assistant Coach Tamika Williams-Jeter Athletics Support Staff	44-45 46 47 48 50 51 52 54-59 60-61 62-63 64-65
Senior Janee Thompson Junior Evelyn Akhator Freshman Batouly Camara Sophomore Makenzie Cann Senior Ivana Jakubcova Freshman Maci Morris Freshman Taylor Murray Freshman Morgan Rich COACHING AND SUPPORT STAFF Head Coach Matthew Mitchell Assistant Coach Adeniyi Amadou Assistant Coach Camryn Whitaker Assistant Coach Tamika Williams-Jeter Athletics Support Staff	44-45 46 49 50 51 52 54-59 60-61 62-63 64-65 66-68
Senior Janee Thompson Junior Evelyn Akhator Freshman Batouly Camara Sophomore Makenzie Cann Senior Ivana Jakubcova Freshman Maci Morris Freshman Taylor Murray Freshman Morgan Rich COACHING AND SUPPORT STAFF Head Coach Matthew Mitchell Assistant Coach Adeniyi Amadou Assistant Coach Camryn Whitaker Assistant Coach Tamika Williams-Jeter Athletics Support Staff 2014-15 REVIEW 2014-15 Review	44-45 46 49 50 51 52 54-59 60-61 62-63 64-65 66-68
Senior Janee Thompson Junior Evelyn Akhator Freshman Batouly Camara Sophomore Makenzie Cann Senior Ivana Jakubcova Freshman Maci Morris Freshman Taylor Murray Freshman Morgan Rich COACHING AND SUPPORT STAFF Head Coach Matthew Mitchell Assistant Coach Adeniyi Amadou Assistant Coach Camryn Whitaker Assistant Coach Tamika Williams-Jeter Athletics Support Staff 2014-15 REVIEW 2014-15 Review 2014-15 Game-by-Game Results	44-45 46 47 50 51 52 54-59 60-61 62-63 64-65 66-68
Senior Janee Thompson Junior Evelyn Akhator Freshman Batouly Camara Sophomore Makenzie Cann Senior Ivana Jakubcova Freshman Maci Morris Freshman Taylor Murray Freshman Morgan Rich COACHING AND SUPPORT STAFF Head Coach Matthew Mitchell Assistant Coach Adeniyi Amadou Assistant Coach Camryn Whitaker Assistant Coach Tamika Williams-Jeter Athletics Support Staff 2014-15 REVIEW 2014-15 Game-by-Game Results 2014-15 Final Stats	44-45 46 47 50 51 52 54-59 60-61 62-63 64-65 66-68
Senior Janee Thompson Junior Evelyn Akhator Freshman Batouly Camara Sophomore Makenzie Cann Senior Ivana Jakubcova Freshman Maci Morris Freshman Taylor Murray. Freshman Morgan Rich COACHING AND SUPPORT STAFF Head Coach Matthew Mitchell. Assistant Coach Adeniyi Amadou Assistant Coach Camryn Whitaker Assistant Coach Tamika Williams-Jeter Athletics Support Staff 2014-15 REVIEW 2014-15 Game-by-Game Results 2014-15 Final Stats 2014-15 Game-by-Game Team Stats	44-45 46 47 48 50 51 52 54-59 60-61 62-63 64-65 66-68 70-73 74 75-76
Senior Janee Thompson Junior Evelyn Akhator Freshman Batouly Camara Sophomore Makenzie Cann Senior Ivana Jakubcova Freshman Maci Morris Freshman Taylor Murray. Freshman Morgan Rich COACHING AND SUPPORT STAFF Head Coach Matthew Mitchell Assistant Coach Adeniyi Amadou Assistant Coach Camryn Whitaker Assistant Coach Tamika Williams-Jeter Athletics Support Staff 2014-15 Review 2014-15 Game-by-Game Results 2014-15 Game-by-Game Team Stats 2014-15 Superlatives/Team Highs and Lows	44-45 46 47 48 50 51 52 54-59 60-61 62-63 64-65 66-68 70-73 74 75-76 77
Senior Janee Thompson Junior Evelyn Akhator Freshman Batouly Camara Sophomore Makenzie Cann Senior Ivana Jakubcova Freshman Maci Morris Freshman Taylor Murray. Freshman Morgan Rich COACHING AND SUPPORT STAFF Head Coach Matthew Mitchell. Assistant Coach Adeniyi Amadou Assistant Coach Camryn Whitaker Assistant Coach Tamika Williams-Jeter Athletics Support Staff 2014-15 REVIEW 2014-15 Game-by-Game Results 2014-15 Final Stats 2014-15 Game-by-Game Team Stats	44-45 46 47 50 51 52 54-59 60-61 62-63 64-65 66-68 70-73 74 75-76 77 78

RECORDS/HISTORY
Year-by-Year Team Stats92-94
All-time Letterwinners95
All-time Roster by State
Cats by the Numbers98
All-time Coaches
All-time Assistants
All-time Teams
Cats in the WNBA/Professional Ranks
Cats Represent America
Retired Jersey - Valerie Still
UK Career Records110-111
Top-10 Team Season Performances
Top-10 Team Single-Game Performances
Individual Single-Season Records114
Individual Single-Game Records115
Scoring - Total Points
Year-by-Year Scoring
Field Goals
Three-Point Field Goals
Free Throws
Rebounds
Assists
Blocks
Steals
Streaks
Miscellaneous Records
Double-doubles
UK Freshman Records
Year-by-year Results
All-time Results
Records vs. Major Conferences
Scores vs. All Opponents145-149
UK in the National Rankings150-156
UK in Regular-Season Tournaments
UK in the SEC
UK Records in SEC Tournament
UK Records in NCAA Tournament
UK NCAA Tournament Game-by-Game163-164
All-time NCAA Tournament Teams
UK in the WNIT
Memorial Coliseum Records
Rupp Arena Records
Individual Honors
1,000-point Club
UK Hoops Timeline
FOR THE MEDIA
Media Policies/Parking Map
Following the Cats
Cats on the Radio/Internet202
Opponent Media Relations Contacts

To obtain additional copies of the 2015-16 Kentucky Women's Basketball Fact Book, contact the UK Media Relations office at 859-257-3838



CREDITS

The 2015-16 Kentucky Women's Basketball Facts Book was published by the University of Kentucky Athletics Department, Mitch Barnhart, Director.

UK ATHLETICS DEPARTMENT

Joe Craft Center • 338 Lexington Ave. Lexington, Ky 40506-0604 • 859-257-8000

Written & Compiled

Susan Lax, Evan Crane, Chloe Smith, Weston Pletcher, Chris Shoals, Metz Camfield

Editors

Susan Lax, Evan Crane, Chloe Smith, Guy Ramsey, Chris Shoals

Editorial Assistants

Cory Weigel, Metz Camfield, Kevin Britton, Sean Cartell, Evan Crane, Melanie Curtsinger, Rena Vicini, Rachel Smith, Kris Reid

Cover Design and Layout

Brandon Kolditz, Craig Hornberger, Kim Troxall

Photography Credits

Pete Camagna, Chet White, Britney Howard, Elliott Hess, Lexington Herald-Leader, WNBA Photo Services, Fernando Medina, Team Coyle (David Coyle, Joseph Rey Au, David Robertson, George Green, Bill Patterson and Ken Weaver), USA Basketball, Chuck Perry, Victoria Graff, AP/Wide World, Kentucky Tourism, UK Public Relations, Susan Lax, Matt Steinke, NCAA, SEC, UK Hoops team and coaches

Printing

Welch Printing

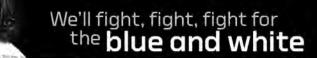
Special Thanks

UK Public Relations, Kelley Bozeman, Beth Hanna, Kathy Laws, Molly Mazzolini, Holly Ratliff, Amy Ratliff Kentucky has one of the top publications departments in the country, winning several national awards each year from the College Sports Information Directors of America (CoSIDA). The UK Hoops media guide has been judged in the top 10 five times, including Best in the Nation and Best Cover in 2009 and Best in the Nation in 2010.











GENERAL INFORMATION
Location Lexington, Ky. Enrollment 30,000 Founded .1865 Colors Blue & White Nickname Wildcats Conference Southeastern Arena Memorial Coliseum (8,000) All-Time Record In Arena (Years) 400-148 (72.9) (40 years-does not include '74-75 season) Memorial Coliseum Press Row 859-323-5900 Joe Craft Center Ticket Office 859-928-CATS
Web site www.UKathletics.com Twitter/Instagram @UKHoopCats Facebook www.facebook.com/UKHoops
ADMINISTRATION
President
Athletics Director
MEDIA RELATIONS INFORMATION
Basketball Contact. Evan Crane (Kentucky, 2010)
Assistant Basketball Contact. Chloe Smith (Central Arkansas, 2011) E-mail
UK HOOPS STAFF
Head Coach
Adeniyi Amadou - 6th year overall/2nd at UK (Indiana University of Penn., 2008) Tamika Williams-Jeter - 10th year overall/2nd at UK (Connecticut, 2002) Camryn Whitaker - 11th year overall/1st at UK (WKU, 2005)
Asst. AD/Women's BB Ops
Staff Support Associate
Strength Coach John Spurlock (Hanover College, 2005) Nutrition Coach Monica Fowler (Kentucky, 2010)
Team Physician
2014-15 REVIEW
Record
Home
Neutral4-2
SEC (Finish)
defeated Vanderbilt, 67-61, second round defeated #11/13 Mississippi State, 76-67, quarterfinals
lost to #5/5 Tennessee, 64-75, semifinal
NCAA (Record) NCAA Second Round (1-1)

Start							
	ters Returning (3)			_		_	_
No.	Player	POS	H1		CL	Ppg.	Rpg
3	Janee Thompson	PG	5-		Sr.	10.1	3.0*
25	Makayla Epps	G	5-1		Jr.	14.9	2.9*
15	Linnae Harper	G	5-	8	Jr.	11.4	7.1
Start	ters Lost (2)						
13	Bria Goss	G	5-1	.0	Sr.	9.3	4.0
50	Azia Bishop	F	6-	3	Sr.	6.3	5.5
Othe	er Players Returning	(4)					
No.	Player	POS	H	Г	CL	Ppg.	Rpg
35	Alexis Jennings	F	6-	2	So.	7.8	3.8
5	Kyvin Goodin-Roge	rs F	6-	1	Jr.	4.0	3.1
45	Alyssa Rice	С	6-	3	So.	2.9	2.7
2	Ivana Jakubcova	С	6-	6	Sr.	DNP	-INJ
Other Players Lost (3)							
UTHE							
Otne No.		POS	н	Г	CL	Ppg.	Rpg
	Player Jennifer O'Neill	POS	H ⁻		CL Sr.	Ppg. 14.4	
No. 00	Player			6	_		2.0
No. 00 12	Player Jennifer O'Neill	G	5-	6 2	Sr.	14.4	2.0° 3.6
No. 00 12 24	Player Jennifer O'Neill Jelleah Sidney	G F	5- 6-	6 2	Sr. Sr.	14.4 2.1	2.0° 3.6
No. 00 12 24 New	Player Jennifer O'Neill Jelleah Sidney Jaycee Coe	G F	5- 6-	6 2	Sr. Sr.	14.4 2.1 1.3	2.0° 3.6 0.4
No. 00 12 24 New No.	Player Jennifer O'Neill Jelleah Sidney Jaycee Coe	G F G	5- 6- 5-1	6 2 .1	Sr. Sr. Fr.	14.4 2.1 1.3	2.0° 3.6 0.4
No. 00 12 24 New No.	Player Jennifer O'Neill Jelleah Sidney Jaycee Coe comers (6) Player	G F G	5- 6- 5-1 CL	6 2 .1 HT	Sr. Sr. Fr.	14.4 2.1 1.3 Hom New Yo	2.0° 3.6 0.4 netown
No. 00 12 24 New No. 1 4	Player Jennifer O'Neill Jelleah Sidney Jaycee Coe rcomers (6) Player Batouly Camara	G F G	5-1 6-2 5-1 CL Fr.	6 2 .1 HT 6-2	Sr. Sr. Fr.	14.4 2.1 1.3 Hom New Yo	2.0° 3.6 0.4 netown rk, N.Y ille, Ky
No. 00 12 24	Player Jennifer O'Neill Jelleah Sidney Jaycee Coe rcomers (6) Player Batouly Camara Maci Morris	G F G POS F G	5-1 6- 5-1 CL Fr. Fr.	6 2 .1 HT 6-2 6-0	Sr. Sr. Fr.	14.4 2.1 1.3 Hom New Yo Pinev	ille, Ky Nigeria
No. 00 12 24 New No. 1 4 13	Player Jennifer O'Neill Jelleah Sidney Jaycee Coe rcomers (6) Player Batouly Camara Maci Morris Evelyn Akhator	G F G POS F G F/C	5-1 6-2 5-1 CL Fr. Fr.	6 2 .1 HT 6-2 6-0 6-3	Sr. Sr. Fr.	14.4 2.1 1.3 Hom New Yo Pinev Lagos,	2.0° 3.6 0.4 netowi rk, N.Y ille, Ky Nigeri urg, Ky on, Mo

Final Poll Rankings	No. 11 (AP) / No. 16 ESPN/USA Today
Final Attendance Ranking	No. 7 (NCAA)

UK RADIO NETWORK

LOCAL BEAT WRITERS

UK VIDEOTAPE FOOTAGE

HISTORY

HISTORY	
Seasons of Basketball	Entering 42nd season
All-Time Record:	736-496 (.597)
All-Time SEC Record (regular-season games only):	178-231 (.435)
All-Time SEC Tournament Record:	31-37 (.455)
SEC Tournament Titles:	.Two (2012 and 1982)
NCAA Tournament Appearances:12 (Last in	2015; Six consecutive)
NCAA Tournament Record:	17-12 (.586)

..... lost to Dayton, 94-99, second round





2015-16 RADIO/TELEVISION CHART



6-2 - Fr. New York, N.Y. (Blair Academy)



6-6 - Sr.Bratislava, Slovakia (Murray State College)



5-7 - Sr. Chicago, III. (Whitney Young HS)



6-0 - Fr.. Pineville, Ky. (Bell County HS)



6-1 - Jr. Lebanon, Ky. (Marion Co. HS)



Scottsville, Ky. (Allen Co.-Scottsville HS)



Lagos, Nigeria (Brano HS / Chipola College)



Chicago, III. (Whitney Young HS)



6-0 - So. - TR Lawrenceburg, Ky. (Anderson Co. HS / Cincinnati)



Odenton, Md. (Annapolis Area Christian)



5-10 - Jr. Lebanon, Ky (Marion Co. HS)



Madison, Ala. (Sparkman HS)

COACHING STAFF



Reynoldsburg, Ohio (Reynoldsburg HS)



Season Louisville, Miss. (Mississippi State, '95)



Season

Paris, France (Indiana University of Pennsylvania, '08)



Season Cynthiana, Ky. (WKU, '05)



Season Dayton, Ohio (Connecticut, '06)

2015-16 UK HOOPS ROSTER

NUMERICAL							
No.	Name	Pos.	CI.	Ht.	Hometown/High School/Previous College		
1	Batouly Camara	F	FrHS	6-2	New York, N.Y. /Blair Academy		
2	Ivana Jakubcova	С	SrJC	6-6	Bratislava, Slovakia/Caney HS/Murray State		
3	Janee Thompson	PG	Sr2L	5-7	Chicago, III./Whitney Young HS		
4	Maci Morris	G	FrHS	6-0	Pineville, Ky./Bell County HS		
5	Kyvin Goodin-Rogers	F	Jr1L	6-1	Lebanon, Ky./Marion County HS		
11	Morgan Rich	G	FrHS	5-10	Scottsville, Ky./Allen County HS		
<u>13</u>	Evelyn Akhator	F/C	JrTR	6-3	Lagos, Nigeria /Brano HS /Chipola College		
<u>15</u>	Linnae Harper	G	Jr2L	5-8	Chicago, III./Whitney Young HS		
22	Makenzie Cann *	G	SoTR	6-0	Lawrenceburg, Ky./Anderson Co./Cincinnati		
24	Taylor Murray	PG	FrHS	5-6	Odenton, Md./Annapolis Area Christian		
<u>25</u>	Makayla Epps	G	Jr2L	5-10	Lebanon, Ky./Marion County HS		
35	Alexis Jennings	F/C	So1L	6-2	Madison, Ala./Sparkman HS		
45	Alyssa Rice	С	So1L	6-3	Reynoldsburg, Ohio/Reynoldsburg HS		

	ALPHABETICAL							
No.	Name	Pos.	CI.	Ht.	Hometown/High School/Previous College			
13	Evelyn Akhator	F/C	JrTR	6-3	Lagos, Nigeria /Brano HS /Chipola College			
1	Batouly Camara	F	FrHS	6-2	New York, N.Y. /Blair Academy			
22	Makenzie Cann *	G	SoTR	6-0	Lawrenceburg, Ky./Anderson Co./Cincinnati			
25	Makayla Epps	G	Jr2L	5-10	Lebanon, Ky./Marion County HS			
5	Kyvin Goodin-Rogers	F	Jr1L	6-1	Lebanon, Ky./Marion County HS			
<u>15</u>	Linnae Harper	G	Jr2L	5-8	Chicago, Ill./Whitney Young HS			
2	Ivana Jakubcova	С	SrJC	6-6	Bratislava, Slovakia/Caney HS/Murray State			
35	Alexis Jennings	F/C	So1L	6-2	Madison, Ala./Sparkman HS			
4	Maci Morris	G	FrHS	6-0	Pineville, Ky./Bell County HS			
24	Taylor Murray	PG	FrHS	5-6	Odenton, Md./Annapolis Area Christian			
45	Alyssa Rice	С	So1L	6-3	Reynoldsburg, Ohio/Reynoldsburg HS			
11	Morgan Rich	G	FrHS	5-10	Scottsville, Ky./Allen County HS			
3	Janee Thompson	PG	Sr2L	5-7	Chicago, Ill./Whitney Young HS			

- # Will be eligible following the 2015 fall semester
- * Will sit out the 2015-16 season due to NCAA transfer rules

Coaching Staff

Head Coach: Matthew Mitchell (Mississippi State, 1995) – 11th season, ninth at Kentucky Assistant Coaches: Adeniyi Amadou (Indiana University of Pennsylvania, 2008), Tamika Williams-Jeter (Connecticut, 2002), Camryn Whitaker (Western Kentucky, 2005)

Support Staff

Assistant Athletics Director/Women's Basketball: Amy Tilley (Kentucky, 2007)

Staff Support Associates: Kayla Bowlin (Eckerd College, 2015), Amani Franklin (Kentucky, 2010),

Beth Price (Kentucky, 2006)

Coaching Video Coordinator: Will Alton (Penn State Abington, 2012)

Senior Athletic Trainer: Courtney Jones (Purdue, 2001)

Strength & Conditioning Coach: John Spurlock (Hanover College, 2005)

Academic Counselor: Tiffany Hayden (Kentucky, 2001) Media Relations Director: Evan Crane (Kentucky, 2010)

Media Relations Assistant: Chloe Smith (Central Arkansas, 2011)

BY CLASS

Seniors (2)

Ivana Jakubcova Janee Thompson

Juniors (4)

Evelyn Akhator Makayla Epps Linnae Harper Kyvin Goodin-Rogers

Sophomores (3)

Makenzie Cann Alexis Jennings Alyssa Rice

Freshmen (4)

Batouly Camara Maci Morris Taylor Murray Morgan Rich

BY HEIGHT

5-6	Taylor Murray
5-7	Janee Thompson
5-8	Linnae Harper
5-10	Makayla Epps
	Morgan Rich
6-0	Makenzie Cann
	Maci Morris
6-1	Kyvin Goodin-Rogers
6-2	Evelyn Akhator
	Batouly Camara
	Alexis Jennings
6-3	Alyssa Rice
6-6	Ivana Jakubcova

PRONUNCIATION

Evelyn Akhator (AH-ka-TORE)

Adeniyi (AD-knee) Amadou (AHM-uh-doo)

Batouly (Ba-TWO-lee) Camara (ca-MAR-a)

Ivana (e-VON-ah)

Jakubcova (YAK-ub-SOV-AH)

Makayla (ma-KAY-lah) Epps

Janee (Ja-NAY) Thompson

Kyvin (KYE-vin) Goodin-Rogers

Linnae (La-NAY) Harper



BASKETBALL



And we'll bring home the **victory**.



KENTUCKY BASKETBALL

"It means a lot to play for Kentucky when you think about the players before us that built the foundation of this program. They paved a way for us to continue building something special here. That's why we go out and play as hard as we do everyday. Kentucky is different and we want people to know that what makes us different is also what makes us special. The coaches are great and we love them because they want nothing but the best from us, which will lead to our success in life and on the court." — Senior guard Janee Thompson



















FAST. HARD. DISCIPLINED.



(19th)









SCORING PER GAME (NATIONAL RANKING)

2014-15	75.6 ppg	(21st)
2013-14:	81.3 ppg	(14th)
2012-13:	75.4 ppg	(8th)
2011-12:	74.0 ppg	(17th)
2010-11:	70.9 ppg	(43rd)
2009-10:	73.9 ppg	(19th)

FORCED TURNOVERS

2014-15	741	(4th)
2013-14	699	(8th)
2012-13	853*	(1st)
2011-12	939*	(1st)
2010-11	817	(3rd)
2009-10	823	(2nd)

TURNOVER MARGIN

2014-15	+5.5	(15th)
2013-14	+4.5	(20th)
2012-13	+8.2	(2nd)
2011-12	+9.3	(2nd)
2010-11	+7.6	(5th)
2009-10	+7.3	(3rd)





KENTUCKY PAGEANTRY



SINGING THE FIGHT SONG

Matthew Mitchell introduced a new tradition to the UK Hoops team when he became the head coach in 2007. After each victory, the Wildcats gather at mid-court and sing the UK Fight Song with the fans.



SENIOR DAY

Senior Day at Kentucky has become one of the most celebrated ceremonies in college basketball. Honoring the senior class, UK's event is one of the most elaborate and moving programs of its kind. The pregame ceremony begins with player introductions. Once they all have burst through banners bearing their likenesses, their families join them at center court. Then the state song, "My Old Kentucky Home," is sung as the home crowd bids farewell.



CHEER AND DANCE TEAMS

The UK Cheer and Dance programs are recognized as two of the finest programs in America. On the UK campus, they are recognized as some of the finest athletes in the University's sports programs, and as public relations ambassadors of UK and the entire Commonwealth of Kentucky.

BLUE AND WHITE

The University of Kentucky adopted blue and white as its official colors in 1892.

Originally, however, UK students had decided on blue and light yellow prior to the Kentucky-Centre College football game on December 19, 1891.

The shade of blue, which is close to a royal blue, was chosen when a student asked the question, "What color blue?"

At the time, Richard C. Stoll (who lettered in football at UK in 1889-94) pulled off his necktie and held it up. The students then adopted that particular shade of blue.

A year later, UK students officially dropped the light yellow color for white.



KENTUCKY PAGEANTRY



THE BIG BLUE NATION

UK fans, also referred to as the Big Blue Nation, are known for the electric atmosphere they create at all athletic events. Not only do the players feed off of their energy, but opposing teams often fear the intimidating roar of the UK crowd.

After setting a school-record average attendance in 2013-14, UK averaged 6,379 fans last season to rank seventh nationally.

- 1. South Carolina
- 2. Tennessee
- 3. Louisville
- 4. Iowa State
- 5. Notre Dame
- 6. UConn

7. Kentucky

- 8. Baylor
- 9. Purdue
- 10. Michigan State

UK drew 108,436 fans for its 17 home games in 2014-15, the second-highest total attendance in school history.

The Wildcats have now ranked in the top 25 in average attendance 12 straight seasons, including two consecutive in the top 10. It was the second-highest attendance mark in school history.









UK PEP BAND

With more than 80 members, the University of Kentucky pep band is one of the largest in the nation. Performing at both home football and basketball games, the pep band has been named by Southern Living magazine as one of the "top 10 bands in the South."

The Alumni Band, composed of former UK band members, also is an important part of the UK Hoops experience. The Alumni Band plays at several UK Hoops games each year.



WILDCATS NICKNAME

The official nickname for the University of Kentucky's athletic teams is "Wildcats." The nickname became synonymous with UK shortly after a 6-2 football victory over Illinois on October 9, 1909, on the road. Commandant Carbusier, then head of the military department at old State University (UK), told a group of students in a chapel service following the game that the Kentucky football team had "fought like wildcats." Later, the name Wildcats became more and more popular among UK followers as well as with members of the media. As a result, the nickname was adopted by the University.



MARCH MADNESS

UK has played in a school-record SIX straight NCAA tournaments which included three Elite Eight finishes.

UK is one of just 10 programs to advance to the Sweet 16 in at least three of the last four seasons.













18 Postseason Tournament Appearances, including a school-record 10 in a row: 1978, 1982, 1983, 1986, 1990, 1991, 1999, 2005, 2006, 2007, 2008, 2009, 2010, 2011, 2012, 2013, 2014, 2015



DEFINITION OF SUCCESS



THE UK HOOPS PROGRAM will consist of...

People who possess high character, and a desire to develop high character.

People committed to the winning tools.

People who are willing to make personal sacrifices in order to attain group success.

People dedicated to the necessary preparation that results in championships.











TRADITION OF DEVELOPING TALENT

Over the last six seasons, the Kentucky Wildcats have captured 27 SEC awards, including four SEC Player of the Year honors. UK become the first SEC school to earn the AP SEC Player of the Year four consecutive seasons (2010-13).



< Victoria Dunlap

2010 and 2011 SEC Player of Year 2011 SEC Defensive Player of the Year 2010 and 2011 All-SEC First Team 2010 and 2011 SEC All-Defensive Team 2010 All-SEC Tournament Team



< DeNesha Stallworth

All-SEC, Second Team (coaches) SEC All-Tournament Team All-SEC, Honorable Mention (AP)



< A'dia Mathies

2012 and 2013 SEC Player of the Year 2012 and 2013 All-SEC First Team 2011 and 2012 SEC All-Defensive Team 2010 SEC Freshman of the Year 2010, 2012 and 2013 All-SEC Tournament Team



< Linnae Harper

All-SEC Freshman Team (coaches) SEC All-Tournament Team SEC All-Defensive team



< Keyla Snowden

2012 SEC Co-6th Woman of the Year SEC Community Service team SEC All-Tournament team SEC Winter Academic Honor Roll



Alexis Jennings 2015 SEC All-Freshman Team

Samarie Walker 2013 All-SEC Second Team 2013 SEC All-Defensive Team



< Bria Goss

2012 SEC Freshman of the Year 2012 SEC All-Freshman Team



Jennifer O'Neill >

All-SEC, First Team (AP) 2X SEC Co-6th Woman of the Year 2X All-SEC, Second Team (coaches) AP All-American, Honorable Mention All-SEC, Honorable Mention (AP)

WNBA DRAFT

TK.

THREE Wildcats have been drafted in the last five years, including two in the first round.

Victoria Dunlap A'dia Mathies DeNesha Stallworth













ONLY THE BEST WEAR NIKE

Thanks to Nike's extensive research and product development, the Kentucky Wildcats stay on the cutting edge of quality and style with all of their gear. All 22 sports use Nike shoes and equipment, and over the course of the contract, the Wildcats will receive MILLIONS of DOL-LARS worth of clothing and equipment.

















CHARACTER DEVELOPMENT





MISSION: To build champions of character, competence, and consequence for the field of play

VISION: We are changing the way departments of athletics teach, practice, and experience leadership through a new paradigm for the selection, assessment, and development of people. We inspire students to CRAVE THE EXTRAORDINARY and equip them to IMPACT THE WORLD. We develop ethical, responsible, and passionate leaders who cast a purposeful vision, speak with a persuasive voice, care with a servant heart, and relentlessly pursue their optimal potential

- nbrace an "Inside-Out" model based on full-time campus presence and sustained relationships with student-athletes, coaches, and
- Provide a deliberate, continuous, and progressive program that begins the moment a student-athlete steps on UK's campus and continues until they either graduate or depart to achieve their personal dreams.
- Create mindful engagement and practical application that moves leader development out of the classroom and into intentional developmental experiences. Integrate the physical, mental, and character components of performance through our Whole Person Performance Platform.

Comprehensive Programming Be - Know - Do

i2i Coaching "Iron Sharpening Iron

Capture the Present-Shape the Future

- On-call advocate and enabler for UK coaching staffs built on Trust, Respect, and Confidence

Real-time behavioral performance data based on essential Knowledge, Skills, and Attributes Whole Person Reporting

ncorporates coaches, administrators, tutors, and teammates Aligns values with culture and links activities to outcomes


UK Athletics is using a new Impact Leadership program, headed by Jason Cummins, whose mission is to build champions of character, competence, and consequence for the field of play and the game of life.

"Jason expands our knowledge of both the game of basketball and life. As a leader, I really value his impact on our team. What he is teaching us is so motivating and we take it as an opportunity to get better than we were yesterday." -

Former guard Bria Goss











MEDIA EXPOSURE

- Enhancing Kentucky's national presence is the SEC Network.
- More than 90 million homes get SECN and SECN+.
- The SEC Network is a national sports network that has 24/7 programming; it's a dedicated channel for all things SEC.
- More than 60 live women's basketball games will be featured on the SEC Network.
- Television networks have chosen to air double-digit Kentucky women's basketball games six straight seasons, including a school-record 23 times in 2013-14. UK was also chosen to participate in the firstever women's collegiate basketball game in 3D that season.
- Every UK game will be televised or live streamed in 2015-16.























BIG BLUE MADNESS






"It's the one time where 25,000 people come to a practice and it doesn't happen anywhere else in the country. It just shows you the unique tradition of Kentucky basketball. It is a spectacle. It is an unbelievable night and it's the most unique of its kind in the country."

— UK Coach Matthew Mitchell















TRAVEL WITH THE CATS AROUND THE BIG BLUE NATION







ATHLETICS

The Wildcats have traveled all





FIRST CLASS PRIVATE JETS

SPECIFICALLY FOR KENTUCKY

COMFORTABLE HOTEL ACCOMMODATIONS

ACADEMIC ADVISORS AND LAPTOPS AVAILABLE ON THE ROAD









Typical Game Day Schedule

9:00 a.m. Breakfast

10:00 a.m. Film on opponent

11:00 a.m. Taping/treatment

11:30 a.m. Depart for Shoot-around

Noon Shoot-around

1:30 p.m. Return to hotel

3:00 p.m. Pre-game meal in hotel

5:00 p.m. Depart for game

7:00 p.m. Game time!

9:30 p.m. Dinner

12:30 a.m. Return to the basketball

capital of the world,

LEXINGTON!

FRANCE JAPAN NEW YORK U.S. VIRGIN ISLANDS
SWITZERLAND
HAWAII

LOS ANGELES
SAN FRANCISCO
WASHINGTON D.C.

17 ACADEMIC COLLEGES



Choose from 200 majors in one of UK's 17 academic and professional colleges:

- 18-to-1 Student Faculty Ratio.
- Average ACT Score for Incoming Freshmen: 25.5.
- In the last five years, UK earned nearly 100 national rankings for excellence in teaching, research and service.
- UK is one of only eight universities in the U.S. that have programs in agriculture, engineering, law, medicine and pharmacy on a single campus.



Agriculture

Arts and Sciences

Business and Economics

Communications & Information Studies

Dentistry

Design

Education

Engineering

Fine Arts

Health Sciences

Law

Medicine


Nursing

Pharmacy

Public Health

Social Work









GRADUATION SUCCESS










100%

Under Coach Mitchell, 20 different Wildcats have been SEC Academic Honor Roll members and 100 percent of his players in their final season of eligibility have received their degree.









CATS AND TUTORIAL SERVICES







Kentucky was the FIRST SCHOOL IN THE NATION to open an academic center dedicated exclusively to student-athletes. CATS has personnel available to assist student-athletes with the following:

- Placement and Planning
- Shadowing/Mentoring
- Resume Building
- Seminars (Financial, Planning, Interviewing, etc.)
- Advising
- Internships
- Writing Assistance





CENTER FOR ACADEMIC AND TUTORIAL SERVICES

- CATS is connected to Memorial Coliseum and the Joe Craft Center.
- Student-athletes have weekly academic meetings with a coach.
- CATS provides 900 hours of tutoring per week as well as spacious study areas and tutoring rooms.
- A community outreach office is located in CATS.



UK ADMINISTRATION



DR. ELI CAPILOUTO *University President*

12th President in UK History

5th Year at UK

B.S. from Alabama

M.S. in Epidemiology from Alabama

Doctor of Dental Medicine from Alabama.

Doctorate in Health Policy and Management from the Harvard University School of Public Health.







MITCH BARNHART
Athletics Director

14th Year as UK Athletics Director

B.S. Ottawa University

M.S. Ohio University

Committed to fully funding all 22 varsity sports at UK.

Led UK to a school-record 11th-place finish in the Director's Cup in 2014.





CATS WHO CARE

T.

Many Kentucky players choose to take part in the UK Athletics community service program. The Wildcats participate in a variety of community service projects, including mentoring, hospital visits, speaking engagements and food drives.

















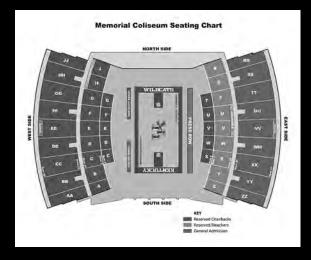


HOME OF UK HOOPS MEMORIAL COLISEUM



- The Coliseum covers an entire city block and has as much space as a seven-story office building. It currently has a capacity of 8,000.
- The Coliseum was built in 1950 and serves as a memorial to every Kentuckian who lost their life serving their country.
- A newly renovated state-ofthe-art floor, video board, scoreboard and sound system have been added in the Matthew Mitchell era.
- Wildcat fans are passionate about their basketball, that's why UK Hoops has ranked in the nation's top 25 and in the SEC's top four in attendance 12 straight years.
- The Cats are 92-10 (90.1) at home over the last six seasons (including four games in Rupp Arena).
- UK averaged 6,379 fans per game in 2014-15, a mark that ranked seventh nationally.
- UK drew 108,436 fans for its 17 home games last season, the second-highest total attendance in school history.





HOME ATTENDANCE FIGURES

Camos Total Att

Year C	ames	Total Att.	Avg.
2014-15 (7th)	17	108,436	6,379
2013-14 (9th)	18	121,089!	6,727 !
2012-13 (11th)	17	104,447	6,144
2011-12 (13th)	18	113,068	6,282
2010-11 (11th)	15	95,453	6,364
2009-10 (17th)	17	95,615	5,624
2008-09 (21st)	17	75,194	4,423
2007-08 (23rd)	18	85,769	4,765
2006-07 (14th)	15	87,943	5,863
2005-06 (20th)	15	77,411	5,161
2004-05 (20th)	19	90,663	4,772
2003-04 (17th)	14	72,553	5,182
2002-03	13	22,024	1,694
2001-02	11	12,681	1,153
2000-01	12	17,746	1,479
1999-00	12	29,643	2,470
1998-99	10	18,443	1,844
1997-98	11	15,728	1,430
1996-97	10	6,817	682
1995-96	11	8,456	769
1994-95	13	15,540	1,195
1993-94	13	17,649	1,358
1992-93	13	19,511	1,501
1991-92	13	17,087	1,314
1990-91	14	16,011	1,143
1989-90	14	18,777	1,341
1988-89	13	14,575	1,121
1987-88	16	13,400	837
1986-87	13	18,025	1,386
1985-86	16	18,887	1,180
1984-85	16	23,990	1,499
1983-84	17	18,880	1,110
1982-83	17	61,975	# 3,645
1981-82	19	41,000	2,158
1980-81	15	29,224	1,948
1979-80	15	22,500	1,500
! New Season Record	# Led 1	the nation	

Years include games at Rupp Arena • 1974-79 attendance not available

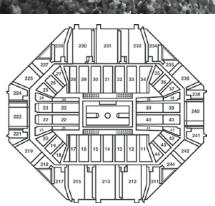
SINGLE-GAME ATTENDANCE RECORDS – RUPP ARENA

(Since 1978)

1.	23,706	#2/2 Duke	12/22/13
2.	22,075	#8/9 Baylor	11/17/14
3.	18,488	DePaul	12/7/12
3.	14,508	#6/5 Duke	12/8/11
4.	13,689	#1 Tennessee	1/26/06
5.	10,390	#7 Rutgers	1/12/80
6.	10,192	Louisville	12/28/05
7.	9,120	Alabama	2/26/06
8.	8,335	#9 LSU	1/27/08
9.	7,128	Arkansas	2/18/07
10.	7,126	#11 Georgia	2/15/07
11.	6,629	Auburn	1/19/06
12.	6,348	Arkansas-Pine Bluff	12/17/06
13.	6,223	#13 North Carolina	11/25/03
14.	6,012	Mississippi State	1/25/07
15.	5,803	South Carolina	3/2/08
16.	5,785	Wake Forest	12/30/04
17.	5,677	#16 Florida	1/4/95
18.	5,243	#18 Georgia	1/13/05
19.	4,830	Louisville	12/3/03
20.	4,561	Ole Miss	2/7/08

UK Hoops' Record in Rupp: 23-13 (63.8)

- Rupp Arena is entering its 40th season.
- An awesome structure in sight and scope, the arena is divided into two seating areas.
 The lower level features 10,000 cushioned theater seats. The upper level has 13,000 seats on epoxy-coated metal bleachers. The latter can be visually isolated to provide more natural setting for small shows.
- The Wildcats command an exclusive and updated state-of-the-art locker room, while other amenities include six team-size dressing rooms and eight smaller units.
- In 2013-14, UK set the new single-game attendance record when 23,706 fans saw UK face No. 2 Duke in Rupp Arena on Dec. 22, 2013. The attendance marked the largest crowd ever to see a college women's hoops game in the Commonwealth the previous mark was 22,152 for the first Kentucky-Louisville game played in the KFC Yum! Center on Dec. 5, 2010.
- Last year, 22,075 saw Kentucky take down top-10 ranked Baylor in Rupp Arena.





UNRIVALED FACILITIES JOE CRAFT CENTER

- The Joe Craft Center is a \$30-million, 100,000 square foot state of-the-art practice facility that houses two practice courts; locker, meeting, training, and weight rooms; and coaches' offices for men's and women's basketball, in addition to administrative and ticket offices.
- The state-of-the-art flooring system promotes safety by reducing wear and tear on joints and muscles.
- Meeting rooms feature "smart" technology, including the latest advances in video.
- Our players have access to the Joe Craft center 24 hours a day, seven days a week.
- Located across the street from the residence halls.



FILM ROOM





OFFICES







LOCKER ROOM



FIRST-CLASS LIVING



Brand new suite-style dorms opened in 2014

- Two-bedroom suites with separate bedrooms but a shared kitchen/living space and bathroom.
- Full XL size Tempur-Pedic mattress.
- Built in closet and desk to get school work done.
- High-tech laundry facilities that will alert you to machine availability and status of your wash load via your computer or cell phone.
- Conveniently located in close proximity to Memorial Coliseum, the Joe Craft Center practice facility, the student center and the Whitehall Classroom Building.












TRAINING ROOM

Kentucky stays on the cutting edge of technology as shown by the up-to-date rehabilitation equipment in the Joe Craft Center, the underwater treadmill and zero gravity treadmill.







UNDERWATER TREADMILL

UK's underwater treadmill can produce an intense cardio workout that limits the risk of injury and is also ideal for post-injury or post-surgical rehabilitation. The underwater treadmill promotes extensive, pain-free joint movement and strengthening.



ZERO GRAVITY TREADMILL

The zero gravity treadmill allows our student-athletes to train harder and enhance their physical therapy experience without putting extra stress on their joints and muscles. It also helps in the post-surgical or post-injury rehabilitation.

STRENGTH & CONDITIONING



- Primary focus of the weight room: development of core strength by using ground-based, multi-joint lifting through use of the Olympic lifts.
- Comprehensive program including full nutrition analysis and complete conditioning regimen.
- Three multi-purpose racks for Olympic lifting, squats, presses & pullups.
- Basketball only weight room.
- 2,500 total square footage.
- Two Vertimax stations.
- Full weight range of Iron Grip dumbbells with UK logos.
- Woodway treadmills along with a variety of nonimpact cardio equipment in a separate cardio-only room.













TRITION



MONICA FOWLER
Dietician

4th year at UK

B.S from Kentucky in dietetics

M.S. from Kentucky in hospitality and dietetics administration



Monica helps the Wildcats with all their nutritional aspects, including nutritional counseling and assessments, meal planning and maintaining nutritional supplements.

She teaches the Cats how to shop for groceries, pick healthy meals throughout campus and make healthy meals at home.











- Nutritional counseling and assessments
- Meal planning
- Healthy cooking classes
- 24/7 access to training table



MEET THE WILD CATS



And we'll bring home the **victory**.

MAKAYLA EPPS



CAREER STATS																
Year	GP-GS	MIN	FG-FGA	PCT	3FG-FGA	PCT	FT-FTA	PCT	OFF-DEF	TOT-AVG	PF-FO	Α	то	BLK	ST	PTS-AVG
2013-14	34-1	391-11.5	56-116	.483	12-41	.293	31-46	.674	10-37	47-1.4	32-0	46	21	0	11	155-4.6
2014-15	34-22	1102-32.4	184-414	.444	24-76	.316	114-165	.691	47-109	156-4.6	38-0	101	69	6	45	506-14.9
TOTAL	68-23	1493-22.0	240-530	.453	36-117	.308	145-211	.687	57-146	203-3.0	70-0	147	90	6	56	661-9.7

#25 • GUARD • JR • 5-10 LEBANON, KY/MARION CO. HS

2014-15 (SOPHOMORE)

Named First-Team All-SEC by league coaches and The Associated Press ... SEC All-Tournament Team member after averaging a team-high 16.3 ppg in three games ... Named to the SEC Winter Sports Academic Honor Roll ... Played in all 34 games with 22 straight starting assignments ... Led the team and fifth in the SEC in scoring with 14.9 ppg ... In SEC-only games, she led the league with 15.1 ppg ... Ranked as the third-highest sophomore scorer in school history with 477 points ... Averaged a team-high 16.9 points per game and 4.7 rebounds per game vs. ranked opponents ... One of 30 point guards on the Nancy Lieberman Award watch list ... After becoming the starting point guard vs. Florida on Jan. 15, she averaged a team-high 16.3 points to go along with 4.7 rebounds and 3.2 assists per game ... Had a +1.49 assist/turnover ratio (101 assists to 69 turnovers) ... Led the team with 101 assists ... Attempted a team-high 165 free throws and shot .691 percent (114-of-165) ... Has 32 career games in double-digit points, including 27 her sophomore season, and closed with four in a row ... Scored a career-high 42 points, including 15 of UK's 18 overtime points in win over Mississippi State (2/12/15) ... First player to score 40+ points in a game since Jen O'Neill's 43 vs. Baylor last year ... Set career highs in points (42) FGM (18), FGA (30) and minutes (44) ... Scored 31 points in UK's rematch with the Bulldogs in the SEC Tournament quarterfinals, for a total of 73 points in the two games ... Owned two of the SEC's top three scoring performances of the season ... Averaged a Paradise Jam-high 20.3 points per game in threegame tournament ... Named the MVP of the 2014 Paradise Jam's Reef Division.

2013-14 (FRESHMAN)

Played in 34 of UK's 35 games as a true freshman, while making one start ... Averaged 4.6 points and 1.4 rebounds per game ... Finished with five games in double-figure scoring ... Charted 46 assists with just 21 turnovers ... Was a key cog off the bench in UK's win over top-seeded South Carolina (3/8) in the SEC Tournament semifinals, finishing with 10 points ... Recorded all 11 of her points in the win at

Texas A&M (2/23) from the free-throw line... Scored a career-high 16 points on a career-best 6-of-8 shooting in 17 minutes vs. South Carolina (2/20) ... Played a career-high 28 minutes vs. Grambling State to go with 10 points and seven rebounds ... Received her first career start vs. No. 2 Duke (12/22/13)... Was a key spark off the bench in 4OT win vs. Baylor (12/6/13) with nine points ... Drilled back-to-back 3-pointers late in the first half to help cut UofL's lead to eight in the first half and finished with six points on a career-high 2-of-3 shooting from 3-point range to help UK secure the win ... Named to the SEC First-Year Academic Honor Roll.

HIGH SCHOOL

Listed as the 10th-best guard and 32nd best player in the nation, according to ESPN.com ... Was the first in Lady Knight school history with that distinction ... 2013 Kentucky Miss Basketball ... 2013 Kentucky Gatorade Player of the Year ... 2013 WBCA All-American Honorable Mention... 2013 AP Girls' Player of the Year ... Three-time All-State honoree who compiled over 3,300 points in her prep basketball career ... Led the top-ranked Lady Knights to a perfect 39-0 record in 2013 and Marion County's first state tournament title in eight appearances ... The Lady Knights became the first undefeated state champ since Marshall County in 1984 ... Averaged a team-high 23.0 points, 5.5 assists, 4.3 steals and 5.5 rebounds per game as a senior ... Chose Kentucky over Louisville.

PERSONAL

Parent(s): Angela Mattingly and Anthony Epps ... Siblings: Jaren, Jamison, Denisha and Antaya ... High School and Coach: Marion County High School/Trent Milby ... Shooting Hand: Right ... Major: Social work

THE CATS' CAUSE

Volunteered at Dixie Elementary's Field Day ... Participated in God's Pantry Backpack program every year on campus ... National Student-Athlete Day Event volunteer ... Helped 2014 UK Blanket Project and delivered blankets to UK Children's Hospital.

GAME-BY-GAME STATS

(Sophomore - 201	4-15)										
Opponent	Min	FG-A	3PT-A		O-D-T		Α	TO	BS		PTS
vs. Appalachian St	. 24	6-11	2-6	2-3	3-1-4	3	3	3	0	3	16
vs. Baylor	28	2-5	1-1	7-8	1-7-8	2	2	1	0	1	12
vs. Morehead Stat	e 23	4-9	1-3	0-0	1-3-4	0	4	2	0	0	9
at Central Michiga	n 30	6-12	0-2	0-1	1-3-4	0	4	2	0	2	12
vs. Illinois	32	7-11	0-0	6-9	1-4-5	2	2	0	0	2	20
vs. Oklahoma	41	9-14	0-1	11-15	3-7-10	3	4	2	1	3	29
vs. South Florida	29	3-8	0-0	6-13	1-1-2	3	2	1	0	0	12
vs. Northern KY	32	4-11	1-2	2-4	0-0-6	0	1	0	0	0	11
at Louisville	30	4-11	0-0	2-3	1-3-4	0	2	2	0	2	10
vs. MTSU	32	6-6	0-0	0-2	2-3-5	0	6	3	0	0	12
vs. Belmont	30	2-8	1-3	2-2	1-2-3	1	2	1	0	0	7
at Duke	31	3-9	0-1	2-3	4-1-5	2	2	2	0	3	8
vs. Tennessee Stat		5-14	0-4	6-8	2-1-3	2	2	1	1	1	16
at Alabama	32	5-11	0-1	4-7	4-3-7	3	3	0	0	3	14
vs. Ole Miss	35	3-17	0-3	6-6	3-3-6	0	0	1	0	0	12
vs. Auburn	25	4-9	1-3	3-4	1-3-4	1	6	1	0	1	12
at South Carolina	35	2-8	1-4	0-0	0-2-2	0	5	2	0	2	5
vs. Florida	32	6-10	0-2	8-8	1-4-5	0	4	2	0	3	20
at LSU	36	4-13	1-4	1-2	0-4-4	0	5	4	0	0	10
at Missouri	37	7-18	1-5	3-4	3-7-10	1	2	1	0	1	18
vs. Tennessee	35	8-19	3-3	4-7	1-1-2	2	4	2	0	4	23
vs. Georgia	25	5-10	1-4	5-6	1-5-6	2	1	5	0	0	16
at Vanderbilt	37	8-14	1-1	1-1	0-1-1	0	2	5	1	0	18
vs. Miss. State.	44	18-30	2-3	4-6	1-5-6	4	5	4	1	1	42
at Tennessee	33	6-14	1-1	0-0	1-3-4	1	1	2	0	3	13
vs. Texas A&M	35	7-19	2-4	3-4	4-5-9	0	0	4	0	0	19
at Ole Miss	28	0-5	0-3	1-2	1-2-3	1	5	3	0	1	1
at Arkansas	35	2-7	0-1	0-0	1-2-3	0	4	0	0	0	4
vs. South Carolina	36	3-9	0-1	8-11	1-2-3	0	0	1	0	1	14
vs. Vanderbilt	28	3-6	0-0	2-4	0-5-5	0	5	1	0	0	8
vs. Miss. State	38	12-21	2-5	5-7	0-5-5	1	2	5	0	1	31
vs. Tennessee	34	4-13	0-2	2-2	0-2-2	3	5	5	1	3	10
vs, Tennessee Stat		4-11	0-0	5-8	3-2-5	1	3	1	0	3	13
vs. Dayton	37	12-21	2-3	3-5	0-1-1	2	3	0	1	1	29

(Freshman - 2013-14)

Opponent	Min	FG-A	3PT-A		O-D-T		Α	то	BS	ST	PTS
at Marist					NP - Illne						
at Wagner	2	1-1	0-0	0-0	0-0-0	1	0	0	0	1	2
vs. Ga. Southern	19	4-7	1-3	0-1	1-2-3	1	6	1	0	1	9
vs. Central Michiga		0-2	0-1	0-0	0-2-2	2	2	1	0	0	0
vs. Lipscomb	15	1-5	0-2	0-0	0-2-2	0	2	0	0	1	2
at MTSU	5	2-4	0-2	1-2	0-2-2	3	0	1	0	0	5
vs. Bradley	17	3-7	1-3	2-4	0-1-1	1	6	0	0	3	9
vs. Louisville	6	2-3	2-3	0-0	0-0-0	0	0	0	0	0	6
vs. Baylor	19	3-5	2-3	1-2	0-4-4	3	2	1	0	1	9
at DePaul	15	4-6	0-1	2-4	3-3-6	2	2	1	0	1	10
vs. ETSU	18	3-5	2-3	0-0	0-3-3	0	1	0	0	2	8
vs. Duke*	13	0-3	0-0	0-0	0-0-0	1	0	0	0	0	0
vs. Grambling Stat	e 28	5-6	0-1	0-0	4-3-7	2	0	1	0	0	10
at Alabama	9	1-2	0-0	0-0	0-1-1	0	1	0	0	0	2
vs. Florida	6	0-0	0-0	0-0	0-0-0	1	0	0	0	0	0
at South Carolina	5	0-1	0-1	0-0	0-0-0	1	0	1	0	0	0
vs. Missouri	6	0-1	0-0	0-0	0-0-0	1	1	0	0	0	0
at Auburn	4	0-0	0-0	0-0	0-0-0	1	0	1	0	0	0
vs. Alabama	6	0-2	0-1	0-0	0-0-0	0	1	0	0	0	0
vs. Arkansas	3	0-0	0-0	0-0	0-0-0	1	0	0	0	0	0
at Georgia	6	0-1	0-1	0-0	0-0-0	1	0	0	0	0	0
vs. LSU	14	3-5	1-2	0-0	2-0-2	0	0	0	0	0	7
at Florida	3	0-3	0-2	0-0	0-0-0	0	0	1	0	0	0
vs. Ole Miss	13	1-4	0-1	0-0	0-0-0	0	2	1	0	0	2
at Tennessee	3	0-0	0-0	0-0	0-0-0	0	1	0	0	0	0
vs. South Carolina	17	6-8	0-2	4-4	0-1-1	1	1	0	0	0	16
at Texas A&M	22	0-1	0-0	11-14	0-3-3	1	4	0	0	0	11
at Mississippi Stat	e 9	0-1	0-0	4-4	0-1-1	0	0	1	0	0	4
vs. Vanderbilt	10	2-4	1-2	2-2	0-1-1	0	0	0	0	0	7
vs. Florida	9	2-3	1-2	0-0	0-0-0	3	3	1	0	1	5
vs. South Carolina	25	4-9	1-3	1-3	0-2-2	0	2	0	0	0	10
vs. Tennessee	14	1-4	0-0	2-4	0-4-4	0	1	1	0	0	4
vs. Wright State	16	1-2	0-0	0-0	0-0-0	2	7	4	0	0	2
vs. Syracuse	12	4-7	0-2	0-0	0-0-0	1	1	1	0	0	8
vs. Baylor	14	3-4	0-0	1-2	0-2-2	2	0	3	0	0	7

CAREER HIGHS

Points:	42 vs. Mississippi State 2/12/15
FGM:	18 vs. Mississippi State 2/12/15
FGA:	30 vs. Mississippi State 2/12/15
FTM:	11 vs. Oklahoma 11/28/14
FTA:	15 vs. Oklahoma 11/28/14
3FGM:	3 vs. Tennessee 1/29/15
3FGA:	5 at Missouri 1/25/15
O-Rebounds:	4, three times, last vs. Texas A&M 2/19/15
D-Rebounds:	7, three times, last at Missouri 1/25/15
Total Rebound	ds: 10, two times, last at Missouri 1/25/15
Assists:	7 vs. Wright State 3/22/14
Blocks:	1, twice, last vs. Tennessee State 12/28/14
Steals:	4 vs. Tennessee 1/29/15
Minutes:	44 vs. Mississippi State 2/12/15



KYVIN GOODIN-ROGERS



Has great size and a solid shooting touch ... Very active rebounder and defender ... Daughter of former Louisville Cardinals star Tick Rogers, who was Kentucky's Mr. Basketball at Hart County in 1992 ... Teammate of Makalya Epps at Marion Co. High School.

Person who she would most like to have lunch with is God

If she could choose

one super power, it would be to have

psychic ability

If given the chance, she wouldn't pick a new name because she's never met another Kyvin

The No. 1 most played song on her playlist is Flex by Ruh Homie Quan KENTUCKY

5

Favorite book is A Child Called "It" by Dave Pelzer

Favorite toy as a dild was a pogo stick

If she could go in a time travel machine, she would go 10 years into the future to see where and how she was doing in life

							CAR	EER ST	ATS							
Year	GP-GS	MIN	FG-FGA	PCT	3FG-FGA	PCT	FT-FTA	PCT	OFF-DEF	TOT-AVG	PF-FO	Α	то	BLK	ST	PTS-AVG
2013-14							[ONP (Illness	s)							
2014-15	34-15	439-12.9	37-136	.272	20-66	.303	41-60	.683	43-61	104-3.1	65-1	6	29	12	22	135-4.0
TOTAL	34-15	439-12.9	37-136	.272	20-66	.303	41-60	.683	43-61	104-3.1	65-1	6	29	12	22	135-4.0

#5 • FORWARD • JR • 6-1 LEBANON, KY./MARION COUNTY HS

2014-15 (SOPHOMORE)

Played in all 34 games with 15 starts ... Started the first 15 games of the season before coming off the bench for the first time vs. Auburn (1/8/15) ... Averaged 4.0 points (eighth on the team) and 3.1 rebounds per game (sixth on the team) ... Her 20 3-pointers were the third most on the team behind Jennifer O'Neill and Makayla Epps ... Made at least one 3-pointer in 15 games, including two crucial 3s in the second half of UK's 67-56 upset of No. 2/2 South Carolina (3/1/15), and the go-ahead 3-pointer in UK's comeback over Mississippi State in the quarterfinals of the SEC Tournament ... Played 20 minutes vs. Mississippi St. in the SEC Tournament, the most since playing 25 vs. Tennessee State (12/28/14) ... Came off the bench for an SEC-high nine points vs. the Gamecocks (3/1/15), the most since netting 19 vs. Northern Kentucky (12/3/14) ... Double-figure points in two games (11 vs. App. State and 19 vs. Northern Kentucky) ... Earned first career start vs. Appalachian State (11/14/14) and scored 11 points in her collegiate debut, which tied for the 10th most in a Wildcat debut.

2013-14 (FRESHMAN)

Missed the 2013-14 season after being diagnosed with a pulmonary embolism on Oct. 28, 2013.

HIGH SCHOOL

Ranked as the nation's 59th-best player by Blue Star Basketball, 19th-best forward by ESPN.com ... Four-time First-Team All-State selection ... Averaged 12.1 points, 7.8 rebounds, 3.1 steals and 2.4 blocks per game as a senior ... Finished career with 2,401 points, 1,663 rebounds and 463 blocks, ranking ninth all-time in rebounds and seventh in blocks ... Finalist for the 2013 Kentucky Miss Basketball Award ... Led the top-ranked Lady Knights to a perfect 39-0 record in 2013 and Marion County's first state tournament title in eight appearances ... The Lady Knights became the first undefeated state champ since Marshall County in 1984 ... Given the Leadership Award in the 2012 Houchens Industries/KHSAA Girls' State Basketball Tournament championship game ...

CAREER HIGHS

Points:	19 vs. NKU 12/3/14
FGM:	7 vs. NKU 12/3/14
FGA:	14 vs. Tennessee State 12/28/14
FTM:	5 vs. Appalachian State 11/14/14
FTA:	6, three times, last vs. Illinois 11/27/14
3FGM:	2, five times, last vs. South Carolina 3/1/15
3FGA:	4, four times, last vs. South Carolina 3/1/15
O-Rebounds	s: 6 vs. Morehead State 11/19/14
D-Rebounds	s: 8 vs. USF 11/29/14
Total Rebou	inds: 9 vs. Morehead State 11/19/14
Assists:	1, three times, last vs. Louisville 12/7/14
Blocks:	4 vs. Appalachian State 11/14/14
Steals:	3 vs. NKU 12/3/14
Minutes:	25 vs. Tennessee State 12/28/14

Averaged 13.4 points, 9.1 rebounds, 2.4 steals and 1.7 assists for the 5th Region champs as a junior ... Chose Kentucky over Louisville.

PERSONAL

Date and Place of Birth: May 23, 1995/Louisville, Ky. ... Parent(s): Kiyonta Goodin & Tick Rogers ... Siblings: Arianna and Trent ... Major: Integrated Strategic Communication ... High School and Coach: Marion County High School/Trent Milby ... Shooting Hand: Right

THE CATS' CAUSE

Volunteered to pack and deliver food for God's Pantry BackPack program ... Spoke to students at Waggener Elementary School ... Part of a group that helped collect blankets for UK Children's Hospital ... National Student-Athlete Day volunteer.

GAME-BY-GAME STATS

(Sophomore - 2014 Opponent	Min	EG-A	3PT-A	ET-A	O-D-T	PF	Α	то	RS	ст	PTS
vs. Appalachian St.		2-5	2-4	5-6	1-5-6	4	1	1	4	0	11
vs. Baylor	24	1-4	1-4	4-6	1-4-5	4	0	3	1	1	7
vs. Morehead State	17	2-8	1-3	0-0	6-3-9	5	0	1	0	1	5
at Central Michigan	23	2-9	1-4	3-4	2-5-7	1	0	1	0	1	8
vs. Illinois	22	2-5	0-0	4-6	3-3-6	2	0	1	1	0	8
vs. Oklahoma	3	0-1	0-1	1-2	1-1-2	2	0	0	1	0	1
vs. South Florida	21	0-1	0-0	0-0	0-8-8	4	1	4	0	0	0
vs. Northern KY	16	7-12	2-2	3-4	4-0-4	3	0	2	1	3	19
at Louisville	20	1-4	0-2	4-4	0-5-0	5	1	2	0	2	6
vs. MTSU	11	1-2	1-1	1-2	2-2-4	1	0	1	0	1	4
vs. Belmont	10	3-4	2-3	0-2	1-0-1	3	0	0	0	0	8
at Duke	13	0-8	0-4	3-4	4-2-6	3	0	0	0	0	3
vs. Tennessee St.	25	4-14	0-5	0-0	3-3-6	1	0	2	0	2	8
at Alabama	11	2-6	2-2	0-0	0-1-1	2	0	0	1	0	6
vs. Ole Miss	7	0-2	0-1	0-0	0-1-1	0	0	0	0	0	0
vs. Auburn	14	1-3	1-2	2-3	0-2-2	2	0	0	0	1	5 3
at South Carolina	17	1-5	1-2	0-0	1-0-1	3	0	1	0	2	
vs. Florida	10	0-2	0-1	0-1	2-1-3	1	0	1	0	0	0
at LSU	11	1-2	1-1	0-0	1-2-3	2	0	1	0	2	3
at Missouri	3	1-2	1-1	0-0	0-0-0	1	0	0	0	0	3
vs. Tennessee	10	0-1	0-1	0-0	0-3-3	2	0	0	0	1	0
vs. Georgia	16	0-5	0-4	3-4	1-2-3	1	0	0	0	1	3
at Vanderbilt	3	0-1	0-1	0-0	0-0-0	0	0	2	0	0	0
vs. Miss. State	3	0-0	0-0	0-0	0-0-0	1	0	0	0	0	0
at Tennessee	4	0-2	0-1	0-0	0-1-1	1	0	0	0	0	0
vs. Texas A&M	8	0-2	0-1	0-0	0-0-0	0	0	1	0	0	0
at Ole Miss	5	0-1	0-1	0-0	0-0-0	0	0	0	0	0	0
at Arkansas	5	0-1	0-1	0-2	1-0-1	1	0	2	0	0	0
vs. South Carolina	19	2-6	2-4	3-4	1-2-3	0	0	1	0	1	9
vs. Vanderbilt	11	1-1	0-0	0-0	0-1-1	4	0	0	0	0	2
vs. Miss. State	20	2-5	1-2	0-0	2-1-3	3	0	0	1	0	5
vs. Tennessee	13	1-7	1-3	1-2	2-0-2	1	1	0	0	2	4
vs. Tennessee State	16	0-3	0-3	0-0	1-2-3	2	1	2	1	1	0
vs. Dayton	11	0-2	0-1	4-4	3-1-4	3	1	1	1	0	4



LINNAE HARPER

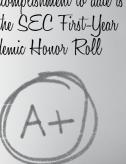
GENERAL

A tough competitor with a knack for attacking and finishing in traffic ... Excellent rebounder and on-ball defender ... Can play a variety of positions ... Very aggressive with the ball and has a nose for the ball ... Won a silver medal for the USA in the Pan American Games ... Was a teammate of Janee Thompson at Whitney Young High School in Chicago ... Chose Kentucky over Tennessee, Miami, Ohio State and UCLA.

- SEC All-Defensive Team (2015)
- SEC All-Tournament Team (2014)
- SEC All-Freshman Team (2014)
- SEC Academic Honor Roll (2014, 2015)
- SEC Freshman of the Week (Dec. 16, 2013)
- Team USA, Pan American Games (2015)



Prized accomplishment to date is making the SEC First-Year | Academic Honor Roll





							CAR	EER ST	ATS							
Year	GP-GS	MIN	FG-FGA	PCT	3FG-FGA	PCT	FT-FTA	PCT	OFF-DEF	TOT-AVG	PF-FO	Α	то	BLK	ST	PTS-AVG
2013-14	35-0	498-14.2	105-224	.469	6-25	.240	27-48	.563	45-52	97-2.8	52-0	27	37	2	25	243-6.9
2014-15	34-17	896-26.4	162-419	.387	11-45	.244	54-105	.514	100-140	240-7.1	73-0	54	86	5	69	389-11.4
TOTAL	69-17	1394-20.2	267-643	.415	17-70	.243	81-153	.529	145-192	337-4.9	125-0	81	123	7	94	632-9.2

#15 • GUARD • JR • 5-8 CHICAGO, ILL./WHITNEY YOUNG

2014-15 (SOPHOMORE)

Named to the SEC All-Defensive Team by league coaches ... Named to the SEC Winter Sports Academic Honor Roll ... Played in all 34 games with 17 starts, her first career nod was at Duke (12/21) ... Led the team and ranked seventh in the SEC in rebounding, averaging 7.1 per game ... Only player under 6-foot-0 in the top 10 of SEC rebounding ... Only player in the nation to stand at 5-8 or under and average more than 7.0 rpg ... Shortest player to lead UK in rebounding in school history ... First guard to grab a team-high rebounding mark since Stacey Reed in 1994-95 ... Team's third-leading scorer (11.5 ppg) ... Led the team and ranked tied for third in the SEC in steals with 69 - 23 more than any other player ... One of three players in the SEC to rank in the top 10 in rebounding and steals (Ole Miss' Tia Faleru and LSU's Raigyne Moncrief were the others) ... Four of her seven double-doubles were in SEC play ... Recorded her seventh double-double of the season in the NCAA Tournament against Tennessee State (3/20/15), scoring a team-high 16 points and grabbing a team-high 10 rebounds ... Scored a season and career-high tying 22 points in win at Vanderbilt (2/8/15) ... Marked her second-career 20+ point scoring game ... Inked her fourth career and season double-double at LSU (1/18/15) with 16 points and a career-high 15 rebounds ... Scored 12 points and grabbed a career-high 14 rebounds vs. Ole Miss (1/4/15), including a career-high eight of her 14 boards were offensive ... Also played a career-high 36 minutes in the win ... Averaged 9.3 points per game in the Paradise Jam ... Set new career highs in field goals made (10), field goals attempted (21), points (22), minutes played (28) and rebounds (12) against Oklahoma ... Charted her second career double-double vs. the Sooners (22/12).

2013-14 (FRESHMAN)

Appeared in all 35 of UK's game as a true freshman ... Averaged 6.9 points and 2.8 rebounds per game ... Named to the SEC All-Tournament Team after averaging 10.3 points off the bench in leading UK to the SEC Tournament championship game ... Named to the SEC All-Freshman Team by the league's coaches

CAREER HIGHS

Points:	22, twice, last at Vanderbilt 2/8/15
FGM:	10 vs. Oklahoma 11/28/14
FGA:	21 vs. Oklahoma 11/28/14
FTM:	7 vs. Tennessee State 12/28/14
FTA:	12 vs. Tennessee State 12/28/14
3FGM: 2, three t	imes, last vs. Tennessee State 3/20/15
3FGA:	4 vs. Florida 1/15/15
O-Rebounds:	8 vs. Ole Miss 1/4/15
D-Rebounds:	8 vs. Louisville 12/7/14
Total Rebounds:	16 vs. LSU 1/18/15
Assists:	6 vs. Tennessee State 12/28/14
Blocks: 1, four t	imes, last vs. Mississippi State 2/12/15
Steals:	6 vs. Florida 1/15/15
Minutes:	38 vs. Ole Miss 2/23/15

... Totaled 45 offensive rebounds, second among all the guards, despite playing just 14.2 minutes per game ... Scored 10 or more points in three straight games after 12 vs. Wright State (3/22) ... Scored 14 points on 6-of-10 shooting from the field in the Sweet 16 vs. Baylor (3/29) ... Finished with 12 points, five boards and two assists in a career-high 27 minutes off the bench in the SEC Tournament semifinals vs. USC (3/8) ... Recorded 11 of her 12 points in the SEC Championship game vs. UT (3/9) in the first half ... Scored 16 points at Texas A&M (2/23) on 6-of-9 shooting in 25 minutes off the bench ... Had back-toback double-digit scoring games, scoring 10 points and grabbing five boards in 17 minutes at Florida (2/9) and posting 10 points with five rebounds vs. Ole Miss (2/14) ... Named SEC Freshman of the Week (12/16/13) after averaging 14.5 points and 4.5 rebounds in two wins vs. DePaul and ETSU ... Finished with career highs in points (18), minutes played (18), field goals made (7), defensive rebounds (4), free-throws made (4) and attempted (5) at DePaul (12/12/13) ... Named to the SEC First-Year Academic Honor Roll

HIGH SCHOOL

McDonald's High School All-American (2013) ... Had eight points, three rebounds, four assists, one blocked shot and two steals in helping the East squad win the McDonald's All-American Game ... Earned the McDonald's Sportsmanship Award for her actions during the week's festivities ... One of six finalists for McDonald's National High School Player of the Year (2013) ... Nike/WBCA High School All-American (2013) ... Had eight points, three rebounds, four assists, one blocked shot and three steals in the Nike/ WBCA All-American Game ... USA Today All-USA First Team (2013) ... Finalist for Naismith National High School Player of the Year (2012, 2013) ... MaxPreps All-American (2013) ... Chicago Sun-Times Player of the Year (2013) ... Illinois Basketball Coaches Association 3A/4A All-State first team (2010, 2011, 2012, 2013) ... Averaged 19.0 ppg, 8.9 rpg and 5.7 apg as a senior at Whitney Young ... Helped lead her team to four city titles and the 2012 Illinois Class 4A state championship ... One of 12 players selected to the 2013 USA Basketball Women's U19 World Championship Team ... Helped Team USA win the gold medal with a 61-28 victory over France in the gold-medal game ... Tallied six points, three rebounds, two steals and an assist in the title game ... Averaged 8.4 points, 5.0 rebounds, 3.6 assists and 2.0 steals in helping Team USA complete a 9-0 charge through the tournament ... Also won gold medals as a member of the 2012 USA U17 World Championship Team and the 2011 FIBA Americas U16 Championship Team ... Named to the five-member 2012 FIBA U17 World Championship All-Tournament Team after averaging 7.9 ppg., 6.0 rpg and 2.4 apg ... Awarded an honorary bronze medal in the inaugural 2011 FIBA 3x3 U18 World Championship ... Named the Tribune All-State First Team as a junior after averaging 18.7 points,

GAME-BY-GAME STATS

Opponent	Min	FG-A	3PT-A	FT-A	O-D-T		Α.	TO	BS	ST	PTS
vs. Appalachian St.		8-16	1-3	0-0	2-5-7	0	4	4	2	0	17
vs. Baylor	19	4-10	1-2	2-4	1-5-6	0	0	0	0	0	11
vs. Morehead State	25	6-12	0-1	1-4	5-5-10	3	1	1	0	1	13
at Central Michigar	1 22	5-11	0-1	0-1	5-1-6	1	0	3	0	5	10
vs. Illinois	27	0-5	0-1	2-2	0-2-2	4	1	3	0	3	4
vs. Oklahoma	28	10-21	1-3	1-4	7-5-12	4	2	5	0	4	22
vs. South Florida	17	1-6	0-0	1-2	2-1-3	1	1	2	0	0	3
vs. Northern KY	24	5-10	0-0	3-7	3-0-3	2	4	1	0	1	13
at Louisville	17	5-9	1-1	1-3	0-8-8	3	2	2	0	1	12
vs. MTSU	19	2-11	0-0	0-0	3-5-8	1	0	4	1	2	4
vs. Belmont	30	6-14	0-1	0-0	5-2-7	3	2	0	0	0	12
at Duke	25	1-8	0-0	0-0	3-2-5	4	2	1	0	2	2
vs. Tennessee St.	33	5-12	0-1	7-12	6-2-8	3	6	4	0	4	17
at Alabama	24	3-9	0-1	1-3	1-4-5	3	0	4	1	4	7
vs. Ole Miss	36	6-16	0-0	0-4	8-6-14	3	1	5	0	4	12
vs. Auburn	31	7-15	0-1	1-3	1-4-5	1	2	3	1	0	15
at South Carolina	21	3-10	1-2	2-2	2-2-4	4	0	2	0	2	9
vs. Florida	32	7-15	0-4	0-2	2-7-9	0	0	3	1	6	14
at LSU	31	6-16	0-0	4-4	7-8-15	2	2	8	0	2	16
at Missouri	25	6-14	0-0	3-8	4-7-11	3	0	0	0	4	15
vs. Tennessee	21	3-11	1-4	2-2	0-1-1	2	2	2	0	1	9
vs. Georgia	33	5-18	0-3	1-1	3-5-8	1	1	6	0	2	11
at Vanderbilt	26	9-17	0-0	4-5	4-1-5	2	3	2	0	1	22
vs. Mississippi St.	34	4-17	0-2	0-0	1-5-6	3	3	4	1	1	8
at Tennessee	31	4-13	0-1	2-2	1-5-6	1	1	3	0	0	10
vs. Texas A&M	29	5-15	0-2	3-4	2-5-7	2	2	2	0	2	13
at Ole Miss	38	6-18	2-4	2-4	3-7-10	2	0	2	0	2	16
at Arkansas	25	4-8	0-1	0-1	2-5-7	1	1	3	0	1	8
vs. South Carolina	23	3-10	0-1	1-2	2-6-8	1	0	0	0	1	7
vs. Vanderbilt	26	9-15	0-0	0-1	4-3-7	1	2	3	0	1	18
vs. Mississippi St.	12	0-1	0-0	0-0	0-0-0	4	0	3	0	1	0
vs. Tennessee	32	7-20	1-2	0-0	3-2-5	1	0	0	0	4	15
vs. Tennessee State	24	4-8	2-2	6-10	3-7-10	4	5	2	0	4	16
vs. Dayton	29	3-8	0-1	3-6	5-7-12	3	4	1	1	1	9

(11631111011 - 2013-											
Opponent	Min	FG-A	3PT-A	FT-A	O-D-T	PF	Α	TO	BS	ST	PTS
at Marist	8	0-1	0-0	1-2	0-1-1	4	2	2	0	1	1
at Wagner	14	2-9	0-1	2-2	3-1-4	0	1	0	0	0	6
vs. Ga. Southern	17	6-9	0-1	1-3	0-0-0	3	0	1	0	2	13
vs. Central Michiga	an 9	1-2	0-0	0-0	0-1-1	1	2	2	0	2	2
vs. Lipscomb	11	5-11	0-1	2-2	6-1-7	1	1	1	0	2	12
at MTSU	11	2-5	0-0	0-1	1-0-1	0	0	1	0	0	4
vs. Bradley	15	4-8	0-0	2-2	3-0-3	1	1	3	0	1	10
vs. Louisville	8	0-2	0-0	0-0	1-0-1	0	1	0	0	2	0
vs. Baylor	11	1-4	0-0	0-0	3-1-4	1	1	1	0	0	2
at DePaul	18	7-9	0-1	4-5	1-4-5	3	1	1	0	0	18
vs. ETSU	19	5-6	0-0	0-0	3-1-4	3	0	1	0	2	10
vs. Duke	17	3-7	0-2	1-1	0-1-1	1	0	0	0	2	7
vs. Grambling Stat	e 19	7-14	0-0	1-2	5-2-7	2	0	2	0	2	15
at Alabama	18	4-5	0-0	0-0	0-2-2	3	1	2	0	1	8
vs. Florida	14	3-5	0-2	1-2	0-1-1	1	0	2	0	0	7
at South Carolina	9	0-4	0-0	0-0	0-1-1	2	1	0	0	1	0
vs. Missouri	13	1-6	0-2	0-0	1-1-2	3	1	1	0	0	2
at Auburn	25	6-10	0-1	1-2	5-2-7	0	3	1	0	1	13
vs. Alabama	10	0-4	0-0	0-0	0-0-0	2	0	0	0	0	0
vs. Arkansas	3	0-1	0-0	0-0	0-1-1	0	0	0	0	0	0
at Georgia	14	2-3	1-2	0-0	0-2-2	0	0	0	1	0	5
vs. LSU	11	1-5	1-3	1-2	0-1-1	2	2	1	0	0	4
at Florida	17	4-7	0-1	2-3	3-2-5	1	1	1	0	0	10
vs. Ole Miss	18	5-10	0-0	0-2	3-2-5	1	3	3	0	0	10
at Tennessee	7	2-4	0-1	0-0	0-0-0	0	0	0	0	0	4
vs. South Carolina	5	0-4	0-1	0-0	1-0-1	1	0	0	0	0	0
at Texas A&M	25	6-9	1-1	3-4	0-2-2	0	1	2	0	1	16
at Mississippi State	e 10	1-5	0-0	0-1	2-0-2	4	1	1	0	1	2
vs. Vanderbilt	16	2-5	0-1	1-2	0-0-0	2	0	1	0	0	5 7
vs. Florida	10	3-7	0-0	1-2	1-3-4	1	0	1	0	1	
vs. South Carolina	27	5-9	0-0	2-6	1-4-5	2	2	1	1	0	12
vs. Tennessee	25	5-10	1-2	1-2	0-4-4	1	1	2	0	1	12
vs. Wright State	18	6-10	0-0	0-0	0-7-7	3	0	1	0	1	12
vs. Syracuse	9	0-4	0-0	0-0	0-3-3	2	0	2	0	1	0
vs. Baylor	17	6-10	2-2	0-0	2-1-3	1	0	0	0	0	14
											_

13.0 rebounds, 3.0 assists and 1.5 steals for Class 4A champion Young (34-0) ... Chicago Tribune All-State special mention (2011) ... Illinois Basketball Services Large Newcomer of the Year (2010) ... Played AAU for Illinois Lady Fire; won 2011 Deep South Classic and 2011 U.S. Junior National Championship.

PERSONAL

Date and Place of Birth: Jan. 31, 1995/Chicago, Ill. ... Parent(s): Ericka Harper ... High School and Coach: Whitney Young High School/Corryne Irvin ... Major: Communication ... Shooting hand: left

THE CATS' CAUSE

Volunteered to pack for God's Pantry BackPack program ... Part of a group that helped collect blankets for UK Children's Hospital ... National Student-Athlete Day volunteer.

ALEXIS JENNINGS

KENTUCKY

GENERAL

Extremely versatile post player ... Has the ability to run the floor and has 3-point shooting range ... Mother, Tracy McCall, was a four-year starter at the University of North Alabama and was inducted in the UNA Hall of Fame in 2003.

• SEC All-Freshman Team (2015)

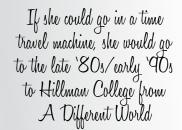
• SEC Freshman of the Week (2014, 2015)

The No. 1 most played song on her playlist is Crooked Smile by J. Cole

Person from history who she would most like to have lunch with is Langston Hughes

Favorite book is Copper Sun by Sharon Draper

> Her dream job is to be a physical therapist in the NBA



If she could choose one super power, it would be to have super strength



							CAR	EER ST	ATS							
Year	GP-GS	MIN	FG-FGA	PCT	3FG-FGA	PCT	FT-FTA	PCT	OFF-DEF	TOT-AVG	PF-FO	Α	то	BLK	ST	PTS-AVG
2014-15	34-3	589-17.3	90-200	.450	12-46	.261	74-99	.747	50-80	130-3.8	81-1	8	43	23	19	266-7.8
TOTAL	34-3	589-17.3	90-200	.450	12-46	.261	74-99	.747	50-80	130-3.8	81-1	8	43	23	19	266-7.8

#35 • FORWARD • SOPH • 6-2 MADISON, ALA./SPARKMAN

2014-15 (FRESHMAN)

Named to the SEC All-Freshman Team ... Averaged 7.8 points per game and 3.8 rebounds per game in 17.3 minutes per game ... In SEC play, upped her average to 8.4 ppg (sixth on the team) to go along with 4.6 rpg ... Hit 11 3-pointers (fifth on the team) ... Scored in double figures 14 times, and had at least one point in 30 of 34 games ... Hit 34 of her last 43 free throw attempts ... Started in three SEC games, her first against Auburn (1/8/15) ... Earned SEC Freshman of the Week honors for the second time after scoring a career-high 27 points vs. Tennessee State ... Also had career highs in minutes (29), field goals made (8), 3-pointers (3) and rebounds (8) ... Collected her first career double-double at LSU (1/18/15) with 13 points and 11 rebounds, including a career-high seven offensive boards ... Had back-toback 20-point games after scoring 27 vs. Tennessee State and 21 vs. Alabama ... First UK freshman to accomplish that feat since A'dia Mathies in 2010 \dots Named SEC Freshman of the Week on Dec. 15 after setting then career highs in points, rebounds, blocks, and recording her first back-to-back double-figure games ... Scored a then career-high 17 points at Duke (12/21/14), for her third-straight double-figure scoring game.

HIGH SCHOOL

Rated as the ninth-best forward in the 2014 class by ESPN.com ... Named Gatorade Alabama Player of the Year and 6A Player of the Year after averaging 22.5 points, 10.5 rebounds, 3.9 blocks, 3.2 steals per game and shooting 81 percent from the free throw line during the Senators' run to the state championship game ... Also named Class 6A and Tennessee Valley Player of the Year ... Three-time First-Team All-State selection ... Named to the 2014 Women's Basketball Coaches Association High School All-America Team ... During her junior year she was named the Huntsville Times Player of the Year and was a finalist for the 6A Player of the Year and Miss Basketball after averaging 22.1 points, 9.6 rebounds, 3.3 blocks and 3.2 steals per game ... Earned Class 6A All-State First Team honors along with being named to the ASWA Super 5 and the AL.com after leading Sparkman to a

CAREER HIGHS

Points:	27 vs. Tennessee State 12/28/14
FGM:	9 at Alabama 1/2/15
FGA:	15 vs. Tennessee State 12/28/14
FTM:	8 vs. Tennessee State 12/28/14
FTA:	12 vs. Tennessee State 12/28/14
3FGM:	3 vs. Tennessee State 12/28/14
3FGA:	4 vs. Tennessee State 12/28/14
O-Rebounds:	7 vs. LSU 1/18/15
D-Rebounds:	6, at Ole Miss 2/24/15
Total Rebounds:	11 vs. LSU 1/18/15
Assists:	1 vs. Appalachian State 11/14/14
Blocks:	3 vs. South Carolina 3/1/15
Steals:	2, two times, last vs. LSU 1/18/15
Minutes:	30 vs. LSU 1/18/15

33-1 record ... 42 percent career 3-point shooter and finished second in the state as a sophomore in the 3-point shooting competition ... Helped Sparkman compile a 117-15 overall record during her prep career ... Chose UK over Alabama, Georgia, Florida, Florida State and Middle Tennessee ... Teammate of Jaycee Coe on the Tennessee Flight AAU team.

PERSONAL

Date and Place of Birth: March 7, 1996/Huntsville, Ala. ... Parent(s): Tracy McCall ... Siblings: Kendal and Jauan ... Major: Kinesiology ... High School and Coach: Sparkman HS/Patrick Delay ... Shooting Hand: Right

THE CATS' CAUSE

Volunteered to pack and deliver food for God's Pantry BackPack program ... Part of a group that helped collect blankets for UK Children's Hospital.

GAME-BY-GAME STATS

(Freshman - 2014-1	15)										
Opponent	Min	FG-A	3PT-A	FT-A	O-D-T	PF	Α	то	BS	ST	PTS
vs. Appalachian St.	14	2-3	0-0	6-8	1-3-4	4	1	3	0	1	10
vs. Baylor	4	0-0	0-0	0-0	0-0-0	0	0	1	0	1	0
vs. Morehead State	15	3-9	0-1	0-0	1-0-1	0	0	0	0	0	6
at Central Michigan	19	1-3	1-1	2-2	1-1-2	4	0	1	0	0	2
vs. Illinois	6	0-2	0-0	0-0	1-1-2	0	0	1	0	0	0
vs. Oklahoma	12	0-2	0-1	3-4	0-1-1	4	0	4	1	0	3
vs. South Florida	9	0-0	0-0	0-0	2-1-3	1	0	1	1	0	0
vs. Northern KY	18	0-3	0-1	1-4	0-4-4	2	0	1	0	0	1
at Louisville	3	0-0	0-0	0-0	0-0-0	1	0	1	0	0	0
vs. MTSU	18	3-6	1-1	4-4	3-4-7	1	0	2	2	0	11
vs. Belmont	14	3-7	0-2	4-4	2-3-5	2	0	0	1	0	10
at Duke	24	7-13	0-3	3-4	1-2-3	4	0	1	1	1	17
vs. Tennessee St.	29	8-15	3-4	8-12	5-3-8	1	0	0	1	1	27
at Alabama	26	9-14	0-0	3-6	4-1-5	3	0	1	1	2	21
vs. Ole Miss	17	4-6	0-1	1-1	0-2-2	5	0	2	0	1	9
vs. Auburn	26	5-9	0-1	1-2	1-0-1	2	0	0	0	1	12
at South Carolina	29	4-15	0-3	2-2	0-4-4	4	1	1	2	0	10
vs. Florida	19	2-4	0-1	0-0	0-3-3	3	1	1	0	0	4
at LSU	30	4-9	0-1	5-6	7-4-11	1	0	1	2	2	13
at Missouri	22	3-7	2-5	2-2	2-4-6	2	1	2	0	1	10
vs. Tennessee	22	5-8	2-3	0-0	2-5-7	4	0	3	0	1	12
vs. Georgia	14	3-8	0-2	4-4	3-1-4	4	0	2	1	0	10
at Vanderbilt	15	2-2	0-0	0-0	2-1-3	4	0	0	0	2	4
vs. Mississippi St.	14	1-2	0-1	0-0	2-1-3	2	1	1	0	0	2
at Tennessee	26	1-5	0-1	3-4	1-4-5	4	0	2	1	1	5
vs. Texas A&M	11	2-4	0-1	0-0	1-1-2	2	0	2	0	0	4
at Ole Miss	24	3-6	2-3	2-5	2-6-8	4	1	1	1	0	10
at Arkansas	21	2-6	0-1	3-4	0-4-4	3	0	1	1	0	7
vs. South Carolina	13	1-5	0-1	0-0	2-3-5	4	1	1	3	0	2
vs. Vanderbilt	14	2-4	0-2	5-7	0-0-0	2	0	0	1	1	9
vs. Mississippi State	23	2-4	0-0	1-2	0-4-4	2	0	1	1	2	5
vs. Tennessee	18	1-6	0-0	2-2	2-3-5	1	0	3	0	0	4
vs. Tennessee State	19	4-9	1-5	6-7	1-5-6	0	0	0	2	1	15
vs. Dayton	13	3-4	0-0	2-3	0-1-1	3	1	1	0	0	8



ALYSSA RICE

GENERAL

Combination of size and speed will be key for Kentucky in the post ... Her versatility makes her difficult to defend ... Great ball handler and shooter ... Tough finisher around the basket.

Favorite book is Speak by Laura Halse Anderson Person who she would most like to have lunch with is Jesus

Favorite toy as a child was a Barbie doll

The No. 1 most played song on her playlist is What is Love by V. Bozeman

If she had to pick a new name it would be Jayda

Her dream job is to be a pastry duef



If she could choose one super power, it would be the ability to read minds

	CAREER STATS															
Year	GP-GS	MIN	FG-FGA	PCT	3FG-FGA	PCT	FT-FTA	PCT	OFF-DEF	TOT-AVG	PF-FO	Α	то	BLK	ST	PTS-AVG
2014-15	34-11	484-14.2	32-89	.360	0-0	.000	36-57	.632	37-54	91-2.7	98-3	7	37	24	9	100-2.9
TOTAL	34-11	484-14.2	32-89	.360	0-0	.000	36-57	.632	37-54	91-2.7	98-3	7	37	24	9	100-2.9

#45 • CENTER • SOPH • 6-3 REYNOLDSBURG, OHIO/REYNOLDSBURG

2014-15 (FRESHMAN)

Played in all 34 games with 10 starting assignments ... Averaged 2.9 points per game, while grabbing 2.7 boards per game ... Averaged 2.9 ppg and 2.1 rpg in SEC play ... Scored a career-high tying nine points in UK's win over Tennessee State in the NCAA Tournament first round (3/20/15) on 2-of-2 shooting from the floor and 5-of-6 from the foul line ... Tallied a career-high nine points at Vanderbilt (2/8/15), while also grabbing two rebounds and recording a career-high three blocks ... Earned her first career start vs. Middle Tennessee State (12/12/14) and swatted away a career-high two blocks in 19 minutes ... Scored at least one point in 29 of 34 games played ... Grabbed a career-high eight rebounds vs. Oklahoma (11/28/14) ... Led UK with two steals in just 18 minutes of action in the win over No. 8/9 Baylor (11/17/14) in Rupp Arena.

and Coach: Reynoldsburg HS/Jack Purtell... Shooting Hand: Right

THE CATS' CAUSE

Volunteered to pack and deliver food for God's Pantry BackPack program ... Part of a group that helped collect blankets for UK Children's Hospital.

GAME-BY-GAME STATS

(Freshman - 2014-	15)										
Opponent	Min	FG-A	3PT-A	FT-A	O-D-T	PF	Α	то	BS	ST	PTS
vs. Appalachian St.		2-5	0-0	1-2	2-1-3	3	0	1	0	0	5
vs. Baylor	18	1-3	0-0	0-0	1-0-1	3	0	1	0	2	2
vs. Morehead Stat	e 16	1-2	0-2	1-2	2-0-2	3	1	1	1	1	3
at Central Michiga	n 10	1-3	0-0	0-0	1-1-2	2	0	1	0	0	4
vs. Illinois	6	1-3	0-0	0-0	1-1-2	2	0	3	1	0	2
vs. Oklahoma	21	0-4	0-0	2-2	1-7-8	5	0	2	1	0	2
vs. South Florida	19	1-5	0-0	1-2	2-3-5	3	1	2	1	0	3
vs. Northern KY	13	0-1	0-0	3-4	1-2-3	5	1	1	0	0	3
at Louisville	15	0-3	0-0	0-0	2-1-3	4	0	1	0	1	4
vs. MTSU	19	1-3	0-0	1-2	2-3-5	1	0	2	2	1	3
vs. Belmont	21	1-3	0-0	2-2	0-2-2	1	0	2	1	0	4
at Duke	16	0-4	0-0	0-2	3-0-3	2	0	2	0	0	0
vs. Tennessee Stat	e 11	1-1	0-0	3-6	1-2-3	2	0	1	1	0	5
at Alabama	6	0-0	0-0	1-2	0-1-1	4	1	1	0	0	1
vs. Ole Miss	12	0-2	0-0	0-0	2-3-5	2	0	0	0	0	0
vs. Auburn	12	3-4	0-0	0-0	0-1-1	4	0	1	0	0	6
at South Carolina	14	1-2	0-0	2-2	1-3-4	4	0	1	0	0	4
vs. Florida	17	2-2	0-0	1-2	0-1-1	3	0	0	0	0	5
at LSU	16	1-3	0-0	2-2	1-0-1	4	0	1	0	1	4
at Missouri	17	1-3	0-0	0-0	2-2-4	4	1	1	0	0	2
vs. Tennessee	11	0-1	0-0	0-0	0-1-1	2	0	1	2	0	0
vs. Georgia	21	2-2	0-0	3-4	3-1-4	3	1	3	1	0	7
at Vanderbilt	17	3-5	0-0	3-4	2-0-2	5	1	0	3	0	9
vs. Mississippi St.	21	1-4	0-0	0-2	1-2-3	4	0	1	1	0	2
at Tennessee	11	0-3	0-0	0-0	1-2-3	4	0	1	1	0	0
vs. Texas A&M	10	0-1	0-0	0-1	0-0-0	0	1	1	1	1	0
at Ole Miss	6	0-1	0-0	1-2	0-0-0	1	0	0	0	0	1
at Arkansas	12	1-1	0-0	1-1	0-3-3	2	0	0	2	1	3
vs. South Carolina	8	1-1	0-0	0-0	0-0-0	2	0	1	0	0	2
vs. Vanderbilt	15	1-5	0-0	0-0	1-3-4	3	0	1	1	0	2
vs. Mississippi Stat		0-0	0-0	0-0	0-2-2	0	0	0	0	0	0
vs. Tennessee	7	1-1	0-0	0-0	1-0-1	2	0	0	0	0	2
vs. Tennessee Stat		2-2	0-0	5-6	1-4-5	3	0	3	2	1	9
vs. Dayton	18	2-6	0-0	3-5	2-2-4	2	0	0	2	0	7

HIGH SCHOOL


Ranked the No. 3 post player in the country and 20th overall player according to ESPN.com ... Named Reynoldsburg's first McDonald's All-American ... USA Today Third-Team All-American ... WBCA All-American honorable mention ... Holds the scoring (1433) and rebounding all-time record (904) at Reynoldsburg High School ... Led the Raiders to a 96-11 record during her four seasons ... Named Associated Press First-Team All-Ohio and The Columbus Dispatch All-Metro team player of the year after averaging 19.1 points per game as a senior ... As a junior, led the Raiders to a 24-4 overall record and averaged 15.2 points, 7.8 rebounds and 4.0 blocks per game, while shooting 65 percent from the floor ... Named First-Team All-Ohio ... Named to the MaxPreps 2013 Girls Basketball All-America Team ... Chose Kentucky over Virginia, Maryland, Ohio State and West Virginia ... Member of the National Honor Society ... Played AAU for Sports City U.

PERSONAL

Date and Place of Birth: November 13, 1995/Forrest City, Ark. ... Parent(s): Thomas and Laurie Rice ... Siblings: Brittany and Jordan ... Major: Pre-Management, minor in communication ... High School

CAREER HIGHS

Points:	9 at Vanderbilt 2/8/15
FGM:	3, twice, last vs. Vanderbilt 2/8/15
FGA:	5 twice, last vs. Vanderbilt 2/8/15
FTM: 3, four ti	imes, twice, last vs. Vanderbilt 2/8/15
FTA:	6 vs. Tennessee State 12/28/14
3FGM:	
3FGA:	2 vs. Morehead State 11/19/14
O-Rebounds:	3, twice, last vs. Georgia 2/1/15
D-Rebounds:	7 vs. Oklahoma 11/28/14
Total Rebounds:	8 vs. Oklahoma 11/28/14
Assists:	1, six times, last vs. Vanderbilt 2/8/15
Blocks:	3 vs. Vanderbilt 2/8/15
Steals:	2 vs.Baylor 11/17/14
Minutes: 21, four	times, last vs. Mississippi St. 2/12/15



JANEE THOMPSON

GENERAL

A pure shooter who has great ball-handling skills and is known as a lock down defender ... Recovered from injury that sidelined her last season and looking to regain her full strength in preseason practice ... Was a teammate of Linnae Harper at Whitney Young High School in Chicago.

- SEC Academic Honor Roll (2013, 2014, 2015)
- SEC Player of the Week (2015, twice)



Person from history who she would most like to have lunch with is Alexander the Great

If she could go in a time travel machine, she would go back the 2009 Illinois State Championship game



	CAREER STATS															
Year	GP-GS	MIN	FG-FGA	PCT	3FG-FGA	PCT	FT-FTA	PCT	OFF-DEF	TOT-AVG	PF-FO	Α	то	BLK	ST	PTS-AVG
2012-13	34-0	365-10.7	47-136	.346	12-40	.300	30-42	.714	9-24	33-1.0	46-2	31	38	1	21	136-4.0
2013-14	35-33	715-20.4	107-270	.396	15-58	.259	71-108	.657	22-51	73-2.1	84-1	107	105	1	39	300-8.6
2014-15	17-17	522-30.7	56-149	.376	9-31	.290	50-64	.781	8-40	48-2.8	40-2	52	58	3	29	171-10.1
TOTAL	86-50	1602-18.6	210-555	.378	36-129	.279	151-214	.706	39-115	154-1.8	170-5	190	201	5	89	607-7.1

#3 • GUARD • SR • 5-7 CHICAGO, ILL./WHITNEY YOUNG HS

2014-15 (JUNIOR)

Named to the SEC Winter Sports Academic Honor Roll ... Suffered a dislocated ankle and broken fibula against South Carolina and missed the final 17 games of the season ... Averaged 10.1 points (fourth on the team and 27th in the SEC) at time of injury ... Started in 50 of 86 career games, including a team-high 31 consecutive before her injury ... Had a career-high 10 assists to go along with 12 points in the SEC opener at Alabama, marking UK's first points/assists double-double since Carly Ormerod vs. Ball State on March 19, 2007 ... Scored all 12 points in the second half ... SEC Player of the Week (1/5/15) after averaging 14.5 points and a team-high 6.5 assists in helping UK begin SEC play at 2-0 for the first time since 2012-13 ... Combined for 27 of her 29 points all in the decisive second halves at Alabama and vs. Ole Miss ... SEC Player of the Week (12/8/14) after scoring a season-high 19 points, including 8-of-10 from the free throw line, and a clutch 3-pointer late in the second half in the win at No. 7 Louisville ... Averaged 10.3 points per game in the Paradise Jam (third on the team).

2013-14 (SOPHOMORE)

Started in 33-of-35 games and averaged 8.6 points and 3.1 assists per game ... Led the team in assists with 107... First player to dish out 100 or more assists in a single season since Amber Smith in 2009-10 ... Charted 15 of her 19 career double-figure scoring games this season ... One of seven Wildcats to score 10 or more points vs. Wright State in the first round of the NCAA Tournament (3/22), finishing with 14 points ... In the SEC Tournament quarterfinals vs. Florida (3/7), she scored 10 points and dished five assists ... Recorded 11 of her 15 points in the first half at Tennessee (2/16), while tying a career high with seven assists ... One of three Wildcats in double figures in helping UK win in Knoxville for the first time since 1985 ... Scored 10 of her 16 points in the second half vs. Missouri (1/12/14) ... Scored all 12 of her team-high points vs. No. 2 Duke in the second half ... Recored a career-high 20 points on 7-of-16 shooting in 4OT win vs. Baylor (12/6/13) ... Finished with 13 points on 4-of-7 shooting from the field and

CAREER HIGHS

Points:	20 vs. Baylor 12/6/13
FGM:	7 vs. Baylor 12/6/13
FGA:	16 vs. Baylor 12/6/13
FTM:	9 vs. Ole Miss 1/4/15
FTA:	11 vs. Ole Miss 1/4/15
3FGM:	3 vs. Miami (Ohio) 11/28/12
3FGA: 5, three tim	es, last vs. Morehead State 11/19/14
O-Rebounds:	3 vs. Florida 3/7/14
D-Rebounds:	6 vs. Tennessee State 12/28/14
Total Rebounds:	7, twice, last vs. Tenn. St. 12/28/14
Assists:	10 at Alabama 1/2/15
Blocks:	2 at South Carolina 1/11/15
Steals:	7 vs. Tennessee State 12/28/14
Minutes:	38 vs. Oklahoma 11/28/14

four assists in the win over No. 4/3 UofL (12/1/13).

2012-13 (FRESHMAN)

Appeared in 34-of-36 games ... Seventh on the team in scoring (4.0 ppg) ... Scored in 26-of-34 games played, including four with double figures ... Came off the bench to score 11 points at Ole Miss (2/28), marking her first double-figure scoring game since scoring 13 points at Louisville (12/2) ... Played a key role in Kentucky's 70-66 road victory at No. 10/13 Texas A&M (2/18), scoring six points in 10 minutes off the bench, while making a career-high 4-of-4 free throws ... Made three straight critical free throws down the stretch and nailed the game-winning 3-pointer with 8.4 seconds left at No. 7/6 Louisville (12/2), lifting UK to a 48-47 win and marking its first win at Louisville since 1999 ... After not seeing action in the first half against the Cards, she turned in a 13-point second half performance to go along with two rebounds, two assists and a steal ... Netted a career-high 14 points on 5-of-8 shooting, including 3-for-4 from beyond the arc in 15 minutes off the bench against Miami (Ohio) (11/28) ... Knocked down a 3-pointer, scoring three points in 14 minutes off the bench at No. 1 Baylor (11/13) ... Named to the SEC First-Year Academic Honor Roll with a pre-journalism major.

HIGH SCHOOL

Rated as the No. 6 point guard in the class of 2012 by ESPN's HoopGurlz, and the No. 35 player overall ... Recorded seven points, two steals and two assists in helping the East win the McDonald's All-American game ... Named to the 2012 All-State First Team by the Chicago Tribune Averaged 18.3 points, 5.5 assists, 2.0 steals per game in helping lead Whitney Young to an undefeated Class 4A state title run and a No. 2 national ranking ... Charted 12 points and five assists in the championship game vs. Edwardsville High School ... Dished out an Illinois High School Association record 13 assists in the semifinals vs. Bartlett High School to go along with her team-high 18 points ... Scored 34 points in the Dolphins' four-overtime victory over Bolingbrook in a 4A supersectional ... Named ESPNChicago.com Prep Athlete of the Week ... Averaged 7.4 points and 2.3 assists in the final 14 games for the Dolphins as a junior after returning to action from a torn ACL ... Named an Honorable Mention All-American by Sporting News along with earning Most Valuable Player honors at the 2011 Fila Deep South Classic and All-Tournament team honors at the 2011 Nike Battle in the Boro ... Chose Kentucky over Auburn, Miami (Fla.), Northwestern, South Carolina and Virginia Tech, among others.

PERSONAL

Date and Place of Birth: October 6, 1993/Chicago, Ill. ... Parent(s): April Robinson and Robert Thompson ... Siblings: Brother, Najee ... Major: Journalism ... High School and Coach: Whitney Young HS/Corry Irvin ... Shooting Hand: Right

THE CATS' CAUSE

GAME-BY-GAME STATS

(Junior - 2014-15)											
Opponent	Min	FG-A	3PT-A	FT-A	O-D-T	PF	Α_	то	BS	ST	PTS
vs. Appalachian St	. 25	4-5	1-2	1-2	1-4-5	1	4	4	0	3	10
vs. Baylor	30	3-6	1-1	2-2	1-5-6	3	2	4	0	1	9
vs. Morehead Stat	e 28	5-12	1-5	4-4	0-0-0	2	3	0	0	0	15
at Central Michiga	ın 25	1-6	1-3	0-0	1-1-2	3	4	2	0	2	4
vs. Illinois	34	2-9	0-2	1-2	1-1-2	5	2	6	1	1	5
vs. Oklahoma	38	3-14	1-5	4-5	0-0-0	3	0	3	0	0	11
vs. South Florida	32	4-7	0-0	7-10	0-2-2	3	1	0	0	0	15
vs. Northern KY	33	2-8	0-2	2-2	0-3-3	1	4	5	0	5	8
at Louisville	33	5-10	1-1	8-10	2-3-5	2	0	6	0	4	19
vs. MTSU	24	4-10	0-0	1-1	0-0-0	5	3	5	0	1	9
vs. Belmont	29	5-12	1-2	1-1	0-2-2	1	4	3	0	1	12
at Duke	17	2-4	0-0	2-4	1-3-4	5	0	3	0	0	6
vs. Tennessee Stat	te 35	2-7	0-2	4-4	1-6-7	0	5	5	0	7	8
at Alabama	36	5-15	2-4	0-0	0-1-1	2	10	2	0	1	12
vs. Ole Miss	36	4-11	0-1	9-11	1-2-3	2	3	4	0	2	17
vs. Auburn	36	1-4	0-1	1-2	0-5-5	1	4	4	0	0	3
at South Carolina	31	3-9	0-0	3-4	0-5-5	1	3	2	2	1	9

(Sophomore - 201											
Opponent	Min		3PT-A		O-D-T	PF	Α.	TO	BS		PTS
at Marist	24	6-11	1-2	0-1	1-3-4	3	3	1	0	0	13
at Wagner	19	2-6	0-1	1-2	0-1-1	1	7	2	0	3	5
vs. Georgia Southe		0-1	0-0	0-0	0-0-0	4	1	1	0	0	0
vs. Central Michiga		5-12	1-3	6-7	1-3-4	1	6	5	0	6	17
vs. Lipscomb	19	6-13	0-2	4-5	2-5-7	1	4	2	0	0	16
at MTSU	21	2-7	0-1	0-0	1-0-1	3	4	3	0	0	4
vs. Bradley	15	3-10	2-3	2-2	2-0-2	2	0	0	0	2	10
vs. Louisville	22	4-7	1-1	4-7	0-1-1	1	4	5	0	1	13
vs. Baylor	29	7-16	0-0	6-7	1-2-3	3	2	6	0	1	20
at DePaul	24	2-6	0-2	4-5	0-0-0	3	4	6	0	2	8
vs. ETSU	22	4-10	0-2	4-7	0-1-1	4	3	3	0	4	12
vs. Duke	23	5-14	0-1	2-5	0-2-2	3	2	3	0	0	12
vs. Grambling State	20	4-11	1-4	4-7	0-1-1	2	2	3	0	2	13
at Alabama	16	1-3	1-2	0-0	0-0-0	0	4	4	0	0	3
vs. Florida	17	0-5	0-2	1-2	0-2-2	4	2	2	0	1	1
at South Carolina	17	5-9	0-0	2-3	1-0-1	5	2	1	0	0	12
vs. Missouri	33	4-10	1-5	7-9	0-2-2	2	6	4	0	2	16
at Auburn	11	0-1	0-1	1-3	0-1-1	3	2	0	0	0	1
vs. Alabama	31	4-7	0-1	1-1	1-3-4	1	4	6	0	1	9
vs. Arkansas	23	5-7	1-2	2-3	0-2-2	0	2	2	0	3	13
at Georgia	23	2-6	1-4	3-4	0-3-3	1	4	4	0	0	8
vs. LSU	26	2-8	1-3	2-2	1-2-3	4	1	7	0	3	7
at Florida	17	3-11	0-3	1-2	0-2-2	4	4	2	0	0	7
vs. Ole Miss	9	3-6	0-0	2-2	1-1-2	4	2	0	0	0	8
at Tennessee	31	5-12	0-1	5-7	0-2-2	3	7	4	0	2	15
vs. South Carolina	17	3-8	2-3	0-0	0-1-1	2	0	4	0	0	8
at Texas A&M	15	1-2	0-0	0-0	0-1-1	2	1	3	0	0	2
at Mississippi State	27	3-8	0-0	2-4	2-1-3	4	6	0	0	1	8
vs. Vanderbilt	20	3-4	0-1	0-1	0-3-3	1	1	3	0	2	6
vs. Florida	27	4-11	1-5	1-4	3-1-4	0	5	4	0	1	10
vs. South Carolina	8	0-2	0-1	0-0	0-1-1	3	2	2	0	0	0
vs. Tennessee	17	2-7	0-0	1-1	1-2-3	3	3	2	0	0	5
vs. Wright State	24	5-8	1-2	3-3	2-2-4	1	2	6	0	0	14
vs. Syracuse	18	1-6	0-0	0-0	1-0-1	2	3	5	1	2	2
vs. Baylor	17	1-5	0-0	0-2	1-0-1	4	2	0	0	0	2
						_	_			_	_

vo. Daylor			- 0		101						
(Freshman - 2012-1	13)										
Opponent	Min	FG-A	3PT-A	FT-A	O-D-T	PF	Α	то	BS	ST	PTS
vs. Delaware State	10	0-2	0-0	2-2	0-0-0	5	1	2	0	0	2
at Baylor	14	1-7	1-4	0-0	0-0-0	0	0	4	0	0	3
vs. High Point	8	0-2	0-0	2-2	0-1-1	1	0	0	0	0	2
vs. Morehead State	9	0-2	0-0	0-0	0-2-2	1	0	1	0	0	0
vs. USC Upstate	11	4-6	2-4	0-0	2-1-3	2	1	1	0	2	10
vs. Miami (OH)	15	5-8	3-4	1-2	0-2-2	2	0	1	0	1	14
at Louisville	16	4-8	2-3	3-3	1-1-2	0	2	2	0	1	13
vs. DePaul	14	2-7	1-4	0-0	1-0-1	1	1	2	0	0	5
vs. MTSU	19	4-9	0-2	0-0	0-2-2	1	1	1	0	1	8
at Pepperdine	21	2-4	0-2	2-3	0-0-0	1	2	1	0	2	6
at UC Santa Barbar	a19	1-5	0-2	2-2	0-0-0	2	2	0	0	1	4
vs. Alcorn State	22	0-1	0-0	0-0	0-0-0	2	3	1	0	1	0
vs. Marist	10	3-6	0-0	1-1	1-1-2	1	0	2	0	1	7
vs. Florida	5	0-1	0-1	0-0	0-1-1	0	0	0	0	0	0
at Alabama		DN	P - COA	CH'S D	ECISION						
vs. Texas A&M	5	1-2	0-0	1-3	0-0-0	1	0	0	0	1	3
at Missouri	1	0-0	0-0	0-0	0-0-0	0	0	0	0	0	0
vs. Mississippi State	9	1-4	0-1	0-0	0-1-1	3	3	2	0	1	2
vs. Auburn	9	0-5	0-4	0-0	0-1-1	3	1	3	0	0	0
at South Carolina	2	0-0	0-0	0-0	0-1-1	0	0	1	0	0	0
vs. LSU	18	2-5	1-1	3-6	0-1-1	1	3	1	0	0	8
vs. Georgia	5	0-2	0-0	1-2	0-2-2	0	0	0	0	0	1
at Arkansas		DN	P - COA	CH'S D	ECISION						
at Vanderbilt	11	0-4	0-1	0-0	0-1-1	1	1	1	0	1	0
vs. South Carolina	4	1-1	0-0	0-0	0-0-0	1	0	1	0	0	2
at Texas A&M	10	1-2	0-0	4-4	0-0-0	0	0	2	0	0	6
at LSU	7	2-2	0-0	0-0	0-0-0	3	0	1	0	1	4
at Ole Miss	14	5-7	0-0	1-2	1-1-2	1	3	1	0	0	11
vs. Tennessee	6	0-4	0-2	0-0	0-1-1	5	2	1	0	0	0
vs. Vanderbilt	17	2-6	1-1	2-4	0-0-0	3	3	0	0	2	7
vs. Georgia	10	1-3	1-2	1-2	0-1-1	0	0	2	0	1	4
vs. Texas A&M	10	2-9	0-1	0-0	2-2-4	1	0	0	1	0	4
vs. Navy	13	0-2	0-0	2-2	1-1-2	1	1	1	0	1	2
vs. Dayton	4	1-3	0-0	0-0	0-0-0	0	0	1	0	2	2
vs. Delaware	8	1-2	0-0	2-2	0-0-0	0	1	1	0	0	4
		1-5	0-1			2	0	1	0	1	2

Volunteered at Dixie Elementary's Field Day ... Participated in God's Pantry Backpack program every year on campus ... National Student-Athlete Day Event volunteer ... Helped 2014 UK Blanket Project and delivered blankets to UK Children's Hospital.

EVELYN AKHATOR

#13 • FORWARD/CENTER • JR • 6-3 LAGOS, NIGERIA/BRANO/CHIPOLA COLLEGE

GENERAL

Strong, athletic player that figures to have an immediate impact on the team ... Has a winning pedigree as she helped Chipola Community College win a national title last season ... Finishes well with either hand and has a great feel around the basket ... Picked Kentucky over Tennessee, Texas and Florida State.

AT CHIPOLA COLLEGE

Two seasons at Chipola Community College in Marianna, Fla., where she led the Indians in scoring and rebounding each year ... Her strong play led Chipola to a national championship her second season ... Started all 35 games her sophomore season, averaging 16.7 rebounds and 21.2 points per game ... Also had 110 steals and 103 blocks last season ... Her 743 points and 584 total rebounds set single-season records last year for the Indians ... Best game against Spring Hill with 40 points and 18 rebounds ... Had 11 games of 20+ rebounds ... Played in 31 games her first season at Chipola with 14 starts ... Averaged 12 rebounds per game and 14.7 points per game during her rookie campaign ... Was named the 2015 Neal Sportsmanship Award winner at the school's award ceremony, which is an award that honors unwavering leadership contributions both on and off the court.

PERSONAL

Date and Place of Birth: Feb. 3, 1995/Nigeria ... Parent(s): James Akhator ... Siblings: One brother (Friday), four sisters (Maris, Grace, Fidelia, Sandra) Major: Community Leadership and Development ... Shooting Hand: Right

THE CATS' CAUSE

Volunteered to pack and deliver food for God's Pantry BackPack program ... Volunteered at Richmond Place retirement home.





BATOULY CAMARA

#1 • FORWARD • FR • 6-2 NEW YORK, N.Y./BLAIR ACADEMY

GENERAL

Physical post player that is a very good athlete ... Fits Kentucky's system well as she can move up and down the floor to display her great athleticism ... Will continue to develop her skills around the basket and inch out to develop her midrange game ... Chose Kentucky over Connecticut, Louisville, Michigan, Virginia, Oklahoma, Princeton and Northwestern.

HIGH SCHOOL

Rated as the No. 2 power forward by All-Star Girls Report coming out of high school and the ninth-best player in the country by ESPN.com ... Averaged 12.5 points and 12.0 rebounds per game in helping lead Blair Academy to a 19-3 finish ... Was named 2014 All-Mid-Atlantic Prep League First Team and was second-team NJ Prep A All-State selection ... Earned a spot on the 2014 USA Basketball Women's U18 National Team trials roster ... In her three-year prep career, she helped the Buccaneers to three Mid-Atlantic Prep League Championships and a combined 62-8 record ... Also active off the court as she was elected vice chair of Blair Academy's student government council as a junior and was a representative on the student council as a sophomore ... Also served as a head tour guide for the Blair Academy admissions office.

PERSONAL

Date and Place of Birth: Nov. 2, 1996/New York City ... Parent(s): Fanta Kaba (mother) ... Siblings: One brother, Mohammed, two sisters, Diaka, Aicha ... Major: Pre-Marketing ... Shooting Hand: Right

THE CATS' CAUSE





MAKENZIE CANN

#22 • GUARD • SOPH • 6-0
LAWRENCEBURG, KY./ANDERSON COUNTY/CINCINNATI

GENERAL

Will sit out this season due to NCAA transfer rules ... Great shooter that should add instant offense when she becomes eligible ... Hard worker that continues to work defensively.

AT CINCINNATI

Played in 31 games with one start averaging 7.0 points per game ... Shot 34.6 percent from the field and 36.7 percent from 3-point with 1.2 assists per game ... Scored in double figures nine times, including 23 points against UCF, going 6-for-9 from 3 and 5-for-6 from free-throw line ... Hit at least one 3-pointer in 25 of 31 games.

HIGH SCHOOL

Was a five-year varsity starter for Lawrenceburg, leading the Bearcats to a combined 129-31 record during her prep career ... Was an all-state selection and a finalist for Kentucky Miss Basketball ... Selected to play in the Ohio-Kentucky and Indiana-Kentucky all-star games ... Named eighth-region player of the year as a junior and senior ... Finished first in school history in assists (645), second in points (2,207) and steals (468) and fourth in rebounds (748) ... Was a five-time selection to the all-region tournament team and four time selection to the all-district tournament team ... Named first-team all-state by the Louisville Courier Journal and first-team all-state by the Lexington Herald Leader ... All-region selection as freshman and sophomore ... Member of the Kentucky-Indiana junior all-star team ... Was a member of the Fellowship of Christian Athletes (FCA), Drug Abuse Resistance Education (DARE) and served as a peer mentor.

PERSONAL

Date and Place of Birth: Sept. 13, 1995/Lexington, Ky. ... Parent(s): Sheri and Larry Cann ... Siblings: Nick and Meredyth ... Major: Pre-Integrated Strategic Communications ... Shooting Hand: Right

THE CATS' CAUSE

Volunteered to pack and deliver food for God's Pantry BackPack program ... Volunteers at Commonwealth City Church, taking her dog to play with children in the after school program.





(At Cincinnati - 20	14-15) Min		3PT-A	A	O-D-T	PF		то	DC	ST	DT
Opponent vs. Arkansas PB	21	3-5	3-5	2-3	1-5-6	1	A 1	0	0	0	11
at UT Martin	26	4-9	4-8	0-0	0-2-2	1	1	0	0	0	1
at Iowa State	22	2-4	2-3	2-2	0-0-0	3	0	0	0	1	- 1
vs Creighton	17	1-2	1-1	2-2	0-3-3	1	2	1	0	0	-
vs San Jose State	22	1-5	1-5	0-0	0-2-2	0	3	1	0	1	
at UCLA	23	3-10	2-5	3-4	1-4-5	0	0	0	0	1	1
at Bowling Green	28	3-6	1-4	2-2	1-2-3	1	0	0	0	0	-
vs. Xavier	23	2-5	1-4	4-4	0-0-0	1	1	0	0	0	-
at Northern Ky.	35	2-9	2-9	1-2	0-2-2	2	1	0	1	1	
vs. Delaware	26	1-4	1-3	0-0	0-2-2	1	2	2	0	0	
vs. Detroit	27	2-7	2-6	0-0	1-2-3	1	1	1	0	0	
vs. Tulane	21	2-5	1-3	0-0	1-2-3	1	2	1	0	0	
at Tulsa	30	4-7	3-5	0-0	0-2-2	0	1	3	0	1	1:
vs. Temple	11	1-4	0-3	0-0	0-0-0	1	1	0	0	0	
at Houston	7	0-0	0-0	0-0	0-1-1	0	0	1	0	0	- (
vs. UCF	10	1-4	1-4	0-0	0-2-2	1	0	0	0	0	
at Memphis	24	1-4	0-2	2-2	0-0-0	1	1	1	0	1	-
at Temple	24	1-6	1-4	0-0	0-1-1	3	1	1	1	0	- 3
vs. UCONN	22	2-7	2-6	0-0	1-1-2	2	0	1	0	1	-
vs. Memphis	21	1-6	1-5	0-0	0-0-0	2	1	1	0	0	3
vs. Houston	14	2-5	2-4	0-0	0-0-0	1	1	0	0	1	- (
at UConn	23	0-6	0-2	0-0	0-2-2	0	0	1	0	0	- (
at USF	31	4-12	2-6	0-0	1-4-5	1	0	0	1	0	10
vs. East Carolina	32	2-8	2-5	5-5	0-0-0	2	2	1	0	2	1:
at UCF	22	2-7	1-6	1-2	0-1-1	1	3	0	0	0	- (
at East Carolina	19	0-1	0-1	2-3	0-2-2	1	2	0	0	0	
USF	14	1-3	0-2	0-0	0-0-0	1	3	1	0	0	
at SMU	27	5-11	5-9	0-0	0-0-0	3	3	0	0	1	1
TULSA	32	4-9	2-4	2-2	0-3-3	2	3	0	1	0	1
vs UCF	25	6-11	6-9	5-6	0-1-1	1	0	0	1	0	2
vs UConn	31	3-9	2-6	0-0	1-4-5	0	1	4	0	Ω	

IVANA JAKUBCOVA

#2 • CENTER • SR • 6-6

BRASTISLAVA, SLOVAKIA/CANEY/MURRAY STATE

GENERAL

Possesses great size and speed and has the ability to make outside shots ... Great hands ... Transferred to Kentucky after two seasons at Murray State College in Tishomingo, Okla. ... UK's first player from Slovakia and first international player since Melissa Langelier of Quebec, Canada in 2000 ... At 6-foot-6, she is the tallest Wildcat since 6-7 Anna Cole in 2010.

2014-15 (JUNIOR)

Missed the entire season due to injury.

HIGH SCHOOL/JUNIOR COLLEGE

Ranked as the No. 20 overall junior college player, including fourth-ranked post player ... Averaged 8.1 points and 6.0 rebounds per game, while shooting 49.3 percent from the field and 71.4 percent from the free throw line last season at Murray State College ... Graduated from MSC in May of 2014 with an associate of science ... Graduated from Caney High School in Caney, Okla., in 2011 and from Pankuchova 6 in Bratislava in 2012 ... Two-time MVP for the Caney Cougars ... Played on Slovakia's U16 National Team in 2010.

PERSONAL

Date and Place of Birth: August 20, 1994/Bratislvava, Slovakia... Parent(s): Peter Jakubec and Jana Jakubcova ... Siblings: Roman Jakubec ... Major: Psychology ... High School and Coach: Caney HS/Phil Daniel ... Shooting Hand: Right

THE CATS' CAUSE





MACI MORRIS

#4 • GUARD • FR • 6-0
PINEVILLE, KY./BELL COUNTY HS

GENERAL

Terrific shooter that is an in-state product and has worked hard to succeed on both sides of the floor ... ESPN.com describes her as "smooth and efficient ... Plays under control, reads spacing, distributes in transition ... Mid-range game producer with consistent results ... Looks to have an immediate impact on the team ... Chose Kentucky over Louisville, Marquette and Dayton.

HIGH SCHOOL

Played varsity basketball at Bell County High School since the seventh grade and has been a starter since the eighth grader ... Was ranked as the 10th-best shooting guard and a top-50 prospect nationally by espnW ... Was named Miss Kentucky Basketball in a statewide vote of coaches and was on Courier-Journal's All-State Team last season ... A threetime All-State honoree by the CJ and Lexington Herald-Leader ... Finished her career with 3,368 career points, ranking sixth in state history ... Morris averaged 25.6 points and 7.9 rebounds her senior season to help Bell County finish 29-3 and reach the first round of the Sweet 16 ... Averaged 22.1 points and 9.6 rebounds per game as a junior, shooting 55.6 percent from the floor and 35.1 percent from beyond the 3-point line.

PERSONAL

Date and Place of Birth: May 7, 1996/Hazard, Ky. ... Parent(s): Lewis and Patti Morris ... Sibilings: One brother, Victor ... Parent (s): Major: Biology ... Shooting Hand: Right

THE CATS' CAUSE





TAYLOR MURRAY

#24 • GUARD • FR • 5-6

ODENTON, MD./ANNAPOLIS AREA CHRISTIAN SCHOOL

GENERAL

Fast, explosive player that gets down the floor quickly and has great ball-handling skills ... High basketball IQ ... Figures to add to an already talented group of guards ... First UK player from Maryland since Keiko Tate (2002-05) ... Chose Kentucky over Penn State and West Virginia.

HIGH SCHOOL

Ranked as No. 18 point guard by espnW and No. 15 overall player by MaxPreps ... Averaged 29.6 points, 8.8 rebounds, 7.0 steals and 4.1 assists per game in senior season, leading Annapolis Area Christian School to a 27-3 record and both the Interscholastic Athletic Association of Maryland Class B and Maryland Christian School Division 1 state titles ... Named 2015 McDonald's All-American ... 2015 Maryland Gatorade State Girls Basketball Player of the Year ... Won gold medal as member of Team USA at the 2013 FIBA Americas U16 Championship, helping the USA to a 5-0 record and a berth into the 2014 FIBA U17 World Championship ... Named to the Baltimore Sun All-Metro First Team during junior season after being a second-team selection as a sophomore ... Was a two-time Capital Gazette Communications All-County First Team and two-time Interscholastic Athletic Association of Maryland All-B Conference member (2012 and 2013) ... Averaged 25.5 points, 9.6 rebounds, 9.3 steals and 3.1 assists per game as a junior and 20.9 points, 11 rebounds, 4.3 assists and 8.4 steals per game as a sophomore.

PERSONAL

Date and Place of Birth: Jan. 29, 1997/Teaneck, N.J. ... Parent(s): Sonya Murray ... Major: Undergraduate studies ... Shooting Hand: Right

THE CATS' CAUSE





MORGAN RICH

#11 • GUARD • FR • 5-10

SCOTTSVILLE, KY./ALLEN COUNTY-SCOTTSVILLE HS

GENERAL

Athletic player that can play several different positions and has a strong basketball IQ ... Strong shooter that will work to adjust to the college game defensively and the speed of the game ... Chose Kentucky over Alabama, Louisiana Tech, Ole Miss, Vanderbilt and WKU.

HIGH SCHOOL

Ranked as No. 30 guard by espnW and No. 83 overall player by All-Star Girls Report ... Averaged 20 points and 7.1 rebounds per game in senior season, helping Allen County-Scottsville to a state final for the first time in school history ... Crowned as her high school's all-time leading scorer with 2,433 points and set the school's single-game scoring record with 45 points ... Named to 2015 All-State Basketball First Team and Fourth Region Player of the Year by Kentucky Association of Basketball Coaches ... Received the inaugural Donna Murphy Award ... Averaged 20.4 points, 7.3 rebounds, 2.6 assists, 2.5 steals and 2.2 blocks as a junior before an injury ... Broke the school record for most points in a single season with 672 as a sophomore and was all-state honorable mention.

PERSONAL

Date of Birth: Feb. 24, 1997 ... Parent(s): John and Michelle Rich ... Major: Undergraduate studies ... Shooting Hand: Left

THE CATS' CAUSE

Volunteered to pack and deliver food for God's Pantry BackPack program ... Read books to children at Wee Care Day Care on UK's campus.










And we'll kick, pass and run, 'til the battle is won

MATTHEW MITCHELL

HEAD COACH 11TH OVERALL/9TH SEASON AT UK



atthew Mitchell's teams are known for using three "winning tools" for success: honesty, hard work and discipline. So it's no surprise that in just seven seasons at the helm, Mitchell is UK's all-time winningest coach with a 194-81 overall record and year after year he assembles teams who are synonymous with winning on and off the court.

Mitchell's defensive philosophy, implemented at the beginning of the 2009-10 season, is a big reason for Kentucky's success. The Wildcats use a full-court, trapping, pressure style of defense that has been dubbed by many as "40 minutes of dread." Since introducing this signature style of play, the Wildcats have advanced to school-record six consecutive NCAA tournaments, including three Elite Eight and four Sweet 16 appearances. Kentucky is one of just 10 schools to make it to the Sweet 16 in at least three of the last four seasons.

In Mitchell's nine years at the helm of the program, Kentucky has advanced to the SEC Tournament semifinals or better seven times. In 2012, Mitchell led UK to the SEC regular season championship, its first in 30 years. Under Mitchell, the Cats have finished top four in the SEC six times and have charted 25-plus wins five seasons. The Wildcats have ranked in the top 25 of the AP poll a school-record 103 consecutive weeks, including ranking in the top 10 of the final Associated Press poll two of the last three seasons.

Mitchell's teams have brought excitement to women's basketball in the Bluegrass like never before. The Cats have ranked in the top 25 in average attendance all eight years of the Mitchell era, and have a remarkable 92-10 record at home over the last five seasons. In 2013-14, UK broke the school record for average attendance (6,727) and total attendance (121,089) and also set a new single-season record when 23,706 fans attended a sold-out game vs. No. 2 Duke on Dec. 22, 2013 in Rupp Arena. It marked the largest crowd ever to see a college women's hoops game in the Commonwealth and the highest attended regular-season game in the country that season.

PERSONAL

Full Name: Matthew Lamont Mitchell

Birthday: Dec. 16, 1970

Parents: John D. and Carol Mitchell

Siblings: Three brothers - David, Mark, Stephen;

(two nieces, and five nephews)

Spouse: Wife, Jenna Ramsey Mitchell

Children: Three daughters - Lacy Lea, Saylor Rose

& Presley Blue

Hometown: Louisville, Miss. **High School:** Winston Academy, '89

College: Mississippi State, '95

Degree: Bachelor's degree in marketing

Year	School	Position	Overall Record (Winning %)	League Record	Postseason Results
14-15	Kentucky	Head Coach	24-10 (70.5)	10-6 (62.5)	NCAA Second Round/SEC Tournament Semifinals
13-14	Kentucky	Head Coach	26-9 (74.3)	10-6 (62.5)	NCAA Sweet 16/SEC Tournament Finals
12-13	Kentucky	Head Coach	30-6 (83.3)	13-3 (81.2)	SEC Tournament Finals/NCAA Elite Eight
11-12	Kentucky	Head Coach	28-7 (80.0)	13-3 (81.2)	SEC Regular Season Champions/NCAA Elite Eight
10-11	Kentucky	Head Coach	25-9 (73.5)	11-5 (68.7)	SEC Tournament Finals/NCAA Second Round
09-10	Kentucky	Head Coach	28-8 (77.7)	11-5 (68.7)	SEC Tournament Finals/NCAA Elite Eight
08-09	Kentucky	Head Coach	16-16 (50.0)	5-9 (35.7)	WNIT Second Round
07-08	Kentucky	Head Coach	17-16 (51.5)	8-6 (57.1)	SEC Tournament Semifinals/WNIT Quarterfinals
06-07	Morehead State	Head Coach	14-16 (46.6)	13-7 (65.0)	Third-place OVC finish
05-06	Morehead State	Head Coach	16-13 (55.1)	10-10 (50.0)	OVC Tournament Semifinals
Career	Totals (10 years):		224-110 (67.0)	104-83 (55.6)	
Kentuck	ky (8 years):		194-81 (70.5)	81-43 (65.3)	
Morehe	ead State (2 years):		30-29 (50.8)	23-40 (57.5)	

Under Mitchell, 14 different players have received All-SEC accolades. A UK player has won the AP SEC Player of the Year four of the last six seasons and three of his players, Victoria Dunlap, A'dia Mathies and DeNesha Stallworth, have been WNBA draft picks, including two in the first round. Dunlap was the 11th overall pick by the Washington Mystics in the 2011 Draft, while Mathies was the highest draft pick in school history, chosen as the 10th overall pick by the Los Angeles Sparks in the 2013 WNBA Draft.

His players also excel in the classroom. Nineteen Wildcats have been SEC Academic Honor Roll members and 100 percent of Mitchell's players in their final season of eligibility have received their degree.

Last season, UK Hoops won 24 games, including six against ranked foes, including No. 2/2 South Carolina, No. 7/7 Louisville and No. 8/9 Baylor. Mitchell paced the team to finish No. 11/16 in the final rankings after securing a school-record sixth straight NCAA Tournament appearance. The Wildcats claimed the Paradise Jam Championship and finished sixth in the SEC with 10 or more conference wins for the sixth straight season.

Mitchell led the 2013-14 team to a 26-9 record, helping UK become one of just 10 programs to chart 25 or more wins in five straight seasons. UK finished No. 10/11 in the final national polls after advancing to its fourth SEC Tournament championship game in the five years and a school-record fifth straight NCAA Tournament, including a third straight Sweet 16 appearance. One of the many highlights of the season will be revered as arguably the most epic women's college basketball game in history. UK outlasted ninth-ranked Baylor in a four-overtime thriller, 133-130, in a double-header with the UK men's team in the Dallas Cowboys' AT&T Stadium. The 263 combined points set a new NCAA record and UK set school records for points (133), free throws made (49) and free throws attempted (66). Junior guard Jennifer O'Neill came off the bench to record a school-record 43 points in the win and she went on to earn National Player of the Week honors from the U.S. Basketball Writers Association, College Sports Madness and SEC Player of the Week. Other highlights of the season include the Wildcats' nail-biting upset of No. 4/3 Louisville, 69-64, at home, a thrilling 75-71 win in Thompson-Boling Arena over No. 8 Tennessee – UK's first in school history – and a 68-58 upset over No. 4/6 and top-seeded South Carolina in



The Mitchell Family: Stephen, Lacy, Saylor, Jenna, Presley and Matthew.

the semifinals of the SEC Tournament.

In 2012-13, Mitchell assembled one of the most successful seasons in UK Hoops history. The Wildcats won a school-record 30 games and advanced to the Elite Eight of the NCAA Tournament for the second consecutive season and third in the last four years. The Cats set school records for consecutive wins (17), consecutive home wins (34), 3-point field goals made (240), 3-point field goals attempted (731), blocks (181) and steals (429) in a single season. They also won a school-record tying 13 games in SEC play and advanced to the SEC Tournament championship game for the third time in the last four seasons.

The 2011-12 season also set new records as the Wildcats finished 28-7 overall, including 18-0 at home, and advanced to the Elite Eight. The Wildcats

won their first SEC regular season championship since 1982 with a school-record 13-3 mark in league play. The Cats finished No. 12 in the final AP poll and No. 8 in final USA Today/ESPN coaches' poll, marking the highest final AP ranking since finishing 11th in 1983 and the highest final ranking in the coaches' poll in school history. Mitchell was named SEC Coach of the Year for the second time in three seasons by the AP and was awarded a new seven-year contract extension in the spring by UK Athletics Director Mitch Barnhart.

In 2010-11, he led the Wildcats to an outstanding season with a 25-9 overall record and 11 wins (11-5) in the SEC. UK took a second-place finish in the league standings for the second consecutive year and advanced to the second round of the NCAA Tourna-

ment as the No. 4 seed.

Year three (2009-10) was a pivotal season, as Mitchell was named SEC Coach of the Year for his remarkable job in turning around a team that went 16-16 overall, 5-9 in conference play a year prior, to an impressive 28-8 overall record in 2009-10. The Cats' 28 overall wins, including 11 in SEC play, represented a school record. UK finished second in the league despite being picked to finish 11th in the preseason polls.

Mitchell became Kentucky's head coach on April 23, 2007, when he was hired by Barnhart. An imaginative salesman, Mitchell presented a vision of UK Hoops as a powerhouse program and a warm and loving family.

In his first season at UK, the Wildcats went 17-16 overall and finished fourth in the SEC with an 8-6 mark, just one win shy of the school record. The eight league wins were the most by a first-year head coach in UK Hoops history. Mitchell also became the first head coach in UK Hoops history to lead his team to the semifinals of the SEC Tournament in his/her debut season. The Wildcats earned a first-round bye and upset No. 23/21 Georgia in the quarterfinals (57-50) before falling to NCAA Final Four participant LSU in the semis. UK went on to defeat Middle Tennessee and James Madison in the postseason WNIT before falling to eventual champion Marquette in the quarterfinals, 69-64.

Despite another tough schedule and injuries to key players throughout the season, the Wildcats again advanced to postseason play with a second-round finish in the WNIT in his second season. It marked their school-record fifth consecutive postseason tournament appearance. Mitchell became the first head coach since Terry Hall in the 1980-81 and 1981-82 seasons to advance to postseason play in his first two seasons as head coach.

The Cats finished 16-16 overall, 5-9 in the SEC and defeated No. 13/19 Tennessee 66-56, their first win over the Lady Vols in Memorial Coliseum in 23 years. Mitchell also captured his 30th win at UK on Feb. 5, 2009, vs. South Carolina. He did it in only 56 games, becoming the second-fastest coach to reach 30 wins behind Hall, who earned it in only 38 games during her first two seasons in 1980 and 1981.

Mitchell came to Kentucky in the spring of 2007 when Mickie DeMoss resigned as head coach after four seasons. So when Barnhart went about the daunting task of finding a coach whose skills, personality and charisma could build on the success and excitement that DeMoss had brought to the program, he immediately thought of Mitchell, who had played a key role in UK Hoops landing four brilliant prep performers in the fall of 2004 – a class ranked No. 6 by the All-Star Girls Report.

When DeMoss resigned and buzz around the Bluegrass quickly shifted to her replacement, Barnhart needed to look no further than 60 miles east on Interstate 64, where Mitchell already had established himself as an up-and-coming head coach at in-state Ohio Valley Conference school Morehead State.

When Barnhart interviewed Mitchell, Morehead State was fresh off two exciting campaigns in which he had revived a declining Lady Eagles women's basketball program with a 30-29 record (.508) – the third-highest coach's winning percentage in school history. The Lady Eagles were coming off a 5-22 record a year prior to Mitchell's arrival and earned a 16-13 overall mark and 11-9 league record in his first season. The Lady Eagles also reached the semifinals of the OVC Tournament.

Barnhart also was impressed with Mitchell's coaching pedigree. He had served as an assistant coach and recruiter at Florida under Carol Ross beginning in 2000. He helped the Gators compile a 51-36 record, and during his first two seasons the Gators recorded a 19-9 league record en route to two NCAA Tournament appearances (2001 and 2002). With Mitchell's help, the Gators had a program-tying 24 wins and tied the school record with 11 SEC wins in 2001. He stayed at Florida to serve under then-new UF Coach Carolyn Peck during the 2002-03 season. As the primary recruiter at UF, Mitchell brought in the nation's ninth-ranked recruiting class in 2002 and the No. 2-ranked class by All-Star Girls Report in 2003.

The Louisville, Miss., native began his collegiate coaching career as a graduate assistant at Tennessee under Hall of Fame Coach Pat Summitt during the Lady Vols' run to the Final Four in 2000. UT advanced to the national championship game before losing to top-ranked Connecticut. The Lady Vols finished No. 2 in the national polls with a 33-4 overall record and a 13-1 mark in the SEC.

Prior to his stint at Tennessee, Mitchell spent one year in Yazoo City, Miss., as a coach and teacher at Manchester Academy. He taught American history and served as both the boys' and girls' head basketball coach.

A 1995 graduate of Mississippi State, Mitchell's first head-coaching experience came in 1996 at Central Holmes Academy High School in Lexington, Miss. Mitchell performed multiple duties at the school, including head coach of both basketball teams as well as the track and golf teams. He also served as the defensive coordinator for the football team.

Mitchell is married to Jenna Ramsey Mitchell of Amelia Island, Fla., and has three daughters, Lacy Lea Mitchell, of Starkville, Miss., 4-year-old Saylor Rose Mitchell and 2-year-old Presley Blue Mitchell.

The Mitchells are very active in community service. In June of 2014, Matthew and Jenna pledged \$1 million over the next 10 years to the University of Kentucky Athletics Department. Just a few months later, they launched The Mitchell Family Foundation, a non-profit organization set to benefit charities in the Lexington community. The first fund-raising event of the Foundation in September 2014 brought in renowned author and leadership expert, John C. Maxwell.

Jenna also serves on the board of the Children's Advocacy Center and Matthew is an honorary Rotarian in the Lexington chapter.

MITCHELL'S ACCOMPLISHMENTS

- Became UK's all-time winningest coach on March 3 with 139 wins in just six seasons.
- Two-time AP SEC Coach of the Year (2010 & 2012).
- Has led UK to a postseason tournament in each of his eight seasons (2 WNIT, 6 NCAA).
- School-record six consecutive NCAA Tournament appearances.
- Three NCAA Elite Eight finishes (2010, 2012 and 2013)
- Three straight Sweet 16 appearances (2012, 2013 and 2014)
- Led UK to its first SEC Regular Season Championship in 30 years during the 2011-12 season.
- Five consecutive top-four finishes in the SEC (2010, 2011, 2012, 2013, 2014).
- Four SEC Tournament title game appearances in the last six years (2010, 2011, 2013, 2014).
- Eighty-four consecutive appearances in the AP Top 25 poll.
- School-record five consecutive 25-win seasons (2010-2014).
- Compiled an impressive 113-24 (.824) mark at home, including a 92-11 (.893) record over the last six seasons.
- Led UK to a school-record 30 wins in 2012-13.
- Led UK to a school-record 13 SEC wins in 2011-12 and 2012-13.
- Thirteen NCAA Tournament wins.
- Thirty-six wins over ranked opponents, including 15 over the top 10.
- Six consecutive top-20 recruiting classes, including the nation's fifth-ranked class in 2009-10 and 2012-13.
- Has coached 14 All-Conference Performers, including two who were named SEC Player of the Year in Victoria Dunlap (twice) and A'dia Mathies (twice), two who were SEC Freshman of the Year winners in A'dia Mathies and Bria Goss, and two SEC (Co) 6th Women of the Year winners in Keyla Snowden and Jennifer O'Neill (twice).
- A UK player won the AP SEC Player of the Year four straight seasons, the first SEC school to accomplish that feat.
- Under his leadership, 19 different players have been named to the SEC Academic Honor Roll, eight have been All-SEC Freshmen honorees, two were named All-Americans, including just the second State Farm/WBCA All-American in school history in Victoria Dunlap and one player (Chelsea Chowning) was named an Academic All-American, the first in school history.
- Three WNBA draft picks, including two in the first round (Victoria Dunlap and A'dia Mathies).

MOREHEAD STATE • 2005-06 Record: 16-13 (10-10 OVC)

	Mecora. 10-13 (1	.0-10 O V C)		
Nov. 19	Pikeville College	101-53	Won	(H)
Nov. 21	College of Charleston	66-50	Won	(H)
Nov. 28	Kentucky Christian	103-46	Won	(H)
Nov. 30	Marshall	53-66	Lost	(H)
Dec. 3	Binghamton	66-61	Won	(H)
*Dec. 8	Austin Peay	81-75	Won	(A)
*Dec. 10	Murray State &	74-85	Lost	(A)
Dec. 19	Mississippi State 1	65-78	Lost	(A)
Dec. 20	Centenary 1	67-51	Won	(N)
*Jan. 2	Tennessee State	64-50	Won	(A)
*Jan. 7	Tennessee Tech	66-79	Lost	(A)
*Jan. 9	Eastern Illinois	56-55	Won	(H)
*Jan. 12	Eastern Kentucky	62-58	Won	(H)
*Jan. 14	Tennessee-Martin	58-48	Won	(A)
*Jan. 19	Samford	49-51	Lost	(H)
*Jan. 21	Jacksonville State	62-71	Lost	(H)
*Jan. 26	Southeast Missouri	50-62	Lost	(A)
*Jan. 28	Eastern Illinois	68-69 (OT)	Lost	(A)
*Jan. 30	Tennessee Tech	59-60	Lost	(H)
*Feb. 6	Eastern Kentucky	60-67	Lost	(A)
*Feb. 9	Southeast Missouri	43-58	Lost	(H)
*Feb. 11	Murray State	71-69	Won	(H)
*Feb. 13	Tennessee-Martin	62-52	Won	(H)
*Feb. 16	Samford	57-60	Lost	(A)
*Feb. 18	Jacksonville State	82-75	Won	(A)
*Feb. 23	Tennessee State	70-58	Won	(H)
*Feb. 25	Austin Peay	63-52	Won	(H)
Feb. 28	Austin Peay 2	81-78 (OT)	Won	(A)
March 3	Tennessee-Tech 2	66-80	Lost	(N)

- * OVC game
- 1 Mississippi State Classic
- 2 OVC Tournament game
- & Game later forfeited to Morehead State

MOREHEAD STATE • 2006-07

Record: 14-16 (13-7 OVC)

	Record: 14-16 (13-7 OVC)				
Nov. 11	Evansville	67-85	Lost	(A)	
Nov. 17	Grambling State 1	75-52	Won	(N)	
Nov. 18	Eastern Michigan	66-90	Lost	(A)	
Nov. 21	Marshall	62-65	Lost	(A)	
Nov. 25	IUPUI	61-68	Lost	(H)	
Nov. 27	Florida	54-86	Lost	(A)	
Nov. 29	Western Kentucky	52-71	Lost	(H)	
Dec. 2	Xavier	55-72	Lost	(A)	
*Dec. 7	Austin Peay	66-61	Won	(H)	
*Dec. 9	Murray State	54-76	Lost	(H)	
*Dec. 18	Tennessee-Martin	57-73	Lost	(A)	
*Dec. 20	Eastern Illinois	88-76	Won	(A)	
*Jan. 2	Tennessee State	68-55	Won	(H)	
*Jan. 6	Tennessee Tech	57-54	Won	(H)	
*Jan. 11	Eastern Ky.	91-88 (2OT)	Won	(A)	
*Jan. 13	Tennessee-Martin	67-47	Won	(H)	
*Jan. 18	Samford	60-57	Won	(A)	
*Jan. 20	Jacksonville State	77-74	Won	(A)	
*Jan. 24	Southeast Missouri	68-58	Won	(H)	
*Jan. 27	Eastern Illinois	71-59	Won	(H)	
*Jan. 29	Tennessee Tech	51-59	Lost	(A)	
*Feb. 1	Eastern Kentucky	82-72	Won	(H)	
Feb. 3	Virginia Tech	64-77	Lost	(A)	
*Feb. 8	Southeast Missouri	70-84	Lost	(A)	
*Feb. 10	Murray State	57-71	Lost	(A)	
*Feb. 15	Samford	48-58	Lost	(H)	
*Feb. 17	Jacksonville State	83-57	Won	(H)	
*Feb. 22	Tennessee State	77-65	Won	(A)	
*Feb. 24	Austin Peay	66-74	Lost	(A)	
Feb. 27	Tennessee-Martin	57-61	Lost	<u>(H</u>	

- * OVC game
- 1 EMU Eagle Classic



KENTUCKY • 2007-08

WNIT (Quarterfinals)

Record: 17-16 (8-6 SEC, T4th)

Nov. 10	South Carolina Upstate	74-59	Won	(H)
Nov. 14	#14/13 George Wash.	65-75	Lost	(A)
Nov. 18	Florida Atlantic	61-53	Won	(H)
Nov. 23	vs. Minnesota 1	80-92	Lost	(N)
Nov. 24	vs. No. 21/22 Texas 1	62-70	Lost	(N)
Nov. 25	vs. Lipscomb 1	76-55	Won	(N)
Nov. 30	WKU !	74-78 (OT)	Lost	(H)
Dec. 4	William & Mary	75-44	Won	(H)
Dec. 8	Michigan	59-63	Lost	(A)
Dec. 20	Louisville!	65-80	Lost	(H)
Dec. 28	#23 Old Dominion	62-71	Lost	(H)
Dec. 30	South Alabama	66-56	Won	(A)
Jan. 1	Xavier	46-51	Lost	(H)
Jan. 7	Wofford	67-57	Won	(H)
Jan. 10	* Florida	60-58	Won	(H)
Jan. 13	* Mississippi State	64-60	Won	(A)
Jan. 17	* #2 Tennessee	40-65	Lost	(H)
Jan. 20	* #20/18 Auburn	62-55	Won	(H)
Jan. 24	* South Carolina	66-62	Won	(A)
Jan. 27	* #9 LSU !	46-72	Lost	(H)
Jan. 31	* #17/14 Georgia	47-44	Won	(A)
Feb. 3	* #2 Tennessee	51-79	Lost	(A)
<u>Feb. 7</u>	* Ole Miss!	59-54	Won	(H)
Feb. 14	* #25 Vanderbilt	66-49	Lost	(A)
Feb. 17	* Alabama	64-44	Won	(H)
Feb. 21	* #6 LSU	48-52	Lost	(A)
Feb. 24	* Arkansas	59-56	Won	(A)
March 2	* South Carolina!	57-65	Lost	(H)
March 7	No. 23/21 Georgia 2	57-50	Won	(N)
March 8	No. 7/6 LSU 2	49-66	Lost	(N)
March 21	Middle Tennessee 3	68-66 (OT)	Won	(H)
March 26	James Madison 3	84-75	Won	(H)
March 30	Marquette 3	64-69	Lost	(H)
Ψ.				

- * SEC game
- ! Rupp Arena
- 1 Rainbow Wahine Classic Honolulu, Hawaii (Stan Sheriff Center)
- 2 SEC Tournament Nashville, Tenn. (Gaylord Entertainment Center)
- 3 WNIT Lexington, Ky. (Memorial Coliseum)

KENTUCKY • 2008-09 WNIT (Second Round)

Record: 16-16 (5-9 SEC, T9th)

Nov. 15 Michigan 60-70 Lost	(H)
140V. 15 IVIICIIIgaii 00-70 LOSt	(11)
Nov. 17 Cincinnati 58-55 Won	(H)
Nov. 23 George Washington 67-48 Won	(H)
Nov. 28 Yale 1 87-82 Won	(N)
Nov. 29 Long Island 1 46-43 Won	(A)
Dec. 2 #23/25 Xavier 44-67 Lost	(A)
Dec. 4 Western Kentucky 57-66 Lost	(A)
Dec. 6 Furman 74-35 Won	(H)
Dec. 12 East Tennessee State 50-59 Lost	(H)
Dec. 14 #12/13 Louisville 59-75 Lost	(A)
Dec. 19 Alabama A&M 65-45 Won	(H)
Dec. 21 UC-Santa Barbara 69-58 Won	(H)
Dec. 30 IUPUI 82-60 Won	(H)
Jan. 1 North Carolina A&T 72-63 Won	(H)
Jan. 3 Miami (OH) 80-55 Won	(A)
Jan. 8 * Tennessee 64-69 Lost	(A)
Jan. 11 * Arkansas 72-63 Won	(H)
Jan. 15 * Alabama 67-57 Won	(A)
Jan. 18 * Mississippi State 45-52 Lost	(H)
Jan. 25 * LSU 56-59 Lost	(H)
Jan. 29 * #12/16 Florida 59-74 Lost	(A)
Feb. 1 * Ole Miss 60-69 Lost	(A)
Feb. 5 * South Carolina 61-47 Won	(H)
Feb. 8 * #20/22 Vanderbilt 62-72 Lost	(H)
Feb. 12 * #5/4 Auburn 69-81 Lost	(A)
Feb. 19 * #13/19 Tennessee 66-56 Won	(H)
Feb. 22 * LSU 56-57 Lost	(A)
Feb. 26 * Georgia 57-61 Lost	(H)
March 1 * South Carolina 70-53 Won	(A)
March 5 Georgia 2 64-82 Lost	(N)
March 19 Chattanooga 3 81-76 (OT) Won	(H)
March 22 Wisconsin 3 45-49 Lost 1 - Courtyard LaGuardia Turkey Classic - Brooklyn, N.Y.	(A)

- (Wellness, Recreation and Athletic Center)
- 2 SEC Tournament North Little Rock, Ark. (Alltel Arena)
- 3 WNIT Tournament (Campus Sites)
- * SEC game

KENTUCKY • 2009-10 NCAA Tournament (Elite Eight)

Record: 28-8 (11-5 SEC. 3rd)

	Recora: 28-8 (11-	5 SEC, 3ra)		
Nov. 13	Boston	92-58	Won	(H)
Nov. 15	Butler	87-66	Won	(H)
Nov. 17	Morehead State	72-55	Won	(A)
Nov. 22	Chattanooga	65-55	Won	(H)
Nov. 25	UC-Santa Barbara	68-54	Won	(A)
Nov. 28	McNeese State	85-50	Won	(H)
Dec. 01	Miami (OH)	107-53	Won	(H)
Dec. 04	Cincinnati	68-57	Won	(A)
Dec. 13	Florida A&M	91-39	Won	(H)
Dec. 20	Louisville	101-67	Won	(H)
Dec. 22	UT-Martin	87-47	Won	(H)
Dec. 28	Middle Tennessee	51-57	Lost	(A)
Jan. 1	Mississippi Valley State	93-48	Won	(H)
Jan. 7	#8/8 Georgia	60-61 (OT)	Lost	(A)
Jan. 10	#17/16 Vanderbilt	63-53	Won	(H)
Jan. 14	South Carolina	71-79	Lost	(A)
Jan. 17	Alabama	88-63	Won	(H)
Jan. 21	Arkansas	69-52	Won	(H)
Jan. 24	Auburn	68-50	Won	(H)
Jan. 28	#18/19 LSU	71-62	Won	(A)
Jan. 31	Mississippi State	69-59	Won	(A)
Feb. 4	Ole Miss	80-66	Won	(H)
Feb. 7	Arkansas	71-57	Won	(A)
Feb. 11	#19/18 Georgia	64-48	Won	(H)
Feb. 14	#RV/No. 22 Vanderbilt	55-68	Lost	(A)
Feb. 18	Florida	77-51	Won	(H)
Feb. 21	South Carolina	71-50	Won	(H)


Feb. 25	#4/4 Tennessee	65-81	Lost	(A)
Feb. 28	Auburn	53-65	Lost	(A)
March 5	Auburn 1	65-54	Won	(N)
March 6	Mississippi State 1	76-65	Won	(N)
March 7	#4/4 Tennessee 1	62-70	Lost	(N)
March 20	Liberty 2	83-77	Won	(N)
March 22	#24/25 Michigan State 2	70-52	Won	(N)
March 28	#4/4 Nebraska 2	76-67	Won	(N)
March 30	#12/12 Oklahoma 2	68-88	Lost	(N)

- 1 SEC Tournament, Duluth Ga.
- (The Arena at Gwinnett Center)
- 2 NCAA 1st & 2nd Rounds, Louisville, Ky. (Freedom Hall)
- 3 NCAA Regionals, Kansas City, Mo. (Sprint Center)
- * SEC game

KENTUCKY • 2010-11 NCAA Tournament (2nd Round)

Record: 25-9 (11-5 SEC, 2nd)

Nov. 10	Morehead State	82-48	Won	(H)
Nov. 14	Miami	84-71	Won	(A)
Nov. 21	#12/12 Notre Dame	81-76	Won	(H)
Nov. 26	Murray State 1	91-59	Won	(N)
Nov. 27	Southern Miss 1	79-60	Won	(A)
Dec. 5	Louisville	52-78	Lost	(A)
Dec. 7	Tennessee Tech	77-53	Won	(H)
Dec. 11	Chattanooga	79-64	Won	(A)
Dec. 18	Alabama A&M	84-58	Won	(H)
Dec. 21	Arkansas Pine-Bluff	107-35	Won	(H)
Dec. 29	Middle Tennessee	81-72	Won	(H)
Dec. 30	UT-Martin	68-47	Won	(H)
Jan. 4	#3/3 Duke	48-54	Lost	(A)
Jan. 6	#25 Arkansas	67-78	Lost	(A)
Jan. 9	Georgia	59-61	Lost	(H)
Jan. 13	South Carolina	66-48	Won	(H)
Jan. 16	Mississippi State	72-60	Won	(H)
Jan. 20	Florida	59-58	Lost	(A)
Jan. 23	Vanderbilt	78-68	Won	(H)
Jan. 27	Ole Miss	74-68	Won	(A)
Jan. 30	Alabama	82-69	Won	(A)
Feb. 3	Auburn	69-38	Won	(H)
Feb. 7	#4/4 Tennessee	67-73	Lost	(H)
Feb. 10	South Carolina	61-66	Lost	(A)
Feb. 13	LSU	49-47	Won	(H)
Feb. 17	Georgia	51-69	Lost	(A)
Feb. 20	Vanderbilt	80-71	Won	(H)
Feb. 24	Arkansas	55-54	Won	(H)
Feb. 27	Auburn	76-62	Won	(A)



Feb. 4	LSU 2	60-58	Won	(N)
<u>Feb. 5</u>	Vanderbilt 2	69-56	Won	(N)
Feb. 6	#4/4 Tennessee 2	65-90	Lost	(N)
Feb. 19	Hampton 3	66-62 (OT)	Won	(N)
Feb. 21	#14/4 North Carolina 3	3 74-86	Lost	(N)
1 - Lady Fa	gle Thanksgiving Classic	Hattiesburg	Miss	

- (Reed Green Coliseum)
- 2 SEC Tournament, Nashville, Tenn. (Bridgestone Arena)
- 3 NCAA Tournament First & Second Rds, Albuquerque, N.M. (The Pit)

KENTUCKY • 2011-12

SEC Regular Season Champions NCAA Tournament (Elite Eight) Record: 28-7 (13-3 SEC, 1st)

Nov. 11	Morehead State	96-60	Won	(A)
Nov. 15	Jacksonville State	100-25	Won	(H)
Nov. 17	Northeastern	81-47	Won	(H)
Nov. 19	Southern Miss	88-71	Won	(H)
Nov. 23	Nebraska Omaha	81-48	Won	(H)
Nov. 25	Sam Houston State	73-52	Won	(H)
Nov. 27	Mississippi Valley State	90-51	Won	(H)
Dec. 4	#10/11 Louisville	74-54	Won	(H)
Dec. 8	#6/5 Duke !	72-65	Won	(H)
Dec. 11	Arkansas-Pine Bluff	101-43	Won	(H)
Dec. 18	#3/3 Notre Dame	83-92	Lost	(A)
Dec. 21	Samford	90-61	Won	(H)
Dec. 28	Middle Tennessee	58-70	Lost	(A)
Jan. 1	Florida	59-56	Won	(A)
Jan. 5	Arkansas	84-72	Won	(H)
Jan. 8	Mississippi State	88-40	Won	(H)
Jan. 12	#6/7 Tennessee	61-60	Won	(H)
Jan. 15	#24/rv South Carolina	66-58	Won	(A)
Jan. 19	#15/14 Georgia	69-64	Won	(A)
Jan. 22	Florida	57-52	Won	(H)
Jan. 26	Auburn	66-48	Won	(A)
Jan. 29	Alabama	82-68	Won	(H)
Feb. 2	Ole Miss	82-41	Won	(H)
<u>Feb. 5</u>	LSU	51-61	Lost	(A)
Feb. 13	#13/11 Tennessee	54-91	Lost	(H)
Feb. 16	Alabama	75-77	Lost	(A)
Feb. 20	RV/#24 Vanderbilt	70-61	Won	(H)
Feb. 23	South Carolina	53-50	Won	(H)
Feb. 26	Mississippi State	76-40	Won	(A)
March 2	Florida *	71-67	Won	(N)
March 3	LSU *	61-72	Lost	(N)
March 17	McNeese State **	68-62	Won	(N)
March 19	#10/10 Green Bay **	65-62	Won	(N)
March 25	RV/#24 Gonzaga ***	79-62	Won	(N)
March 27	#3/3 Connecticut ***	65-80	Lost	(N)
! - Game p	layed in Rupp Arena	(0.11		

- * SEC Tournament, Nashville, Tenn. (Bridgestone Arena)
- ** NCAA 1st & 2nd Rounds, Ames, Iowa (Hilton Coliseum)
- *** NCAA Regional, Kingston, R.I. (Ryan Center)

KENTUCKY • 2012-13 NCAA Tournament (Elite Eight) Record: 30-6 (13-3 SEC, 2nd)

Nov. 10	Delaware State	96-50	Won	(H)
Nov. 13	Baylor #1/1	51-85	Lost	(A)
Nov. 17	High Point	80-46	Won	(H)
Nov. 23	Morehead State	73-37	Won	(H)
Nov. 25	USC Upstate	100-34	Won	(H)
Nov. 28	Miami (Ohio)	92-53	Won	(H)
Dec. 2	#7/6 Louisville	48-47	Won	(A)
Dec. 7	DePaul!	96-64	Won	(H)
Dec. 9	Middle Tennessee	68-46	Won	(H)
Dec. 18	Pepperdine	80-62	Won	(A)
Dec. 21	UC Santa Barbara	66-38	Won	(A)
Dec. 30	Marist	78-56	Won	(H)
Jan. 3	Florida	76-69	Won	(H)
Jan. 6	Alabama	87-70	Won	(A)

Jan. 10	#20/21 Texas A&M	65-62	Won	(H)
Jan. 13	Missouri	69-43	Won	(A)
Jan. 17	Mississippi State	100-47	Won	(H)
Jan. 20	Auburn	97-53	Won	(H)
Jan. 24	#18/14 South Carolina	50-55	Lost	(A)
Jan. 27	LSU	73-60	Won	(H)
Feb. 3	#13/14 Georgia	71-75	Lost	(H)
Feb. 7	Arkansas	80-74 (OT)	Won	(A)
Feb. 10	Vanderbilt	75-53	Won	(A)
Feb. 14	#16/14 South Carolina	78-74	Won	(H)
Feb. 18	#10/13 Texas A&M	70-66	Won	(A)
Feb. 24	LSU	72-77	Lost	(A)
Feb. 28	Ole Miss	90-65	Won	(A)
March 3	#8/8 Tennessee	78-65	Won	(H)
March 8	Vanderbilt *	76-65	Won	(N)
March 9	#12/12 Georgia *	60-38	Won	(N)
March 10	#19/19 Texas A&M *	67-75	Lost	(N)
March 24	Navy **	61-41	Won	(N)
March 26	#18/15 Dayton **	84-70	Won	(N)
March 30	#15/16 Delaware ***	69-62	Won	(N)
April 1	#3/3 Connecticut ***	53-83	Lost	(N)
! - Game p	layed in Rupp Arena			

- * SEC Tournament, Duluth, Ga. (The Arena at Gwinnett Center)
- NCAA 1st & 2nd Rounds, Queens, N.Y.
- (Carnesecca Arena)
- NCAA Regional, Bridgeport, Conn. (Webster Bank Arena)

KENTUCKY • 2013-14

NCAA Tournament (Sweet 16) Record: 26-9 (10-6 SEC, 4th)

Nov. 8	Marist	75-61	Won	(A)
Nov. 10	Wagner	96-57	Won	(A)
Nov. 13	GEORGIA SOUTHERN	103-38	Won	(H)
Nov. 17	CENTRAL MICHIGAN	96-74	Won	(H)
Nov. 21	LIPSCOMB	116-49	Won	(H)
Nov. 24	Middle Tennessee	84-72	Won	(A)
Nov. 27	BRADLEY	117-77	Won	(H)
Dec. 1	#3/4 LOUISVILLE	69-64	Won	(H)
Dec. 6	#9/9 Baylor *	133-130	Won	(N)
Dec. 12	DePaul	96-85	Won	(A)
Dec. 15	EAST TENNESSEE ST	73-56	Won	(H)
Dec. 22	#2/2 DUKE !	61-69	Lost	(H)
Dec. 29	GRAMBLING STATE	109-46	Won	(H)
Jan. 2	Alabama	85-63	Won	(A)
Jan. 5	FLORIDA	73-83	Lost	(H)
Jan. 9	#10/11 South Carolina	59-68	Lost	(A)
Jan. 12	MISSOURI	80-69	Won	(H)
Jan. 19	Auburn	73-71	Won	(A)
Jan. 23	ALABAMA	55-57	Lost	(H)
Jan. 26	ARKANSAS	68-58	Won	(H)
Jan. 30	Georgia	56-58	Lost	(A)
Feb. 2	#14/14 LSU	63-56	Won	(H)
Feb. 9	Florida	80-86	Lost	(A)
Feb. 13	OLE MISS	108-78	Won	(H)
Feb. 16	#8/8 Tennessee	75-71	Won	(A)
Feb. 20	#4/6 SO. CAROLINA	58-81	Lost	(H)
Feb. 23	#16/13 Texas A&M	83-74	Won	(A)
Feb. 27	Mississippi State	81-74 (OT)	Won	(A)
March 2	VANDERBILT	65-63	Won	(H)
March 7	Florida **	75-70	Won	(N)
March 8	#5/7 South Carolina **	68-58	Won	(N)
March 9	#6/6 Tennessee **	70-71	Lost	(N)
March 22	Wright State ***	106-60	Won	(H)
March 24	_	64-59	Won	(H)
March 29	#5/6 Baylor ***	72-90	Lost	(N)
	header with UK men's b			
ATOTO	tadium (Arlington Taya	-1		

- AT&T Stadium (Arlington, Texas)
- ** SEC Tournament Duluth, Ga. (Gwinnett Center) *** - NCAA First & Second Rds - Lexington, Ky. (Memorial Coliseum)
- NCAA Regionals March 29 South Bend, Ind. (Purcell Pavilion)



KENTUCKY • 2014-15 NCAA Tournament (2nd Round) Record: 24-10 (10-6 SEC, 6th)

NI= 1.4	A DDA LA CULLA NI CTATE	111 74	14/	(1.1)
Nov. 14	APPALACHIAN STATE		Won	(H)
Nov. 17	#8/9 BAYLOR !	74-64	Won	(H)
Nov. 19	MOREHEAD STATE	91-62	Won	(H)
Nov. 22	CENTRAL MICHIGAN	71-68	Won	(A)
Nov. 27	Illinois 1	71-77	Lost	(N)
Nov. 28		92-88 (OT)	Won	(N)
Nov. 29	South Florida 1	61-57	Won	(N)
Dec. 3	NORTHERN KENTUCK	Y 82-64	Won	(H)
Dec. 7	#7/7 Louisville	77-68	Won	(A)
Dec. 12	MIDDLE TENNESSEE	78-62	Won	(H)
Dec. 14	BELMONT	71-55	Won	(H)
Dec. 21	#13/13 Duke	68-89	Lost	(A)
Dec. 28	TENNESSEE STATE	87-75	Won	(H)
Jan. 2	Alabama*	78-66	Won	(A)
Jan. 4	OLE MISS*	64-58	Won	(H)
Jan. 8	AUBURN*	78-57	Won	(H)
Jan. 11	#1/1 South Carolina*	60-68	Lost	(A)
Jan. 15	FLORIDA*	62-56	Won	(H)
Jan. 18	LSU*	79-84	Lost	(A)
Jan. 25	Missouri*	83-69	Won	(A)
Jan. 29	#6/6 TENNESSEE*	72-73	Lost	(H)
Feb. 1	#21/20 GEORGIA*	80-72	Won	(H)
Feb. 8	Vanderbilt *	82-68	Won	(A)
Feb. 12	#13/15 MISS. ST.*	92-90 (2OT)	Won	(H)
Feb. 15	#6/6 Tennessee*	58-72	Lost	(A)
Feb. 19	#15/15 TEXAS A&M*	69-81	Lost	(H)
Feb. 23	Ole Miss*	59-67	Lost	(A)
Feb. 26	ARKANSAS*	56-51	Won	(H)
March 1	#2/2 S. CAROLINA*	67-56	Won	(H)
March 5	Vanderbilt 2	67-61	Won	(N)
March 6	#11/13 Miss. State 2	*76-67	Won	(N)
March 7	#5/5 Tennessee 2	64-75	Lost	(N)
March 20	TENNESSEE STATE 3	97-52	Won	(H)
March 22	DAYTON 3	94-99	Lost	(H)
	1 1: B A			

- ! = Game played in Rupp Arena Lexington,Ky.
- 1 Paradise Jam St. Thomas, Virgin Islands
 (UVI Sports and Fitness Center)

 2 SEC Tournament Little Rock, Ark. (Verizon Arena)
- 3 NCAA Tournament, First & Second Rounds, Lexington, Ky. (Memorial Coliseum)
- * SEC game

MITCHELL VS. ALL OPPONENTS					
	UK	Overall		UK	Overall
Alabama	8-2	8-2	Miami Ohio	4-0	4-0
Alabama A&M	2-0	2-0	Michigan	0-2	0-2
Alcorn State	1-0	1-0	Michigan State	1-0	1-0
Appalachian State	1-0	1-0	Middle Tennessee	5-2	5-2
Arkansas	9-1	9-1	Minnesota	0-1	0-1
Arkansas Pine-Bluff	2-0	2-0	Mississippi State	10-1	10-2
Auburn	9-2	9-2	Mississippi Valley State	2-0	2-0
Austin Peay	-	4-1	Missouri	3-0	3-0
Baylor	2-2	2-2	Morehead State	5-0	5-0
Belmont	1-0	1-0	Murray State	1-0	2-3
Binghamton	-	1-0	Navy	1-0	1-0
Bradley	1-0	1-0	Nebraska	1-0	1-0
Boston	1-0	1-0	Nebraska Omaha	1-0	1-0
Butler	1-0	1-0	Northeastern	1-0	1-0
Centenary	-	1-0	North Carolina	0-1	0-1
Central Michigan	2-0	2-0	North Carolina A&T	1-0	1-0
Chattanooga	1-0	1-0	Northern Kentucky	1-0	1-0
Cincinnati	2-0	2-0	Notre Dame	1-1	1-1
College of Charleston	-	1-0	Oklahoma	1-1	1-1
Connecticut	0-2	0-2	Ole Miss	7-2	7-2
Dayton	1-1	1-1	Old Dominion	0-1	0-1
Delaware	1-0	1-0	Pepperdine	1-0	1-0
Delaware State	1-0	1-0	Pikeville College	-	1-0
DePaul	2-0	2-0	Samford	1-0	2-3
Duke	1-3	1-3	Sam Houston State	1-0	1-0
East Tennessee State	1-1	1-1	South Alabama	1-0	1-0
Eastern Illinois	-	3-1	South Carolina	10-7	10-7
Eastern Kentucky	_	3-1	South Carolina-Upstate	2-0	2-0
Eastern Michigan	_	0-1	South Florida	1-0	1-0
Evansville	_	0-1	Southeast Missouri	-	1-3
Florida	9-3	9-4	Southern Miss	2-0	2-0
Florida Atlantic	1-0	1-0	Syracuse	1-0	1-0
Florida A&M	1-0	1-0	Tennessee	4-12	4-12
Furman	1-0	1-0	Tennessee-Chattanooga	2-0	2-0
Georgia	6-7	6-7	Tennessee-Martin	2-0	5-2
Georgia Southern	1-0	1-0	Tennessee State	2-0	6-0
George Washington	1-0	1-0	Tennessee Tech	1-0	2-4
Gonzaga	1-0	1-0	Texas	0-1	0-1
Grambling State		2-0	Texas A&M	3-2	3-2
<u>-</u>	1-0 1-0	1-0	UC Santa Barbara	3-2 3-0	3-2
Green Bay					
Hampton High Point	1-0	1-0	Vanderbilt	10-3	10-3
ŭ	1-0	1-0	Virginia Tech	-	0-1
Illinois	0-1	0-1	Wagner	1-0	1-0
IUPUI	1-0	1-1	Western Kentucky	0-2	0-3
Jacksonville State	1-0	4-1	William & Mary	1-0	1-0
James Madison	1-0	1-0	Wisconsin	0-1	0-1
Kentucky Christian	-	1-0	Wright State	1-0	1-0
Liberty	1-0	1-0	Wofford	1-0	1-0
Lipscomb	2-0	2-0	Xavier	0-2	0-3
Long Island	1-0	1-0	Yale	1-0	1-0
LSU	5-8	5-8			
Louisville	5-3	5-3	Total	194-81	224-110
Marist	2-0	2-0			
Marshall	-	0-2			
Marquette	0-1	0-1			

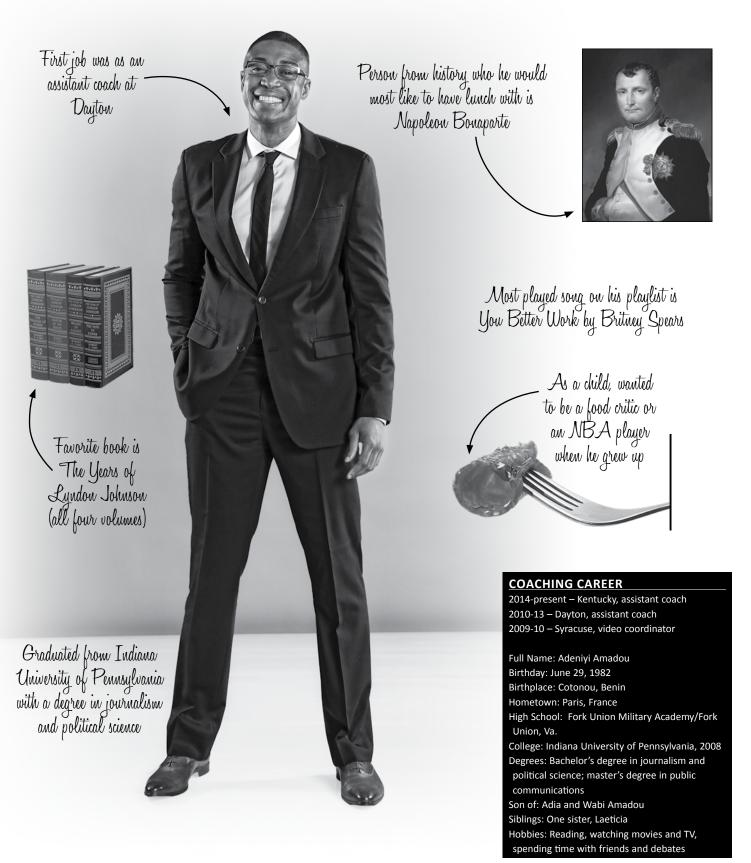
2-0

2-0

McNeese State

ADENIYI AMADOU

ASSISTANT COACH SECOND SEASON AT KENTUCKY





nown for his incredible ability to relate with players and a tireless work ethic, Adeniyi Amadou (pronounced AD-knee AHM-uh-doo) is in his second season as an assistant coach for the University of Kentucky women's basketball program. He will work primarily with the post players and will serve as the coordinator of player development.

In his first year in the Bluegrass State, Amadou helped Kentucky to six wins over ranked foes, including three over top-10 teams. Amadou's post players had tremendous success last season as true freshman Alexis Jennings averaged 7.8 points per game and was named to the SEC All-Freshman Team and SEC Freshman of the Week twice.

Senior Azia Bishop had her best season at Kentucky last year, averaging 6.3 points per game and 5.5 rebounds per game, while leading the team with 53 blocks. Bishop's strong season allowed her to finish tied for fourth on UK's all-time blocks list with 152 and ninth in blocks per game with 1.15.

Amadou, a native of Paris, France, came to Kentucky after serving four seasons on the Dayton coaching staff, where he worked with the post players and also contributed with scouting and recruiting for the Flyers. While at Dayton, Amadou helped lead the Flyers to 23 or more wins each season and back-to-back regular season Atlantic 10 titles. In 2012-13, Dayton finished with an impressive 28-3 mark before falling to Kentucky, 84-70, in the second round of the NCAA Tournament. This past season, the Flyers earned their fifth straight NCAA Tournament berth with their highest seeding in school history at No. 6.

Dayton finished 23-8 overall after falling to Florida in the opening round. Under Amadou's guidance, junior forward Ally Malott was named to the A-10 First Team and All-Championship Team.

Prior to Dayton, Amadou spent the 2009-10 season at Syracuse, helping The Orange to a 25-11 record and a quarterfinal appearance in the Women's Invitational Tournament. He helped in all areas of the program as he assisted with the strength and conditioning of the players, post player development and scouting, in addition to serving as video coordinator and assistant director of basketball operations.

Amadou started his collegiate career playing for the Black Knights of the United States Military Acad-

"We are so thrilled a person of his caliber is on our staff. He's a person of great integrity and has incredible work ethic. He's made an immediate impact on our program and he will continue to make major contributions to UK Hoops. What I've been most impressed with is his player acumen. He has great ability to forge relationships and help players get better. When you have a program that has been in the upper echelon and aspires to be the best program in the country, it needs coaches to help players get better and I feel like he's going to do a great job. He will help us move forward in so many areas."

— Head Coach Matthew Mitchell

emy at West Point. He transferred to Indiana University of Pennsylvania and led his team in offensive rebounding his senior year.

He received a bachelor's degree in journalism and political science from IUP and received a master's degree from the S.I. Newhouse School of Public Communications at Syracuse. He is also currently pursuing his Ph.D. in mass communication from the Newhouse School.



Coach Amadou on Kentucky:

"I am humbled to be at the University of Kentucky and honored to work for Coach Mitchell. I think Kentucky is a special, special place. Both the women's basketball program and the institution in general have developed a culture and an environment that yields a deep sense of community. In Coach Mitchell, I have found someone who believes in the core values that have ruled my entire life. I look forward to working with this championship-driven staff and I am thrilled to be a part of the Big Blue Nation."

CAMRYN WHITAKER

ASSISTANT COACH FIRST SEASON AT KENTUCKY



Favorite book is The Book Theif by Markus Zusak

First job was at Wells Fargo Financial



COACHING CAREER

2015-present – Kentucky, assistant coach

2013-15 - Dayton, assistant coach

2012-13 - WKU, assistant coach

2009-11 - Missouri State, assistant coach

2006-08 – Austin Peay, assistant coach

PLAYING CAREER AT WKU

Set a Sun Belt Conference freshman record for assists (170) in 2000-01 and averaged 3.9 assists to go along with 5.8 points and 1.3 steals per game during her career ... Ended her career third all-time in career assists (486), sixth in games started (117), eighth in minutes played per game (29.4) and 10th in steals (170) ... Led WKU to 97 victories and postseason appearances in each of her five seasons, including two NCAA Tournament berths.

Full Name: Camryn Whitaker Birthday: July 21, 1981 Birthplace: Cincinnati, Ohio Hometown: Cynthiana, Ky.

High School: Harrison County High School College: WKU, 2005/Missouri State, 2011 Degrees: Bachelor's degree in business marketing/

Master's degree in administrative studies

Daughter of: Mac and Connnie Whitaker Siblings: Sister, Noelle Currans, brother-in-law, Russ

Currans, and one niece, Harper, born Aug. 2015. Hobbies: Loves to cook, exercise and be on the

lake



entucky native and former Dayton assistant coach Camryn Whitaker is entering her first season as an assistant coach at the University of Kentucky. Whitaker will handle Kentucky's guards and also coordinate UK's recruiting effort. Whitaker was hired on Thursday, April 23, 2015.

Whitaker, who hails from Cynthiana, Ky., returns to the Bluegrass after three seasons at Dayton, where she helped the Flyers advance to their sixthstraight NCAA Tournament, including the school's first-ever Elite Eight appearance in 2014-15 and a 99-94 win over the Wildcats in the second round. Dayton also charted 23 or more wins in each of her three seasons, including two 28-win campaigns. Under Whitaker's guidance, two of her guards, junior Kelley Austria and freshman Jenna Burdette earned Atlantic 10 honors as Austria was named to the

All-Defensive Team and A-10 All-Championship Team and Burdette earned All-Rookie Team honors.

Prior to Dayton, Whitaker was an assistant coach for one season at her alma mater, Western Kentucky University, while also stopping at Austin Peay for two years and Missouri State for three seasons to begin her coaching career. At all of her coaching stops, she was primarily responsible for the guards and recruiting.

Whitaker was a standout player at Harrison County High School where she was a second-team all-state and USA Today honorable mention All-America selection after leading the Thorobreds to a 28-4 record and their first-ever trip to the Kentucky Sweet Sixteen State Tournament in 2000. She ranked among the state leaders in scoring (23.2 ppg), assists (7.3 apg), field-goal percentage (.577) and free-throw

"Camryn will be an outstanding addition to our staff. She is a coach that I've known for a long time and I have always been impressed with her energy and the power she has to connect with people. I have greatly admired her ability to develop players. She has been a very successful recruiter and her passion for Kentucky and her desire to make a difference in this program are qualities that I greatly appreciate. I know Camryn will help us be an extremely successful program going forward, and I look forward to working with her."

— Head Coach Matthew Mitchell

percentage (.760) and became just the second player in state history to record 2,000 career points and 1,000 career assists (2,574 points and 1,044 assists).

Whitaker shot 48 percent from 3-point range as a senior and had an assist-to-turnover ratio of better than 2.6 to 1 (233 assists, 89 turnovers). She still holds the state season record with 283 assists as a sophomore. In the 2000 Kentucky-Indiana All-Star Series, she tallied a record-breaking 14 assists, topping the previous mark set by Stephanie White (McCarty), a former Indiana high school standout and 1998-99 consensus All-American at Purdue.

She went on to earn a scholarship at WKU where she became one the best guards in school history. She set a Sun Belt Conference freshman record for assists (170) in 2000-01 and averaged 3.9 assists to go along with 5.8 points and 1.3 steals per game during her career. Whitaker still stands third all-time in career assists (486), sixth in games started (117), eighth in minutes played per game (29.4) and 10th in steals (170).

Whitaker helped lead WKU to 97 victories and postseason appearances in each of her five seasons, including two NCAA Tournament berths. She left a sizeable imprint on the WKU record book, despite being hampered by a knee injury that forced her to miss the 2002-03 campaign as a medical redshirt.

She received her bachelor's degree in business marketing from WKU in 2005 and a master's degree in administrative studies from Missouri State in 2011.

Coach Whitaker on Kentucky:

"I am extremely honored to have the opportunity to coach at the University of Kentucky. To be home is a dream come true for me and I am so grateful to Coach Mitchell and the Kentucky family for allowing me to be a part of this wonderful community. I think Kentucky is the best athletics program in the country, and I look forward to working with such a quality and high-level staff. I truly bleed blue and am excited to join Big Blue Nation. It's a great day to be a Wildcat."

TAMIKA WILLIAMS-JETER

ASSISTANT COACH SECOND SEASON AT KENTUCKY

Favorite book is The Color Purple by Alice Walker

Most played song on her playlist is Superstar by Lauryn Hill

Graduated from UConn with a degree in interpersonal communications

> First job was playing for the Minnesota Lynx in the WNBA



Person from history
who she would most like
to have lunds with is her
great-grandfather,
Robert Pollenitz

COACHING CAREER

As a dild, wanted to be a

veterinarian when she grew up

2014-Current: Kentucky, assistant coach 2008-11: Kansas, assistant coach 2003-08: Ohio State, assistant coach

2002-03: Ohio State, graduate assistant coach

PLAYING CAREER AT UCONN

Member of two UConn NCAA Division 1
Championship Teams (2002, 2000) ... Averaged 10.6 points per game and 5.8 rebounds per game in her four-year career ... Finished as UConn's all-time leader in field goal percentage at 70.3% (560-for-797), which is also an NCAA Division 1 record ... Holds the Huskies' top four single-season marks for field goal percentage, ranked 14th on UConn's all-time scoring list with 1,402 points, and finished 10th all-time in rebounding (763) ... Served as President of UConn's Student-Athlete Advisory Committee.

WNBA PLAYING CAREER

Sixth overall pick in the 2002 WNBA Draft ... Played seven seasons (six for Minnesota Lynx and one for Connecticut Sun) before retiring in 2008 ... Appeared in 185 games with 139 starting assignments ... Set the WNBA single-season record for field-goal percentage in 2003 of 66.8 percent ... Recorded more than 1,000 points and 1,000 rebounds in her pro career ... Owns career averages of 6.7 points and 5.6 rebounds ... 2008 Dawn Staley Community Leadership Award

Full Name: Tamika Maria Williams

Birthday: April 12, 1980 Hometown: Dayton, Ohio

High School: Chaminade-Julien High School

College: Connecticut, 2002

Degrees: Bachelor's degree in interpersonal

communications

Spouse: Husband, Richard Jeter

Children: One son, R.J.

Hobbies: Movies, traveling, family time and

molding young minds



ormer Connecticut and Women's Basketball National League standout, Tamika Williams-Jeter, is in her second season with the Wildcats. She will serve as the team's academic coordinator and work with the post players.

Known for her infectious personality, Williams-Jeter has made a tremendous impact on the UK Hoops program since arriving on campus in 2014. Last season, Williams-Jeter helped improve Kentucky's post play with freshman Alexis Jennings being named to the Southeastern Conference All-Freshman Team and senior Azia Bishop putting up career numbers.

Overall, UK Hoops had a good year in Williams-Jeter's first season, defeating six ranked foes, including three ranked inside the top 10 at the time UK played them. The Wildcats advanced to the SEC Tournament semifinals and made the NCAA Tournament for the sixth consecutive season.

Williams-Jeter came to the Commonwealth after success at every level in the game of basketball and more than eight years of coaching experience.

Williams-Jeter, the sixth overall pick in the 2002 WNBA draft, played seven seasons in the professional ranks before retiring in 2008. She played six seasons for the Minnesota Lynx, appearing in 185 games with 139 starts. Some of her highlights with the Lynx included leading the team in rebounds per game, breaking the WNBA single-season record for fieldgoal percentage, scoring 1,000 career points and grabbing 1,000 rebounds. In 2008, she was traded to the Connecticut Sun, where she played one season. Overall, she owned career averages of 6.7 points and 5.6 rebounds per game in the WNBA, while shooting 55.9 percent from the field.

During the WNBA offseason, Williams-Jeter began coaching at The Ohio State University in 2002 as a graduate assistant under head coach Jim Foster before being promoted to assistant coach in 2003. She spent five seasons on the sidelines with the Buckeyes before taking the same position at the University of Kansas from 2008-11.

In 2011, Williams-Jeter moved to Texas and began working in the private sector. She owned and managed a Nationwide Insurance agency while serving as a sports analyst for ESPN during the 2011-12 women's basketball season. She also served as an ambassador for Women & Girls Against HIV/AIDS, a U.S. State Department Sports Ambassador and traveled internationally with NBA Global, promoting the game of basketball.

The Dayton, Ohio native was the No. 1-ranked player in the nation by Blue Star Index coming out of high school. While at Chaminade-Julien High School, she scored 2,015 points and went on to earn a plethora of honors, including High School Player of the Year by Street and Smith, Naismith, USA Today and Parade Magazine, Ohio Player of the Year in 1997 and 1998, and the Ohio Miss Basketball as a senior. She also earned WBCA All-America honors and was the WBCA high school player of the year.

After being heavily recruited by almost every major college women's basketball program in the country, she chose to play for Geno Auriemma at Connecticut from 1998-2002. She was one of four players (along with Asjha Jones, Swin Cash and Sue Bird) to be called by Sports Illustrated the "best recruiting class of 1998."

In college, Williams-Jeter didn't miss a beat. As a freshman she earned The Sporting News National Freshman of the Year, 1999 Big East Rookie of the Year, All-Big East Rookie Team and ECAC Rookie of the Year honors and ranked third in the NCAA with a .658% (173-for-263) field-goal percentage. During her sophomore season she was named Most Outstanding Performer of the 2000 Big East Tournament

"I have been a long-time admirer of Tamika and her contributions to the game of basketball. To have the opportunity to work with her on a daily basis is extremely exciting for everyone associated with our program. Her ability to impact our players in a positive way is something that I value greatly. Tamika has experienced success as a player, coach, broadcaster and in the business world. Her knowledge of the game coupled with the wisdom she can provide our players will be an invaluable asset to the Kentucky program. Tamika is a tremendous role model for our players and I couldn't be happier to welcome her as the newest member of the Big Blue Nation."

Head Coach Matthew Mitchell

while helping the Huskies win the 2000 National Championship. In her junior year she became the 19th player in UConn history to score 1,000 points, and her senior season was capped off by another NCAA title with an undefeated 35-0 record. She received AP All-America Honorable Mention honors and was a Naismith Player of the Year candidate in the 2001-02 season.

She completed her collegiate career with averages of 10.6 points and 5.8 rebounds per game. She finished as UConn's all-time leader in field goal percentage at .703 percent (560-for-797), which is also an NCAA Division I record. She holds the Huskies' top four single-season marks for field goal percentage, ranked 14th on UConn's all-time scoring list with 1,402 points and finished 10th all-time in rebounding (763).

Williams-Jeter not only excelled on the court but also in the classroom. She was a member of the dean's list and served as the president of the Student-Athlete Advisory Committee while earning a degree in interpersonal communications.

Williams-Jeter is married to former NBA player Richard Jeter. The couple has one son, R.J., born in 2015.

Coach Williams on Kentucky:

"I'm elated and humbled that Coach Mitchell has given me an opportunity to be a part of such a tremendous program at University of Kentucky. I have a chance to work with a phenomenal staff, cultivate the minds of young women for success on and off the court, and help promote his winning attitude in the community. I want to thank the University of Kentucky, Coach Mitchell, and every young woman in the program for accepting me into the Wildcat family. It's truly been a blessing."





BASKETBALL SUPPORT STAFF



WILL ALTON Video Coordinator

Will Alton is in his second season on the UK Hoops staff as the video coordinator. He will assist the coaching staff in opponent scouting reports and coordinating all aspects of film exchange and video editing for opponents and

The Pennington, N.J. native comes to Kentucky after serving as a basketball operations intern for the WNBA's Atlanta Dream. Prior to the Dream, he was a men's basketball coach at his alma mater, Penn State Abington in Abington, Pa.

Alton began his collegiate basketball career at Wilmington University (DE) in 2008 before transferring to Division III Penn State Abington. In just three seasons, Alton compiled over 1,000 points and earned a spot on the North Eastern Athletic All-Conference team. He went on to sign to play professionally in 2012 for the Washington Generals and Red Kltoz Enterprise, the team best known for playing exhibition games against the Harlem Globetrotters.

Alton graduated from Penn State Abington in 2012 with a bachelor's degree in corporate communications.



KATE BALLARD

Kate Ballard is in her third season as an event coordinator for the University of Kentucky, working with the football, women's basketball, gymnastics and softball programs.

Ballard manages the annual recruit-

ment, retention and scheduling of a 220-member event staff and assists with the planning and preparation for postseason championship events. Additionally, Ballard serves as the internship supervisor, overseeing six interns per school semester.

The Bardstown, Ky., native spent two seasons as a graduate assistant in UK's event management department. assisting with football, women's basketball, men's soccer, swimming and diving, gymnastics and baseball. Ballard also spent five years as a student worker at UK, working with the athletic department's administration and event management department.

She recently served as co-event coordinator for the Swings for Soldiers charity event in Lexington that raised more than \$260,000 toward building specially adapted homes for wounded veterans.

Ballard graduated from UK with a bachelor's degree in family science.



KAYLA BOWLIN Staff Support Associate

Kalya Bowlin is in her first year working at Kentucky. As a staff support associate, Bowlin helps the coaching staff in numerous way, including assisting with the daily operations in the office. She is no stranger to UK Hoops,

as she assisted with women's basketball camp in 2014, along with assisting at camps at Lipscomb University and The Next Level Basketball Camp.

The Monticello, Ky. native comes to Lexington after graduating from Eckerd College, where she was a basketball player for the Triton women's team. Bowlin was a twotime recipient of the Triton Award, which recognizes the athlete who embodies the best combination of athletic skill. academic accomplishment, and leadership skills. She was a member of the Student-Athlete Advisory Committee, and participated in multiple volunteer and leadership events.

Bowlin graduated from Eckerd in 2015 with a bachelor's of biology, and she is currently pursuing her master's degree in kinesiology and health promotions with a specialization in sports leadership at UK.



CANDICE CHAFFIN Senior Associate AD for Development/ WBB Admin.

Candice Chaffin is in her 16th year working at the University of Kentucky and fourth as a senior associate AD for development.

Chaffin manages all aspects of the K Fund, while also serving as the sport administrator for women's basketball. Some of her responsibilities include capital gifts, naming rights, planned giving, ticket transfers and hospitality for athletic events.

Chaffin also oversees the management of donor travel and charter trips to SEC and NCAA events, as well as the suites at Commonwealth Stadium.

Prior to coming to Kentucky, Candice spent nine years working in the hotel business, where she spent time in Lexington, Louisville and Washington D.C.

Candice received her degree in hospitality management and culinary arts from Sullivan University in 1999. A native of Booneville, Ky., she graduated from Owsley County High

Candice and her husband. Chris. have one daughter.



EVAN CRANE Assistant Director of Media Relations/ WBB Contact

Evan Crane is in his third year as an assistant director of media relations and eighth year overall with Kentucky's Media Relations Office. Crane began working with UK in July 2008 as a stu-

dent assistant before being promoted to media relations assistant in July 2010 and his current position in July 2013.

A native of West Paducah, Ky., Crane handles the day-today public relations aspects with Kentucky's women's basketball and football programs. Crane writes all news releases for UK Hoops, helping coordinate head coach, assistant coach and student-athlete interviews and providing copy for game notes and media supplements. Also, Crane assists in the maintenance of UKathletics.com, editing all women's basketball and football content.

Crane graduated in May 2010 from Kentucky with a bachelor's degree in broadcast journalism. Before coming to UK, Crane received an Associate in Arts degree from West Kentucky Community and Technical College.

Evan and his wife, Megan, reside in Lexington.



AMANI FRANKLIN Staff Support Associate

Former Wildcat Amani Franklin enters her second season as a support staff associate for the Wildcats. Her duties include assisting with team travel, sending mail-outs and flyers to recruits and daily operations in the basketball office.

Franklin is quite familiar with the UK Hoops program as she graduated from Kentucky in 2010 with a degree in agriculture economics and a minor in business, while playing in 127 games with 77 careers starts. The Stone Mountain, Ga., native helped lead UK to a postseason tournament all four years of her career, averaging 7.3 points and 6.3 rebounds per game. Following graduation, Franklin played three seasons in the professional ranks with overseas clubs in Finland and Germany.



TIFFANY HAYDEN

Academic Counselor

Tiffany Hayden begins her seventh year as an academic counselor at Kentucky, her fifth with the women's haskethall team

Hayden began working at Kentucky's Center for Academic and Tutorial

Services (C.A.T.S.) in the fall of 2009. She also serves as the academic counselor for women's tennis and the NCAA champion rifle team.

As a counselor, Hayden serves as the liaison between student-athletes coaches and on-campus faculty and staff She works closely with student-athletes to ensure they have all of the tools needed to be successful upon graduation from UK. Her other responsibilities include assisting with the CATS recruiting efforts, National Student-Athlete Day Activities and supervising the computer lab in CATS.

Hayden graduated from UK in 2001 with a bachelor's degree in health science. She received her M.B.A. in 2003 and in 2004, began working in higher education. She also received a master's degree in higher education from the University of Louisville in 2009.



KIM IRWIN

Associate Director of Ticket Operations

Kim Irwin is entering her ninth year in the University of Kentucky athletic ticket office, her fifth as the associate director of ticket operations.

Irwin serves as the primary ticket office contact for the women's basket-

ball program, as well as the volleyball team. The native of East Liverpool, Ohio, supervises and oversees all balancing and deposits for the ticket office.

Irwin currently supervises and manages the will call and box office staff for women's basketball and volleyball, as well as supervising and managing will call and customer service on football game day.

Prior to her work with Kentucky, Irwin served as an intern in the Notre Dame athletic ticket office from 2006-07. In South Bend, Irwin worked with managerial support and event management for the Fighting Irish's nationally renowned football program, as well as the men's and women's basketball programs, men's and women's soccer, baseball, hockey and volleyball programs, and other non-athletic related events

Irwin earned her bachelor's degree in business administration at Ohio University in 2003, double majoring in marketing and management information systems. Irwin then got her master's degree in sport administration at the University of Louisville in 2005

While a student at Louisville. Irwin worked as a full-time intern in the ticket office and after graduation at Ohio. At Ohio, Irwin supervised other undergraduate students during office hours and on game day.



COURTNEY JONES

Senior Athletic Trainer

Courtney Jones is in her seventh season at Kentucky as the women's basketball athletic trainer, while also working with the UK rifle team. She also oversees all women's health issues and protocols for all sports

Jones came to UK from Northwestern University where she served as the primary athletic trainer for the women's basketball and cross country teams for five years.

The Crown Point, Ind., native currently has 10 years of athletic training experience under her belt since earning her master's degree in kinesiology from Kentucky in 2003. Jones began her career as a graduate assistant athletic trainer for UK, caring for the men's and women's swimming and diving teams in 2001.

Before taking the position at Northwestern, Jones went to Barton College for a year in August 2003 where her primary responsibilities were tending to the volleyball and softball teams. She also was an assistant professor, teaching athletic training taping practicum, first aid, CPR and athletic injuries and kinesiology.

Jones attended undergrad at Purdue University and completed a bachelor's degree in athletic training in 2001. Jones is a certified member of the National Athletic Trainers Association (NATA) and a certified strength and condition specialist.

She and her husband, Todd, reside in Lexington with their son, Connor and daughter, Avery.

And we'll kick, pass and run, 'til the battle is won









LUKE MASHBURN Event Manager

Luke Mashburn enters his first year with Kentucky athletics, and serves as the Assistant Director of Event Management and Championships. Working with UK Hoops, Mashburn is the lead event manager, planning events with

UK's internal departments, coordinating with visiting teams and officials, and supervising event staff. He also works with the volleyball and gymnastics teams for their home

Masburn comes to UK after a two-year stint at Sam Houston State University, where he was an Athletic Facilities Coordinator responsible for set-up and maintenance operations, and had a variety of responsibilities including event coordination, rental administration, project management, parking supervision, assisting with compliance, and managing equipment inventory.

Mashburn graduated cum laude from the University of South Carolina with a bachelor's in sport and entertainment management in 2011. He is currently pursuing a master's of sport management through Morehead State University.



JAMIE MOBERLY

Facilities Coordinator

Jamie Moberly begins his 24th year with UK Athletics. He serves as the facilities and operations coordinator for women's basketball and is responsible for all game-day setup for Memorial Coliseum. He also is the facility manager for

volleyball and manages other special events in the Coliseum, as well as UK's many other athletics facilities.

Moberly, a native of Lexington, received his bachelor's degree from Kentucky in 1991 and earned a master's degree in sport management from UK in 1994.

Moberly and his wife, Esther, have a son, Ethan.



BETH PRICE Staff Support Associate

Beth Price is in her ninth year with the University of Kentucky, her second as staff support associate. Her duties include managing the Victory Club, coordinating all preseason and postseason events, communicating with alumni

and helping with summer camps. She is also responsible for coordinating the coaches' public appearances, charitable activities and calendars

Price, from Hazard, Ky., served as a team manager for the UK Hoops team for four years, earning the head manager title for three consecutive seasons.

She graduated from Kentucky in May 2006 with a bachelor's degree in exercise science, while receiving her master's degree in sport leadership in December 2007.

Price is a 2002 graduate of Perry County Central High School where she was a four-year letterwinner in basketball. Resides in Lexington with her husband Neil Price, the

voice of UK Hoops.



NATHAN SCHWAKE Associate AD/Marketing and **Promotions**

Nathan Schwake is in his 12th year in the Marketing and Promotions department at UK, his first as the Associate AD for Marketing and Promotions.

Schwake oversees the marketing

department, who manage marketing and promotions plans for UK's 22 varsity sports, manage UK's trademark licensing program, serve as the administrator for the cheer and dance programs and works directly with the football, men's basketball, women's basketball, rifle, volleyball and baseball programs.

Since arriving in Lexington, Schwake has helped transform his assigned sports into national leaders in attendance Last season, the UK women's basketball program was once again one of the nation's leaders, averaging a school-record

6,727 fans a game which ranked ninth nationally. He also spearheaded the marketing efforts for UK's annual game in Rupp Arena. UK set a new single-game attendance record and hosted the largest crowd to ever see a women's college basketball game in the Commonwealth, when 23,706 fans attended UK's matchup vs. No. 2 Duke. It marked the first sellout in Rupp Arena for a women's basketball game.

The UK Hoops team has ranked in the top 25 nationally and in the Southeastern Conference's top four in average attendance every season under Schwake's marketing leadership, including winning two SEC Pack the House challenge trophies (2009-10, 2011-12).

In addition to creating comprehensive marketing campaigns, Schwake oversees many aspects of the game-day experience for fans, special events both in-season and during the off-season, and assists with the team's community outreach.

Schwake graduated from Iowa State University in December 2003 with a degree in marketing.



CHLOE SMITH

Media Relations Assistant

Chloe Smith is in her first year at Kentucky as a media relations assistant. In addition to working with UK Hoops, Smith also handles public relations aspects for Kentucky's swimming and diving team as well as the women's

tennis team.

A native of San Diego, Calif., Smith comes to UK from Eastern Michigan University, where she served as a graduate assistant in the athletic media relations department. During her stint in Ypsilanti, she was the primary media contact for the Eagles' cross country, swimming and diving, and track and field teams while also filling the role as the secondary contact and radio analyst for the FMU volleyball, team

Prior to her media relations career, Smith was a four-year starter on the University of Central Arkansas' volleyball team. During her time as a Sugarbear, Smith became the only athlete in any sport in Southland Conference history to be named the Player of the Year and the Student-Athlete of the Year for three consecutive seasons, also picking up Academic All-America honors. After her collegiate playing, she played professionally in Finland, Germany and Austria.

Smith graduated summa cum laude from UCA with a bachelor's degree in digital filmmaking in 2011, and earned her master's in sport management from EMU in 2015.



KATE STOESS Director of Marketing

Kate Stoess joins UK Hoops for her first season as the Director of Marketing and also works with the volleyhall and softball teams in developing marketing plans for the Wildcats. Stoess previously served as the Assistant

Director of Marketing and Fan Experience at the University of Kansas, where she was the primary marketing contact for the KU women's basketball team and the secondary marketing contact for the Jayhawk football team.

Prior to her time in Lawrence, Stoess was the Assistant Director of Athletic Marketing and Promotions at the University of Maine.

Stoess spent a year at the University of Alaska Fairbanks before her time in Maine, where she was a Marketing and Promotions Assistant and worked with 10 NCAA programs. In just one year, she was awarded six NACMA awards during the 2008-09 season. She went to Fairbanks after serving as a marketing intern at Fresno State University, and also spent time as a marketing and ticket sales intern with Louisville Fire Arena Football.

The Crestwood, Ky. native graduated from the University of Louisville in 2006 with a bachelor's in sports administration.



JOHN SPURLOCK

Assistant Strength Coach

John Spurlock is in his third season as the head strength and conditioning coach for the women's basketball team. Along with the women's basketball team, he trains volleyball, men's soccer and sprints/hurdles.

Spurlock came to UK as a graduate assistant in 2006 and was hired full time in August of 2009.

As a graduate assistant, he worked directly with men's and women's tennis and cheerleading. He also assisted with volleyball, women's basketball, softball, swimming, men's and women's soccer and track and field.

Spurlock came to UK from the University of Dayton where he served as an intern on the student-assistantship grant from the National Strength & Conditioning Association. There he worked with men's and women's tennis and crew. Prior to his experience at UD he was a volunteer at Duke University where he worked with men's tennis and swimming and diving. Prior to Duke, he was a strength intern at Hanover College where he assisted with football.

He earned his bachelor's of arts degree in physical education (2005) from Hanover College and his master's of science degree in exercise physiology (2010) from UK. John played wide receiver on the Hanover College football team (2001-2005). Currently resides with his wife, Jordan, in Georgetown, KY.



AMY TILLEY Assistant Athletics Director for Women's Basketball

Amy Tilley is in her seventh year in the women's basketball program, and her second as the assistant athletics director for women's basketball.

Tilley's duties at UK include team travel, scheduling, supervising all non-coaching personnel, management of the budget, facility coordinator, overseeing the student managers, supervising the team's NIKE account and special event management.

Prior to her promotion in May of 2014, Tilley served as the director of basketball relations for women's basketball and recruiting for three years.

Tilley served as an administrative assistant during the 2008-09 and 2009-10 seasons under Coach Matthew Mitchell before leaving to become the head coach at Dunbar High School for the 2010-11 year.

Before joining the UK Athletics Association staff, Tillev was an accountant for Liberty Alliance Federal Credit Union.

The Somerset, Ky., native graduated from Kentucky in 2007 with a major in finance and a minor in economics and received a master's degree in secondary education from Eastern Kentucky University in 2011. Tilley and her husband, Adam, reside in Lexington, Ky., with their daughter, Reagan Skye. They enjoy spending time with family, going to the lake and attending various sporting events.



KIM TROXALL Creative Director for WBB

Kim Troxall is entering her 11th year working with the University of Kentucky athletics department and first as the creative director for women's basketball.

Troxall has won countless College Sports Information Directors of America publication awards, including winning the Best in the Nation award a remarkable 10+ times for her design elements on media guides and posters.

The native of Glasgow, Ky., came to UK athletics after working for Host Communications as a graphic designer from 1997 to 2005. Before her tenure at Host, Troxall worked with J. Peterman Company as a graphic designer for three years and served two years with Ad Success Advertising in Lexington.

Troxall graduated from Savannah College of Art and Design with a bachelor's of fine arts degree in graphic design in 1994.

2015-16 STUDENT STAFF



ALEX DAY Manager Hometown: Mason, Ohio High school: Mason HS Class: Junior

Major: Communications Contemplated profession: Sports information/Sports broadcasting



Manager Hometown: Henderson, Ky. High School: Reitz Memorial HS

Class: Sophomore Major: Undecided (Medical) Contemplated Profession: Nurse practictioner/Nurse anesthetist



KORTEZ WILSON Equipment Manager Hometown: Louisville, Ky. High school: Butler HS Class: Graduate Student Degree: Broadcast journalism (UK 2014)

Major: Sport Leadership Contemplated profession: Sport operations



TORRIAN AKINS Hometown: Chicago, III.

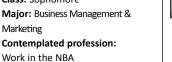
High school: Whitney M. Young HS

Class: Sophomore

Major: Business Management &

Marketing

Contemplated profession:





MORGAN JETT

Hometown: Flemingsburg, Ky. High school: Flemingsburg HS

Class: Senior Major: Kinesiology

Contemplated profession: Coaching



WILL MONTGOMERY

Student Athletic Trainer Hometown: Paducah, Ky. High school: Heath High School

Class: Senior Major: Kinesiology Contemplated profession: Physical therapist



MALKIA GEDEON

Student Athletic Trainer Hometown: Mount Vernon, N.Y. High school: Covent of the Sacred

Class: Senior Major: Kinesiology Contemplated profession:

Athletic trainer



ALLISON KING

Class: Sophomore

Manager Hometown: Reynoldsburg, Ohio High school: Reynoldsburg HS

Major: Kinesiology Contemplated profession: Physical therapist



IN MEMORY OF FORMER STAT CREW MEMBER AND PUBLIC ADDRESS ANNOUNCER, JIM INGLE.

THE STATS CREW







On, on, U of K we are right for the **fight** today



2014-15 YEAR IN REVIEW

2014-15 Overall Record: 24-10

National Rankings: No. 11 AP/16 USA Today Coaches' SEC Record: 10-6 (T4th); SEC Tournament Semifinals

Postseason: 1-1 - NCAA Second Round

Home: 14-3 • Away: 6-5 • Neutral: 4-2

UK'S SENIORS ARE THE WINNINGEST CLASS IN PROGRAM HISTORY

UK's four seniors (Azia Bishop, Bria Goss, Jennifer O'Neill and Jelleah Sidney) won 108 games in their careers and became the winningest class in school history. With Bishop, Goss, O'Neill and Sidney, the Cats compiled a 108-29 record (.788), claimed an SEC regular-season title and advanced to the NCAA Tournament four straight seasons, including two appearances in the Elite Eight and one Sweet 16 finish. They also combined to chart a 62-8 (.886) record at home.

Ranking the Senior Classes:

1. 2012-15 108-28 (.788) 2. 2010-13 105-28 (.789) 3. 2011-14 104-29 (.781)

DID YOU KNOW

- UK won 20-plus games for a school-record sixth straight season.
- The Wildcats won 10-plus SEC games for the sixth consecutive season.
- The Wildcats finished in the top four of the SEC standings for the sixth straight season.
- UK played 10 games vs. ranked teams and was 5-5 overall, including 3-3 vs. the top 10. The highlights were wins over No. 8/9 Baylor in Rupp Arena in front of 22,075 fans, a fourth-straight victory over intrastate rival, including second straight over seventh-ranked Louisville in the KFC Yum! Center, and a 67-56 win over No. 2/2 South Carolina on Senior Night in a sold-out Memorial Coliseum.
- UK went 13-2 at home and 6-5 on the road.

CATS WIN PARADISE JAM REEF DIVISION

Kentucky started the season with a 6-1 record after winning the 2014 Paradise Jam Reef Division in St. Thomas, Virgin Islands over the Thanksgiving break. After falling to Illinois in the opening game, the Wildcats battled back from nine-point first-half deficits vs. Oklahoma and South Florida to win the round-robin event. Sophomore guard Makayla Epps, who was named Most Valuable Player of the round-robin event, was critical to the Wildcats' success as she came off the bench to average a team-high 20.3 points per game, while shooting .576 percent from the floor. Epps also hit a



In the last six seasons, UK Hoops has proven to be one of the top programs in the country. The Wildcats have advanced to six straight NCAA Tournaments, including three Elite Eight finishes. Overall, the Cats have compiled a 161-49 (76.6) record in the last six seasons and ranked in top 25 polls for 102 straight weeks.

crucial free throw with 0.4 seconds left in the game vs. Oklahoma to send it into overtime. She went on to score nine of her career-high 29 points in the extra minutes to give UK the victory. Epps also pulled down a career-best 10 rebounds in the game for her first career double-double. Against South Florida, the Wildcats trailed for the first 32:45 of the game before taking its first lead with 6:25 to play. Epps once again was a key cog in the win as she came off the bench for 12 points, scoring 11 of them in the decisive second half. Senior Jennifer O'Neill also added 13 of her team-high 17 points in the second half and was named to the Paradise Jam All-Tournament Team.

UK UPSETS NO. 8/9 BAYLOR IN RUPP ARENA

It was another epic battle between Kentucky and Baylor as the Wildcats clawed back from a 14-point, second-half deficit to defeat the No. 8/9 Lady Bears in Rupp Arena in front of the school's second-highest crowd in school history (22,075). Down 40-26 early in the second half, UK went on a 21-7 run that tied the game at 47 before Jennifer O'Neill scored five consecutive points in the final minutes, including her





BY THE BIG BLUE NUMBERS

22,075	Season-high attendance vs. Baylor, 2nd highest in school history
1,449	Number of total career points for Jennifer O'Neill
1,306	Number of total career points for Bria Goss
736	Number of wins in UK Hoops history
224	Career wins for Matthew Mitchell
194	Wins at UK for Matthew Mitchell
102	Consecutive weeks in the AP poll
10	Consecutive years UK has participated in postseason play
6	Consecutive NCAA Tournament appearances
4	Azia Bishop's ranking on UK's all-time blocks list (152)



UK ranked seventh nationally in average attendance with 6,379 fans per game, its second straight season in the top 10 and the highest since leading the nation in 1982-83.

only 3-pointer of the night, to put the Wildcats ahead for good at 68-64 with 1:17 remaining.

COMEBACK CATS

Kentucky's mantra last season could have been the "Comeback Cats" as UK had to battle back from at least nine-point deficits six times and double-digit second half deficits in four games (Baylor, Louisville, Alabama and Mississippi State).

- UK trailed Oklahoma by nine in the first half (11-2) and dug itself into an eight-point deficit (78-70) with just 1:20 to go in regulation before mounting what would be one of the most remarkable turnarounds in school history. UK outscored the Sooners 9-1 in the final 1:20 of regulation to tie the game at 79. The Cats went on to score eight of the first 10 points in extra minutes, outscoring OU 13-9 in the overtime period to hang on for the 92-88 win.
- UK trailed South Florida for the first 32:45
 of the game before taking its first lead with
 6:25 to play. The Cats' largest deficit was
 nine points (21-12) with 10:13 left in the
 first half.

- UK clawed back from a 14-point second-half deficit (40-26) vs. No. 8/9 Baylor, tying the 10th largest comeback in school history and the second-largest in the Matthew Mitchell Era.
- UK fell behind by as many as 16 points in the first half at No. 7/7 Louisville and was down 15 with 18:01 to play in the second half before mounting what would tie the largest comeback in the Matthew Mitchell era. UK outscored the Cards 48-26 in the second half by shooting 55.6 percent from the field. With the game tied at 66 with 3:30 to go, junior Janee Thompson hit a crucial 3-pointer to give UK a lead it would not relinquish.
- UK trailed Alabama by 10 points in the second half before using an 18-0 run to take a 56-54 lead with 9:00 minutes to go.
- UK used a 30-6 run after trailing by 15 points with 15:08 to play in the second half vs. Mississippi State in the quarterfinals of the SEC Tourney.

FOUR CATS EARN ALL-SEC HONORS

Four Wildcats were honored by the Southeastern Conference, as sophomore point guard

2014-15 HONORS

Jennifer O'Neill

- SEC Sixth Woman of the Year
- All-SEC Second Team (Coaches)
- All-SEC Honorable Mention (AP)
- Preseason All-SEC First Team (Coaches)
- Paradise Jam Reef Division All-Tournament Team
- Naismith Trophy Watch List

Makayla Epps

- SEC All-Tournament Team
- All-SEC First Team (Coaches and AP)
- SEC Co-Player of the Week (Feb. 16)
- · Paradise Jam Reef Division MVP
- Nancy Leiberman Award Watch List

Bria Goss

- Preseason All-SEC Second Team (Coaches)
- Allstate WBCA Good Works Team
- SEC Community Service Team

Linnae Harper

• All-SEC Defensive Team

Alexis Jennings

- All-SEC Freshman Team
- SEC Freshman of the Week (Dec. 15)
- SEC Freshman of the Week (Dec. 29)

Janee Thompson

- SEC Player of the Week (Dec. 8)
- SEC Player of the Week (Jan. 5)

Makayla Epps was named First-Team All-SEC by league coaches and the AP, senior guard Jennifer O'Neill was named Second-Team All-SEC and Sixth Woman of the Year by the league coaches and All-SEC Honorable Mention by the AP, while sophomore guard Linnae Harper was named to the SEC All-Defensive Team, and freshman forward Alexis Jennings was named to the SEC All-Freshman Team by league coaches.

O'Neill is the first player in SEC history to earn the Sixth Woman of the Year award in back-to-back seasons.

After averaging a team-high 16.3 points per game in the SEC Tournament and helping the Wildcats advance to the semifinals for the fifth straight season, Epps was named to the All-Tournament team, UK's sixth straight season with at least one player honored.

GOSS SETS SCHOOL RECORD FOR CONSECUTIVE FREE THROWS MADE

After hitting all eight attempts from the charity stripe vs. Mississippi State in the quarterfinals of the SEC Tournament, senior guard Bria Goss set a new school record for consecutive free throws made with 30. The previous



record was 27 by Jennifer Pfeiffer (2005-06 over nine games) and Goss (2013-14 over 10 games). She missed her second of three FT attempts the following game vs. Tennessee to end her streak at 31.

EPPS NETS TWO OF SEC'S TOP SCORING PERFORMANCES

With 42 vs. Mississippi State in Lexington during the regular season and 31 points vs. Mississippi State in the quarterfinals of the SEC Tournament, guard Makayla Epps recorded two of the SEC's top three single-game scoring performances:

- 1. 42 Makayla Epps vs MSU (02/12/15)
- 2. 39 Victoria Vivians (MSU) at UK (02/12/15)
- 3. 31 Makayla Epps vs MSU (03/06/15)
 31 Tra'Cee Tanner (Auburn) vs. Grambling (11/17/14)

Epps' 42 points vs. the Bulldogs in the regular reason also ranked as the 10th-highest scoring game in the NCAA.

EPPS IS SECOND-HIGHEST SCORING SOPHOMORE IN SCHOOL HISTORY

Sophomore point guard Makayla Epps netted a team-high 506 points in 2014-15, becoming the second-highest scoring sophomore in school history.

Valerie Still 628 (1980-81)
 Makayla Epps 506 (2014-15)
 Leslie Nichols 496 (1983-84)

HARPER HANDLES THE GLASS

Sophomore Linnae Harper is a rebounding machine. The 5-foot-8 guard, who had the second-highest vertical leap on the team at 24.5





inches, led UK in rebounding with 7.1 rebounds per game (seventh in the SEC), having grabbed a team-high 100 offensive boards and a teambest 140 defensive rebounds. She is the shortest Wildcat in school history to lead the team in rebounding.

Her season-high 15 rebounds vs. LSU were the most by a Wildcat since 6-3 forward DeNesha Stallworth had 20 vs. Mississippi State on Feb. 27, 2014 and the most by a player under 6-0 since BeBe Croley also had 15 vs. Tennessee State on Jan. 30, 1988.

JENNINGS MAKES A MARK

Freshman forward and SEC All-Freshman Team member Alexis Jennings began the season averaging 6.9 points and 3.2 rebounds per game, but started making her mark right when UK needed it most, in SEC play.

In SEC play, Jennings upped her averages to 8.4 points per game and 4.6 rebounds, while shooting .464 percent from the field and .750 percent from the free-throw line.

Overall, Jennings averaged 7.8 points and 3.9 rebounds per game and was named to SEC All-Freshman Team.

DOUBLE-DOUBLE TROUBLE

Five different Wildcats posted double-doubles in 2014-15:

- Azia Bishop (11 pts, 11 reb vs. Morehead)
- <u>Linnae Harper</u> (13 pts, 10 reb vs. Morehead; 22 pts, 12 reb vs. Oklahoma; 12 pts, 14 reb vs. Ole Miss; 16 pts, 15 rbs vs. LSU; 15 pts, 11 rbs vs. Missouri; 16 pts, 10 rbs vs. Ole Miss; 16 pts, 10 rbs vs. Tennessee State)
- Makayla Epps (29 pts, 10 reb vs. Oklahoma; 18 pts, 10 rbs vs. Missouri)

- <u>Janee Thompson</u> (12 pts, 11 assists vs. Alabama).
- Alexis Jennings (13 pts, 11 rebound vs. LSU).

CATS LEAD NATION IN FT ATTEMPTS

The Cats rely on their inside play, dribble penetration, offensive rebounding and transition basketball to get them to the free-throw line. Because of that, Kentucky attempted a nation-high 903 free throws for an average of 26.5 trips per game.

	School	FTA	FT%	
1.	Kentucky	903	.672	
2.	St. Mary's (CA)	879	.728	
3.	Wright State	854	.685	

ON THE CAREER LISTS

Senior Jennifer O'Neill ended her career as one of the most prolific shooters in school history. In 133 career games, O'Neill climbed to No. 12 on the all-time scoring list with 1,449 career points and No. 2 on UK's career 3-point field goals made list with 197. She also ranks 10th on the 3-point field goal percentage list, hitting .349 percent (197-of-564).

Senior guard Bria Goss ended her career at No. 16 on the all-time scoring list with 1,318 points, No. 4 on the career free-throws made list with 398 and No. 4 in FT percentage at .819.

Senior center Azia Bishop swatted 152 blocks in her Wildcat career which ranks fourth on UK's all-time list. She is No. 9 in blocks per game (1.13).

O'NEILL JOINS 1,000-POINT CLUB

Senior Jennifer O'Neill became the 30th member of UK's prestigious 1,000-point club on Nov. 17 vs. Baylor. She ended her career as

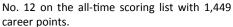




CATS ADVANCE TO SCHOOL-RECORD SIXTH STRAIGHT NCAA TOURNAMENT

THE WILDCATS HOSTED THE NCAA FIRST AND SECOND ROUNDS FOR THE SECOND STRAIGHT SEASON IN MEMORIAL COLISEUM.





GOSS NAMED TO ALLSTATE WBCA GOOD WORKS TEAM

Senior guard Bria Goss was named to the Allstate Women's Basketball Coaches Association Good Works Team, one of 10 student-athletes; five from the NCAA® Division I and five from NCAA Divisions II, III and the NAIA. A total of 93 WBCA nominees were submitted by sports information directors across the nation on behalf of their colleges and universities. The final team rosters were chosen by prestigious voting panels comprised of former coaches, student-athletes and media members.

Throughout her Wildcat career, Goss was active in the Lexington community, but in the summer of 2014, she took it to a different level, traveling to Ethiopia for a week-long service trip. Goss distributed necessities to victims of leprosy, accomplished minor home repairs to impoverished families, served food to prisoners, and played games with orphans. Addition-

ally, Bria delivered beds and mattresses and bedding to several widows, most of whom had been sleeping on dirt floors on piles of straw.

This was the second straight season a UK Hoops player was named to the Allstate WBCA Good Works Team®. Kastine Evans was one of the five Division I women's basketball student-athletes chosen last year.

THOMPSON OUT 17 GAMES WITH BROKEN LEFT FIBULA

Starting point guard Janee Thompson suffered a dislocated left ankle which resulted in a broken fibula against top-ranked South Carolina on Jan. 11 in Columbia, S.C., and missed the remaining 17 games.

Thompson, a 5-foot-7 junior, sustained the injury at the 4:06 mark of the second half, scrambling for a loose ball. She left the game with nine points, a team-high tying five rebounds and three assists in 31 minutes of action. She had started in 50 of 86 career games, including a team-high 31 straight.



UK HOOPS WELCOMES CAMRYN WHITAKER TO COACHING STAFF

Kentucky native and former Dayton assistant coach Camryn Whitaker was named an assistant coach on April 23, 2015.

Whitaker, who hails from Cynthiana, Ky., returned to the Bluegrass after three seasons at Dayton, where she helped the Flyers advance to their sixth-straight NCAA Tournament, including the school's first-ever Elite Eight appearance this year and a 99-94 win over the Wildcats in the second round. Dayton also charted 23 or more wins in each of her three seasons, including two 28-win campaigns. Under Whitaker's guidance, two of her guards, junior Kelley Austria and freshman Jenna Burdette earned Atlantic 10 honors as Austria was named to the All-Defensive Team and A-10 All-Championship Team and Burdette earned All-Rookie Team honors.

2014-15 GAME-BY-GAME RESULTS

Record:	Overall	Home	Away	Neutral
All Games	24-10	14-3	6-5	4-2
Conference	10-6	6-2	4-4	0-0
Non-Conference	14-4	8-1	2-1	4-2

Attendance Summary	Games	Totals	Avg/Game
Home	17	108436	6379
Away	11	73246	6659
Neutral	6	17648	2941
TOTAL	34	199330	5863

Date	Time	Opponent	Result	Score	Attendance	High Points	High Rebounds
11/14/14	7:02 pm	APPALACHIAN STATE	W	111-74	4887	(20) O'Neill	(9) Bishop
11/17/14	7:02 pm	! #8/9 BAYLOR	W	74-64	22075	(22) O'Neill	(8) Epps
11/19/14	11:02 am	MOREHEAD STATE	W	91-62	5923	(15) Thompson	(11) Bishop
11/22/14	8:00 p.m.	at Central Michigan	W	71-68	2361	(19) O'Neill	(11) Bishop
11/27/14	7:00 p.m. AST	1 vs Illinois	L	71-77	1978	(20) Epps	(7) Bishop
11/28/14	7:00 p.m. AST	1 vs Oklahoma	Wot	92-88	1988	(29) Epps	(12)Harper
11/29/14	9:15 p.m. AST	1 vs USF	W	61-57	2347	(17) O'Neill	(10) Bishop
12/3/14	7:02 pm	NORTHERN KENTUCKY	W	82-64	4615	(19) Goodin-Rogers	(6) Bishop and Epps
12/7/14	2:02PM	at #7/7 Louisville	W	77-68	14862	(19) Thompson	(8) Harper
12/12/14	9:06 pm	MIDDLE TENNESSEE	W	78-62	4761	(22) O'Neill	(8) Harper
12/14/14	6:02 pm	BELMONT	W	71-55	5365	(15) Bishop	(12) Bishop
12/21/14	3:00 PM	at #13/13 Duke	L	68-89	6043	(17) Jennings and O'Ne	ill (6) Goodin-Rogers
12/28/14	2:02 pm	TENNESSEE STATE	W	87-75	5810	(27) Jennings	(8) Harper and Jennings
01/02/15	2 p.m.	* at Alabama	W	78-66	2654	(21) Jennings	(7) Epps
01/04/15	2:02 pm	* OLE MISS	W	64-58	6162	(17) Thompson	(14) Harper
01/08/15	7:02 pm	* AUBURN	W	78-57	4587	(17) O'Neill	(10) Bishop
01/11/15	1 p.m.	* at #1/1 South Carolina	L	60-68	17156	(13) O'Neill (5) Bishop and Thompson
01/15/15	7:02 pm	* FLORIDA	W	62-56	5134	(20) Epps	(9) Harper
01/18/15	1:05 p.m.	* at LSU	L	79-84	3820	(19) O'Neill	(15) Harper
01/25/15	3 p.m.	* at Mizzou	W	83-69	2471	(19) O'Neill	(11) Harper
01/29/15	7:02 pm	* #6/6 TENNESSEE	L	72-73	7407	(23) Epps	(9) Sidney
02/01/15	1:02 pm	* #21/20 GEORGIA	W	80-72	6991	(21) O'Neill	(8) Harper
02/08/15	12 p.m.	* at Vanderbilt	W	82-68	4235	(22) Harper	(7) Sidney
02/12/15	7:02 pm	* #13/15 MISSISSIPPI STATE	Wo2	92-90	5100	(42) Epps	(13) Sidney
02/15/15	3:06 p.m.	* at #6/6 Tennessee	L	58-72	16013	(13) Epps	(6) Harper
02/19/15	7:02 pm	* #15/15 TEXAS A&M	L	69-81	5516	(19) Epps	(9) Bishop and Epps
02/23/15	6:02 p.m.	* at Ole Miss	L	59-67	1017	(16) Harper	(10) Harper
02/26/15	7 p.m.	* at ARKANSAS	W	56-51	2614	(12) Bishop	(7) Harper and O'Neill
03/01/15	5:10 pm	* #2/2 SOUTH CAROLINA	W	67-56	7560	(15) O'Neill	(9) Bishop
03/05/15	7:40 PM	2 vs VANDERBILT	W	67-61	1622	(19) O'Neill	(7) Harper
03/05/15	8:30 pm CST	2 vs #11/13 Mississippi State	W	76-67	4189	(31) Epps	(7) Tiarper (7) Goss
03/00/15	6:30 pm CST	2 vs #5/5 Tennessee	L VV	64-75	5524	(16) Goss	(6) O'Neill
03/07/15	2:30 PM	3 TENNESSEE STATE	W	97-52	3223	(16) Harper	(10) Harper
03/20/15	2:40 p.m.	3 DAYTON	L VV	94-99	3320	(29) Epps	(12) Harper
03/21/13	2.40 p.111.	3 DATION	L	フサーブブ	3320	(23) Lpps	(12) Haiper

^{* =} Conference game

^{! =} Game played in Rupp Arena - Lexington, Ky.

^{1 -} Paradise Jam - St. Thomas, Virgin Islands (UVI Sports and Fitness Center)

^{2 -} SEC Tournament - Little Rock, Ark. (Verizon Arena)

^{3 -} NCAA Tournament, First & Second Rounds, Lexington, Ky. (Memorial Coliseum)



2014-15 FINAL STATISTICS

Record: 24-10 **Home:** 14-3 **Away:** 6-5 **Neutral:** 4-2

No	Player	GP	GS	Min	Avg	FG	FGA	Pct	3FG	FGA	Pct	FT	FTA	Pct	Off	Def	Tot	Avg	PF	FO	Α	TO	Blk	Stl	Pts	Avg
25	Epps, Makayla	34	22	1102	32.4	184	414	.444	24	76	.316	114	165	.691	47	109	156	4.6	38	0	101	69	6	45	506	14.9
00	O'Neill, Jennifer	33	20	991	30.0	153	416	.368	54	167	.323	114	158	.722	25	88	113	3.4	96	5	68	87	7	46	474	14.4
15	Harper, Linnae	34	17	896	26.4	162	419	.387	11	45	.244	54	105	.514	100	140	240	7.1	73	0	54	86	5	69	389	11.4
03	Thompson, Janee	17	17	522	30.7	56	149	.376	9	31	.290	50	64	.781	8	40	48	2.8	40	2	52	58	3	29	171	10.1
13	Goss, Bria	28	28	795	28.4	77	192	.401	18	73	.247	87	109	.798	45	66	111	4.0	65	1	34	47	8	40	259	9.3
35	Jennings, Alexis	34	3	589	17.3	90	200	.450	12	46	.261	74	99	.747	50	80	130	3.8	81	1	8	43	23	19	266	7.8
50	Bishop, Azia	33	24	702	21.3	89	164	.543	0	3	.000	29	72	.403	85	97	182	5.5	105	6	19	68	53	31	207	6.3
05	Goodin-Rogers, Kyvin	1 34	15	439	12.9	37	136	.272	20	66	.303	41	60	.683	43	61	104	3.1	65	1	6	29	12	22	135	4.0
45	Rice, Alyssa	34	11	484	14.2	32	89	.360	0	0	.000	36	57	.632	37	54	91	2.7	98	3	7	37	24	9	100	2.9
12	Sidney, Jelleah	21	13	263	12.5	18	62	.290	2	9	.222	6	12	.500	28	47	75	3.6	48	1	17	19	5	24	44	2.1
24	Coe, Jaycee	16	0	91	5.7	7	30	.233	4	23	.174	2	2	1.000	1	6	7	0.4	6	0	4	4	2	1	20	1.3
	Team														93	64	157	4.6	0			6			0	
	Totals	34				905	2271	.399	154	539	.286	607	903	.672	562	852	1414	41.6	715	20	370	553	148	335	2571	75.6
	Opponents	34				828	2057	.403	162	511	.317	527	761	.693	462	930	1392	40.9	746	-	418	741	175	223	2345	69.0
Sco	core By Periods: 1st 2nd OT 2OT TOTAL Deadball Rebounds:											OFF	DEF		TOTAL											
Ker	Kentucky 1205 1335 22 9 2571 Kentucky											143	24		167											
Op	oonents	1107	12:	13 1	8	7 2	2345						Op	ponent	S			125	27		152					

Conference Games Only

Record: 10-6 Home: 6-2 Away: 4-4 Neutral: 0-0

No.	Player	GP	GS	Min	Avg	FG	FGA	Pct	3FG	FGA	Pct	FT	FTA	Pct	Off	Def	Tot	Avg	PF	FO	Α	то	Blk	Stl	Pts	Avg
00	O'Neill, Jennifer	16	3	414	25.9	69	177	.390	33	85	.388	42	62	.677	13	31	44	2.8	41	1	35	47	2	13	213	13.3
25	Epps, Makayla	16	16	538	33.6	88	213	.413	14	43	.326	51	68	.750	23	52	75	4.7	13	0	47	37	2	20	241	15.1
00	O'Neill, Jennifer	16	3	510	31.9	67	190	.353	27	77	.351	54	69	.783	7	49	56	3.5	45	2	41	45	6	23	215	13.4
15	Harper, Linnae	16	15	461	28.8	81	222	.365	4	26	.154	26	47	.553	43	78	121	7.6	31	0	18	49	4	33	192	12.0
03	Thompson, Janee	4	4	139	34.8	13	39	.333	2	6	.333	13	17	.765	1	13	14	3.5	6	0	20	12	2	4	41	10.3
13	Goss, Bria	12	12	370	30.8	37	93	.398	9	36	.250	38	43	.884	21	27	48	4.0	28	0	10	14	3	20	121	10.1
35	Jennings, Alexis	16	3	327	20.4	51	110	.464	6	25	.240	27	36	.750	29	44	73	4.6	51	1	6	21	12	11	135	8.4
50	Bishop, Azia	16	10	359	22.4	33	66	.500	0	0	.000	19	39	.487	35	43	78	4.9	56	3	8	34	25	15	85	5.3
45	Rice, Alyssa	16	7	211	13.2	16	35	.457	0	0	.000	14	22	.636	13	20	33	2.1	52	1	4	13	11	3	46	2.9
05	Goodin-Rogers, Kyvin	16	2	146	9.1	8	41	.195	8	24	.333	8	14	.571	7	15	22	1.4	17	0	0	9	1	8	32	2.0
12	Sidney, Jelleah	12	8	152	12.7	9	37	.243	1	6	.167	5	10	.500	19	29	48	4.0	26	0	7	10	3	10	24	2.0
24	Coe, Jaycee	9	0	37	4.1	3	14	.214	1	9	.111	0	0	.000	1	1	2	0.2	3	0	1	2	1	0	7	8.0
	Team														54	29	83	5.2	0			4			0	
	Totals	16				406	1060	.383	72	252	.286	255	365	.699	253	400	653	40.8	328	7	162	250	70	147	1139	71.2
	Opponents	16				392	1001	.392	72	242	.298	232	344	.674	251	451	702	43.9	319	-	204	328	90	102	1088	68.0
Score By Periods: 1st 2nd OT 2OT TOTAL Deadball Rebounds:													OFF	DEF		TOTAI										
			_		9										Rebou	nus:			12							
	ucky	535		9	9	1139								ntucky			49			61						
Opp	onents	501	571	9	/	1088							Op	ponent	S			58	11		69					

Non-Conference Games Only

Record: 14-4 Home: 8-1 Away: 2-1 Neutral: 4-2

No.	Player	GP	GS	Min	Avg	FG	FGA	Pct	3FG	FGA	Pct	FT	FTA	Pct	Off	Def	Tot	Avg	PF	FO	Α	то	Blk	Stl	Pts	Avg
00	O'Neill, Jennifer	17	17	481	28.3	86	226	.381	27	90	.300	60	89	.674	18	39	57	3.4	51	3	27	42	1	23	259	15.2
25	Epps, Makayla	18	6	564	31.3	96	201	.478	10	33	.303	63	97	.649	24	57	81	4.5	25	0	54	32	4	25	265	14.7
15	Harper, Linnae	18	2	435	24.2	81	197	.411	7	19	.368	28	58	.483	57	62	119	6.6	42	0	36	37	1	36	197	10.9
03	Thompson, Janee	13	13	383	29.5	43	110	.391	7	25	.280	37	47	.787	7	27	34	2.6	34	2	32	46	1	25	130	10.0
13	Goss, Bria	16	16	425	26.6	40	99	.404	9	37	.243	49	66	.742	24	39	63	3.9	37	1	24	33	5	20	138	8.6
35	Jennings, Alexis	18	0	262	14.6	39	90	.433	6	21	.286	47	63	.746	21	36	57	3.2	30	0	2	22	11	8	131	7.3
50	Bishop, Azia	17	14	343	20.2	56	98	.571	0	3	.000	10	33	.303	50	54	104	6.1	49	3	11	34	28	16	122	7.2
05	Goodin-Rogers, Kyvin	18	13	293	16.3	29	95	.305	12	42	.286	33	46	.717	36	46	82	4.6	48	1	6	20	11	14	103	5.7
45	Rice, Alyssa	18	4	273	15.2	16	54	.296	0	0	.000								46	2	3	24	13	6	54	3.0
12	Sidney, Jelleah	9	5	111	12.3	9	25	.360	1	3	.333	1	2	.500	9	18	27	3.0	22	1	10	9	2	14	20	2.2
24	Coe, Jaycee	7	0	54	7.7	4	16	.250	3	14	.214	2	2	1.000	0	5	5	0.7	3	0	3	2	1	1	13	1.9
	Team														39	35	74	4.1	0			2			0	
	Totals	18				499	1211	.412	82	287	.286	352	538	.654	309	452	761	42.3	387	13	208	303	78	188	1432	79.6
	Opponents	18				436	1056	.413	90	269	.335	295	417	.707	211	479	690	38.3	427	-	214	413	85	121	1257	69.8
Sco	Score By Periods: 1st 2nd OT TOTAL Deadball Rebounds:												nds:		OFF	DEF		TOTAL	_							
Kentucky 670 749 13 1432 Kentucky											94	12		106												
Opponents 606 642 9 1257 Opponents												67	16		83											





SEC Tournament Games Only

Record: 2-1 Home: 0-0 Away: 0-0 Neutral: 2-1

No.	Player	GP	GS	Min	Avg	FG	FGA	Pct	3FG	FGA	Pct	FT	FTA	Pct	Off	Def	Tot	Avg	PF	FO	Α	TO	Blk	Stl	Pts	Avg
25	Epps, Makayla	3	3	100	33.3	19	40	.475	2	7	.286	9	13	.692	0	12	12	4.0	4	0	12	11	1	4	49	16.3
00	O'Neill, Jennifer	3	3	93	31.0	16	37	.432	7	17	.412	9	13	.692	5	9	14	4.7	10	1	4	10	0	0	48	16.0
15	Harper, Linnae	3	0	70	23.3	16	36	.444	1	2	.500	0	1	.000	7	5	12	4.0	6	0	2	6	0	6	33	11.0
13	Goss, Bria	3	3	107	35.7	9	26	.346	2	12	.167	12	13	.923	4	13	17	5.7	7	0	3	9	0	4	32	10.7
35	Jennings, Alexis	3	0	55	18.3	5	14	.357	0	2	.000	8	11	.727	2	7	9	3.0	5	0	0	4	2	3	18	6.0
05	Goodin-Rogers, Kyvin	3	0	44	14.7	4	13	.308	2	5	.400	1	2	.500	4	2	6	2.0	8	0	1	0	1	2	11	3.7
50	Bishop, Azia	3	3	50	16.7	4	12	.333	0	0	.000	2	4	.500	8	3	11	3.7	7	0	1	4	2	0	10	3.3
45	Rice, Alyssa	3	0	34	11.3	2	6	.333	0	0	.000	0	0	.000	2	5	7	2.3	3	0	0	1	1	0	4	1.3
12	Sidney, Jelleah	3	3	47	15.7	1	5	.200	0	0	.000	0	0	.000	4	11	15	5.0	10	0	2	2	1	3	2	0.7
	Team														6	8	14	4.7	0			0			0	
	Totals	3				76	189	.402	14	45	.311	41	57	.719	42	75	117	39.0	60	1	25	47	8	22	207	69.0
	Opponents	3				69	170	.406	19	53	.358	46	64	.719	30	75	105	35.0	57	-	42	47	15	15	203	67.7

Score By Periods:	1st	2nd	TOTAL	Deadball Rebounds:	OFF	DEF	TOTAL
Kentucky	85	122	207	Kentucky	7	4	11
Opponents	97	106	203	Opponents	10	5	15

NCAA Games Only

Record: 1-1 Home: 1-1 Away: 0-0 Neutral: 0-0

No.	Player	GP	GS	Min	Avg	FG	FGA	Pct	3FG	FGA	Pct	FT	FTA	Pct	Off	Def	Tot	Avg	PF	FO	Α	TO	Blk	Stl	Pts	Avg
25	Epps, Makayla	2	2	68	34.0	16	32	.500	2	3	.667	8	13	.615	3	3	6	3.0	3	0	6	1	1	4	42	21.0
00	O'Neill, Jennifer	2	2	52	26.0	10	23	.435	3	6	.500	6	9	.667	3	5	8	4.0	5	0	2	2	0	5	29	14.5
13	Goss, Bria	2	2	58	29.0	7	15	.467	1	6	.167	10	15	.667	6	6	12	6.0	5	0	2	3	1	2	25	12.5
15	Harper, Linnae	2	0	53	26.5	7	16	.438	2	3	.667	9	16	.563	8	14	22	11.0	7	0	9	3	0	6	25	12.5
35	Jennings, Alexis	2	0	32	16.0	7	13	.538	1	5	.200	8	10	.800	1	6	7	3.5	3	0	1	1	2	1	23	11.5
24	Coe, Jaycee	1	0	14	14.0	3	4	.750	2	2	1.000	2	2	1.000	0	2	2	2.0	1	0	0	1	0	0	10	10.0
45	Rice, Alyssa	2	1	33	16.5	4	8	.500	0	0	.000	8	11	.727	3	6	9	4.5	5	0	0	3	4	1	16	8.0
50	Bishop, Azia	1	1	18	18.0	3	6	.500	0	1	.000	0	0	.000	2	4	6	6.0	4	0	1	3	1	1	6	6.0
12	Sidney, Jelleah	2	2	44	22.0	5	13	.385	1	2	.500	0	0	.000	1	5	6	3.0	6	1	6	2	0	8	11	5.5
05	Goodin-Rogers, Kyvin	2	0	27	13.5	0	5	.000	0	4	.000	4	4	1.000	4	3	7	3.5	5	0	2	3	2	1	4	2.0
	Team														0	1	1	0.5	0			0			0	
	Totals	2				62	135	.459	12	32	.375	55	80	.688	31	55	86	43.0	44	1	29	22	11	29	191	95.5
	Opponents	2				48	122	.393	18	42	.429	37	44	.841	20	56	76	38.0	58	-	28	50	10	10	151	75.5
Scor	ore By Periods: 1st 2nd TOTAL												De	adball F	Rebou	ınds:		OFF	DE	F	TOTAL	L				







2014-15 GAME-BY-GAME TEAM STATISTICS

Date	Opponent	Site	Attend	FG	FGA	Pct	3FG	FGA	Pct	FT	FTA	Pct	Off	Def	Tot	Avg	PF	Α	то	Blk	Stl	Pts
11/14/14	Kentucky Appalachian State	Н	4887	39 22	75 60	.520 .367	9 3	22 11	.409 .273	24 27	38 35	.632 .771	19 11	31 21	50 32	50.0 32.0	29 25	24 6	21 31	7 1	16 7	111 74
11/17/14	Kentucky	Н	22075	21	59	.356	6	21	.286	26	33	.771	12	28	40	45.0	21	9	19	5	9	74
11/19/14	Baylor Kentucky	Н	5923	25 37	64 89	.391 .416	3 6	12 26	.250 .231	11 11	17 21	.647 .524	14 30	28 25	42 55	37.0 48.3	25 15	8 16	24 11	3	7 10	64 91
11/15/14	Morehead State		3323	26	58	.448	4	11	.364	6	11	.545	9	26	35	36.3	21	10	24	6	3	62
11/22/14	Kentucky Central Michigan	Α	2361	27 23	74 64	.365 .359	8 5	28 15	.286 .333	9 17	13 27	.692 .630	21 20	25 28	46 48	47.8 39.2	22 14	12 11	20 22	3 8	13 8	71 68
11/27/14	Kentucky	N	1978	25	58	.431	0	6	.000	21	33	.636	14	20	34	45.0	26	10	21	4	8	71
11/28/14	Illinois Kentucky	N	1988	25 27	47 77	.532	5 4	14 19	.357	22 34	30 53	.733 .642	5 17	25 29	30 46	37.4 45.2	27 30	17 7	25 22	6 5	10 11	77 92
	Oklahoma			32	71	.451	6	17	.353	18	33	.545	14	33	47	39.0	40	12	29	2	7	88
11/29/14	Kentucky South Florida	N	2347	19 21	53 61	.358 .344	1 3	2 13	.500 .231	22 12	36 22	.611 .545	13 12	31 26	44 38	45.0 38.9	23 26	7 6	14 7	5 2	1 3	61 57
12/3/14	Kentucky	Н	4615	28	60	.467	4	9	.444	22	43	.512	18	20	38	44.1	20	13	16	1	16	82
12/7/14	Northern Kentucky Kentucky	Α	14862	21 27	50 60	.420 .450	6 3	23 7	.261 .429	16 20	18 30	.889 .667	9	27 25	36 34	38.5 43.0	29 27	10 8	26 21	3 2	5 12	64 77
12/12/11	Louisville		4764	22	58	.379	0	5	.000	24	33	.727	16	30	46	39.3	26	9	28	4	9	68
12/12/14	Kentucky Middle Tennessee	Н	4761	30 26	62 67	.484 .388	5 4	8 17	.625 .235	13 6	18 12	.722 .500	18 15	29 16	47 31	43.4 38.5	14 18	11 11	28 25	6 8	8 17	78 62
12/14/14	Kentucky Belmont	Н	5365	28 19	69 50	.406 .380	5 2	19 10	.263 .200	10 15	13 21	.769 .714	18 11	22 23	40 34	43.1 38.1	17 14	10 10	11 21	6 4	4 4	71 55
12/21/14	Kentucky	Α	6043	25	80	.313	2	24	.083	16	27	.593	26	14	40	42.8	25	9	14	3	12	68
12/28/14	Duke Kentucky	Н	5810	29 28	52 71	.558 .394	6 3	14 19	.429 .158	25 28	34 43	.735 .651	13 21	35 23	48 44	38.9 42.9	21 14	19 18	25 16	10 9	10 17	89 87
12/20/14	Tennessee State	''	3610	28	62	.452	6	12	.500	13	16	.813	12	30	42	39.2	26	15	29	3	6	75
1/02/15	Kentucky Alabama	Α	2654	30 23	66 57	.455 .404	6 4	14 17	.429 .235	12 16	24 26	.500 .615	16 21	17 29	33 50	42.2 39.9	23 18	18 17	13 27	3	12 5	78 66
1/04/15	Kentucky	Н	6162	20	66	.303	2	10	.200	22	32	.688	22	24	46	42.5	15	8	15	1	11	64
1/08/15	Ole Miss Kentucky	Н	4587	21 28	59 65	.356	2 7	17 19	.118	14 15	18 27	.778 .556	14 12	25 23	39 35	39.9 42.0	27 17	9 17	20 12	6	8 10	58 78
, ,	Auburn			22	59	.373	1	5	.200	12	21	.571	16	29	45	40.2	23	17	25	9	4	57
1/11/15	Kentucky South Carolina	Α	17156	22 23	67 68	.328 .338	4 4	15 16	.267 .250	12 18	14 26	.857 .692	13 22	24 33	37 55	41.7 41.1	22 13	11 12	11 16	8 10	10 3	60 68
1/15/15	Kentucky	Н	5134	23	58	.397	3	22	.136	13	22	.591	13	22	35	41.3	16	7	17	1	13	62
1/18/15	Florida Kentucky	Α	3820	24 23	58 70	.414	5 6	14 16	.357 .375	3 27	9 32	.333	13 26	26 28	39 54	40.9 42.0	21 24	12 10	27 26	3	6 13	56 79
1/25/15	LSU Kentucky	Α	2471	31 30	69 71	.449 .423	2 6	12 19	.167 .316	20 17	24 23	.833 .739	13 14	24 30	37 44	40.7 42.1	24 25	13 9	17 11	8	9 12	84 83
1/25/15	Missouri	A	24/1	18	55	.327	13	35	.371	20	30	.667	14	32	46	41.0	17	16	22	4	5	69
1/29/15	Kentucky Tennessee	Н	7407	27 29	70 60	.386 .483	8 2	19 8	.421 .250	10 13	16 19	.625 .684	19 14	20 24	39 38	42.0 40.9	20 17	12 14	19 22	3 6	10 8	72 73
2/01/15	Kentucky	Н	6991	25	64	.391	6	23	.261	24	29	.828	19	24	43	42.0	23	12	20	4	5	80
2/08/15	Georgia Kentucky	Α	4235	27 29	58 66	.466 .439	5 3	15 10	.333	13 21	22 23	.591 .913	13 14	23 23	36 37	40.6 41.8	24 21	10 12	25 20	2 5	8 7	72 82
	Vanderbilt			24	55	.436	4	13	.308	16	21	.762	9	25	34	40.3	21	12	25	2	10	68
2/12/15	Kentucky Mississippi State	Н	5100	36 30	87 74	.414 .405	5 6	16 14	.313 .429	15 24	25 36	.600 .667	14 17	32 40	46 57	42.0 41.0	27 23	14 15	18 27	5 7	11 9	92 90
2/15/15	Kentucky	Α	16013	23	65	.354	4	13	.308	8	10	.800	12	24	36	41.7	21	6	11	5	7	58
2/19/15	Tennessee Kentucky	Н	5516	26 26	62 69	.419 .377	2	10 12	.300 .167	17 15	23 20	.739 .750	16 17	30 20	46 37	41.2 41.5	10 21	13 5	14 15	5	5	72 69
2/22/15	Texas A&M	^	1017	32	72 62	.444	0	0	.000	17	21	.810	21	28	49	41.5	23	10	16	6	4	81
2/23/15	Kentucky Ole Miss	Α	1017	20 23	62 62	.323 .371	6 7	19 19	.316 .368	13 14	23 22	.565 .636	17 15	29 34	46 49	41.7 41.8	19 21	9 15	15 13	5 4	6 8	59 67
2/26/15	Kentucky Arkansas	Α	2614	25 19	54 71	.463 .268	2 8	12 25	.167 .320	4 5	10 6	.400 .833	10 17	30 20	40 37	41.6 41.6	14 12	5 9	16 12	6 3	6 5	56 51
3/01/15	Kentucky	Н	7560	19	60	.317	2	13	.154	27	35	.771	15	30	45	41.8	20	7	11	6	9	67
3/05/15	South Carolina Kentucky	N	1622	20 25	62 62	.323	6 4	22 15	.273 .267	10 13	20 21	.500 .619	16 15	29 26	45 41	41.8 41.7	25 20	10 11	20 16	12 4	5 4	56 67
	Vanderbilt			23	54	.426	3	10	.300	12	20	.600	9	22	31	41.4	21	14	15	6	4	61
3/06/15	Kentucky Mississippi State	N	4189	25 22	51 60	.490 .367	5 7	13 24	.385 .292	21 16	27 24	.778 .667	7 10	31 23	38 33	41.6 41.1	21 22	7 12	16 12	3 2	6 7	76 67
3/07/15	Kentucky	N	5524	26	76	.342	5	17	.294	7	9	.778	20	18	38	41.5	19	7	15	1	12	64
3/20/15	Tennessee Kentucky	Н	3223	24 29	56 59	.429	9	19 19	.474 .421	18 31	20 42	.900 .738	11 16	30 36	41 52	41.1 41.8	14 19	16 17	20 17	7 7	4 18	75 97
	Tennessee State			18	69	.261	7	24	.292	9	13	.692	15	19	34	40.9	27	12	26	1	9	52
3/21/15	Kentucky Dayton	Н	3320	33 30	76 53	.434 .566	4 11	13 18	.308 .611	24 28	38 31	.632 .903	15 5	19 37	34 42	41.6 40.9	25 31	12 16	5 24	4 9	11 1	94 99





2014-15 KENTUCKY SUPERLATIVES

Kentucky Game Highs
Points
Field Goals Made 39 APPALACHIAN STATE (11/14/14)
Field Goal Attempts89 MOREHEAD STATE (11/19/14)
Field Goal Percentage
3-PT FG Made 9 APPALACHIAN STATE (11/14/14)
3-PT FG Attempts28 at Central Michigan (11/22/14)
3-PT FG Percentage
FT Made
FT Attempts
FT PCT
Rebounds
Assists
Steals
Blocked Shots
Turnovers
Fouls
Opponent Game Highs
Points
FG Made
FG Attempts
FG PCT
3-PT FG Made
3-PT FG Attempts
3-PT FG PCT
FT Made
FT Attempts
FT PCT
Rebounds
Assists
Steals
Blocked Shots
Turnovers
Fouls
Kentucky Individual Highs
Points
FG Made
FG Attempts 30 Epps, Makayla vs #13/15 Mississippi State (02/12/15)
FG PCT (min 5 made) 1.000 (6-6) Epps, Makayla vs Middle Tenn. (12/12/14)
3-PT FG Made
5 O'Neill, Jennifer at Central Michigan (11/22/14)
3-PT FG Attempts
3-PT FG PCT (min 2 made) 1.000 (3-3) O'Neill, Jennifer vs Tenn. St. (03/20/15)
1.000 (2-2) Goodin-Rogers, Kyvin vs Northern Kentucky (12/3/14)
FT Made
FT Attempted
FT PCT (min 7 made)1.000 (8-8) Goss, Bria vs #11/13 Mississippi St. (03/06/15)

Steals
Minutes
Kentucky Game Lows
Points
FG Made
19 #2/2 SOUTH CAROLINA (03/01/15)
FG Attempts
FG PCT303 (20-66) OLE MISS (01/04/15)
3-PT FG Made
3-PT FG Attempts
3-PT FG PCT
FT Made
FT Attempts
FT PCT
Rebounds
Assists
5 at ARKANSAS (02/26/15)
Steals
Blocked Shots
1 vs #5/5 Tennessee (03/07/15)
Turnovers
Fouls
Opponent Team Lows
Points
FG Made 18 at Mizzou (01/25/15)
FG Attempts
FG PCT
3-PT FG Made
0 #15/15 TEXAS A&M (02/19/15)
3-PT FG Attempts
3-PT FG PCT000 (0-0) #15/15 TEXAS A&M (02/19/15)
FT Made
FT Attempts 6 at ARKANSAS (02/26/15)
FT PCT
Rebounds
Assists
Steals
Blocked Shots
Turnovers
Fouls
(02/15/15)





SEC FINAL 2014-15 STANDINGS

	SEC	Pct.	Home	Away	All	Pct.	Home	Away	Neutral	Last 5	Streak
South Carolina^#	15-1	.937	8-0	7-1	34-3	.918	16-0	9-2	9-1	4-1	L1
Tennessee^	15-1	.937	8-0	7-1	30-6	.833	18-0	9-4	2-2	3-2	L1
Mississippi State	11-5	.687	7-1	4-4	27-7	.794	17-1	7-5	3-1	3-2	L1
LSU	10-6	.625	7-1	3-5	17-14	.548	11-4	4-8	2-2	2-3	L2
Texas A&M	10-6	.625	7-1	3-5	23-10	.696	14-1	6-6	3-3	1-4	L2
Kentucky	10-6	.625	6-2	4-4	24-10	.705	14-3	6-5	4-2	4-1	L1
Missouri	7-9	.437	4-4	3-5	19-14	.575	12-4	6-7	1-3	4-1	L1
Ole Miss	7-9	.437	5-3	2-6	19-14	.575	15-5	3-8	1-1	3-2	L1
Arkansas	6-10	.375	4-4	2-6	18-14	.562	8-6	5-7	5-1	2-3	L1
Georgia	6-10	.375	4-4	2-6	19-12	.612	12-4	6-7	1-1	2-3	L1
Vanderbilt	5-11	.312	3-5	2-6	15-16	.483	9-6	4-7	2-3	1-4	L1
Florida	5-11	.312	1-6	4-5	13-17	.433	8-9	5-7	0-1	1-4	L2
Auburn	3-13	.187	1-7	2-6	13-18	.419	8-7	3-9	2-2	4-1	L1
Alabama	2-14	.125	2-6	0-8	13-19	.406	10-9	1-8	2-2	0-5	L6

^{^ -} SEC Co-Champion, # - SEC Tournament Champion

COACHES POSTSEASON AWARDS

First Team All-SEC

Makayla Epps, Kentucky; Danielle Ballard, LSU; Tia Faleru, Ole Miss; Tiffany Mitchell, South Carolina; Aleighsa Welch, South Carolina; A'ja Wilson, South Carolina; Cierra Burdick, Tennessee; Isabelle Harrison, Tennessee; Courtney Walker, Texas A&M

Second Team All-SEC

Jessica Jackson, Arkansas; Jennifer O'Neill, Kentucky; Jordan Frericks, Missouri; Martha Alwal, Mississippi State; Victoria Vivians, Mississippi State; Alaina Coates, South Carolina; Jordan Jones, Texas A&M; Courtney Williams, Texas A&M

SEC All-Freshman

Haley Lorenzen, Florida; Mackenzie Engram, Georgia; Alexis Jennings, Kentucky; A'Queen Hayes, Ole Miss; Victoria Vivians, Mississippi State; Morgan Williams, Mississippi State; A'ja Wilson, South Carolinal; Rebekah Dahlman, Vanderbilt

All-Defensive Team

Linnae Harper, Kentucky; Danielle Ballard, LSU; Martha Alwal, Mississippi State; Alaina Coates, South Carolina; Jordan Jones, Texas A&M

Coach of the Year

Vic Schaefer, Mississippi State Dawn Staley, South Carolina

Player of the Year

Tiffany Mitchell, South Carolina

Freshman of the Year

A'ja Wilson, South Carolina

Defensive Player of the Year

Jordan Jones, Texas A&M

6th Woman of the Year

Jennifer O'Neill, Kentucky

Scholar-Athlete of the Year

Aleighsa Welch, South Carolina

2015 Tournament Results

March 4-8

Little Rock, Ark. - Verizon Arena

FIRST ROUND

Wednesday, March 4

Game 1 - #12 Florida vs. #13 Auburn AU 71-49 Game 2 - #11 Vandy vs. #14 Alabama VU 66-56

SECOND ROUND

Thursday, March 5

Game 3 - #8 Ole Miss vs. #9 Arkansas AR 72-61 Game 4 - #5 Texas A&M vs. Auburn AM 57-47 Game 5 - #10 Georgia vs. #7 Missouri UG 75-64 Game 6 - #6 Kentucky vs. Vanderbilt UK 67-61

THIRD ROUND

Friday, March 6

Game 7 - #1 South Carolina vs. Arkansas SC 58-36 Game 8 - #4 LSU vs. Texas A&M LS 71-65 Game 9 - #2 Tennessee vs. Georgia UT 75-41 Game 10 - #3 Mississippi St. vs. Kentucky UK 76-67

SEMINFINALS

Saturday, March 7

Game 11 - South Carolina vs. LSU (ESPNU) SC 74-54
Game 12 - Tennessee vs. Kentucky (ESPNU) UT 75-64

FINAL

Sunday, March 8

Game 13 - South Carolina vs. Tennessee (ESPN) SC 62-46

2014 Tournament Team

Makayla Epps, Kentucky

Cierra Burdick, Tennessee Jordan Reynolds, Tennessee Aleighsa Welch, South Carolina (MVP) Alaina Coates, South Carolina

2014-15 SEC Community Service Team

Nikki Hegstetter, Alabama; Joey Bailey, Arkansas; Tra'Cee Tanner, Auburn; Brooke Copeland, Florida; Erika Ford, Georgia; **Bria Goss, Kentucky**; Ann Jones, LSU; Gracie Frizzell, Ole Miss; Savannah Carter, Mississippi State; Morgan Eye, Missouri; Elem Ibiam, South Carolina; Cierra Burdick, Tennessee; Tori Scott, Texas A&M; Kendall Shaw, Vanderbilt

AP POSTSEASON AWARDS

First Team All-SEC

Makayla Epps, Kentucky

Tia Faleru, Ole Miss Tiff any Mitchell, South Carolina A'ja Wilson, South Carolina Courtney Walker, Texas A&M

Second Team All-SEC

Jessica Jackson, Arkansas Danielle Ballard, LSU Victoria Vivians, Mississippi State Cierra Burdick, Tennessee Isabelle Harrison, Tennessee Alaina Coates, South Carolina Aleighsa Welch, South Carolina

Honorable Mention

Jennifer O'Neill, Kentucky

Jordan Frericks, Missouri Courtney Williams, Texas A&M

SEC Coach of the Year

Vic Schaefer, Mississippi State

SEC Player of the Year

Tiff any Mitchell, South Carolina

SEC Freshman of the Year

A'ja Wilson, South Carolina



As we roll to that **goal**, Varsity,

1

#11/10 KENTUCKY 111, APPALACHIAN STATE 74

NOV. 14, 2014 • LEXINGTON, KY. (MEMORIAL COLISEUM)

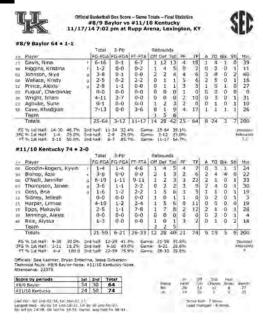
Ap	palachian State 74 • 0-1	Total	3-Ptr		mak	юште								
	******			les int				DE.	TP		_		-	100
o.	Player		FGIFGA		CHI	Def 1		_			TD D		511	
21		0-1	2-4	0-0	2	5	0 7	2	0	0	4	0	0	13
24	Sydner, Maryah			7-8		3			33	0		1	1	35
91.	Marshall, Mia		0.0	2-5	2		6	5	.2	0	2	0	1	28
20	Mallow, Katie		0-0	6-7	0	3	3	2	13	0	3	0	7	17
30	Story, Madi Wood, Farrahn	0-0	0-0	0-0	0	2	2	6	0	Ö	2	0	1	11
OT.	Certer, Brie	0-3	0-0	3-4	1	2	3	2	3	0	6	0	1	27
D.Z.		1-6	0-0	2-2	1	3	3	4	- 3		6	0	0	28
	Huffman, Bria Janes, Jo	3.5	0.0	3.3	0	0	0	7	9	1	2	0	X	20
241	Smith, Peggy	0.0	0.0	0-0	0	0	0	0	. 0	0	0	ö	Ď.	20
11. 55	Hinnant, Vernassa	0.0	0.0	1-7	0	ő	0	n	-1	0	4	0	0	3
29	Doub, Ketelyn	1-2	0-0	2-2	1	0	1	0	4	0	1	0	0	1
29	Bassett-Smith, A.	1-4	0-0	0-0	0	0	0	3	3	0	n	Ď	0	F
30	Team	7.0	2.7	2.0	2	1	3	4	*	14	160	4		
-	Totals-	22-60	3-11	27:35	11		32	25	74	5	21	1	7	200
	T % 14 Half: 10-13 76-2% 15 11/10 Kentucky 111 * 1-		7-31 77.1 3-PU	19 02	Ret	iound		100						
#1	11/10 Kentucky 111 = 1-	Total	3-PU FG FGA			ound Def	to:	PF.	TP			BIIk	50	Re
	11/10 Kentucky 111 ■ 1- Pleyer Goodin-Rogers, kyvin	Total	3-PU FG FGA 2-4	FT-FTA	Ret O#	Def 1	For 6	pr 4	11	1	0	4	0	17
# 1	Never Goodin-Rogers, kywn Bishop, Azia	Total FG FG 2-5 6-10	3-PU FG FGA 2-4 0-1	FT-FTA 5-6 2-4	Ret Off	Def 1	n 6 9	PF 4 5	11	0	0 2	4 2	0	17
#1 05 50	Player Goddin-Ragers, Kywn Bishop, Azia O'Neill, Jeoniter	Total FG FG 2-5 6-10 6-12	3-PU FG FGA 2-4 0-1 3-5	5-6 2-4 5-11	2 Ret	Def 1	n 69 B	F 453	11 14 20	5	0 2 2	2 0	1 4	17
# 1 05 50 00	Player Goodin-Rogers, Kywn Bishop, Azia O'Neill, Jeonster Thompson, Janee	Total FG FG 2-5 6-10 6-12 4-5	3-PU FG FGA 2-4 0-1 3-5 1-2	5-6 2-4 5-11 1-2	Ret 0# 1 5 2	Def 5	5 6985	# 4531	11 14 20 10	1054	0224	4 2 0 0	DANN	15 31 25
# 1 05 50 00 11 11	Player Godin-Rogers, Kyvin Bishop, Azia C'Neill, Jeonster Thompson, Janée Goss, Bha	Total FG FG 2-5 6-10 6-12 4-5 2-5	3-PU FG FGA 2-4 0-1 3-5 1-2 0-1	5-6 2-4 5-11 1-2 2-2	8 mm 1 5 2 1 1 1	Def 1	5 6 9 B 5 2	F 45313	11 14 20 10 6	10545	ON THE	42000	DANNIN	15 25 25
#1 05 50 00 11 12	1/10 Kentucky 111 • 1- Pieyer Goodin-Rogers, Kywn Bishop, Azia O'Neili, Jeoniter Thompson, Janée Goss, Bha Sidney, Jelliedir	Total FG FG 2-5 6-10 6-12 4-5 2-5 1-3	3-PU FG FGA 0-1 3-5 1-2 0-1 0-0	5-6 2-4 5-11 1-2 2-2 0-0	840 0# 1 5 2 1	Def :	5 6 9 8 5 2 0	F 453133	11 14 20 10 6	105451	022431	420010	044990	15 31 25 21
#1 0y 50 00 11 12 15	1/10 Kentucky 111 * 1- Payer Cocdin-Rogers, Kyv-n Bsilrop, Azia C'Neill, Jeonder Thompson, James Goss, Pina Sidney, Jelliedi Harper, Unnee	Total FG FG 2-5 6-10 6-12 4-5 2-5 1-3 8-16	3-PU FG FGA 0-1 3-5 1-2 0-1 0-0 1-3	5-6 2-4 5-11 1-2 2-2 0-0 0-0	840 0# 1 5 2 1 1 0 2	5 4 6 4 1	500 6985207	# 4531330	11 14 20 10 6 2	1054514	ON THE RES	4200000	0 1 4 3 3 0 1	17 19 21 21 21
#1 05 50 06 11 12 15 24	11/10 Kentucky 111 * 1- Payer Goodin-Rogers, kywn Bishop, Azia O'Neill, Jeoniter Thempsor, Janee Goss, Bha Sidney, Jelliseli Hárpes, Unnee Coe, Jaycee	Total FG FG 2-5 6-10 6-12 4-5 2-5 1-3 8-16 0-0	3-PU FG FGA 2-4 0-1 3-5 1-2 0-1 0-0 1-3 0-0	5-6 2-4 5-11 1-2 2-2 0-0 0-0 0-0	Ret 0# 1 5 2 1 0 2 0	5 4 6 4 1 0 5	B 5 2 0 7 0	F 45313700	11 14 20 10 6 2 17 0	10545140	ONNERMEND	42000000	01433010	17 19 31 25 21 4 21
#1 05 50 06 11 12 15 24 25	1/10 Kentucky 131 × 1- Payer Goodin-Rogers, Kywn Bishop, Azia O'Nell, Jeonster Thompson, Jamee Goss, Bria Sidney, Jelliedi Harpes, Unnee Coe, Jaycee Epps, Makayia	Total FG FG 2-5 6-10 6-12 4-5 2-5 1-3 8-16 0-0 6-11	3-PU FG FGA 2-4 0-1 3-5 1-2 0-1 0-0 1-3 0-0 2-6	5-6 2-4 5-11 1-2 2-2 0-0 0-0 2-3	8et 0# 1 5 2 1 1 0 2 0 3	5 4 6 4 1 0 5	n fot 698520704	# 45 m 1 m m 0 m	11 14 20 10 6 2 17 0 16		022484208	420000000	0 1 4 3 3 0 1 0 3	17 19 31 29 21 4 21
#1 on on on on on on on on on on on on on	11/10 Kentucky 131 * 1- Player Godin-Rogers, kywn Bishop, Azia O'Neili, Jeonster Thempson, Janee Goss, Bha Sidney, Jelibadi Harper, Unnee Coe, Jayee Epos, Makayla Jennings, Aldyls	Total F6 F6 2-5 6-10 6-12 1 4-5 2-5 1-3 8-16 0-0 6-11 2-3	3-PU 56-FGA 2-4 0-1 3-5 1-2 0-1 0-0 1-3 0-0 2-6 0-0	5-6 2-4 5-11 1-2 2-2 0-0 0-0 2-3 6-8	8et 0# 1 5 2 1 1 0 2 0 3	5 4 6 4 1 0 5 0 1 3	B 6985207044	F 4591330094	11 14 20 10 6 2 17 0 16 10		02248842088	4400000000	0 1 4 3 3 0 1 0 3 1	17 19 31 25 21 4 21 24 14
# 1 00 00 00 11 12 24 25 26	1/10 Kentucky 111 × 1- Payer Goodin-Rogers, kywn Boshop, Azia O'Neili, Jeonider Thempson, Jenee Goos, Jene Harper, Lunnee Coe, Javeee Epps, Makavia Jennings, Alckis Rice, Allysia	Total FG FG 2-5 6-10 6-12 4-5 2-5 1-3 8-16 0-0 6-11	3-PU FG FGA 2-4 0-1 3-5 1-2 0-1 0-0 1-3 0-0 2-6	5-6 2-4 5-11 1-2 2-2 0-0 0-0 2-3	RH 15 2 1 1 0 2 0 3 1 2	5 4 6 4 1 0 5 0 1	n 69852070443	# 45 m 1 m m 0 m	11 14 20 10 6 2 17 0 16		022484208	420000000	0 1 4 3 3 0 1 0 3	17 19 31 29 21 4 21 14 24 14 21
# 1 00 00 00 11 12 24 25 26	Payer Godin-Rogers, kyvin Bishop, Azia O'Neili, Jeonster Thompson, James Goss, Bha Sidney, Jelibah Harper, Unnee Coe, Jayee Epos, Makayla Jennings, Alduls Rice, Alysia Tealm	Total FG FG FG FG FG FG FG FG FG FG FG FG FG FG FG FG FG FG FG FG FG FG FG FG	3-PU A FG FGA 2-4 0-1 3-5 1-2 0-0 1-3 0-0 2-6 0-0 0-0	5-6 2-4 5-11 1-2 2-2 0-0 0-0 0-0 2-3 6-8 1-2	8 mm 1 5 2 1 1 0 2 0 3 1 2 1	Def : 5 4 6 4 1 0 5 0 1 3 1 1	B 5 2 0 7 0 4 4 3 2	# 45313300343	11 14 20 10 6 2 17 0 16 10 5		02248420884	4000000000	01433010310	17 19 31 25 21 4 21 24 14 21
# 1 00 90 00 11 12 15 24 25 70 45	1/10 Kentucky 111 * 1 Fisyler Goodin-Rogers, Kywn Bistlop, Ada GNedi, Jennier GNedi, Jennier GNes, Bria Sidney, Jellioch Harpes, Linnee Coe, Javee Epps, Makswis Jennings, Alchis Roce, Jalysa Tealm Tealm	Tatal FG FG 2-5 6-10 6-12 1-3 8-16 0-0 6-11 2-5 39-75	3-PU A FG FGA 2-4 0-1 3-5 1-2 0-1 0-0 1-3 0-0 2-6 0-0 0-0 1-9-22	5-6 2-4 5-11 1-2 2-2 0-0 0-0 2-3 6-8 1-2	8et 0# 1 5 2 1 1 0 2 0 3 1 2 1 1 9	Def: 5 4 6 4 1 0 5 0 1 3 1 1 31 31	50 69 8 5 2 0 7 0 4 4 3 2 50	F 4 5 3 1 0 0 3 4 3 29	11 14 20 10 6 2 17 0 16 10		02248420884	4000000000	0 1 3 3 0 1 0 3 1 0	17 19 31 25 21 4 21 24 14 21
# 1 00 00 00 00 00 11 12 15 24 00 00 00 00 00 00 00 00 00 00 00 00 00	Insyle Godilin-Rogers, Kynon Godilin-Rogers, Kynon Godilin-Rogers, Kynon Godilin-Rogers, Kynon Godilin-Rogers, Alexa Godilin-Rogers, Alexa Godilin-Rogers, James Gods, Bina Sidney, Jellieddi Harpes, Linnee Cod, Javetee Godilin-Rogers, Melais Rice, Alexa Rice, Alexa Totals Totals Totals 10 to Helf: 18-16 52.5m 2n 10 to Helf: 18-16 52.5m 2n	Total FG-FG 2-5 6-10 6-12 1-3 8-16 0-0 6-11 2-3 2-5 39-75	3-PU 5-FG FGA 2-4 0-1 3-5 1-2 0-0 1-3 0-0 2-6 0-0 0-0	5-6 2-4 5-11 1-2 2-2 0-0 0-0 0-0 2-3 6-8 1-2 24-38	Ret 0# 1 5 2 1 1 1 0 2 0 3 1 2 1 1 1 9	Def 5 4 6 4 1 0 5 5 0 1 3 1 1 1 31 31 31	50 69 8 5 2 0 7 0 4 4 3 Z	FF 45313300343	11 14 20 10 6 2 17 0 16 10 5		02248420884	4000000000	0 1 3 3 0 1 0 3 1 0	17 19 31 25 21 4 21 34 14 21
# 1 05 50 00 11 12 15 24 35 35 36 37	Insyle Godilin-Rogers, Kynon Godilin-Rogers, Kynon Godilin-Rogers, Kynon Godilin-Rogers, Kynon Godilin-Rogers, Alexa Godilin-Rogers, Alexa Godilin-Rogers, James Gods, Bina Sidney, Jellieddi Harpes, Linnee Cod, Javetee Godilin-Rogers, Melais Rice, Alexa Rice, Alexa Totals Totals Totals 10 to Helf: 18-16 52.5m 2n 10 to Helf: 18-16 52.5m 2n	Total FG	3-PU 5-FG-FGA 2-4 0-1 3-5 1-2 0-0 1-3 0-0 2-6 0-0 0-0	5-6 2-4 5-11 1-2 2-2 0-0 0-0 0-0 2-3 6-8 1-2	Ret 0# 1 5 2 1 1 1 0 2 0 3 1 2 1 1 1 9	Def 5 4 6 4 1 0 5 0 1 3 1 1 1 31 31 31 31 31 31 31 31 31 31	50 69 8 5 2 0 7 0 4 4 3 2 50 50 50 50 50 50 50 50 50 50 50 50 50	FF 45313300343	11 14 20 10 6 2 17 0 16 10 5		02248420884	4000000000	0 1 3 3 3 0 1 0 0 16	17 19 31 25 21 4 21 34 14 21
# 1 05 00 00 11 12 15 24 25 26 27 45 27 16 27	Trester Godffin-Fogers, Kynon Godffin-Fogers, Kynon Godffin-Fogers, Kynon Godffin-Fogers, Kynon Godffin-Godffin- Godffin-Fogers, Chronie Cost, Briss Sidney, Jellieddi Harpes, Linnee Cost, Javetee Harpes, Linnee Totals Harpes Totals Harpes Harp	Total FG FG FG FG FG FG FG FG FG FG FG FG FG FG FG FG FG FG FG FG FG FG FG FG FG	3-PU 4-FG-FGA 2-4 0-1 3-5 1-2 0-1 0-0 2-6 0-0 0-0 9-22 0-3 9-22 0-3 9-24 0-1 9-25 0-1 9-25 0-25 0-25 0-25 0-25 0-25 0-25 0-25 0-25 0-25 0-25 0-25 0-25 0-25	5-6 2-4 5-11 1-2 2-2 0-0 0-0 0-0 2-3 6-8 1-2	Ret 0# 1 5 2 1 1 0 2 0 3 1 2 1 1 1 1 9	Def 5 4 6 4 1 0 5 0 1 3 1 1 1 31 31 31 31 31 31 31 31 31 31	50 69 8 5 2 0 7 0 4 4 3 2 50 50 50 50 50 50 50 50 50 50 50 50 50	FF 45313300343	11 14 20 10 6 2 17 0 16 10 5		02248420884	4000000000	0 1 3 3 3 0 1 0 0 16	17 19 31 25 21 4 21 14 21 200
#1 100 000 000 000 000 000 000 000 000 0	1/10 Kentucky 111 = 1- Player Goodin-Rogers, Kywn Bastlop, Azia O'Neoli, Jeonifer Thompson, Janee GoSs, Bria Stilley, Jane	Total FG FG 2-5 6-10 6-12 4-5 1-3 8-16 0-0 6-11 2-3 2-5 39-75 mill: 1-3	3-PU 4 FG FGA 2-4 0-1 3-5 1-2 0-0 1-3 0-0 2-6 0-0 0-0 0-0 0-0 0-0 0-0 0-0 0	5-6 2-4 5-11 1-2 2-2 0-0 0-0 2-3 6-8 1-2 24-38	8 etc. 0# 1 5 5 2 1 1 0 0 2 0 3 1 2 2 1 1 1 9 1 1 1 1 1 1 1 1 1 1 1 1 1	Def 5 4 6 4 1 0 5 0 1 3 1 1 1 31 31 31 31 31 31 31 31 31 31	50 69 8 5 2 0 7 0 4 4 3 2 50 50 50 50 50 50 50 50 50 50 50 50 50	FF 45313300343	11 14 20 10 6 2 17 0 16 10 5		02248420884	4000000000	0 1 3 3 3 0 1 0 0 16	17 19 31 25 21 4 21 14 21 200
# 1 00 00 00 00 00 00 00 00 00 00 00 00 0	A / 10 Kentucky 111 = 1 Proyer Goodin-Rogers, Kywn Goodin-Rogers, Kywn Goodin-Rogers, Kywn Goodin-Rogers, Kywn Goodin-Rogers, Leike Thempson, Jamee Goos, Bina Sidney, Jelledel Harpes, Linnee Coe, Jaycee Epps, Mickel April 18, 18, 18, 18, 18, 18, 18, 18, 18, 18,	Total FG FG 2-5 6-102 16-122 17-4-5 1-3 8-16 0-0 6-11 2-3 2-5 39-75	3-PU 4 FG FGA 2-4 0-1 3-5 1-2 0-0 1-3 0-0 2-6 0-0 0-0 0-0 0-0 0-0 0-0 0-0 0	5-6 2-4 5-11 1-2 2-2 0-0 0-0 2-3 6-8 1-2 24-38	8 etc. 0# 1 5 5 2 1 1 0 0 2 0 3 1 2 2 1 1 1 9 1 1 1 1 1 1 1 1 1 1 1 1 1	Def 5 4 6 4 1 0 5 0 1 3 1 1 1 31 31 31 31 31 31 31 31 31 31	50 69 8 5 2 0 7 0 4 4 3 2 50 50 50 50 50 50 50 50 50 50 50 50 50	FF 45313300343	11 14 20 10 6 2 17 0 16 10 5	10545240310	02248420884	42000000007	0 1 3 3 3 0 1 0 3 1 0 16	17 19 31 25 21 4 21 14 21 200

Notables: UK won its sixth straight season opener and sixth straight home opener ... Goodin-Rogers earned her first collegiate start after missing last season with a blood clot in her lung ... Bishop's first start since Feb. 2, 2014 ... UK scored the first 10 points, going the first 2:11 of the game before allowing a point ... O'Neill scored 14 of her team-high 20 points in the second half ... Epps tied her career high with 16 points.

2

#11/10 KENTUCKY 74, #8/9 BAYLOR 64

NOV. 17, 2014 • LEXINGTON, KY. (RUPP ARENA)



Notables: UK improved to 23-13 in Rupp Arena ... Cats clawed back from a 14-point second-half deficit to tie the 10th-largest comeback in school history and second-largest in the Mitchell era ... O'Neill scored 18 of her team-high 22 points in the second half ... O'Neill went 0-of-10 from the 3-point line before hitting her first trey with 1:04 left in the game ... Epps and O'Neill scored 13 of Cats' final 14 points.

3

#13/9 KENTUCKY 91, MOREAHEAD STATE 62

NOV. 19, 2014 • LEXINGTON, KY. (MEMORIAL COLISEUM)

Ma	rehead State 62 • 2-1													
mo	remeau State 02 - 2-1	Total	3-Ptr		DAR	counc	Sc.							
	Player		FG FGA	ET.ETA		Def 1		pe:	TP	2	TO	711	58	100
14	STEELE, Shay	2-8	D-0	2-2	2	1	3	5	6	0	3	2	0	16
40	ARLEDGE, Mackenzie	0-2	0.0	0.0	1	4	5	2	0	Ö	â	1	6	20
04	JUNES, Almesha	3-10	0.4	1.5	n	3	3	2	7	B	6	o	1	38
25		7-14	3-5	2.2	.0	4	4	4	19	ű.	10	1	0	32
na.	WELLS, Adilyah	110000	1-1	0-0	i	5	6	4	9	ò	2	0	A	25
773	RVANS, Casey	5-9	0-1	1-2	2	3	5	2	11	o	0	5	0	31
D.	BROOKS, Jallyn	0-0	0.0	0.0	D	0	0	0	0	0	a.	D	0	04
20	TODO, Brooke	0-2	D-0	0-0	D.	0	0	0	ő	· o	ñ	0	1	13
	GREENWELL, Natalie	5-5	0.0	0-0	0	14	4	ä	10	1	ž.	1	0	21
-	Team	100	4.6	10.10	3	5	3	-	-0			*	-	
-	Totals	76-58	4-11	6-11	- 9		35	71	62	10	74	6	3	200
	3/9 Kentucky 91 • 3-0	400	2.40		3.									
	Rayer	Total	3-Ptr	FT-FTA		Def 1		PF	TP		TO I	BIK	5tt	No
01				FT-FTA		Def 1		PF 2	TP 5	A		BIN	1	
00 00	Rayer	2-8 5-9	FG-FGA	0-0 1-2	GM 5	Def 1	9	2	11	00	1	00	2	21
00 00	Rayer Goodin-Rogers, Kyvin	2-8 5-9 5-14	1-3 0-1 1-5	0-0	6 6 2	Def 1	9	1	5 11 14	002	1	000	2	21
01 90 90	Player Goodin-Rogers, Kyvin Bishop, Azia O'Neill, Jennifer Thompson, Jenee	2-8 5-9 6-14 5-12	1-3 0-1 1-5 1-5	0-0 1-2 1-4 4-4	6 5 2 0	Del 1 5 4 0	9 11 6 0	1 2 2	11 14 15	0023	1 4 0	0000	1210	2 2 2
01 30 50 50 50 71	Goodin-Rogers, Kyvin Bishop, Azia O'Nell, Jennifer Thompson, Jenee Goss, Bria	2-8 5-9 6-14 5-12 2-8	1-3 0-1 1-5 1-5 1-3	0-0 1-2 1-4 4-4 2-3	6 5 2 0 2	3 5 4 0 3	9 11 6 0 5	2 1 2 2 1	5 11 14 15 7	BUNDA	1 4 0 2	00000	12102	21 21 22 28
01 10 10 10 11 11	Rayer Goodin-Rogers, Kyvin Bishop, Azia O'Neill, Jennifer Thompson, Jenee Goss, Bria Sidney, Jelleeh	2-8 5-9 6-14 5-12 2-8 2-3	1-3 0-1 1-5 1-5 1-3 0-1	0-0 1-2 1-4 4-4 2-3 1-2	6 2 0 2 3	Def 3 5 4 0 3	9 11 6 0 5 4	2 1 2 2 1 1	11 14 15 7	DONMAN	1 40022	000000	121022	27 27 28 18 11
01 90 90 90 11 12	Rayer Goodin-Rogers, Kyvin Bishop, Azia O'Neill, Jennifer Thompson, Jenee Goss, Bria Sidney, Jelleeh Hyarper, Linnae	2-8 5-9 6-14 5-12 2-8 2-3 6-12	1-3 0-1 1-5 1-5 1-3 0-1 0-1	0-0 1-2 1-4 4-4 2-3 1-2 1-4	6 6 2 0 2 3 5	Def 1 3 5 4 0 3 1	9 11 6 0 5 4 10	2 1 2 2 1 1 3	5 11 14 15 7 13	TENESO	110000	0000000	1210221	27 27 28 18 11 25
01 10 10 10 11 12 13 14	Player Goodin-Rogers, Kyvin Bishop, Azia O'Melli, Jennifer Thompson, Jenee Goss, Bria Sidney, Jelleeh Narper, Linnae Cue, Jaycoe	2-8 5-9 6-14 5-12 2-8 2-3 6-12 1-3	1-3 0-1 1-5 1-5 1-3 0-1 0-1 0-1	0-0 1-2 1-4 4-4 2-3 1-2 1-4 0-0	6 5 2 0 2 3 5 0	Def 1 3 5 4 0 3 1 5	9 11 6 0 5 4 10	21721150	5 11 14 15 7 5 13 3	DELLERNOO	STADENTO	00000000	12102210	21 21 21 21 21 21 21 21 21 21 21 21 21 2
01 01 01 01 01 11 12 14 28 21	Player Goodin-Rogers, Kyvin Bishop, Azia O'Nelli, Jennifer Thompson, Jenee Goss, Bria Sidney, Jelleah Harpet, Linnae Coe, Jaycee Epps, Makayla	2-8 5-9 6-14 5-12 2-8 2-3 6-12 1-3 4-9	1-3 0-1 1-5 1-5 1-3 0-1 0-1 1-3 1-3	0-0 1-2 1-4 4-4 2-3 1-2 1-4 0-0	Off 5 2 0 2 3 5 0 1	Def 1 5 0 3 1 5 0 3	9 11 6 0 5 4 10 0 4	2 1 2 2 1 1 3 0 0	5 11 14 15 7 5 13 3 9	BULLBUNGO	NONNEGA	000000000	121022100	27 28 18 11 25 21 21 21
200 200 200 200 200 200 200 200 200 200	Player Goodin-Rogers, Kyvin r Bishop, Azia O'Nelli, Jennifer Thombson, Jenee Goss, Bria Sidney, Jenleah Narper, Linnae Coe, Jaycee Epps, Mskayka Jennings, Alexis	2-8 5-9 6-14 5-12 2-8 2-3 6-12 1-3 4-9 3-9	1-3 0-1 1-5 1-5 1-3 0-1 0-1 1-3 1-3 0-1	0-0 1-2 1-4 4-4 2-3 1-2 1-4 0-0 0-0	6 2 0 2 3 5 0 1 1	Def 1 5 0 3 1 5 0 3 0	9 11 6 0 5 4 10 0 4	2172113000	5 11 14 15 7 5 13 13 9 6	DENHALIDED	ONDEREDE	0000000000	1 2 1 0 2 2 1 0 0 0	27 28 18 11 25 25 12 25 25 25 25 25 25 25 25 25 25 25 25 25
200 200 200 200 200 200 200 200 200 200	Risyer Goodin-Rogers, Kyvin Bishop, Abid O'Nell, Jennifer Thombson, Jenee Goos, Bria Sidney, Jelieah Sidney, Jelieah Jennings, Alexis Epps, Makayla Jennings, Alexis Rice, Myssa	2-8 5-9 6-14 5-12 2-8 2-3 6-12 1-3 4-9	1-3 0-1 1-5 1-5 1-3 0-1 0-1 1-3 1-3	0-0 1-2 1-4 4-4 2-3 1-2 1-4 0-0	S 6 2 0 2 3 5 0 1 1 2	Def 1 5 0 3 1 5 0 0 0	9 11 6 0 5 4 10 0 4 12	2 1 2 2 1 1 3 0 0	5 11 14 15 7 5 13 3 9	BULLBUNGO	NONNEGA	000000000	121022100	27 28 18 11 25 25 12 25 25 25 25 25 25 25 25 25 25 25 25 25
01 90 90 10 11 11 11 20 21 35	Payer Goodin-Rogers, kyvin Bishop, Azia O'Neill, Jennifer Thompson, senee Goss, Bria Sidney, Jeliseah Harper, Linnae Cue, Jayoee Epps, Makayia Jennings, Alexis Rice, Alyssa Team	FG-FG- 2-8 5-9 6-14 5-12 2-8 2-3 6-12 1-3 4-9 3-9 1-2	1-3 0-1 1-5 1-5 1-3 0-1 0-1 1-3 1-3 0-1 0-0	0-0 1-2 1-4 4-4 2-3 1-2 1-4 0-0 0-0 1-2	S 6 2 0 2 3 5 0 1 1 2 2	3 5 4 0 3 1 5 0 3 1 5 0 1	9 11 6 0 5 4 10 0 4 10 0 4 12 3	2 1 2 1 1 3 0 0 0 3	5 11 14 15 7 5 13 3 9 6 3	- DENHARMOR	HONDENDAD	0000000000	1 2 1 0 2 2 1 0 0 0 1	21 21 21 21 21 21 21 21 21 21 21 21 21 2
910 900 100 111 12 13 14 20 21 35 40	Pityer Goodin-Rogers, kyvin Bishop, Azia O'Neill, Jennifer Thompson, Jenice Goss, Bria Sidney, Jelickeh Harper, Linnae Cop, Jaycoe Epps, Moknyla Jennings, Alexis Roge, Alvisa Team Totals	FG-FG 2-8 5-9 6-14 5-12 2-8 2-3 6-12 1-3 4-9 3-9 1-2	1-3 0-1 1-5 1-5 1-3 0-1 1-3 1-3 0-1 1-3 0-1 0-0	0-0 1-2 1-4 4-4 2-3 1-2 1-4 0-0 0-0 1-2 11-21	S 6 2 0 2 3 5 0 1 1 2 2 3 0	Def 1 3 5 4 0 3 1 5 0 3 0 3 0 1 25	9 11 6 0 5 4 10 0 4 1 2 3 5 5	2 1 2 2 1 3 0 0 0 3	5 11 14 15 7 5 13 3 9 6 3	DENHALIDED	HONDENDAD	0000000000	1 0 2 2 1 0 0 0 1	200 200 200 200
OS DE	Palyer Goodin-Rogers, Kywin Goodin-Rogers, Kywin Sishop, Azid O'Neill, Jennifer O'Neill, Jennifer O'Neill, Jennifer O'Neill, Jennifer Sidney, Jenee Sidney, Jenee Sidney, Jenee Sidney, Jenee Sidney, Jenee Jennifer Jennif	FG-FG- 2-8 5-9 5-14 5-12 2-8 2-3 6-12 1-3 4-9 1-2 37-89 6-all 2 6-half 2 6-half 2 6-half 2	1-3 0-1 1-5 1-5 1-3 0-1 1-5 1-3 0-1 1-3 0-1 0-0 0-2 0-2 0-2 0-2 0-2 0-2 0-2 0-2 0-2	0-0 1-2 1-4 4-4 2-3 1-2 1-4 0-0 0-0 0-0 1-2 11-21	S# 5 2 0 2 3 5 0 1 1 2 2 3 0	Def 1 3 5 4 0 3 1 5 0 3 0 0 1 25	9 11 6 0 5 4 10 0 4 11 2 3 5 4 10 4 10 4 10 4 10 4 10 4 10 4 10 10 10 10 10 10 10 10 10 10 10 10 10	2 1 2 2 1 1 3 0 0 0 3 15	5 11 14 15 7 5 13 3 9 6 3	- DENHARMOR	HONDENDAD	0000000000	1 2 1 0 2 2 1 0 0 0 1	200 200 200 200
PG 3FG 3FG FT Office Texture	Palyer Goodin-Rogers, Kyvin Goodin-Rogers, Goodin-Rogers, Goodin-Rogers, Goodin-Rogers, Goodin-Rogers, Science, State-Vin-Rogers, Science, State-Vin-Rogers, Science, Scien	FG-FG- 2-8 5-9 6-14 5-12 2-8 2-3 6-12 1-3 4-9 3-9 1-2 37-89 6-aff 2 2 half: 5-half: 5-half: 5-half: 5-half: 5-half: 5-half: 5-half: 1-	1-3 0-1 1-5 1-5 1-5 1-3 0-1 1-3 1-3 0-1 0-0 6-26 1-44 47.7 1-10 20.0 2-7 28.6	0-0 1-2 1-4 4-4 2-3 1-2 1-4 0-0 0-0 0-0 1-2 11-21	S# 5 2 0 2 3 5 0 1 1 2 2 3 0	Def 1 3 5 4 0 3 1 5 0 3 0 0 1 25	9 11 6 0 5 4 10 0 4 11 2 3 5 4 10 4 10 4 10 4 10 4 10 4 10 4 10 10 10 10 10 10 10 10 10 10 10 10 10	2 1 2 2 1 1 3 0 0 0 3 15	5 11 14 15 7 5 13 3 9 6 3	0 0 2 3 4 1 1 0 4 0 1	HONDENDAD	0000000000	1 2 1 0 0 0 0 1 10	21 21 22 28 18 11 25 16 200
PG 3FG FI Theorem	Palyer Goodin-Rogers, Kywin Goodin-Rogers, Kywin Sishop, Azie O'Neill, Jennifer O'Neill, Jennifer O'Neill, Jennifer Sidney, Jenee Sidney, Jene	FG-FG- 2-8 5-9 6-14 5-12 2-8 2-3 6-12 1-3 4-9 3-9 1-2 37-89 6-all, 2 6-all, 2 6-all, 2 6-all, 2 6-all, 2 6-all, 2 6-all, 2 7-89 6-all, 2 7-80 6-all, 2 7-80 7-80 8-all, 2 7-80 8-all, 2 8-all, 2 8-	1-3 0-1 1-5 1-5 1-3 0-1 1-5 1-3 0-1 1-3 0-1 0-0 0-2 0-2 0-2 0-2 0-2 0-2 0-2 0-2 0-2	0-0 1-2 1-4 4-4 2-3 1-2 1-4 0-0 0-0 0-0 1-2 11-21	S# 5 2 0 2 3 5 0 1 1 2 2 3 0	Def 1 3 5 4 0 3 1 5 0 3 0 0 1 25	9 11 6 0 5 4 10 0 4 11 2 3 5 6 6 7 7 7 7 7 7 7 7 7 7 7 7 7 7 7 7 7	2 1 2 2 1 1 3 0 0 0 3 1 1 5 1 1 1 1 1 1 1 1 1 1 1 1 1 1 1 1	5 11 14 15 7 5 13 3 9 6 3	0 0 2 3 4 1 1 0 2 0 1	1 1 0 2 2 1 0 2 0 1	00001100001	1 2 1 0 0 0 1 1 10	200 200 200 200

Notables: Cats won its 10th straight game vs. Morehead, including 15th in Memorial Coliseum ... Bishop recorded her fourth career double-double, while Harper charted her first career double-double ... Coe scored her first career points with a 3-pointer.



#13/9 KENTUCKY 71, CENTRAL MICHIGAN 68

NOV. 22, 2014 • MT. PLEASANT, MICH. (MCGUIRK ARENA)



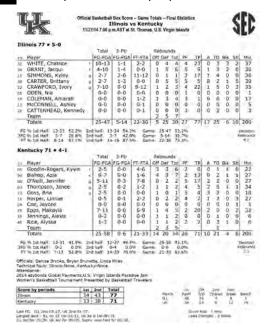
Notables: The Cats led by as many as 20 points in the game ... CMU pulled as close as three points twice, the final time with 40 seconds to go in the game ... CMU outscored UK 40-24 in the second half ... O'Neill hit a career-high tying five 3s ... Marked UK's eight straight road win in the regular season vs. a non-conference foe.



5

ILLINOIS 77, #9/10 KENTUCKY 71

NOV. 27, 2014 • ST. THOMAS, V.I. (UVI SPORTS & FITNESS CENTER)



Notables: UK fell in the opening game of the Paradise Jam, its first loss to an unranked opponent since falling at Florida on Feb. 9, 2014 ... UK's 367-game streak of hitting at least one 3-pointer was snapped ... Epps' 20 points were a career-high ... O'Neill scored 14 of her 17 points in the second half ... It marked UK's fourth straight loss to Illinois in the all-time series.

6

#9/10 KENTUCKY 92, OKLAHOMA 88 OT

NOV. 28, 2014 • ST. THOMAS, V.I. (UVI SPORTS & FITNESS CENTER)

20 Gooden-Rogers, Kryin 7 0-1 0-1 1-2 1 1 2 2 1 0 1 1 2 2 1 0 0 0 0 0 Neell, Jennefer 1 2-10 2-5 6-8 1 1 5 1 2 5 1 2 5 1 2 5 1 2 5 1 1 5 1 2 1 3 1 1 5 1 2 1 3 1 1 5 1 2 2 4 2 4 0 3 1 1 5 1 2 2 4 2 4 0 3 1 1 2 3 1 2 3 1 2 3 1 2 2 4 2 4 2 4 4 2 4 4 2 4 4 2 4 <t< th=""><th>A TO SHE SU 0 0 1 0 0 2 1 1 0 3 0 0 1 3 0 2 2 5 0 4 2 1 3 0 4 2 1 3 0 4 2 1 3 0 4 1 0 7 22 5 11 2507 35.1W p +17 21.1W p</th></t<>	A TO SHE SU 0 0 1 0 0 2 1 1 0 3 0 0 1 3 0 2 2 5 0 4 2 1 3 0 4 2 1 3 0 4 2 1 3 0 4 1 0 7 22 5 11 2507 35.1W p +17 21.1W p
20 Gooden-Rogers, Kryn 1 0-1 0-1 1-2 1 1 2 2 1 2 2 2 3 5 2 5 8 8 5 2 5 8 5	0 0 1 0 0 2 1 1 0 4 0 1 0 3 0 0 1 3 0 2 2 5 0 4 4 2 1 3 0 4 1 0 7 22 5 11 25-07 35.1% pc
20 Bishop, A230 20 Officeli, Jennifer 2-50 0-0 0-1 1 3 4 2 2 4 2 1 2 1 2 1 2 1 2 1 2 1 2 1 2 1	0 2 1 1 0 4 0 1 3 0 0 1 3 0 0 1 3 0 2 2 5 0 4 4 2 1 3 0 4 1 0 0 2 1 0 7 22 5 11 25/37 35.1% 0 4-19 21.1% 0
ow Offweil, Jennifer 1 2 - 2-10 2 - 5 6-8 1 1 2 5 - 10 0 3 1: 5 - 5 0 0 3 1: 1 5 - 5 0 0 3 1: 1: 6 - 7 5 - 10 2 2 4 2 3 2 4 2 3 2 4 2 3 2 4 2 3 3 1 2 3 7 10 3 2 3 2 7 10 3 3 3 7 10 3 3 7 10 3 3 7 10 3 3 7 10 3 3 7 10 3 3 7 10 3 3 7 1 3 3 7 10 3 3 3 7 1 3 3 7 1 3 3 7 3 3 3 <td< td=""><td>0 1 0 1 0 3 0 0 1 3 0 2 1 3 0 2 4 2 1 3 0 4 1 0 0 2 1 0 7 22 5 11 25 07 35 1W 0 4-19 21 1W 0</td></td<>	0 1 0 1 0 3 0 0 1 3 0 2 1 3 0 2 4 2 1 3 0 4 1 0 0 2 1 0 7 22 5 11 25 07 35 1W 0 4-19 21 1W 0
10 Thompsem, Jahnee 3 3-14 1-5 4-5 0 0 0 0 3 11	0 3 0 0 1 3 0 2 2 5 0 4 4 2 1 3 0 4 1 0 0 2 1 0 7 22 5 11 25/37 35.1% 0 4-19 21.1% no
21 Goss, Bria. 1 Horper, Ilminae 1 Horper, Ilminae 22 Epps, Makayla 39 Henrings, Alaxis 40 Horper, Alaxis 50 Henrings, Alaxis 50	1 3 0 2 2 5 0 4 4 2 1 3 0 4 1 0 0 2 1 0 7 22 5 11 29-07 35.1% pr 4-19 21.1% fe
11 Horpor, Limitae 25 Eppis, Marksida 26 Eppis, Marksida 27 Eppis, Marksida 28 Eppis, Marksida 29 Eppis, Marksida 29 Eppis, Marksida 29 Eppis Ep	2 5 0 4 4 2 1 3 0 4 1 0 0 2 1 0 7 22 5 11 25/37 35.1% pr 4-19 21.1% no
28 Epps, Mikayla 9-14 0-1 11-15 3 7 10 3 29 3 Menings, Alaxis 0-2 0-4 3-4 0 1 1 3 3 4 8 ics, Alaxis 0-4 0-0 2-2 1 7 8 5 2 Tell Totals 10-14 10-15 3-5 3 7 10 3 29 3 10 10 10 10 10 10 10 10 10 10 10 10 10	4 2 1 3 0 4 1 0 0 2 1 0 7 22 5 11 25/37 35.1% pt 4-19 21.1% for
10 Mennings, Alexas 10-2 0-2 0-2 1-2 1-3 1 5 5 7 1 Tellin 1 Totals 1 Totals 1 27-27 4-19 34-53 17 29 46 30 92 176 in set half 10-25 34-59 Default 10-25 30.0% OT 59 35.6% Games 27 50.0% Call 10-25 20.0% Ca	0 4 1 0 0 2 1 0 7 22 5 11 25/37 35.1% pt 4-19 21.1% for
ow Rice, Alyosa 0-4 0-0 2-2 1 7 8 5 7 Totals 27-77 4-19 34-53 17 29-46 30 92 Totals feet 10-29 34-59 25-79 20-50 30-50 00-70 9-9 35-69 30-90 Jin San Line 25-20 30-30 30-30 00-70 9-9 35-69 30-30 <t< td=""><td>7 22 5 11 7 22 5 11 25/37 35.1% pr 4-19 21.1% Fe</td></t<>	7 22 5 11 7 22 5 11 25/37 35.1% pr 4-19 21.1% Fe
Totals 750 27-77 4-19 34-53 17 29 46 30 92 76 912 14 17 18 34-53 17 29 46 30 92 76 912 14 17 18 34-53 17 29 46 30 92 76 912 14 17 18 18 18 18 18 18 18 18 18 18 18 18 18	7 22 5 11 29-37 35.1% pr 4-19 21.1% Re
Totals 27-77 4-15 34-53 27 29 46 30 92 10 10 10 10 10 10 10 10 10 10 10 10 10	29-07 35.1% pt 4-19 21.1% Re
FG 9: 14: Haff 10: 29: 34: 5% Dechaff 12: 39: 30: 3% OT: 5: 9: 55: 6% Game: 2 JPG 9: 14: Haff 10: 25: 5% Dechaff 2: 10: 20: 5% OT: 0: 1: 0: 0: Game: - TO 0: 14: Haff 10: 10: 25: 5% Dechaff 19: 24: 75: 8% OT: 0: 3: 6: 37: 5% Game: 3 Oklahoma 88 * 3-2	29-07 35.1% pt 4-19 21.1% Re
37G % 1ct Haff: 2-0 25.0% End Haff: 2-10 20.0% OT: 0-1 0.00% Game: - -T % 1ct Haff: 13-21 81.9% 2nd Haff: 31-24 75.0% OT: 3-6 37.5% Game: 3 Oklahoma 88 * 3-2	4-19 21.1% Re
26 CAMPBELL, Sharane + 7-12 2-2 7-11 1 5 6 1 23	A TO BH SH
	0 3 0 0
	0 4 0 1
	4 7 0 1
	1 2 5 1
	0 0 0 0
	2 0 0 1
	0 0 0 0
	0 4 0 0
	1 1 0 0
so TREECE, McKenna 1-4 0-1 2-3 2 6 8 3 4	0 2 1 0
Team 2 1 1	Y
Totals 32-71 6-17 18-33 14 33 47 40 88 1	12 29 2 7
FG % 19 Half 14-39 35.9% Zird half 15-24 62.5% DT 3-8 37.5% Damer 3	
	33-71 A5 1% D
3FG % 16 Half: 3-7 38.5% Vind half: 3-5 40.0% OT: 1-5 20.0% Game: 1	02-71 A5 1% D 6-17 A5 3% Fe 18-33 54.5%
	13-71 45 15 . 15

Notables: Epps charted a career-high in points and rebounds and recorded her first career double-double ... Harper inked her second double-double of the season ... UK clawed back from an eight-point deficit with just 1:20 to go in the game to force overtime ... Rice grabbed a career-high eight rebounds in the win ... Marked UK's first win over Oklahoma in school history.

7

#9/10 KENTUCKY 61, SOUTH FLORIDA 57

NOV. 29 2014 • ST. THOMAS, V.I. (UVI SPORTS & FITNESS CENTER)

Kentucky 61 = 6-1													
	Total	3-Ptr			own								
re Player		FG-FGA			Def		DE.	TP		70		511	180
on Goodin-Rogers, Kyvin I	0-1	0-0	0-0	0	8	8	4	0	1	4	D	0	21
so Bishop, Azia c	0.2	0-0	1-2	2		10	4	1	ø	D.	2	1	15
on O'Neill, Jennifer s	7-17	0.0	3-3	0	1	1	2	17	2	2	0	0	26
us Thompson, Janee g	4-7	0-0	7-10	0	2	2	3.	15	T	0	0	.0	32
till Goss, Bria u	1-6	0-0	3-4	2	1	5	1	10	1	2	0	0	17
Harper, Linnae Epps, Makayla	3-8	0-0	5-13	1	1	2	3	12	2	4	0	0	29
	0-0	9-0	0.0	2	1	3	1	0	6	1	3	0	49
III Jennings, Alexis III Rice, Alvissa	1-5	0.0	1-2	2	3	3	3	3	ŭ	2	1	0	15
Team	6.5	0.0	1.6	1	4	1	3	-	4	- 6	,	4	23
Totals	19-53	1-2	22-36	13		44	23	61	.7	14	5	-1	200
USF 57 • 5-2	Tital FG-FGA	3-Ptr FG-FGA	FT-FTA		Dul-		PF.	TP	Ý.	TO	RIL	Sti	His
or FERREIRA, Laura +	1-5	1-4	4-7	3	2	5	3	7	6	D	0	1	23
22 JENGINS, Aligna +	2.9	0.0	2.2	1	á	5	4	6	ď	2	T.	B	35
as WEBER, Katelyn 2	0-0	0.0	0-2	0	1	1	4	0	0	0	0	0	11
so WILLIAMS, Courtney s	10-27	0-3	3-4	0	5	5	1	23	2	1	1	2	34
21 STRINGFIELD, Shaleth a	3-4	0-0	1-2	0	3	3	4	7	1	1	0	0	15
		2.5	0-0	1.2	1	2	4	- 8	1	4.	-0	0	20
nz TAYLOR, Tamera	3.7												
MARCOS CANEDO, Laur	0-4	0-t	0-0	1	2	3	2	0	1	1	0	0	
MARCOS CANEDO, Laur CASHIN, Paige	0-4	9-1 0-0	0-0	1 0	O	3	0	0	á	D.	0	0	- 2
MARCOS CANEDO, Laur CASHIN, Paige NAYLOR, Shavontae	0-4 0-0 2-4	9-1 0-0 0-0	0-0 0-0 2-4	1 0 3	3	0	9	6	90	0.0	0	0	18
MARCOS CANEDO, LAUR CASHIN, Paige MAYLOR, Shavontae PLORES, Lava	0-4 0-0 2-4 0-0	9-1 0-0 0-0	0-0 0-0 2-4 0-1	1030	3	3060	9 4 0	6	907	000	000	000	18
MARCOS CANEDO, Laur CASHIN, Paige NAYLOR, Shavontae	0-4 0-0 2-4	9-1 0-0 0-0	0-0 0-0 2-4	1 0 3	0 3 0 3	0	9	6	90	0000	0	0	18
MARCOS CANEDO, Laur 24 CASHIN, Paige 25 NAYLOR, Shavontae 29 FLORES, Lava 21 JESPERSEN, Maria	0-4 0-0 2-4 0-0	9-1 0-0 0-0	0-0 0-0 2-4 0-1	10300	3	3060m	0400	6	907	000	000	000	15
ARCOS CAMEDO, LAUR CASHIN, Paige NAYLOR, Shavoritae FLORES, LIWA JESPERSEN, Mana Team Totals FG % 14 Heft 13-34 33.2% 20	0-4 0-0 2-4 0-0 0-1 21-61 2-aff 8 2-aff 8 2-aff 12 2-aff 13 2-aff 13	9-1 0-0 0-0 0-0 0-0 3-13 27 29:1 -4 25:1	0-0 0-0 2-4 0-1 0-0 12-22	1 0 3 0 0 3 12	0 3 0 3 2 26 1-61 3-13 2-27	38 38 32	0400	0 600	0010	00001	0000	0 0 0 0	18 4 12 200
I MARCOS CANEDO, Luur- CASHIN, Palgic S MAYLOR, Shakiyothace PLORES, Luva J ESPERSEN, Menia Team Totals Team Totals	0-4 0-0 2-4 0-0 0-1 21-61 2-aff. Il 2-aff. Il	9-1 0-0 0-0 0-0 0-0 0-0 3-13 27 29 3-1 3-18 61 3-1 Virgin Isi	0-0 0-0 2-4 0-1 0-0 12-22	1 0 3 0 0 3 12	0 3 0 3 2 26 1-61 3-13 2-27	38 38 32	26	57	0010 6	000017	2	0 0 0 0 0	18 4 12 200
MARCOS CANEDO, Laur- CASHIN, Palige S MAYLOR, Shashing FICIRES, Lawn J SEPPASEN, Mena Team J SEPPASEN J SEPASEN J SEPPASEN J SEPASEN J SEPPASEN	0-4 0-0 2-4 0-0 0-1 21-61 2-aff, ii 2-aff, ii 2-aff, ii 2-aff, ii 2-aff, ii 3-aff, ii	9-1 0-0 0-0 0-0 0-0 3-13 27 29:1 -4 25:1	0-0 0-0 2-4 0-1 0-0 12-22	1 0 3 0 0 3 12 12 12 14 14 14 14 14 14 14 14 14 14 14 14 14	0 3 0 3 2 26 1-61 3-13 2-27	3 0 6 0 3 5 38 34 23 5 5 5 5 6 6 6 6 6 6 6 6 6 6 6 6 6 6 6	26	0 600	0010	00001	2	0 0 0 0	26 2 18 4 12 200 200 200 200 200 200 200 200 200

Notables: UK won the Reef Division of the Paradise Jam ... Epps was named MVP, while O'Neill was named to the All-Tournament team ... UK trailed for the first 32:45 of the game before taking its first lead at 5:36 to go ... Epps had 11 points in the second half.

8

#13/13 KENTUCKY 82, NORTHERN KENTUCKY 64

DEC. 3 2014 • LEXINGTON, KY. (MEMORIAL COLISEUM)



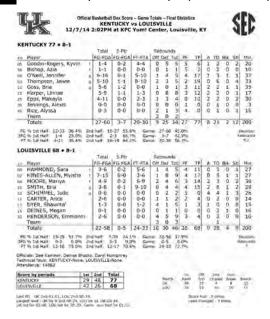
Notables: Goodin-Rogers scored 16 of her career-high 19 points in 10 minutes of play in the first half ... Goss' 16 points were a season high ... Marked UK's 47th regular-season non-conference win in Memorial Coliseum.



9

#13/13 KENTUCKY 77, #7/7 LOUISVILLE 68

DEC.7, 2014 • LOUISVILLE, KY. (KFC YUM! CENTER)



Notables: UK won its fourth straight game over Louisville, including second in the KFC Yum! Center ... UK came back from a 16-point first half deficit to win, tying the largest comeback in the Mitchell era and seventh-largest in school history ... Thompson netted a season-high 19 points and hit a crucial 3-pointer with 3:30 to play, giving UK a lead it would not relinquish ... All five guards netted double figures.

10

#8/8 KENTUCKY 78, MIDDLE TENNESSEE 62

DEC. 12, 2014 • LEXINGTON, KY. (MEMORIAL COLISEUM)



Notables: UK won its eighth straight home game ... UK went on an 18-2 run to give it an 11-point lead at 27-16 after trailing 14-9 ... Alyssa Rice earned her first career start ... Alexis Jennings came off the bench for a career-high 11 points all in the first half ... O'Neill charted her third 20-point scoring game of the season ... The Cats committed a season-high 28 turnovers.

#8/8 KENTUCKY 71, BELMONT 55

DEC. 14, 2014 • LEXINGTON, KY. (MEMORIAL COLISEUM)

8 50 M 0 0 3 0 0 1 1 1 3 0 0 2 1 1 3 0 0 2 1 1 1 3 0 0 2 0 0 2 0 0 2 0 0 2 0 0 3 0 0
0 0 3 0 0 1 1 3 0 0 3 1 1 3 3 0 0 3 0 0 2 2 2 3 0 1 1 1 3 0 0 3 0 1 1 1 3 0 0 3 0 1 1 1 3 0 0 0 3 0 0 1 1 1 3 0 0 0 1 1 1 3 0 0 0 1 1 1 1 3 0 0 0 1 1 1 1 1 1 1 1 1 1 1 1 1 1 1 1 1
0 0 3 0 0 1 1 3 0 0 3 1 1 3 3 0 0 3 0 0 2 2 2 3 0 1 1 0 0 3 0 1 1 1 3 0 0 3 0 0 1 1 1 3 0 0 0 3 0 0 1 1 1 3 0 0 0 1 1 1 1 0 0 0 0
0 0 1 1 3 3 0 0 3 0 0 2 2 0 1 1 0 0 0 1 0 2 0 2 0 2 0 2 0
0 0 1 3 3 0 0 3 0 0 2 2 2 0 1 1 1 0 0 0 1 0 2 0 2 0 2 0
1 1 3 3 3 3 3 3 3 3 3 3 3 3 3 3 3 3 3 3
0 0 3 0 0 2 2 0 1 1 0 0 0 1 0 0 1 0 2
0 0 2 2 2 2 1 1 1 0 0 1 0 1 0 2 0 2
2 2 2 2 3 1 1 1 2 0 0 1 0 2 0 2 2 0 2 4 4 20
0 1 1 0 0 1 0 2 0 2
0 0 0 0 1 0 2 0 2
0 0 1 0 2 0 2
2 0 2
2 0 2
4 20
200
200
K Stil Mi
0 1
0 2
0 2
0 2
0 2
0 2 2 2 2 2 2 2 2 2 2 2 2 2 2 2 2 2 2 2
0 2 2 2 2 2 2 2 2 2 2 2 2 2 2 2 2 2 2 2
0 0 2 0 1 2 0 0 3 0 0 3
0 0 2 0 1 2 0 0 3 0 0 3 1 0 1
0 0 2 0 1 2 0 0 3 0 0 3
2

Notables: UK won its ninth straight home game ... With UK holding a slight 43-38 lead, the Cats held Belmont scoreless for 3:18 and went on a 9-2 run to take a 12-point lead at 52-40 ... Bishop charted her second double-double of the season.

15

#13/13 DUKE 89, #8/8 KENTUCKY 68

DEC. 21, 2014 • DURHAM, N.C. (CAMERON INDOOR STADIUM)

		Total	3-Ptr			lound								
	Player	leg-ex	SA FO FOR	FT-FTA		Def T		DE.	TP	14	707	HILL	50	180
35 1	Goodin-Rogers, Kyvin	11 0-8	D-4	3-4	4	2	6	3	3	0	n	D.	D.	13
	Rice, Alyssa	0.4		0.2	3	D	3	2	0	0	-2	0	0	16
	O'Neill, Jennifer	a 5-2		5.8	0	1	1	1	17	-3	9	0	4	- 36
19	Thompson, Janee	0 24	0.0	2-4	1	3	4	5	6	0	3	-0.	.0	17
18.	Harper, Unnae	g 1-8	0-0	0.0	3	2	5	4	2	2	4	0	2	25
14 7	Coe, Jaycee	0-4	0-4	0-0	0	0	0	1	0	1	1	3	0	11
25.	Epps, Makayta	3.9	0-1	2-3	4	1	5	2	- 8	2	2	D	3	31
35.	fennings, Alexas	7-1		3-4	1	2	3	4	17	0	1	3	1	24
	Bishop, Azia Team	7-5	0-0	1-2	6	2	5 8	3	1.5	1	2	1	2	27
	Totals:	25-8	0 2-24	16-27	76	14		25	68	9	14	3	121	200
	1/13 Duke 89 • 8-3	Tital	7.0-		Bet.		-							
	Player		A FE-FGA		Off	ound Def T	fát	PF	тр	A	TO		5ti	
0.0	Player Azura Stevens	FG-F6	A FG-FGA	4-6	3	Del T	Date 9	4	17	0	1	2	0	16
0 1	Player Azura Stevens Rebecca Greenwali	FG-F6	A FG-FGA 0 1-2 1-4	4-6 1-2	3	Del T	9 5	4	17	0	3	2	0 2	36
22 1	Player Azura Stevens Rebecca Greenwall Elizabeth Williams	FG-F6 6-10 5-8 c 5-9	5A FG-FGA 0 1-2 2-4 0-0	4-6 1-2 3-5	3 1 2	6 4 8	9 5	3	17 13 13	3	3 6	2 1 3	2	18 36 31
10 1 27 1 11 1 14 1	Player Azura Stevens Rebecca Greenwell Elizabeth Williams Sierra Calhour	FG-F6 F 6-1 F 5-8 F 5-9 F 3-9	0 1-2 2-4 0-0 1-5	4-6 1-2 3-5 6-6	3 1 2 2	6 4 8	5 10 7	3 3 2	17 13 13	0 4 3 2	3 6 3	2 1 3 0	0 2 1 2	16 36 31 36
11 1	Player Azura Stevers- Rebecca Greenwell Elizabeth Williams Sierra Calhoon Ka'lla Johnson	FG-F6 F 6-1 F 5-8 F 5-9 F 3-9 F 1-4	5A FG-FGA 0 1-2 2-4 0-0 1-5 1-2	4-6 1-2 3-5 6-6 4-5	1 2 2 1	Def 1 6 4 8 5	5 5 10 7 3	4 2 3 2 2	17 13 13 13	04326	13611	3 0 1	2 1 2 2	36 31 36 33
10 1 27 1 11 1 14 1 16 1	Player Azurz Stevens Rebecca Groenwell Elizabeth Williams Sierra Calhoon Ka'lla Johnsen Mercedes Riggs	FG-F6 F 6-10 F 5-8 F 5-8 F 5-8 F 5-9 F 5-10	5A FG-FGA 0 1-2 2-4 0-0 1-5 1-2 0-0	4-6 1-2 3-5 6-6 4-5 2-2	1 2 2 1 0	Def 1 6 4 8 5 2	5 5 10 7 3	4 3 3 2 2 0	17 13 13 13	043760	130000	2 3 0 1 0	0 2 1 2 2 1	36 31 36 33
10 10 10 10 10 10 10 10 10 10 10 10 10 1	Player Azura Stevens Rebecca Greenweil Elizabeth Williams Sterra Califoon Ka'lia Johnson Mercedes Riggs Kendali Cooper	FG-F6 F 6-1 F 5-8 F 5-9 F 3-9 F 1-4	0 1-2 2-4 0-0 1-5 1-2 0-0 0-0	4-6 1-2 3-5 6-6 4-5 2-2 1-2	3 1 2 2 1 0 0	Def T 6 4 8 5 2	5 5 10 7 3	4 2 3 2 2	17 13 13 13 7 4	0432600	13611	3 0 1 0 1	0212210	16 36 31 36 33 4
10 10 10 10 10 10 10 10 10 10 10 10 10 1	Player Azurz Stevens Rebecca Groenwell Elizabeth Williams Sierra Calhoon Ka'lla Johnsen Mercedes Riggs	FG-F6 6-11 5-8 5-5 6-1-4 1-1 0-0	5A FG-FGA 0 1-2 2-4 0-0 1-5 1-2 0-0 0-0 0-0	4-6 1-2 3-5 6-6 4-5 2-2	1 2 2 1 0	Def 1 6 4 8 5 2	5 5 10 7 3	4 2 3 2 2 0 0	17 13 13 13	043760	13600001	2 3 0 1 0	0 2 1 2 2 1	16 36 31 36 33 4
27 10 10 10 10 10 10 10 10 10 10 10 10 10	Player Azura Stevens Rebecca Greenwell Elizabeth Williams Sierra Califoon Kallia Johnson Mercedes Riggs Kendall Cooper Oderah Childoni	FG-F6 6-17 5-8 5-5 6 3-5 8 1-4 1-1 0-0 4-6	5A FG-FGA 0 1-2 0 0-0 1-5 1-2 0-0 0-0 0-0 1-1	4-6 1-2 3-5 6-6 4-5 2-2 1-2 2-2	Off 3 1 2 2 1 0 0 0	Del T 6 4 8 5 2 1	9 5 10 7 3 1	4 2 3 2 2 0 0 4	17 13 13 13 7 4 10	04326001	13600014	2 1 3 0 1 0 1 0	0 2 1 2 2 1 0 1	16 36 31 36 31 4 15 25
27 10 10 10 10 10 10 10 10 10 10 10 10 10	Player Azura Stevens Rebecça Groenweil Elizabeth Williams Sierra Caliboun Ka'lla Johnson Mercedes Rigs Kendall Cooper Oderah Chidomi Ambler Hersion	FG-F6 6-17 5-8 5-5 6 3-5 6 1-4 1-1 0-0 4-6 4-6	5A FG-FGA 0 1-2 0-0 1-5 1-2 0-0 0-0 0-0 1-1 0-0	4-6 1-2 3-5 6-6 4-5 2-2 1-2 2-2 2-4	31221000100	Def T 6 4 8 5 2 1 1 2 3 0	9 5 10 7 3 1 1 2 4 0 0	42327004210	17 13 13 13 7 4 10	043260013	13611014200	2 1 3 0 1 0 1 0 2	0 2 1 2 2 1 0 1 1	18 36 31 36 33 4 15 25
227 141 122 133 133 133 133 133 133 133 133 13	Player Azura Stevens Rebecta Greenwell Elizabeth Williams Sierra Calinoon Ka'ila Johnson Mercedes Riggs Kendall Cooper Oderah Childrin Amber Henson Frin Mathas	FG-F6 6-11 5-8 5-5 6-14 1-1 0-0 4-6 4-5 0-0	5A FG-FGA 0 1-2 2-4 0-0 1-5 1-2 0-0 0-0 0-0 0-0	4-6 1-2 3-5 6-6 4-5 2-2 1-2 2-2 2-4 0-0	1 2 2 1 0 0 0 1 0	Def T 6 4 8 5 2 1 1 2 3 0 0	9 5 10 7 3 1 1 2 4 0 0 6	4232200421	17 13 13 13 7 4 10 11	04326001300	1368801470	2 1 3 0 1 0 1 0 2 0 0	0 2 1 2 2 1 0 1 1 0 0	18 36 31 36 33 4 15 25


Notables: Freshman Alexis Jennings came off the bench to score 16 of her career-high 17 points in the second half ... UK shot a season-low 31.3 percent from the floor ... UK forced 20-plus turnovers for the fifth straight game.



13

#12/13 KENTUCKY 87, TENNESSEE STATE 75

DEC.28, 2014 • LEXINGTON, KY. (MEMORIAL COLISEUM)



Notables: Jennings' career-high 27 points were the most by a UK freshman since A'dia Mathies had 32 vs. Liberty on March 20, 2010 ... Thompson recorded a career-high seven steals, while Bishop charted a career-high six blocks ... UK won its 50th straight regular season nonconference game in Memorial Coliseum and ended nonconference play with at least 11 wins for the sixth straight season.

14

#11/11 KENTUCKY 78, ALABAMA 66

JAN. 2, 2015 • TUSCALOOSA, ALA. (FOSTER AUDITORIUM)

Ke	ntucky 78 = 12-2, 1-0 S	Total	3-Ptr		mak	ioun								
	Player		FG-FGA	ler era		Def		DE.	TP	-	TO	erro.	50	100
0			2-2	0-0	CHI	1	1	2	6	0	D	1	D.	
25			0-0	1-2	1	3	4	4	9	3	4	0	2	22
50			2.4	0.0	6	1	1	3	12	10	3	0	1	36
15	Thompson, Janee Harper, Linnae		0-1	1-3	1	4	5	3	7	-0	4	1	4	2
25			0-1	4-7	4	3	7	3	14	E	n	D	3	3
200	C'Neill, Jennifer	4-5	2-6	2-4	0	R	3	2	12	1	1	0	0	31
TE.	Jennings, Alexis	9-14	0.0	3-6	4	1	5	1	21	ō	1	1	2	21
An An	Rice, Alyssa	0-0	0-0	1-2	0	î	1	4	1	1	ů.	0	0	1
40.	Team	q-u	min	Tex.	6	0	-6	4		1	4	Ü	n	
_	Totals	30-66	6-14	12-24		17		72	78	10	13	3	23	200
	Player	FG-FG/	FG-FGA	FT-FTA	Off			PF	TP	4	10	Bik	50	160
	Hegstetter, řísku	FG-FG/ 2-7	EG-FGA	2-2	Cff B	Def.	Tot 14	3	- 6	3	5	1	1	3
20	Hegstetter, Nikki Williams, Ashley	2-7 5-10	D-0 O-0	1-3	6 4	8 3	Tot: 14 7	3	6	3	5	0	0	31
11 20 27	Hegstetter, řakki Williams, Ashley Hutchen, Briana	2-7 5-10 1-5	D-0 0-0 1-4	2-2 1-3 0-0	6 4 1	8 3 2	Tot: 14 7 3	1	13	101	550	0 0	0 0	31
28 28 28	Hegstetter, řakki Wilhams, Ashley Hutchen, Briana Cook, Hannah	FG-FG 2-7 5-10 1-5 5-14	D-0 0-0 1-4 3-7	2-2 1-3 0-0 3-4	6 4 1 0	8 3 2	14 7 3	3 1 1 5	6 13 3 18	1011	5501	000	0 0	31 31 24
28 28 28 21 44	Hegstetter, řákla Williams, Ashley Hutchen, Briana Cook, Hannah Middlebrook, Karyla	FG-FG/ 5-10 1-5 5-14 2-7	B-0 0-0 1-4 3-7 0-1	2-2 1-3 0-0 3-4 7-10	5 4 1 0 4	8 3 2 1 2	14 7 3 1 6	31107	6 13 3 18 11	MOLIN	55017	10000	0 0 0	31 34 24 33
28 28 28 21 44 01	Hegstetter, řákki Williams, Ashley Hutchen, Briana Cook, Hannah Middlebrook, Keryla Bolton, Quanetna	FG-FG/ 5-10 1-5 5-14 2-7 1-2	D-0 0-0 1-4 3-7 0-1 0-0	2-2 1-3 0-0 3-4 7-10 1-2	5 4 1 0 4	B 3 2 1 2 3	Tot 14 7 3 1 6 3	311527	6 13 3 18 11	MOLINE	550170	100000	00000	31 30 24 32 32 31
28 28 28 21 43 101 101	Hegstetter, Pakis Williams, Ashley Hutchen, Briana Cook, Hannah Middlebrook, Karyla Bolton, Quanema Nayden, Bresnos	FG-FG/ 2-7 5-10 1-5 5-14 2-7 1-2 3-5	B-0 0-0 1-4 3-7 0-1 0-0 0-1	2-2 1-3 0-0 3-4 7-10 1-2 0-3	6 4 1 0 4 0	Def 8 3 2 1 2 3 5	Tot 14 7 3 1 6 3 6	3115223	6 13 18 11 3 6	MOLHNON	5501709	1000001	100000	31 30 24 32 31 11
28 28 21 33 33 33 31 33	Hegstetter, Pakki Williams, Ashley Hutthen, Briana Clook, Hannah Miadlebrook, Karyla Bolton, Quanerna Hayden, Bresnon Kraght, Meosboon	FG-FG/ 2-7 5-10 1-5 1-5-14 2-7 1-2 3-5 2-5	FG-FGA D-0 0-0 1-4 3-7 0-1 0-0 0-1 0-2	2-2 1-3 0-0 3-4 7-10 1-2 0-3 2-2	6 4 1 0 4 0 1	Der 8 3 2 1 2 3 5 3	Tot 14 7 3 1 6 3 6 4	3 1 1 5 2 2 3 1	6 13 3 18 11 3 6	MONHONN	55017010	100000	10000013	31 30 24 32 32 31 11 16 20
20 27 21 43 11 11 11	Hegstetter, Rukis Williams, Ashley Hutchen, Briana Cook, Hannah Middlebrook, Keryla Bolton, Quanetria Hayden, Bresnon Kright, Meosbonh Rivers, Shann	FG-FG/ 2-7 6-10 1-5 1-6-14 2-7 1-2 3-5 2-5 0-0	FG-FGA D-0 0-0 1-4 3-7 0-1 0-0 0-1 0-2 0-0	2-2 1-3 0-0 3-4 7-10 1-2 0-3 2-2 0-0	6 4 1 0 4 0 1 1 0	Der 8 3 2 1 2 3 5 3 0	Tot 14 7 3 1 6 3 6 4 0	3 1 1 5 2 2 3 1 0	6 13 3 18 11 6 6	MOLHERAN	550170990	1000000000	100000110	31 30 24 24 32 11 16 20
20 27 21 43 11 11 11	Hegstetter, Pakki Williams, Ashley Hutchen, Briana Cook, Hannah Middlebrook, Keryla Bolton, Quanetra Hayden, Bresnon Krigat, Meosboon Rivers, Shann Hamilton, Opeana	FG-FG/ 2-7 5-10 1-5 1-5-14 2-7 1-2 3-5 2-5	FG-FGA D-0 0-0 1-4 3-7 0-1 0-0 0-1 0-2	2-2 1-3 0-0 3-4 7-10 1-2 0-3 2-2	6 4 1 0 4 0 1 1 0 0	B 3 2 1 2 3 5 3 0 0	Tot: 14 7 3 1 6 3 6 4 0 0	3 1 1 5 2 2 3 1	6 13 3 18 11 3 6	MONHONN	55017010	100000	10000013	31 30 24 24 32 11 16 20
20 27 21 43 11 11 11	Hegstetter, Rukis Williams, Ashley Hutchen, Briana Cook, Hannah Middlebrook, Keryla Bolton, Quanetria Hayden, Bresnon Kright, Meosbonh Rivers, Shann	FG-FG/ 2-7 5-10 1-5 5-14 2-7 1-2 3-5 2-5 0-0 0-2	FG-FGA D-0 0-0 1-4 3-7 0-1 0-0 0-1 0-2 0-0	2-2 1-3 0-0 3-4 7-10 1-2 0-3 2-2 0-0	6 4 1 0 4 0 1 1 0 0 4	Der 8 3 2 1 2 3 5 3 0	Tot 14 7 3 1 6 3 6 4 0	3 1 1 5 2 2 3 1 0 0	6 13 3 18 11 6 6	TO LINGING TO	550170990	1000000000	1000004700	3 2 2 3 1 1 2
JAC F DATE	Pregatetter, Pikkir Williams, Ashiey Hutchen, Britania Hutchen, Britania Botton, Quanetra Middlerrook, Karyla Botton, Quanetra Hayden, Brismina Hayden, Brismina Hayden, Brismina Hayden, Brismina Todalia Todalia Santa Hayden, Brismitton, Oosaha-Todania Santa Hayden, Brismitton, Oosaha-Todalia Santa Hayden, Brismitton, Oosaha-Todalia Santa Hayden, Brismitton, Brismi	FG-FG 2-7 5-10 1-5 5-14 1-2 1-5 1-5 1-5 1-5 1-5 1-5 1-5 1-5 1-5 1-5	B-0 0-0 1-4 3-7 0-1 0-1 0-0 0-0 0-0 0-0 0-0 0-0 1-4 1-9 33-1 1-16 55-1	2-2 1-3 0-0 3-4 7-10 1-2 0-3 2-2 0-0 0-0	6 4 1 0 4 0 1 1 0 0 4	Der 8 3 2 1 2 3 5 5 3 0 0 2 29 3 5 7 1-17	Tot 14 7 3 1 6 3 6 4 0 0 6 50 21	3 1 1 5 2 2 3 1 0 0 18	66 66	30115531210	550470590027	100000000000000000000000000000000000000	1 0 0 0 0 0 0 0 0 0 0 0 0 0 0	311 30 24 32 32 111 16 20 200
PR SE	Pregatetter, Pikkir Williams, Ashiey Hutchen, Britania Hutchen, Britania Botton, Quanetra Middlerrook, Karyla Botton, Quanetra Hayden, Brismina Hayden, Brismina Hayden, Brismina Hayden, Brismina Todalia Todalia Santa Hayden, Brismitton, Oosaha-Todania Santa Hayden, Brismitton, Oosaha-Todalia Santa Hayden, Brismitton, Oosaha-Todalia Santa Hayden, Brismitton, Brismi	FG-FG/ 2-7 6-10 1-5 1-5-14 2-7 1-2-7 2-5 0-0 0-2 2-5 0-0 1-2-5 0-0 0-0 0-0 0-0 0-0 0-0 0-0 0-0 0-0 0	B-0 0-0 1-4 3-7 0-1 0-0 0-0 0-0 0-0 0-0 0-0 0-0 1-4-17 1-19 1-19 1-19 1-16 1-18	2-2 1-3 0-0 3-4 7-10 1-2 0-3 2-2 0-0 0-0	6 4 1 0 4 0 1 1 0 0 0 4 2 1 2 1	Der 8 3 2 1 2 3 5 5 3 0 0 2 29 3 5 7 1-17	70t 14 7 3 1 6 3 6 4 0 0 6 50 50 50 50	3 1 1 5 2 2 3 1 0 0	666	3011501210	SSONFONDON	10000011000	000000000000000000000000000000000000000	31 30 24 32 31 11 16 20 20

Notables: Jennings led the Cats for the second straight game ... Thompson posted her first career double-double and UK's first points/assists double-double since Carly Ormerod in 2007 ... Thompson scored all 12 of her points in the second half ... UK won its fourth-straight SEC opener ... Trailing by 10 points in the second half, UK outscored the Tide, 36-14, and used an 18-0 run to win their third straight at UA.

15

#11/11 KENTUCKY 64, OLE MISS 58

JAN. 4, 2015 • LEXINGTON, KY. (MEMORIAL COLISEUM)

yer ccray,Donielle feru,Tia	4-5	FG:FGA		Off	Det	mark!	DE:	TP					
teru,Tia		1-1				FOR			A	70	FIIK	511	750
			0-1	0	0	.0	5	9	1	3	0	0	1
	8-18	0-1	5-7	3	10	13	4	21	4	3	3	3	3
iyes,A'Queen a	3-5	0-0	4-4	3	3	4	1	10	4	4	0	3	46
													2
													1
													2
							3	- 3	3	2			-3
							3.						'n.
	0.0	6-0	0.0				4	0	q	1.6	0	0	
	24.50	2.47	14.40				37	20	. 72	70	-	- 01	70
tyer	AG-FGA	FG-FGA	AT-ITA	Off	Def	Tot	PF	TP	A	TO.	BH	Sti	-16
oodin Rogers, Kyvin	0.2	0-1	0.0	0	1	1	0	0	q	D	0	0	
shop, Azia <	0.2	6.0	1.3	2	3	5	2	- 1	. 2	g	-0.	-2	2
iompson, Janee (4-11	0-1	9-11	1	2			17	3	4	0		3
erpet, Linnae g	6-16												3
													3
													3
													1
	0.2	0-0	0.0				2	- 0	0	9	-0	0	1
	20.66	2-10	27-37				15	64	n	15		11	20
and a	100 at	13177		٠,		-		See	-	100	3.	4.01	-0
			le Gar										
	sson, Shandricka e eppl, Sherquia zzell, Gracie ogs, Krisev injetary, Amber am tals tell 0-7 0,0% End ist Helf 0-7 0,0% Collection ist Helf 0-7 0,0% Collection i	ssom, Shandricka e 2-6 expel, Sherquis 2-9 zzell, Graciale 1-7 ggs, Kerleye 0-1 e 1-7 ggletay, Ambur 0-0 e 1-7 ggletay, Ambur 0-0 e 1-7 ggletay, Ambur 0-0 e 1-7 e 1-8 e	2-6 0-2	Soom_Shandmicks 2-6 0-2 1-2	Soon_Shandnicka 2-6 0-2 1-2 3 2 2 2 2 2 3 2 2	SSOM_Shandricks 2-6	SSOM, Shandrickis 2-66 0-2 1-2 3 2 5 5 5 5 5 5 5 5 5 5 5 5 5 5 5 5 5	Soon_Shandmoks 2-6 0-2 1-2 3 2 5 5 5 5 5 5 5 5 5	Soom_Shandmoks	SSOM_Shandrocks 2-66	SSOM, Shandricks: 2-66 0-2 1-2 3 2 5 5 5 1 1 2 2 4 3 3 2 5 5 5 1 1 2 2 4 3 3 1 2 2 4 3 3 1 2 2 4 3 3 1 2 2 4 3 3 1 2 2 4 3 3 1 2 2 4 3 3 1 2 2 4 3 3 1 2 2 4 3 3 1 2 2 4 3 3 3 2 2 3 2 3 3 3	2-6 0-2 1-2 3 2 5 5 5 1 1 0	Soon_Shandnocka 2-66

Notables: Thompson scored 15 of her team-high 17 points in the second half, including the go-ahead jumper with 2:22 to play ... Harper grabbed her third career double-double with 12 points and a career-high 14 rebounds ... Cats won 11th straight at home.

16

#10/11 KENTUCKY 78, AUBURN 57

JAN. 8, 2015 • LEXINGTON, KY. (MEMORIAL COLISEUM)

			Total	3-Ptr			dun	Ar.							
	Player			FG FGA	FT-FTA		Def		pe.	TP	4	70	BIK	50	180
44	Tra'Cee Tanner		9-16	D-0	5-8	3	3	6	3	23	1	2	3.	1	31
DO.	Hasina Multammad	4	4-9	0.0	4-5	1	5	6	3	12	3	3	5	0	29
II.	Katie Frenking	12	0.2	0-1	0-0.	.0	3	3	3	0	2	Ø.	0	O	114
25	Neydja Petithomme	0	2-6	0-1	0-0	1	2	3	2	4	5	6	3	.0	24
	Khady Dieng	.01	0.4	0.1	0-2	3	1	4	1	0	3	1	0	D	1.5
UT	Bria Johnson		0-0	0-0	0-0	0	0	0	0	-0	g	1	0	0	d
1.0.	Brandy Montgomery		4-13	0-1	1-2	.0	5	5	2	9	2	3	0	1	25
	lazmine Jones		0-1	0-0	0-0	0	0	0	2	0	0	0	0	1	-4
	Klani Parker		1-2	1-1	0-0	0	2	2	1	-3	2	3	-0	0	15
	Jessica Jones		1.4	0.0	0.0	0	1	1	1	2	.0	Ø.	0	0	- 5
	Asia Robeson		0.2	0.0	1.2	0	-1	1	.0	- 1	0	0	D.	1	3.1
	Cabriana Capers		1-1	0-0	1>2	3	3	6	5	3	1	4	0	0	19
	Team					5	3	B	-		-	2	_		-
	Totals		22-59	1-5	12-21	16	29	45	23	57	17	25	.9	4	200
FT. Ken	% Set Half: 13-2 0.5% % Set Half: 1-4 25.0% Mucky 78 • 14-2, 3-0	End Ind	half: 10 half: 11 Total	-3 33.3 -17 64.1	PE Gan	ne: 1	1-59 1-5 12-21	57. 20. 57.			7			100	6,3
Ken	v. Set Half: 13-2 0.5% v. Set Half: 1-4 25.0% stucky 78 • 14-2, 3-0	End Ted	total FG-FGA	-3 33.3 -17 64.1 3-Pb FG-FGA	PT-FTA	Red Off	13-59 1-5 12-21 sound	57 20 57 de Tot	0 10 ps	TP.		10		511	16.2
Ken	v. Let Hair: G-2 G-9v. v. Let Hair: 1-4 25.0v. Hucky 78 * 14-2, 3-0 Player Jenoings, Alexis	End Vind	Total FG-FGA	-3 33.3 -17 64.7 3-Pb FG-FGA 0-1	FT-FTA	Ret Off	12-59 1-5 12-21 sound	57 20 57 de Tot	0 16 pp	12	À	10	0	511	16.2 Min 26
Ken	v. Set Half: 15-2 0.59; v. 1st Half: 15-4 25.09; stucky 78 * 14-2, 3-0 Flayer Jennings, Alexis Bishop, Azia	End End	Total FG-FGA 5-9 2-7	3-Pb FG-FGA 0-1 0-0	FT-FTA 2-2 11-9	Ret Off	2-59 2-21 2-21 50un Def 0	57. 20. 57. de Tut	P 2	12	A 0 1	10 0	5	511	16.7 26 28
Ken Sin Sin	v. ic Hair: 0-2 0.5%; v. ic Hair: 1-4 25.0%; Mucky 78 = 14-2, 3-0 Flayer Jenoings, Alexis Bishop, Azia Thompson, Janee	End Vind	Total FG-FGA 5-9 2-7 1-4	3-Pb FG-FGA 0-1 0-0 0-1	PT-FTA 2-2 4-9 1-2	Ret Off	13-59 1-5 12-21 20 21 20 21 20 21 20 21 20 21 20 21 20 21 20 21 20 21	57 20 57 de Tut 1 10 5	P 2 1 1	12	A 0 1	10 0	050	511	Mar 26 28 36
Ken Stores	w. ist Half: 5-2 0.0%; % 1st Half: 1-4 25.0%; Mucky 78 = 14-2, 3-0 Blayer Jennings, Alexis Bishop, Azia Thompson, Janee Horper, Linnae	End Vind	Total FG-FGA 5-9 2-7 1-4 7-15	J-Pb FG-FGA 0-1 0-0 0-1 0-1	FT-FTA 2-2 4-9 1-2 1-3	Ret Off	13-59 1-5 12-21 50um Def 0 3 5	57 20 57 68 Tot 1 10 5	P 2 1 1 1 1	12 8	A 0 1 4 2	10 0 4 3	0501	511	%26 28 36 31
3FG FT Ken 35 35 36 36 36 25	w. schulf: 0-2 0.0m; w. tet Hulf: 1-4 35.0m; ktucky 78 = 14-2, 3-0 Player Jenoings, Alexis: Bishop, Azia Thompson, Janee Harper, Linnae Epps, Makayla	End Vind	Total FG-FGA 5-9 2-7 1-4 7-15 4-9	3-Pb FG-FGA 0-1 0-0 0-1 1-3	FT-FTA 2-2 4-9 1-2 1-3 3-4	Ret 1 7 0 1 1 1	12-59 4-5 12-21 Def 0 3 5 4 3	57 20 57 de Tut 10 5 5 4	P 2 3 1 1 1 1 1 1	12 6 3 15 12	A 0 1 4 2 6	10 0 4 3	05000	50 0	Mar 26 26 36 31 25
Ken Sin Sin Sin Sin Sin Sin Sin Sin Sin Si	w. schulf: 1-4 25 0h. Mucky 78 * 14-2, 3-0 Player Benoings, Alexis Bishop, Azia Thompson, Janee Horper, Linnae Epps, Makayla O'Neill, Jennifer	End Vind	Total FG-FGA 5-9 2-7 1-4 7-15 4-9 5-14	3-Pb FG-FGA 0-1 0-0 0-1 1-3 5-11	FT-FTA 2-2 4-9 1-2 1-3 3-4 2-4	Ret 07 0 1 1 0	11-59 1-5 12-21 10-00 10	57 20 57 67 10 10 5 5 4	P 2 3 1 1 1 3	12 6 3 15 12	A 0 1 4 2 5 4	10 0 4 3 1 9	0000000	5tl 4 0 0 1 3	100 26 26 36 31 25 27
3FG FT Ken 35 35 35 35 25 06 08	w let hair. 5-2 0.5% tucky 78 * 14-2.3-0 Player Jennings, Alexis Bishop, Azia Thompson, Janee Horper, Linnae Epps, Makayla O'Neill, Jennifer Goodio-Rogers, Kyvin	End Vind	Total FG-FGA 5-9 2-7 1-4 7-15 4-9 5-14 1-3	3-Pb FG-FGA 0-1 0-1 0-1 1-3 5-11 1-2	FT-FTA 2-2 4-9 1-2 1-3 3-4 2-4 2-3	Ret 007 1 7 0 0 0 0	0 3 5 4 3 1 2	57. 20. 57. 41. 10. 5. 4. 1. 2.	PP 2 3 1 1 3 2	12 8 3 15 12 17 5	A 0 1 4 2 6 4 0	10 0 4 3 1 0 0	0500000	50 0 1 3 1	26 28 36 31 22 27
3FG FT Ken 3h 3h 50 0.3 25 25 20 00 18 24	w. Set Half: 5-2 0.0%; Set Half: 5-4 25.0%; Mucky 78 * 14-2, 3-6 Player Jenoings, Alexis: Bishop, Azia Thompson, Janee Horper, Linnae Epps, Makayla O'Neil, Jenoifer Goodin-Rogers, Kyvin. Coc, Jayce	End Vind	Total FG-FGA 5-9 2-7 1-4 7-15 4-9 5-14 1-3 0-0	J-Fb FG-FGA 0-1 0-0 0-1 1-3 5-11 1-2 0-0	FT-FTA 2-2 4-9 1-2 1-3 3-4 2-4 2-3 0-0	Ret 007 1 7 0 0 0	0 3 5 4 3 1 2 0	57. 20. 57. de Tot 10. 55. 4. 1. 2. 0.	P 2 1 1 1 1 1 1 1 1 1 1 1 1 1 1 1 1 1 1	12 8 3 15 12 17 5 0	A 0 1 4 2 6 4 0 0	10 00 4 3 1 2 0 0	05000000	50 0 1 3 1 0	26 28 36 31 25 27 14
3FG FT Ken 3h 3h 3h 3h 2h 2h 2h 2h 2h 2h 2h 4h 2h 4h	w let hair. 5-2 0.5% tucky 78 * 14-2.3-0 Player Jennings, Alexis Bishop, Azia Thompson, Janee Horper, Linnae Epps, Makayla O'Neill, Jennifer Goodio-Rogers, Kyvin	End Vind	Total FG-FGA 5-9 2-7 1-4 7-15 4-9 5-14 1-3	3-Pb FG-FGA 0-1 0-1 0-1 1-3 5-11 1-2	FT-FTA 2-2 4-9 1-2 1-3 3-4 2-4 2-3	Ret 007 1 7 0 0 0 0	0 3 5 4 3 1 2	57. 20. 57. 41. 10. 5. 4. 1. 2.	PP 2 3 1 1 3 2	12 8 3 15 12 17 5	A 0 1 4 2 6 4 0	10 0 4 3 1 0 0	0500000	50 0 1 3 1	26 28 36 31 22 27

Notables: O'Neill's five 3-pointers tied her career high ... UK starts SEC play at 3-0 for the third time in the Matthew Mitchell era ... Marked UK's seventh straight win over Auburn and 12th consecutive win at home.





#1/1 SOUTH CAROLINA 68, #10/11 KENTUCKY 60

JAN. 11, 2015 • COLUMBIA, S.C. (COLONIAL LIFE ARENA)



Notables: Junior point guard Janee Thompson suffered a season-ending injury by breaking her left fibula with 4:06 remaining in the game ... UK held the Gameocks to a season-low 33.8 percent shooting after entering the game leading the SEC in FG percentage at .501 percent ... Marked UK's third straight loss to the Gamecocks in Columbia.

18

#10/11 KENTUCKY 62, FLORIDA 56

JAN. 15, 2015 • LEXINGTON, KY. (MEMORIAL COLISEUM)

7ntal FG-FGA 3-7 4-6 2-6 4-15 5-9 3-8 2-6 0-0	3-PU FG-FGA 1-4 0-0 0-0 3-8 0-0 0-0	0-2 0-0 0-0 1-1	2 2	ounds lef Tot 3 5 2 4	4	TP	A	70	Bik 2	Sti	38
3-7 4-6 2-6 4-15 5-9 3-8 2-6	1-4 0-0 0-0 3-8 0-0	0-2 0-0 0-0	2	3 5	4	-7	A	2			
4-6 2-6 4-15 5-9 3-8 2-6	0-0 0-0 3-8 0-0	0-0	12	3 3					2		
2-6 4-15 5-9 3-8 2-6	0-0 3-8 0-0	0.0									
4-15 5-9 3-8 2-6	3-8				3	- 8	1	2	5	0	26
5-9 3-8 2-6	0.0		0	2 2	0	- 4	5	27	0	3	18
3-8 2-6		0.0	3	5 8	4	12	2	5	0	0	37
2-6	12-12	2-4	0	1 1		10	1	5	0	0	16
			3		4	5	0	3	0	b	
U+U	1-2	0-2		9 9	0						- 24
	9-0	0-0	0			0	0	1	0	0	1.3
1-1	0.0	0-0	0	6 8	5	- 2	ø	4	0	.4	. 4
74.5B	5.14	3.0			71	56	12	27	4	6	200
1-3 7-15 6-10 2-11	0-2 0-4 0-2	0-0 0-2 8-8	2 2	0 2 9 5	200	14	00	1	0	6	20
		1-2	.0	1 1	3	20	2	4	0	0	3
0-2	B-1	0-1	2	1 1	3	.7	0	1	000	0 0	2
0-2	D-1 0-1	0-1	1	1 1 1 1 1 1 2	1	7 0	0 0	4 1 0	0000	0 0	2
0-2 0-3 3-6	D-1 0-1 1-4	0-1 0-0 0-0	1	1 1 3 1 2 0 J	1 0	7007	2000	4 10 4	00000	0 0 1	2
0-2	D-1 0-1	0-1	1	1 1 1 1 1 1 2	1	7 0	0 0	4 1 0	0000	0 0	2
	mail: 13 haif: 0 haif: 0 , 4-1 Total FG-FGA 2-4 0-0 1-3 7-15 6-10	ned: 2-3 28.6 near: 0-2 01 7.4-1 Total 3-Ptr FG-FGA FG-FGA 2-4 0-1 0-0 0-0 1-3 0-2 7-15 0-4 6-10 0-2	half 13 31 41.9% Garadt 2-7 20.6% Garadt 0-2 00% Garatt 0-2 00% Ga	24-58 5-14 3-9 13 : helf: 13 14 41-94 Game: 24 helf: 13 14 41-94 Game: 24 helf: 25 26 56 Game: 24 helf: 25 27 00 % Game: 23 4-1 Tatal 3-PT Reb FG-FGA FG-FGA FT-FTA OF C 2-4 0-1 0-0 0 3-7 2 1-3 0-2 0-0 2 7-15 0-2 4-0 2 2 1-3 0-2 0-0 2 7-15 0-4 0-2 2 8-15 15 15 15 15 15 15 15 15 15 15 15 15 1	24-58 5-14 3-9 13 26 39 14 34 39 15 41	24-58 5-14 3-9 13 26 39 21 1 1 1 1 1 1 1 1 1 1 1 1 1 1 1 1 1 1	24.58 5-14 3-9 13 26 39 21 56 10 11 11 11 11 11 11 11 11 11 11 11 11	24.58 5-14 3.9 3.3 26.39 21 58 12 will 13.3 4.5 30 20 30 21 58 12 will 13.3 4.5 30 20 20 20 20 20 20 20 20 20 20 20 20 20	24.58 5-14 3-9 13 36 39 21 56 12 27 14 14 15 15 15 12 27 15 16 12 27 15 16 12 27 15 16 12 27 15 16 12 16 16 16 16 16 16 16 16 16 16 16 16 16	24.58 5-14 3-9 13 36 39 21 56 12 27 6 wild: 3.34 4.59 Gene 24.55 41.55 12 27 6 wild: 3.3 26.50 Gene 25.5 41.55 20 wild: 3.3 26.50 Gene 25.5 33.50 child: 5.2 0.70 Gene 25.5 33.50 child: 5.2 0.70 Gene 25.5 33.50 child: 5.2 0.70 Gene 25.5 35.3 35.5 20 0.0 0.0 3.7 2 3 5 3 3 0 2 0 0.0 0.0 3.7 2 3 5 3 3 0 2 0 0.0 0.0 3.7 2 3 5 3 3 0 2 0 0.0 0.0 3.7 2 2 5 2 2 2 0 3 0 0.0 0.0 3.7 2 2 2 2 2 2 2 2 0 0.0 0.0 2 0.0 2 2 2 2 2 2 0 3	24.58 5-14 3-9 13 26 39 21 56 12 27 4 6 1 1 1 1 1 1 1 1 1 1 1 1 1 1 1 1 1 1

Notables: Senior guard Bria Goss returned to the starting lineup for the first time in six games ... Harper swiped a career-high six steals ... Epps scored 14 of her game-high 20 points in the second half ... Florida led 51-50 with 4:17 remaining, but O'Neill hit a 3-pointer during a 7-0 run that put the Wildcats ahead for good ... UK made seven of 10 free throws, including six from Epps, in the final two minutes in a game that had 17 lead changes.

19

LSU 84, #10/11 KENTUCKY 79

JAN. 18, 2015 • BATON ROUGE, LA. (PETE MARAVICH CENTER)

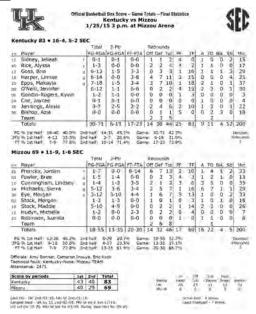
1 2 3 1 1 0 1 1 1 0 1 1 1 0 1 1 1 0 1 1 1 0 1	660	0 10 20	0 0 0 0 0 0 0 0 0 0 0 0 0 0 0 0 0 0 0 0	D Re	15 16 23 31 36 32 11 4 2 30 200
### OF Text P 1 1 2 3 3 3 5 3 3 5 5 3 3	3 2 4 4 4 4 12 2 16 6 10 10 5 19 7 2 3 2 0 0 1 1 1 2 4 7 9	0 0 0 0 0 0 0 0 0 0 0 0 0 0 0 0 0 0 0	0 0 0 0 0 0 0 0 0 0 0 0 0 0 0 0 0 0 0 0	0 1 4 2 0 1 2 1 0 2	15 16 23 31 36 32 11 4 2 30
1 2 3 3 3 2 5 4 7 8 15 1 2 3 1 1 2 3 1 1 2 3 1 1 2 3 1 1 2 3 1 1 2 3 1 1 2 3 1 1 2 3 1 1 2 3 1 3 1	3 2 4 4 4 4 12 2 16 6 10 10 5 19 7 2 3 2 0 0 1 1 1 2 4 7 9	0 0 0 0 0 0 0 0 0 0 0 0 0 0 0 0 0 0 0	0 0 0 0 0 0 0 0 0 0 0 0 0 0 0 0 0 0 0 0	0 1 4 2 0 1 2 1 0 2	15 16 23 31 36 32 11 4 2 30
1 0 1 2 3 2 5 4 15 1 2 3 2 5 4 15 1 2 3 2 5 4 15 1 2 3 2 5 1	4 4 4 12 16 0 10 10 10 19 2 3 0 1 1 13 4 79	0 10 20 10 20 A 70	0 0 0 0 0 0 0 0 0 0 0 0 0 0 0 0 0 0 0 0	1 4 2 0 1 1 0 2 1 0 2	16 23 31 36 32 11 4 2 30
3 2 9 9 7 8 15 1 1 1 2 3 1 1 1 2 3 1 1 1 2 3 1 1 1 1 1	4 12 2 16 0 10 5 19 2 3 2 0 1 0 1 13 4 79 4 79	0 1 2 1 2 1 1 2 1 1 2 1 1 1 2 1 1 1 1 1	1 1 0 0 1 0 0 1 0 1 2 0 1 2	1 0 2	31 36 32 11 4 2 30 200
7 8 15 1 1 1 1 1 1 1 1 1 1 1 1 1 1 1 1 1	2 16 0 10 5 19 2 3 2 0 1 0 1 13 4 79 4 79	2 1 5 6 3 1 0 1 0 1 0 1 0 1 0 1 0 1 0 1 0 1 0 1	0 0 0 0 0 0 0 0 0 0 0 0 0 0 0 0 0 0 0 0	2 0 1 2 1 0 2	31 36 32 11 4 2 30 200
0 4 4 1 1 2 3 1 1 2 3 1 1 2 3 1 1 2 3 1 1 1 2 3 1 1 1 2 3 1 1 1 2 3 1 1 1 2 3 1 1 1 1	0 10 5 19 2 3 2 0 1 0 1 13 4 79	5 0 10 0 10 10 10 10 10 10 10 10 10 10 10	0 0 0 0 0 0 0 0 0 0 0 0 0 0 0 0 0 0 0 0	0 1 0 2 1 0 0	36 32 11 4 2 30 200
1 3 4 1 1 2 3 1 1 1 2 3 1 1 1 2 3 1 1 1 2 3 1 1 1 1	5 19 2 3 2 0 1 0 1 13 4 79 4 79	3 10 0 10 0 10 10 10 10 10 10 10 10 10 10	0 0 0 0 0 0 0 0 0 0 0 0 0 0 0 0 0 0 0 0	1 0 2 1 1 0 0 0	32 11 4 2 30 200
1 2 3 0 1 1 1 1 1 1 1 1 1 1 1 1 1 1 1 1 1 1	2 3 2 0 1 0 1 13 4 79 4 79 4 4	0 10 20 10 10 A 10	0 0 0 0 0 0 0 0 0 0 0 0 0 0 0 0 0 0 0 0	1 0 2	300
0 1 1 0 0 0 0 0 0 0 0 0 0 0 0 0 0 0 0 0	2 0 1 0 1 13 4 79 4 79	0 10 20 10 A 10	0 0 0 1 2	1 0 2	30
0 0 0 0 7 4 11 7 4 17 7 7 4 17	1 0 1 13 4 79 4 19	0 10 20 10 A 10	5 3	13	300
7 4 11 7 4 11 7 6 28 54 2 11:70 52 8 5:16 77.5 27-32 84.4 abounds 6f 0ef 0ef 0ef 0ef 0ef 0ef 0ef 0ef 0ef 0e	1 13 4 79 F 1P	10 20	5 3	13	200
5 2 7 5 28 54 2 13-70 22 m 6-16 37 57 27-32 84-45 abounds 17 0ef Tox 8 0	4 79	10 20	5 3	13	200
5 28 54 2 13-70 12 m 5-16 37-52 27-32 84-45 abounds 17 04 7 for R 0 0 0 0 5 6 11 2 5 7 0 0 0 0 0 0 1 2 3 1 2 3 1 2 3 1 0 1 0 0 0	F 1P	A 70		D Re	-
13-70 \$2.97 5-16 \$7.57 \$2.7-32 84.45 850unds \$7 Oel Tox \$8 0 0 0 0 0 0 0 0 0 0 0 0 0 0 0 0 0 0	F 1P	A 70		D Re	-
2 5 7 1 0 0 0 0 0 0 0 0 0 0 0 0 0 0 0 0 0 0	5 14			0	21
2 5 7 1 0 0 0 0 0 0 0 0 0 0 0 0 0 0 0 0 0 0		41		1	30
0 0 0 0 0 0 0 0 0 0 0 0 0 0 0 0 0 0 0	5 15	1 .	1	0	23
0 3 3 2 2 4 1 2 3 1 1 0 1	2 6	10 3		0	18
2 2 4 1 1 2 3 1 1 0 1 3	7 4	0 1		0	16
1 2 3 1	1 5	12 1		1	14
0 0 0					21
0 0 0					2.7
					5
					3
	1 25	3		2	32
	0 80	13.7	2 10	0	200
2 - 2 - 4	74 97	2 2 0 8 2 0 0 0 1 25 24 84	2 2 1 0 0 8 1 0 2 0 0 0 0 0 0 1 1 25 5	2 2 1 0 2 0 8 1 0 0 2 0 0 0 1 0 0 0 1 0 1 25 5 3 1 24 84 13 17 8	2 2 1 0 2 2 0 8 1 0 0 0 2 0 0 1 0 0 0 0 1 0 0 1 25 5 1 5 24 84 13 17 8 9

Notables: With the game knotted at 62 with 7:17 to play, LSU went on a 13-1 run to win its second straight over UK ... The 26 turnovers were the second-highest total of the season ... Harper grabbed a career-high 15 rebounds ... Jennings' first career double-double.



#14/14 KENTUCKY 83, MISSOURI 69

JAN. 25, 2015 • COLUMBIA, MO. (MIZZOU ARENA)



Notables: UK won its third straight over MU ... With the score knotted at 50 apiece in the second half, UK went on an 11-0 run and would lead the rest of the way ... O'Neill scored 14 of her team-high 19 points in the second half ... Harper's second straight double-double.







#6/6 TENNESSEE 73, #10/10 KENTUCKY 72

JAN. 29, 2015 • LEXINGTON, KY. (MEMORIAL COLISEUM)



Notables: UK had four tries at the game-winning basket in the final 16 seconds ... The loss snapped UK's 13-game home winning streak ... Epps scored 20 of her game-high 23 points in the second half, including UK's final 10 points ... Marked UK's second straight loss to UT by a one-point margin ... Sidney's seven points were a season high and her nine rebounds tied her career best.



#10/10 KENTUCKY 80, #21/20 GEORGIA 72

FEB. 1, 2015 • LEXINGTON, KY. (MEMORIAL COLISEUM)

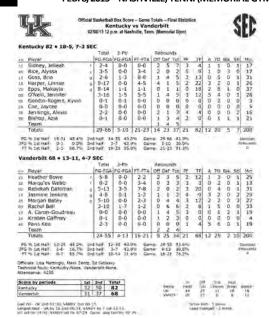
Payer Payer Payer Payer Payer		TP 14 23 6 13 4 5 0 2 5	A TO 1 1 1 1 1 1 1 1 1 1 1 1 1 1 1 1 1 1	Bik 5ti 0 0 0 0 0 0 0 1 0 1 1 1 0 0	25 37 22 37 17 26
15 Krissa Doneld 4-8 0-1 5-7 0 4 1 1 1 1 1 1 1 1 1	4 1 4 3 3 4 1 1 3 2 1 0 1 4 8 1	14 23 6 13 4 5	1 1 1 1 1 1 1 1 1 1 1 1 1 1 1 1 1 1 1 1	0 0 0 0 0 0 0 1 0 1 1	25 37 27 37 17
on Thank Griffin 9 8-15 4-9 3-3 3 2 2 2 Merritt Hempe 3 6-6 0.1 0 1 3 1 3 Marghris Buttler 9 5-9 0.0 3-4 0 3 3 Enkla Ford 9 2-8 0-2 0.0 0 1 1 1 Fachis Roberts 2 5-5 0.1 1-6 1 3 1 Harly Roberts 2 5-5 0.1 1-6 1 3 1 Harly Roberts 2 5-5 0.1 1-6 1 3 1 Harly Roberts 2 5-5 0.1 1-6 1 3 3 Harly Clark Roberts 2 5-5 0.1 1 1-6 1 3 3 Harly Clark Roberts 2 5-5 0.1 1 1 0 0 0 0 1 1 1 1 1 1 1 1 1 1 1 1	5 4 3 3 4 1 3 3 1 1 3 4 1 1 5 8 1	23 6 13 4 5	1 3 1 6 0 2 1 1 1 3 0 4	0 0 0 0 0 1 0 1 1	37
Merrit Heinpe 2 3-6 0.1 0.1 0.1 3 1 1	4 3 4 1 1 2 1 0 1 4 5 4 1 8 1	6 13 4 5	0 1 6 2 1 1 1 3 4	0 0 1 0 1 1	3
30. Macjorie Butiler 9 5-9 0-0 3-4 0 3 2 0-2 0-0 0 0 1 2 8 0-2 0-0 0	3 4 1 1 3 2 1 0 1 4 5 4 8 1	13	1 6 2 1 1 1 3 0 4	0 1	3
12 FFA6 FORD 2 Z-8 0-2 0-0 0 1 T 1 Partis Roberts 2 Z-5 0-1 1 (-5 1 3 3 2 Haley Clark 0-0 0-0 0-0 0 1 T 1 Haley Kenzing Ford 0-0 0-0 0 0 0 1 T 1 Haley Kenzing Ford 0-0 0 0 0 0 1 T 1 Haley Kenzing Ford 0-0 0 0 0 0 0 1 T 1 Haley Kenzing Ford 0-0 0 0 0 0 0 0 0 1 T 1 Haley Kenzing Ford 0-0 0 0 0 0 0 0 0 0 0 0 0 0 0 0 0 0 0	1 1 1 1 1 1 1 1 1 1 1 1 1 1 1 1 1 1 1 1	4500	1 1 1 3 0 4	0 1	1
11 Partiis Roberts 2-5 0-1 1-6 1 3 1 1 1 1 1 1 1 1	1 0 1 4 8 1	5 0	1 1 3 0 4	5 1	
Haley Clark	1 0 1 4 5 4 8 1	0	0 4		
Halle Washington	1 4 5 4 8 1	- 2	0 4	0 0	
Mackenzie Engram 2-5 1-1 0-1 2-3 Team 1-4 4-4 Totals 27-58 5-15 13-22 13-23 76 % sist-Half 12-31 38.7% Zechalf 15-27 55.6% Gamma 27-58	8 1				1.3
Team 4 4 4 Totals 27-58 5-15 13-22 13 23 FG v 1st Half 12 31 38.7% Decival 15-27 55.6% Game 17-58	8 1	. 5		0 0	1
Totals 27-58 5-15 13-22 13 23 FG in 1st Half 12 31 38.7% Inchall 15-27 55.6% Game 17-58			4 6	1 2	1
PG to 1st Half 12 31 38.7% Inchall 15-27 55.6% Game 17-58	36 24		-3	-	-
PG by 1st Half 12 31 38.7% Inches 15-27 55.6% Game 17-58 IPG in 1st Half 3.6 25.0% Jod half 1-7 42.9% Game 5-15		72	10 25	2 B	50
#10/10 Kentucky 80 = 17-5, 6-3 Tatel 3-Ft Reboun					
Player FG FGA FG FGA FT-FTA Off Def		TP		Bit Sti	16
: Sidney, Jelleati (0-3 0-1 2-2 1 2	3 4	. 2	1 1	0 1	24
rr Rice, Alysso < 2-2 0-0 3-4 3 1	4 3	- 7	1 3	1. 0	2
1 Goss, Bria 4 4-7 2-3 0-1 3 2	5 3	10	4 0	1 0	3
e Harper, Linnae e 5-18 0-3 1-1 3 5	8 1	11	1 5	0 2	3
ry Epps, Makayla g 5-10 1-4 5-6 1 5	6 7	16	1 5	0 0	2
x O'Neill, Jennifer 6-8 3-4 6-7 1 5	6 3	21	4 2	0.0	2
n Goodin-Rogers, Kyvin 0-5 0-4 3-4 1 2	3 1	3	0 0	0 1	1/
ov Coe, Jaycee 0-3 0-2 0-0 0 0	0 0	0	0 0	1 0	12
III Jennings, Alexis 3-8 D-2 4-4 3 1	4 4	10	0 2	1. 0	1
		.0	0 1	0. 1	1
		-	15 56	4 8	200
Bishop, Azia	0 2 4 43 23	80	0 1	0 1	

Notables: The win snapped a two-game losing skid to UGA in Memorial ... O'Neill scored 13 of her 21 points in the second half, hitting the go-ahead 3-pointer with 1:37 to play ... UK led by as many as 17 points in the first half ... Epps scored 15 of her 16 points in the decisive second half, after playing just six first-half minutes with two fouls.



#11/12 KENTUCKY 82, VANDERBILT 68

FEB. 8, 2015 • NASHVILLE, TENN. (MEMORIAL GYM)



Notables: Marked UK's eighth straight win over VU, including third straight in Nashville ... Harper charted a career-high tying 22 points, scoring 16 in the 2nd half ... Rice had a career-high nine points/three blocks ... UK hit a season-best .913 percent from the FT line.



#10/10 KENTUCKY 92, #13/15 MISSISSIPPI ST. 90

FEB. 12, 2015 • LEXINGTON, KY. (MEMORIAL COLISEUM)



Notables: On the last possession of the game, Epps drove the lane but missed. The ball was batted around, then Sidney saved the ball inbounds ... Epps wound up with the ball and netted her career-high 42nd point of the game with a layup with 00.4 remaining.



We'll fight, fight, fight for the **blue and white**



#6/6 TENNESSEE 72, #10/10 KENTUCKY 58

FEB. 15, 2015 • KNOXVILLE, TENN. (THOMPSON-BOLING ARENA)



Notables: UK dropped its third straight game to the Lady Vols ... Despite pulling within four with eight minutes to play, UK was outscored 16-6 down the stretch ... Kentucky had only 11 turnovers, tying a season low achieved on two previous occasions.



#15/15 TEXAS A&M 81, #11/10 KENTUCKY 69

FEB. 19, 2015 • LEXINGTON, KY. (MEMORIAL COLISEUM)




Notables: UK dropped its second-straight game for just the first time since dropping two straight on Jan. 5 and Jan. 9 in 2014 ... UK led 24-16 before TAMU closed the half with a 22-7 run and the Aggies went to halftime ahead 38-31 ... O'Neill broke a streak of 15 straight games with at least one 3-pointer.

27

OLE MISS 67, #13/10 KENTUCKY 59

FEB. 23, 2015 • OXFORD, MISS. (TAD SMITH COLISEUM)



Notables: UK dropped its third-straight game, the first time it has dropped three in a row since the 2011-12 season ... Harper charted her sixth double-double of the season ... Goss grabbed a career-high tying nine rebounds ... Loss snapped a six-game winning streak over Ole Miss.

58

#13/15 KENTUCKY 56, ARKANSAS 51

FEB. 26, 2015 • FAYETTEVILLE, ARK. (BUD WALTON ARENA)

UK 56 = 20-8, 9-6 SEC														
		Total	3-Ptr		Ret	cun	ds .							
++ Player		FG FGA	FG FGA	FT-FTA	Off	Def	Total	96	TP	4	TO	Blk	511	180
so Bishop, Azia	- 1	6-6	0-0	0-2	2	4	6	5	1.2	Ø	5	2	D.	31
oc O'Neill, Jennifer	4	5-14	1.4	0-0	0	7	7	1	11	O	4.	1	6	35
: I Goss, Brie	12.	5-9	1-4	0.0	2	4	.6	0	21	ū	A.	0	4	3.
15 Harper, Linnae	0	4-6	0-1	0-1	2	5	7	1	18	1	3	0.	1	2
zs. Epps, Makayia		2-7	0-1	0-0	1	2	3	0	4	A	0	0	0	3
as Goodin-Rogers, Kyvin	- 1	0-1	0-1	0-2	1	0	1	1.	0	0	-3	0	0	1
: A Sidney, Jelleah		0-0	0.0	0.0	O	1	1,	1	0	·u	D	0.	0	- 2
in Jennings, Alexis		2-6	B-1	3-4	0	4	-4	3	7	0	1	3	0	13
ream	-	1-7	0.0	1-1	0 2	3	3	5	-3	0	D	2	4	3
Totals		75-54	2-12	4-10	10	30	40	14	56	3	16	fy.	6	20
FT % 1st Half: 5-3 33-3%	2nd	half. 1	-22 50.0 1-6 16.7 1-7 42.9	No Gain	ne .	2-12	16	250						rlimo
FF 18 Har 1-0 10.7% FF 18 Har 1-1 10.7% ARKANSAS 51 • 16-11,	2nd	SEC Tittal	3-Ptr	My Gan	Ret	2-12 4-10	16 -20	D					6	3.2
I'M 14 Heff 1-0 10.7% FT 14 Heff 1-3 33.3% ARKANSAS 51 • 16-11,	2m2 2m2 6-9	SEC Tittal FG-FGA	3-Ptr	FT-FTA	Ret	1-12 4-10 Def	de Tot	PF	TP				Sti	3.2
JRG 1 18 Hoff 1-6 10 7% FT 2 18 Hoff 1-5 3 33 35 ARKANSAS 51 • 16-11, JACKSON, JASSICE	2m2	SEC Tittal FG-FGA B-25	3-Ptr FG-FGA 5-11	FT-FTA	Ret Off	2-12 4-10 Def	de Tot	PF 4	23	1	3	0	5ti	33
ARKANSAS 51 • 16-11, Player Discourse Wolff, Melissar WOLFF, Melissar	2nd 2nd 6-9	SEC Tittal FG-FGA 8-25 4-13	3-Ptr FG-FGA 5-11 0-0	FT-FTA 2-2 0-0	Ret Off 1	1-12 4-10 Def 4 8	de Tot	PF 4	23	1	3	0	5ti 1	31
JIG N. 151 NAW. 4-6 16-79 FT SETHAL 5-3 33-39 ARKANSAS 51 + 16-21, Player DO JACKSON, Jeograp To WOLFF, Melissa SE WOLFF, Melissa SE WOLFF, Melissa	2nd 2nd 6-9	SEC Tittal FG-FGA 8-25 4-13 1-1	3-Ptr FG-FGA 5-11 0-0 0-0	FT-FTA 2-2 0-0 3-3	Ret Off 1	1-12 4-10 Def 4 8 2	16 40 Tot 5 12 5	PF 4 1 3	23	1 4 0	3 1 2	0 20	5ti 1 0 0	3332
JPG N. Jat Hair. 4.6 16.7% FT N. Jat Hair. 5.3 33.3% ARKANSAS 51 • 16-21, in: Player to: JACKSON, Jessics TWOLFF, Mellissa 48 BOWEN, Jhasmin 12 BERYAA, Calli	2nd 2nd 6-9	SEC Tittal FG-FGA 8-25 4-13 1-1 3-8	3-Ptr FG-FGA 5-11 0-0 0-0 Z-4	FT-FTA 2-2 0-0 3-3 0-0	Ret Off 1 4 3	1-12 4-10 coun Def 4 8 2 3	16 40 Tot 5	PF 4 - 3 0	23 8 5 8	1402	to the for	00000	5ti 1 0 0 2	31 31 21 41
JPG N. 161 HAM. 4 6 16.79 The Mark 1 5 7 13 13 79 ARKANSAS 5 1 + 16-11, JP Player DO JACKSON, Jessice WOLFF, Mellissa BOWEN, Jhasmin BERNA, Calli BROOKS, Krisey	2nd 2nd 6-9	SEC Total FG-FGA 8-25-4-13 1-1 3-8 3-21	3-Ptr FG-FGA 5-11 0-0 0-0 2-4 1-9	FT-FTA 2-2 0-0 3-3 0-0 0-1	Ret Off 1 4 3 1	1-12 4-10 Def 4 8 2 3	10 de Tot 5 2 5 4 3	PF 4 1 3 0 2	23 8 5 8 7	14021	お子をおる	02001	5ti 1 0 0 2 1	31 31 31 41 41
JIG Nat Half 1-0 10 7% of 12 12 12 13 13 13 13 14 14 15 13 13 13 13 14 14 15 15 15 15 15 15 15 15 15 15 15 15 15	2nd 2nd 6-9	SEC Tittal FG-FGA 8-25 4-13 1-1 3-8	3-Ptr FG-FGA 5-11 0-0 0-0 Z-4	FT-FTA 2-2 0-0 3-3 0-0	Ret Off 1 4 3	1-12 4-10 coun Def 4 8 2 3	16 40 Tot 5	PF 4 - 3 0	23 8 5 8	1402	to the for	00000	5ti 1 0 0 2	31 31 41 41 41
JIG Nat Half 1-0 10 7% of 12 12 12 13 13 13 13 14 14 15 13 13 13 15 16 11, 15 16 11, 16 16 16 16 16 16 16 16 16 16 16 16 16	2nd 2nd 6-9	SEC Total FG-FGA 8-25-4-13 1-1 3-8 3-21 0-2	3-Ptr FG-FGA 5-11 0-0 0-0 2-4 1-9 0-1	FT-FTA 2-2 0-0 3-3 0-0 0-1 0-0	Ret Off 1 4 3 1 0	1-12 4-10 Def 4 8 2 3	100 mis Tot 5 12 5 4 3 1	F 4 1 3 0 2 1	23 5 8 7 0	INGNII	Seame of	020010	5ti 1 0 0 2 1 1	31 31 41 41 41
JIG II, act Nat. 1-6 10 7m; rf III state 1-5 10 327 ARKANSAS 51 * 16-11, less in the state 1-6 11, less in the state 1-6 1	2nd 2nd 6-9	SEC Total FG-FGA 8-25-4-13 1-1 3-8 3-21 0-2	3-Ptr FG-FGA 5-11 0-0 0-0 2-4 1-9 0-1	FT-FTA 2-2 0-0 3-3 0-0 0-1 0-0	Ret 0ff 1 4 3 1 0 1 0	1-12 4-10 Def 4 8 2 3 0	16 Tot 5 12 5 4 3 1 0	F 4 1 3 0 2 1	23 5 8 7 0	INGNII	Seame of	020010	5ti 1 0 0 2 1 1 0	33324
Jacky Souther, 6-6 10-79 ARKANSAS 51 • 16-11, Jacky Souther, 16-1	Zne	SEC Tittal FG-FGA 8-25-4-13 3-8 3-21 0-2 0-1 19-71 19-	1-6 16.7 7 42.9 3-Ptr FG-FGA 5-11 0-0 0-0 2-4 1-9 0-1 0-0 8-25 17 27 1 13 30.1 1-1 100	FT-FTA 2-2 0-0 0-1 0-0 0-0 0-0 0-0 0-0 0-0 0-0 0-0	Ret GM 1 4 3 1 0 0 7 7 17 17 17 17 17 17 17 17 17 17 17 17	1-12 4-10 Def 4 8 2 3 0 0 0	16 40 Test 5 12 5 4 3 1 0 7 37 26 52	PF 4 1 3 0 2 1 1	23 8 5 8 7 0 0	1402110	2000000	020010	5tt 1 0 0 2 1 1 0 0 5	31 31 21 40 40 11
JPC 9 Set 1497. 40- 10.79 ARKANSAS 51 • 16-11, JP Player JP Pl	Zno Zno 6-9 I i i i i i i i i i i i i i i i i i i i	SEC Tettal FG-FGA 8-25-4-13 1-13 3-8 3-21 0-2 0-1 19-71 thair 19 th	1-0 16.7 42.9 1-10 1-10 1-10 1-10 1-10 1-10 1-10 1-1	FT-FTA 2-2 0-0 0-1 0-0 0-0 0-0 0-0 0-0 0-0 0-0 0-0	Ret GM 1 4 3 1 0 0 7 7 17 17 17 17 17 17 17 17 17 17 17 17	2-12 4-10 Del 4 8 2 3 3 0 0 0 0 20 15 71 8-25	16 40 Test 5 12 5 4 3 1 0 7 37 26 52	PF 4 1 3 0 2 1 1 1 1 2 8 0 0 2 2	23 8 5 8 7 0 0	1402110	3 1 2 3 2 0 1	0200100	5tt 1 0 0 2 1 1 0 0 5 1 1 0 0 1 1 1 1 1 1 1 1 1 1 1	31 31 21 41
Jird N act Half	Zno Zno 6-9 I i i i i i i i i i i i i i i i i i i i	Sec Tenal 5 FG-FGA 8-25-4-13 1-1 3-8 3-21 0-2 0-1 19-71 19-71 19-71 None 41) End To	1-6 16.7 7 42.9 3-Ptr FG-FGA 5-11 0-0 0-0 2-4 1-9 0-1 0-0 8-25 17 27 1 13 30.1 1-1 100	FT-FTA 2-2 0-0 0-1 0-0 0-0 0-0 0-0 0-0 0-0 0-0 0-0	Ret GM 1 4 3 1 0 0 7 7 17 17 17 17 17 17 17 17 17 17 17 17	2-12 4-10 Del 4 8 2 3 3 0 0 0 0 20 15 71 8-25	10 55 12 55 1 1 0 7 7 37 1 26 53 63	PF 4 1 3 0 2 1 1 1 1 1 2 8 8 8 8 8 8 8 8 8 8 8 8 8	23 8 5 8 7 0 0	1402110 9	2000000	0 2 0 0 1 0 0	5th 1 0 0 2 1 1 0 0 5 1 1 0 0 0 0 0 0 0 0 0 0 0 0 0	31 31 21 40 40 11

Notables: UK won its fifth straight over Arkansas, including third in a row in Fayetteville ... Charted its school-record sixth straight 20-win season ... Three of UK's four seniors led UK in scoring ... UK held the Razorbacks to a season-low 26.8 percent and 51 points ... UK shot highest FG% since Dec. 12 vs. MTSU.








#13/15 KENTUCKY 67, #2/2 SOUTH CAROLINA 56

MARCH 1, 2015 • LEXINGTON, KY. (MEMORIAL COLISEUM)



Notables: UK won its fifth game over a top 25 team, including third over a top-10 team ... Snapped a three-game losing skid to USC in regular-season play ... Charted its sixth straight win in a home finale ... Held USC to a season-low 32.3 percent shooting ... UK's first win over the nation's No. 2 team ... First upset over a team ranked No. 1 or 2 in the AP poll since vs. top-ranked Tennessee in 2006.



#13/15 KENTUCKY 67, VANDERBILT 61

MARCH 5, 2015 • LITTLE ROCK, ARK. (VERIZON ARENA)

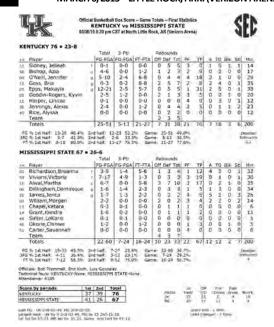
VA	MDERBILT 61 . 15-16													
		Total	3-Ptr		Bát	ċω»	âs .							
'n	Player	FG-FGA	FG-FGA	FT-FTA	Off	Def	Tot	PF.	TP	A	TO	Blk	Sti	100
21	Heather Bowe 1	2-3	0-0	0-0	0	1	1	3	4	3	1	1	D	- 20
22	Marqu'es Webb	5-8	0.0	B-13	2	3	5	2:	18	2	3	·D	6	28
01	Rebekah Dahiman a	3-12	2-8	2-3	1	9	10	5	10	2	3	10	3	36
16	Jasmine Jenkins a	5-9	0-0	2-3	3	1	4	4	12	0	4	1	1	36
41	Paris Kee u	5-13	6.0	0.40	0	2	2	1	10	5	2	2	0	35
07	Rachel Bell	1-2	1-2	0-0	0	0	0	1	3	0	D	0	0	1.5
11	A. Caron-Goudreau	1-2	0-0	0-1	0	10	0	3	2	0	4	0	0	18
26	Morgan Batey	1-5	0-0	0-0	n	4	4	0	2	2	0	0	0	22
ŵ.	Rayte'a Long	0.0	0.0	0.0	0	1	1	1	0	a	D.	3.	0	173
	Team	2.0	4.0		3	1	4	1	-	-	- 5			-
-	Totals	23-54	3-10	12-20	9	22	31	71	51	14	15	6.	4	200
KE	NTUCKY 67 * 22-8													
	.,,,,,,,,,,,,,,,,,,,,,,,,,,,,,,,,,,,,,,	Total	3.66			OWN		_				-11	mail	
	Eliyer	FG-FGA	FIFEGA		OH	Def	Test	PF	TP	A		Bik	Sti	
ia M	Flayer Sidney, Jelleah	FG-FGA	FIF FGA	0-0	GH.	Def 4	Test S	3	0	1	3	0	1	16
li Si	Flayer Sidney, Jellesh Bishop, Azia	0-2 0-3	0-0 D-0	0-0 1-2	1 6	0 4 0	Tec 5	3	0	1	200	0 2	10	16
17 50	Flayer Sciney, Jelleati Bishop, Azia O'Nell, Jennifer	0-2 0-3 6-17	0-0 0-0 0-10	0-0 1-2 3-5	0H 1 6 1	4 0 3	Tec 5 6 4	3 4	19	1	UN NO EN	2 0	8 0	18
12 50 50 51	Figure Signey, Jelleati Bishop, Azia O'Nelli, Jennifer Goss, Bria	0-2 0-3 6-17 3-9	0:0 0:0 0:0 4-10 0:3	0-0 1-2 3-5 2-2	1 6 1 0	0 3 5	To: 5 6 4 5	3 4 1 2	19	1 1 1	Summer	0 200	8 0	16 18 36 36
12 50 00 12 0	Filipet Sidney, Jelleati Bistop, Azia O'Nelli, Jennifer Goss, Bria Epps, Makayia	0-2 0-3 5-17 3-9 3-6	0:0 0:0 0:0 0:10 0:3 0:0	0-0 1-2 3-5 2-2 2-4	6 1 0 0	4 0 3 5 5	Tac 5 6 4 5 5	3 4 1 2 0	19 8	1 1 1 5	WELLINE W	00000	8 0 1 0	16 18 36 36 28
17 50 00 17 00	Player Sciney, Jeffesti Bistop, AZIa O'Nell, Jennifer Goss, Bria Epps, Makayia Goodin-Rogers, Kyvin	0-2 0-3 6-17 3-9 3-6 1-1	0-0 0-0 0-10 0-3 0-0 0-0	0-0 1-2 3-5 2-2 2-4 0-0	6 1 0 0 0	0 3 5 5 1	Tot 6 4 5 5 1	3 4 2 0 4	19 8 8 7	111150	GWELLINE	000000	0 1 0 0	16 18 36 36 28
1.7 50 1.8 1.8 1.8 1.8 1.8 1.8	Escet Sidney, Jelleat Bishop, Azia O'Nelli, Jennifer Goss, Bria Epps, Makayia Goodin-Rogers, Kyvin Harpar, Linnae	0-2 0-3 6-17 3-9 3-6 1-1 9-15	0-0 0-0 0-0 0-10 0-3 0-0 0-0 0-0	0-0 1-2 3-5 2-2 2-4 0-0 0-1	0 0 0 0 4	0 3 5 5 1 3	Tot 5 6 4 5 5 1 7	3 4 1 2 0 4 1	19 8 8 7 18	1111502	W CHANGE	0200000	801001	16 18 36 36 28 11 26
12 22 22 22 22 22 22 22 22 22 22 22 22 2	Player Skinky, Jellesti Bistop, Azia ("Neill, Jennier Goss, Bris Epps, Makayia Goodin-Rogers, Kyvin Harpier, Linnae Jennings, Alexis	0-2 0-3 6-17 3-9 3-6 1-1 9-15 2-4	0:0 0:0 0:0 0:10 0:3 0:0 0:0 0:0	0-0 1-2 3-5 2-2 2-4 0-0 0-1 5-7	0 0 0 4 0	Def 4 0 3 5 5 1 3	Tot 5 6 4 5 5 1 7 0	34120417	19 8 8 7 18 9	11115020	DWGWGWW	0 2 0 0 0 0 1	10010011	16 18 36 36 28 11 26 14
12 22 22 22 22 22 22 22 22 22 22 22 22 2	Eiger Sünsy, Jellesh Bishop, AZia O'Nell, Jennifer Goss, Bria Epps, Makayla Goodin-Rogers, Kyvin Harper, Linnings, Alexis Rice, Alexis Rice, Alexis	0-2 0-3 6-17 3-9 3-6 1-1 9-15	0-0 0-0 0-0 0-10 0-3 0-0 0-0 0-0	0-0 1-2 3-5 2-2 2-4 0-0 0-1	0 0 0 4 0 1	Def 4 0 3 5 5 1 3 0 3	Tac 5 6 4 5 5 1 7 0 4	3 4 1 2 0 4 1	19 8 8 7 18	1111502	W CHANGE	0200000	801001	16 18 36 36 28 11 26
KE 11 50 11 11 11 11 11 11 11 11 11 11 11 11 11	Player Skinky, Jellesti Bistop, Azia ("Neill, Jennier Goss, Bris Epps, Makayia Goodin-Rogers, Kyvin Harpier, Linnae Jennings, Alexis	0-2 0-3 6-17 3-9 3-6 1-1 9-15 2-4	FG FGA 0-0 0-0 0-10 0-3 0-0 0-0 0-2 0-0	0-0 1-2 3-5 2-2 2-4 0-0 0-1 5-7	0 0 0 4 0 1 2	0 3 5 5 1 3 0 3 2	Tot 5 6 4 5 5 1 7 0	341204173	19 8 8 7 18 9	11150200	POWDWOMEN	0 2 0 0 0 0 1	0 1 0 0 1 4 0	16 18 36 28 11 26 14
LI SE	Filter Sidney, Jetleet Sidney, Jetleet Sidney, Jetleet Sidney, Azia O'Neil, Jennele Goss, Brain Goss, Brain Goss, Brain Goss, Brain Goss, Brain Goss, Brain Goss,	FG-FGA 0-2 0-3 6-17 3-9 3-6 1-1 9-15 2-4 1-5 25-62 25-62	FIT FGA 0:0 0:0 0:10 0:3 0:0 0:0 0:0 0:0 0:0 0:0 0:	0-0 1-2 3-5 2-2 2-4 0-0 0-1 5-7 0-0	0 0 0 4 0 1 2	Def 4 0 3 5 5 5 1 3 0 3 2 26 5 6 6 6 6 7	Too 5 6 4 5 5 1 7 0 4 4 1 4 1 4 6 2 6	3 4 1 2 0 4 1 2 3 20 34	19 8 8 7 18 9 2	11150200	POWDWOMEN	0 2 0 0 0 0 0 1 1	0 1 0 0 1 4 0	16 18 36 36 28 11 26 14 15
LI TO THE LITTLE PARTY OF	Filter Sidniky, Jellesht Sidniky, Jellesht Sidniky, Jellesht Sistrop, Azia O'Neill, Jennifer Goss, Bria Spp, Metayla Goodin-Rogert, Kyvin Medical Condin-Rogert, Metayla Rogert, Metayla Roger	FG-FGA 0-2 0-3 6-17 3-9 3-6 1-1 9-15 2-4 1-5 25-62 25-62 25-62 25-62 25-62 25-62	FIT FGA 0:0 0:0 0:10 0:3 0:0 0:0 0:0 0:0 0:0 0:0 0:	0-0 1-2 3-5 2-2 2-4 0-0 0-1 5-7 0-0	0 0 0 4 0 1 2 15	Def 4 0 3 5 5 5 1 3 0 3 2 26 5 6 6 6 6 7	Too 5 6 4 5 5 1 7 0 4 4 1 4 1 4 6 2 6	3 4 1 2 0 4 1 7 3 20 3 5	19 8 8 7 18 9 2	1 1 1 5 0 2 0 0 11	POWDWOMEN	0 2 0 0 0 0 0 1 1	1 0 0 1 0 0 1 1 0 0	16 18 36 36 28 11 26 14 15
LI TO THE SEA	Filter Sidniky, Jellesht Sidniky, Jellesht Sidniky, Jellesht Sistrop, Azia O'Neill, Jennifer Goss, Bria Spp, Metayla Goodin-Rogert, Kyvin Medical Condin-Rogert, Metayla Rogert, Metayla Roger	FG FGA 0-2 0-3 6-17 3-6 1-1 9-15 2-4 1-5 25-62 2 shall 3 c hall 3	FIT FGA 0:0 0:0 0:0 0:3 0:0 0:0 0:0 0:0 0:0 0:	0-0 1-2 3-5 2-2 2-4 0-0 0-1 5-7 0-0	0/1 6 1 0 0 0 0 4 0 1 2 15	Def 4 0 3 5 5 5 1 3 0 3 2 26 5 6 6 6 6 7	Tot 5 6 4 5 5 1 7 0 0 4 4 1 4 1 4 0 2 6 6 1 1	3 1 2 0 4 1 2 3 3 20	0 1 19 8 8 2 18 9 2	11150200	225210101	0 2 0 0 0 0 0 1 1	1 0 0 1 0 0 0 1 4 0	16 18 36 36 28 11 26 14 15

Notables: UK won its ninth straight over Vanderbilt ... UK jumped out to a 16-2 lead to start the game, behind 10 early points from Harper ... VU closed the half on a 20-8 run to take a 25-24 lead into the locker room ... O'Neill scored 16 of her game-high 19 points in the second half ... Hit a game-high four 3s, including three in the second half ... Bishop tied her second high with six offensive boards.



#12/11 KENTUCKY 76, #11/13 MISSISSIPPI STATE 67

MARCH 6, 2015 • LITTLE ROCK, ARK. (VERIZON ARENA)



Notables: UK won its ninth straight over MSU ... Epps' 31 points were the second-most in a UK SEC Tournament game ... UK used a 30-6 run to claw back from a 15-point second-half deficit with 15:18 to go, the 10th-largest comeback in school history.



#5/5 TENNESSEE 75, #12/11 KENTUCKY 64

MARCH 7, 2015 • LITTLE ROCK, ARK. (VERIZON ARENA)

KENTUCKY 64 . 23-9														
	,	Total	3-Per		100	nun								
									-			-	201	
re Player	_		FGIFGA				Tot	DE	TP	A		Bik	Sti	180
Sidney, Jelleah	1	1-2	D-0	0-0	3	2	5	4	3	0	0	0.0	1	1.7
se Bishop, Azia	5	0-3	0-0	0-0	1	1	6	1		q		0	0	3.5
ic O'Neill, Jennifer	6	5-10	1.3		4	3		5	11	2	4		0	78
Goss, Bria	9	5-14	0-2	2-3	2	2	5	3	16	5	3	0	3	36
Epps, Makayla	diam'r	1-7	1-3	1-2	2	0	2	1	4	1	0	0	2	17
s Goodin-Rogers, Ky Harper, Linnae	Ag1	7-20	1-3	0-0	3	2	5	1	15	0	0	D	4	32
		1-6	0-0	2-2	12	3	5	1	15	0	2	0	0	3
is Jennings, Alexis		1-6	0-0	0.0	1	0	1	0	2	0	D.	0	0	38
Rice, Alyssa Team		1.1	6.0	mo.	2	3	1	Q.	- 4	q	D.	-0.	0	
Totals		26-76	5-17	7.0	20	18	38	40	54	7	15	5	27	200
Lindia														
	I AM ZN		10 30,0	Gan	reg .2	6:76 5:17 7:9	34 29 77	2% 4% 8%	,		Jas		-	Hou
IFG % 1et Half 2-7 26 FT % 2et Half 0-0 0	I AM ZN	Shaft 3	-10 30.0	Gan IV. Gan	Ret	6-76 5-17 7-9	34 29 77	,2% ,4%	тр	1	10		100	1.3
TENNESSEE 75 • 27-	I AM ZN	Shaft 3	3-Ptr	Gan IV. Gan	Ret	6:76 5:17 7:9 min Del	34 29 77 rds Test	2% After B%	Ĭ	E		Bit.	100	1.3
TENNESSEE 75 • 27- Payer Burdlick, Cierra Graves, Bashdara	10% 2n	Titali FG-FGA B-14 1-5	3-Ptr Fra-FGA 2-3 0-0	FT-FTA 2-2 4-6	Ret Off	5-17 7-9 min Def	34 29 77 rds Test 11	24 A 1	TP 20 6	A 3 5	TO 5	Bik L	Sti 1	1.3 14 31 30
IFG % 1et Half 2-7 26 FT % 2et Half 0-0 0 TENNESSEE 75 ■ 27-	1 6% 2m	Tetal FG-FGA B-14	3-Ptr FG-FGA 2-3	FT-FTA	Ret OH 2 4	6-76 5-17 7-9 Def 9 5	34 29 77 de Test 11 9 7	25 AT 1 2	TP 20 6 13	A 3 5 2	TO 5 4 4	Bile 2	5ti 1	1.3 30 30 22
JPG % 14 NAV 2-7 26 FT % 24 NAV 2-7 2-7 2-7 2-7 2-7 2-7 2-7 2-7 2-7 2-7	16% Zh 10% Zh	Tmai FG-FGA B-14 1-5 5-14 1-7	3-Ptr FG-FGA 2-3 0-0 3-5 1-4	FT-FTA 2-2 4-6 0-0 6-6	Ret OH 2 4 1 0	5-76 5-17 7-9 Def 9 5	34 29 77 ds Tot 11 9 7 2	25 A 1 1 2 0	TP 20 6 13 9	A 3524	TO 5 4 4 D	BIL 2 10	5ti 1 8 1 0	1.3 30 20 35
ITG W, Jot Hair. 2-7 20 ITT M, 2d Hair. 0-0 0 ITENNESSEE 75 = 27-	4	Tmai FG-FGA B-14 1-5 5-14 1-7 3-7	3-Ptr FG-FGA 2-3 0-0 3-5 1-4 2-4	FT-FTA 2-2 4-6 0-0 6-6 4-4	Ret OH 2 4 1 0	5-1/ 7-9 Def 9 5 6 2	34 29 77 Test 11 9 7 2 0	25 A 1 74 O 4	TP 20 6 13 9 12	435240	TO 5 4 4 D 3	BIE 2 2 0 0	5ti 1 0 2	33 30 27 35 32
ING By Jot Half 2-7 20 FT B. 2d Half 0-0 0 TTENNESSEE 75 × 27- Experience of Burdlok, Clerra 22 Graves, Bashaara Reymilds, Jurdan Massengale, Artel 24 Carter, Audraya Moore, Nia	4	Total 7 Total 7 FG-FGA 8-14 1-5 5-14 1-7 3-7 2-2	3-Pb FG-FGA 2-3 0-0 3-5 1-4 2-4 0-0	FT-FTA 2-2 4-6 0-0 6-6 4-4 2-2	Ret Off 2 4 1 0 0	5-17 7-9 Def 9 5-6 2 0 2	34 29 77 Test 11 9 7 2 0 2	PF 4 1 2 0 4 1	TP 20 6 13 9 12 6	4352400	10 5 4 4 0 3 0	BIL 2 2 0 0 2	5ti 1 0 2 0	30 30 22 35 32 31
JEG N. Jot Hair. 2-7 20 FT N. LER HAIR. 2-7 2	4	Titali FG-FGA B-14 1-5 5-14 1-7 3-7 2-2 0-0	3-Ptr FG-FGA 2-3 0-0 3-5 1-4 2-4 0-0 0-0	FT-FTA 2-2 4-6 0-0 6-6 4-4 2-2 0-0	Ret 0 0 0 0 0 0 0	5-76 5-17 7-9 Def 9 5-6 2 0	34 29 77 11 9 7 2 0 2 0	PF 4 1 7 0 4 1 0	TP 20 6 13 9 12 6 0	A 3524000	TO 5 4 4 0 3 0 0	BIL 2 10020	5ti 1 0 2 0 0	31 30 32 31 31 0+
ITG is to Hair. 27 28 TENNESSEE 75 * 27- TENNESSEE	4	Total 7 Total 7 Total 7 Total 7 FG-FGA 8-14 1-5 5-14 1-7 3-7 2-2 0-0 4-5	3-Ptr FG-FGA 2-3 0-0 3-5 1-4 2-4 0-0 1-1	FT-FTA 2-2 4-6 0-0 6-6 4-4 2-2 9-0 0-0	Ret 00 0 0 0 0 0 0 0 0 0 0 0 0 0 0 0 0 0	5-76 5-17 7-9 Def 9 5-6 2 0 4	34 29 77 de Trat 11 9 7 2 0 2 0 7	PF 4 1 7 0 4 1 0 2	TP 20 6 13 9 12 6 0 9	A 35240000	10 5 4 4 0 3 0 0 2	BIL 2 400200	5ti 1 8 1 0 2 0 0 0	33 30 27 35 32 11 0+ 21
JEG B. Et Half. 2-7 20 TENNESSEE 75 × 27- TENNESSEE	4	Titali FG-FGA B-14 1-5 5-14 1-7 3-7 2-2 0-0	3-Ptr FG-FGA 2-3 0-0 3-5 1-4 2-4 0-0 0-0	FT-FTA 2-2 4-6 0-0 6-6 4-4 2-2 0-0	Ret CH 2 4 1 0 0 0 0	5-76 5-1) 7-9 5-6 2 0 4 0	34 29 77 de Tat 11 9 7 2 0 7 0	PF 4 1 7 0 4 1 0	TP 20 6 13 9 12 6 0	A 3524000	TO 5 4 4 0 3 0 0	BIL 2 10020	5ti 1 0 2 0 0	33 30 22 35 32 31 0+ 21
ITG is to Hair. 27 28 TENNESSEE 75 * 27- TENNESSEE	4	Total 7 Total 7 Total 7 Total 7 FG-FGA 8-14 1-5 5-14 1-7 3-7 2-2 0-0 4-5	3-Ptr FG-FGA 2-3 0-0 3-5 1-4 2-4 0-0 1-1	FT-FTA 2-2 4-6 0-0 6-6 4-4 2-2 9-0 0-0	Ret 00 0 0 0 0 0 0 0 0 0 0 0 0 0 0 0 0 0	5-76 5-17 7-9 Def 9 5-6 2 0 4	34 29 77 de Trat 11 9 7 2 0 2 0 7	PF 4 1 2 0 4 1 0 2 0	TP 20 6 13 9 12 6 0 9	A 35240000	10 5 4 4 0 3 0 0 2	BIL 2 400200	5ti 1 0 2 0 0 0 0 0	33 30 27 35 32 11 0+

Notables: UK dropped its fourth straight to the Lady Vols ... Eleven of UK's 15 turnovers came in the first half ... UK's 12 steals were the most against a UT opponent of the season ... Goss led UK in scoring for the first time this season.

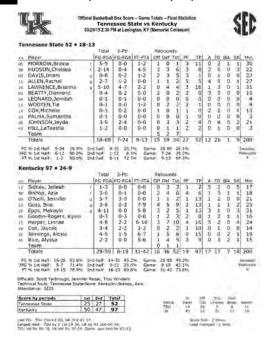






#11/11 KENTUCKY 97, TENNESSEE STATE 52

MARCH 20, 2015 • LEXINGTON, KY. (MEMORIAL COLISEUM)



Notables: UK used a 26-4 run in the first half and never looked back ... UK held TSU to 26.1%, the lowest for any opponent of the season, while also forcing the Lady Tigers into 26 turnovers with a season-high 18 steals ... Harper charted her seventh double-double of the season, while Coe came off the bench for a career-high 10 points in just 14 minutes ... Sidney's five steals tied UK's NCAA Tourney record.



DAYTON 99, #11/11 KENTUCKY 94

MARCH 22-, 2015 • LEXINGTON, KY. (MEMORIAL COLISEUM)

Dayton 99 • 27-6													
-1	Total	3+Pt/		RM	осил	39-							
re Player	FG-FGA	FG-FGA	FT-FTA	Off	Def.	Tot	DE	TP	A	70	BIK	58	185
21 MALOTT, Ally	9-13	3-4	7-7	0	13	13	3	28	-2	6	0	D	-3
13 CORNELIE, Jodle c	4-6	0.0	1:4	- 2	6	8	15	9	2	D	5	0	2
se BURDETTE, Jenna a	3-5	0-1	1-1	0	2	2	5	- 7	- 2	-5	-0	- 3	- 2
21 AUSTRIA, Kelley a	4-11	3-6	6-6	.0	4	4	4	17	3	3	3	.0	3
20 HOOVER, Andrea c	1-4	1-2	2-2	- 0	1	1	5	5	n	3	0	D	- 2
UT DEANE, Amber	6-10	4-5	7-7	0	4	4	4	23	14	-2	D	0	2
as JOHNSON, Tiffeny	0-0	0.0	4-4	Ö	1	1	2	- 4	- 3	3.	-0	10	1
11 LAYFIELD, Javonna	0.0	0.0	0-0	0	0	0	1	0	(1)	1 A	D.	0	
SU GRANT-ALLEN, Saicha	3-4	0.0	0.0	1	4	8	2	- 6	ñ	- 6	0	0	1
Team	27.79	4.4	- 0	2	2	4			- 44			"	14
Totals	30.53	11-18	28-31	-5			31	99	15	24	9	1	20
Kentucky 94 = 24-10			MG Gan	Mar 2		-							
	Total	S-Ptr		Ret	muco	16		Tel		TO	me	EHI	
is Player	IG TGA	FEFEA	AT-ITA	Ret	Def :	de Tot	PF	TP			mis.	Sti	N
Player 10 Sidney, Jelleah	1G-7GA 4-10	TG-FGA	AT-ITA	Ret Off	Def 2	Tot 3	PF 5	- 9	1	D	0	-3	14 7
Pieyer Si Sittney, Jelleah r Rice, Alyssa	4-10 2-6	1-2 5-0	7T-MA 0-0 3-5	Ret Off	Def :	16 Tax 3 4	pr 5	9.7	1	0	2	5	N 7
Player Si Sidney, Jelleahi r RRC, Alyssa co O'Neil, Jennifer	1G-7GA 4-10	1-2 5-0 0-3	AT-ITA	Ret Off 1 2 2	Def 2	16 Tax 3 4 6	PF 5 2 4	7	0 1	000	20	5	N 213
Pleyer Sidney, Jelleah Refley, Jelleah Refley, Jennier O'Neil, Jennier Goss, Bria	4-10 2-6 5-16 4-9	1-2 5-0	0:0 3:5 6-9	Ret Off	Def 2	16 Tax 3 4	pr 5 2 4 3	9.7	0 1	0	0 2 0 0	9 5 0	N 7 1 3 3
Pieyer Sitney, Jelleah Rice, Alyssa O'Nell, Jennifer Gosf, Bria Epp, Makayia a	4-10 2-6 5-16	1-2 5-0 0-3 1-3	0-0 3-5 6-9 3-6	Ret Off 1 2 2 2	Def 2 2 4 1	1 4 6 3	PF 5 2 4	9 7 16 12	10111	2000	20	5	Nonnan
Pieyer Si Sinney, Jelleah Rice, Alyssa O'Nelli, Jennifer Gost, Bria Epps, Makayle Good, Repers, Kyvin	1G-FGA 4-10 2-6 5-16 4-9 12-21 0-2	1-2 5-0 0-3 1-3 2-3 0-1	0:0 3:5 6:9 3:6 3:5 4:4	Ret 0# 1 2 2 2 0 3	Def 2 2 4 1 1 1 1	Tot 3 4 6 3 1 4	PF 524173	9 7 16 12 29 4	0 1	000004	02005	505010	213331
Pieyer Siftney, Jelleah Rice, Alyssa O'O'Nell, Jennifer Signey, Bria Eppy, Makayla Goodin-Ropers, Kyvin Harpec, Unnaer	1G-FGA 4-10 2-5 5-16 4-9 12-21 0-2 3-8	1-2 5-0 0-3 1-3 2-3 0-1 0-1	0:0 3:5 6:9 3:6 3:5 4:4 3:6	Ret Off 1 2 2 2 0 3 5	Def 2 2 4 1 1 1 7	16 3 4 6 3 1 4 12	N 5241733	7 16 12 29 4	10111114	SHOOD	02001	5050707	Nonana and
Pieyer Siftney, Jelleah Rice, Alyssa O'O'Nell, Jennifer Signey, Bria Eppy, Makayla Goodin-Ropers, Kyvin Harpec, Unnaer	1G-FGA 4-10 2-6 5-16 4-9 12-21 0-2	1-2 5-0 0-3 1-3 2-3 0-1	0:0 3:5 6:9 3:6 3:5 4:4	Ret 0# 1 2 2 2 0 3	Def 2 2 4 1 1 1 1	Tot 3 4 6 3 1 4	PF 524173	9 7 16 12 29 4	101111	0002041	0200110	505010	Nonana and
Pieyer Sinney, Jelleah Sinney, Jelleah Sinney, Jelleah Sinney, Jelleah Sin Rose, Alyssa O'Neell, Jennifer Sin Gosdi, Bria Sin Gosdin-Rogers, Kyvin Harper, Linnae Jennings, Alexis	1G-FGA 4-10 2-5 5-16 4-9 12-21 0-2 3-8	1-3 5-0 0-3 1-3 2-3 0-1 0-1 0-0	0:0 3:5 6:9 3:6 3:5 4:4 3:6	Ret 0# 1 2 2 2 0 3 5 0	Def 2 2 4 1 1 1 7 1 0	1 4 6 3 1 4 12 1 0	N 5241733	7 16 12 29 4	104111141	0002041	0200110	5050707	No. of Contrast of
11 Beyer 12 Sintey, Jelleah 1 Sintey, Makayya 1 Sintey, Makayya 1 Sintey, Makayya 1 Jennings, Alexis Toam Toals 1 Jennings, Alexis Toam Toals 1 Sintey	#GFGA 4-10 2-5 5-16 4-9 12-21 0-2 3-8 3-4 33-76 chalf: 11 half: 14 m. Hobert ky-None	1-2 5-0 0-3 1-3 2-3 0-1 0-1 0-0 4-13 4-25 4-25 50 therefore	77-17A 0-0 3-5 6-9 3-6 3-5 4-4 3-6 2-3 24-38	Ret 0# 1 2 2 2 0 3 5 0 0 0 15 15	Def 2 2 4 1 1 1 7 1 0 19 18-78 4-13 (4-38	100 34 66 31 1 4 12 1 1 0 34 1 30 30	N 5 2 4 1 3 3 3 3 3 25 34 88	9 16 12 29 4 9 8	104111141	00000444	02001100	50 10 20	M 2 1 3 3 3 3 3 1 2 2 1 1 1 9
II Fleyer 15 Sidney, Jelleshi 1 15 Sidney, Jelleshi 1 17 Ricc, Alyssa 2 10 O'Nell, Jernifer 11 16 Cost, Bha 3 28 Epps, Makayis 12 18 Epps, Makayis 12 18 Jennings, Alcola 1 19 Jennings, Alcola 1 10	8G-YGA 4-10 2-5 5-15 4-9 12-21 0-2 3-8 3-4 33-76 2-1411 11 1-1411	1-2 5-0 0-3 1-3 2-3 0-1 0-1 0-0 4-13 4-25 4-25 50 therefore	77-17A 0-0 3-5 6-9 3-6 3-5 4-4 3-6 2-3 24-38	Ret 0# 1 2 2 2 0 3 5 0 0 0 15 15	Def 2 2 4 1 1 1 7 1 0 19 18-78 4-13 (4-38	100 34 66 31 1 4 12 1 1 0 34 1 30 30	N 5 2 4 1 3 3 3 3 3 25 34 88	9 16 12 29 4 9 8	101111111111111111111111111111111111111	00000444	02001100	50 10 20	18 2 1 3 3 3 3 3 1 2 1 1 9
11 Player 12 Sintay, Jelleah 1 1 1 1 1 1 1 1 1 1 1 1 1 1 1 1 1 1 1	# 10 2-6 5-16 4-9 12-21 0-2 3-8 3-4 33-76 1-4 11 1-	FG-FGA 1-2 5-0 0-3 1-3 2-3 0-1 0-1 0-1 4-13 -15 425 -12 501 interine	77-17A 0-0 3-5 6-9 3-6 3-5 4-4 3-6 2-3 24-38	Ret 0# 1 2 2 2 0 3 5 0 0 0 15 15	Def 2 2 4 1 1 1 7 1 0 19 18-78 4-13 (4-38	54 6 3 1 4 6 3 1 1 2 1 1 0 3 4 1 3 0 5 3 5 3	PF 5 2 4 3 7 3 3 3 3 3 3 3 3 3 3 3 3 3 3 3 3 3	9 7 16 12 29 4 9 8	101111111111111111111111111111111111111	00020411	0 2 0 0 1 1 0 0 4	5 0 1 0 2 0 0 11	18 2 1 3 3 3 3 3 1 2 1 1 9

Notables: Dayton's Kelly Austria hit a 3-pointer with 1:08 to go, giving Dayton a 90-87 lead it would not relinquish ... O'Neill responded with two free throws but DU's Amber Deane hit a 3 with 24 seconds to go ... UK's senior class concluded their careers as the winning class in school history ... Dayton's 57 percent FG% and 3-pt FG% were the best by a UK opponent this season.





DEPARTED SENIORS

#50 AZIA BISHOP • C • 6-3 • TOLEDO, OHIO (START HS)



Played in 134 games with 30 starting assignments ... Ended her career ranking fourth on UK's career blocks list with 152, tied for fourth on UK's all-time games played list (134) and ninth in blocks per game (1.15) ... Had five career double-doubles ... Averaged 6.3

points (seventh on the team) and 5.5 rpg (second on the team) as a senior ... Had eight double-digit scoring games and pulled down double-digit rebounds four times ... Led UK in scoring in UK's last two regular-season games in 2014-15 with 12 points at Arkansas and 11 points vs. No. 2 South Carolina ... Led the team and ranked third in the SEC in blocks per game with 1.6 (53) ... Her 53 blocks tied for fourth on UK's single-season list with Valerie Still (1980-81) ... Member of the SEC Winter Sports Academic Honor Roll ... Graduated in May of 2015

CAREER HIGHS

Points:	17 vs. LSU 1/27/13
FGM:	7, three times, last at Duke 12/21/14
FGA:	12 vs. Belmont 12/14/14
FTM:	6 vs. Northeastern 11/17/11
FTA:	10 vs. Northeastern 11/17/11
3FGM:	2 vs. Central Michigan 11/17/13
3FGA:	2, seven times, last at Georgia 1/30/14
O-Rebounds: 7	, twice, last vs. Georgia Southern 11/13/13
D-Rebounds:	8 vs. USF 11/29/14
Total Rebounds	: 12, twice, last vs. Belmont 12/14/14
Assists:	3, four times, last at Alabama 1/2/15
Blocks:	6 vs. Tennessee State 12/28/14
Steals:	5 vs. Jacksonville State 11/15/11
Minutes:	30 vs. Texas A&M 2/19/15

with a degree in social work and is currently playing professional basketball in Turkey.



AZIA BISHOP'S CAREER STATS

Year	GP-GS	MIN	FG-FGA	PCT	3FG-FGA	PCT	FT-FTA	PCT	OFF-DEF	TOT-AVG	PF-FO	Α	TO	BLK	ST	PTS-AVG
2011-12	32-1	362-11.3	63-133	.474	3-10	.300	27-64	.422	54-54	108-3.4	79-2	8	40	31	23	156-4.9
2012-13	34-0	404-11.9	48-129	.372	4-20	.200	25-55	.455	52-56	108-3.2	72-3	15	39	27	15	125-3.7
2013-14	35-5	552-15.8	72-166	.434	6-16	.375	34-84	.405	85-101	186-5.3	87-2	16	31	41	18	184-5.3
2014-15	33-24	702-21.3	89-164	.543	0-3	.000	29-72	.403	85-97	182-5.5	105-6	19	68	53	31	207-6.3
TOTAL	134-30	2020-15.1	272-592	.459	13-49	.265	115-275	.418	276-308	584-4.4	343-13	58	178	152	87	672-5.0

#13 BRIA GOSS • G • 5-10 • INDIANAPOLIS, IND. (BEN DAVIS HS)

Points:



Started in 119 of 134 career games, including 33 straight ... Tied for fourth on UK's career list for games played with 134 ... Ended her career ranking 17th on UK's all-time scoring list with 1,318 career points and fourth on UK's career list for free throws made (398) and

FT percentage (.819) ... Hit a school-record 31 consecutive free throws in 2015 (over nine games) before missing one vs. Tennessee in the SEC Tournament ... Her 90.1 free throw percentage set a new school mark for free throw percentage in a single season in 2013-14 ... Named to the prestigious Allstate WBCA Good Works Team and SEC Community Service Team in 2015 for her service to the community ... Named to the SEC Winter Sports Academic Honor Roll ... Named the 2012 SEC Freshman of the Year by AP, Coaches and College Sports Madness ... All-SEC Freshman Team by AP and Coaches in 2012 ... First-Team Full Court Freshman All-American in 2012 ... Four-time SEC Freshman of the Week in 2012 ...

CAREER HIGHS

FUIILS.	23 V3. Granibing State 12/23/13
FGM:	8 at Georgia 1/18/12
FGA:	17, twice, last at Georgia 1/18/12
FTM:	12 vs. Grambling State 12/29/13
FTA:	12, four times, last vs. Oklahoma 11/28/14
3FGM:	3, seven times, last vs. Lipscomb 11/21/13
3FGA:	7, two times, last vs. Tennessee 3/7/15
O-Rebounds:	5, four times, last vs. Grambling St. 12/29/13
D-Rebounds:	6 vs. Wright State 3/22/14
Total Reboun	ds: 9, three times, last vs. Tenn. St. 3/20/15
Assists:	7 vs. Morehead State 11/19/14
Blocks:	2 vs. Baylor 12/6/13
Steals:	6 vs. Arkansas-Pine Bluff 12/11/11
Minutes:	49 vs. Baylor 12/6/13

23 vs. Gramhling State 12/29/13

Known for her willingness to take charges ... Known for her ability and willingness to take a charge ... Took a combined 51 charges in her final two seasons at UK ... Graduated in May of 2015 with a degree in communication.



BRIA GOSS' CAREER STATS

Year	GP-GS	MIN	FG-FGA	PCT	3FG-FGA	PCT	FT-FTA	PCT	OFF-DEF	TOT-AVG	PF-FO	Α	TO	BLK	ST	PTS-AVG
2011-12	35-35	928-26.5	126-339	.372	34-103	.330	98-134	.731	64-77	141-4.0	75-1	52	62	2	50	384-11.0
2012-13	36-22	883-24.5	102-265	.385	28-100	.280	86-102	.843	54-51	105-2.9	65-0	44	55	4	57	318-8.8
2013-14	35-34	949-27.1	99-250	.396	32-90	.356	127-141	.901	50-93	143-4.1	72-2	46	39	10	39	357-10.2
2014-15	28-28	795-28.4	77-192	.401	18-73	.247	87-109	.798	45-66	111-4.0	65-1	34	47	8	40	259-9.3
ΤΟΤΑΙ	134-119	3555-26 5	404-1046	386	112-366	306	398-486	.819	213-287	500-3.7	277-4	176	203	24	186	1318-9 8





Played in 78 career games with 15 starting assignments, including her final six games ... Over the final 14 games of her senior season, she totaled 64 rebounds in 277 minutes of play, an outstanding ratio ... Collected a career-high five assists and five steals in UK's

win over Tennessee State in the first round of the 2015 NCAA Tournament ... Her five steals tied UK's NCAA Tournament record with Victoria Dunlap vs. Liberty (3/20/2010) ... Netted a career-high tying nine points vs. Dayton the NCAA Tournament second round ... Had a career-high 13 rebounds in double overtime win vs. No. 13 Mississippi State (2/12/15) in a new career-high 27 minutes on the floor ... As a junior, tied for second on the team in steals with 41 despite averaging just 10.6 minutes per game ... Also was third on the team in blocks with 25 ... Played a 20 minutes in UK's Sweet 16 victory over Delaware in 2013, grabbing four rebounds and playing terrific defense against the Blue Hens' All-American Elena

CAREER HIGHS

Points:	9 vs. Bradley 11/27/13
FGM:	4 vs. Bradley 11/27/13
FGA:	9 vs. Ole Miss 2/13/14
FTM:	4 at Wagner 11/10/13
FTA:	6 vs. Ole Miss 2/13/14
3FGM:	1, eight times, last at Ole Miss 2/23/15
3FGA: 3, three t	imes, last vs. Georgia Southern 11/13/13
O-Rebounds:	5, two times, last vs. Tennessee 1/29/15
D-Rebounds:	9 vs. Mississippi State 2/12/15
Total Rebounds:	13 vs. Mississippi State 2/12/15
Assists:	5 vs. Tennessee State 3/20/15
Blocks:	3 vs. ETSU 12/15/13
Steals:	5 vs. Tennessee State 3/20/15
Minutes:	27 vs. Mississippi State 2/12/15
	<u> </u>

Delle Donne ... Named to the 2014 SEC Winter Sports Academic Honor Roll ... Graduated in May of 2015 with a degree in social work.



JELLÉAH SIDNEY'S CAREER STATS

Year	GP-GS	MIN	FG-FGA	PCT	3FG-FGA	PCT	FT-FTA	PCT	OFF-DEF	TOT-AVG	PF-FO	Α	TO	BLK	ST	PTS-AVG
2012-13	22-0	127-5.8	16-43	.372	6-19	.316	4-9	.444	16-12	28-1.3	23-0	10	13	6	12	42-1.9
2013-14	35-2	371-10.6	44-112	.393	1-13	.077	20-38	.526	37-67	104-3.0	72-1	22	41	25	41	109-3.1
2014-15	21-13	263-12.5	18-62	.290	2-9	.222	6-12	.500	28-47	75-3.6	48-1	17	19	5	24	44-2.1
TOTAL	78-15	761-9.8	78-217	.359	9-41	.220	30-59	.508	81-126	207-2.7	143-2	49	73	36	77	195-2.5

#00 JENNIFER O'NEILL • G • 5-6 • BRONX, N.Y. (SAINT MICHAEL ACADEMY)



Played in 133 career games with 58 starting assignments, helping lead UK to five straight NCAA Tournaments in her career ... Known as one of the most prolific scorers in UK Hoops history ... Finished her career No. 12 on UK's all-time scoring list with 1,449 points

... Ranks second on UK's career list for 3-point field goals made with 197 ... First player in SEC history to earn Sixth Woman of the Year honors in back-to-back seasons (2014 and 2015) ... Two-time Second-Team All-SEC by league coaches and two-time AP All-SEC Honorable Mention ... Charted 11 20-point career games, including four in 2014-15 ... UK's second-leading scorer with 14.4 points per game as senior ... Scored in double figures in 29 of 33 games played during her senior season, including the final 10 of the year ... Named to the 2014 Paradise Jam All-Tournament Team ... Three-time SEC Player of the Week honoree in her career ... Named National

CAREER HIGHS

Points:

POIITES.	43 VS. DayIUI 12/0/13
FGM:	14 vs. Baylor 12/6/13
FGA:	31 vs. Baylor 12/6/13
FTM:	13 vs. Baylor 12/6/13
FTA:	19 vs. Baylor 12/6/13
3FGM:	5, five times, last vs. Auburn 1/8/15
3FGA:	15 vs. Central Michigan 11/22/14
O-Rebounds:	4 vs. Arkansas-Pine Bluff 12/21/10
D-Rebounds:	8 vs. South Carolina 3/1/15
Total Rebounds	8, three times, last vs. S. Carolina 3/1/15
Assists:	8 vs. Texas A&M 1/10/13
Blocks:	1, eight times, last at Arkansas 2/26/15
Steals:	5, twice, last vs. Mississippi State 2/12/15
Minutes:	46 vs. Baylor 12/6/13

43 vs. Baylor 12/6/13

Player of the Week by espnW, USBWA Ann Meyers Drysdale and College Sports Madness National after netting a career-high 43 points in UK's thrilling 4OT win over Baylor in 2013 ... Became just the third play-



er in school history to score more than 40 points in a game, joining Valerie Still and Bebe Croley ... Earned a spot on the Bridgeport Regional All-Tournament team after averaging a team-high 16.0 points in two NCAA Tournament games in 2013 ... Named to the SEC Winter Sports Academic Honor Roll and was a SEC First-Year Academic Honor Roll member ... Kentucky's first incoming freshman to earn McDonald's All-America status ... Graduated with a bachelor's degree in kinesiology, the first person in her family to earn a four-year degree ... Currently playing professional basketball in Israel.

JENNIFER O'NEILL'S CAREER STATS

Year	GP-GS	MIN	FG-FGA	PCT	3FG-FGA	PCT	FT-FTA	PCT	OFF-DEF	TOT-AVG	PF-FO	Α	TO	BLK	ST	PTS-AVG
2010-11	30-3	373-12.4	49-146	.336	21-58	.362	34-46	.739	12-27	39-1.3	42-1	26	41	1	14	153-5.1
2011-12							OU ⁻	T WITH INJ	URY							
2012-13	35-32	871-24.9	132-335	.394	67-188	.356	50-70	.714	13-69	82-2.3	78-1	99	103	2	47	381-10.9
2013-14	35-3	840-24.0	138-358	.385	55-151	.364	110-157	.701	21-63	84-2.4	66-1	99	79	2	35	441-12.6
2014-15	33-20	991-30.0	153-416	.368	54-167	.323	114-158	.722	25-88	113-3.4	96-5	68	87	7	46	474-14.4
TOTAL	133-58	3075-23.1	472-1255	.376	197-564	.349	308-431	.715	71-247	318-2.4	282-8	292	310	12	142	1449-10.9



RECORDS &

HISTORY



Hold that ball and hit that line;





YEAR-BY-YEAR TEAM STATISTICS

Season	G	FG-FGA	FG%	3FG-3FGA	3FG%	FT-FTA	FT%	Reb-Avg	PF-D	Α	то	BS	St	Pts	Avg
1977-78 UK Opp.	35 35	1096-2550 1012-2537	43.0 40.0	 		541-859 509-780	63.0 65.2	1426-40.7 1186-33.9	747 793	480 362	794 686			2733 2533	78.0 72.4
1978-79 UK Opp.	29 20	798-1870 791-1806	42.7 43.8	 	 	400-598 396-616	66.9 64.3	1223-42.2 1094-37.7	600-18 540-16	390 425	721 594	72 96	279 278	1996 1978	68.4 68.2
1979-80 UK Opp.	29 29	983-2049 738-1815	48.0 40.7	 	 	455-681 459-684	66.8 67.1	1413-48.7 935-32.2	656-25 603-30	509 320	583 576	107 83	280 225	2421 1908	83.5 65.8
1980-81 UK Opp.	31 31	1004-2013 816-1986	49.8 41.0	 	 	486-701 417-625	69.3 66.7	1340-43.2 1136-36.6	665-23 674-23	590 399	595 628		344 255	2494 2049	80.4 66.0
1981-82 UK Opp.	32 32	1045-2140 963-2198	48.8 43.8	 	 	454-667 317-500	68.0 63.4	1377-43.0 1225-38.2	544-10 636-21	665 584	574 572	97 115	268 233	2544 2243	79.5 70.0
1982-83 UK Opp.	28 28	929-1813 800-1844	51.2 43.4	 	 	477-669 373-532	71.3 70.1	1169-41.7 1007-36.0	509-12 620-34	536 390	522 555	87 58	235 212	2335 1973	83.4 70.5
1983-84 UK Opp.	28 28	897-1747 814-1800	51.3 45.2	 		328-416 378-562	78.8 67.2	984-35.1 995-35.5	547-20 490-14	511 390	578 502	68 45	243 234	2122 2006	75.8 71.6
1984-85 UK Opp.	28 28	802-1728 747-1722	46.4 43.0	 	 	358-274 366-507	75.5 72.2	1083-38.7 993-35.5	511-12 477-12	409 314	558 536	95 60	269 223	1962 1860	70.0 66.4
1985-86 UK Opp.	29 29	987-1926 864-1840	51.2 46.9	 		349-481 312-479	72.7 65.1	1103-38.0 1027-35.4	497-14 473-16	575 430	596 640		341 258	2323 2040	80.1 70.3
1986-87 UK Opp.	28 28	841-1732 764-1784	48.6 42.8	 	 	351-471 349-528	74.5 66.1	1101-39.3 994-35.5	465-6 483-17	461 407	558 494	88 78	272 264	2033 1877	72.6 67.0



The 2014-15 team ranked in the top 10 of seven single-season records, including finishing second in free throws made (607).

We'll fight, fight, fight for the **blue and white**





Season	G	FG-FGA	FG%	3FG-3FGA	3FG%	FT-FTA	FT%	Reb-Avg	PF-D	Α	то	BS	St	Pts	Avg
1987-88 UK Opp.	29 29	863-1954 880-1988	44.2 44.3	54-150 50-147	36.0 34.0	368-511 433-646	72.0 67.0	1196-41.2 1252-43.2	566-19 533-15	478 494	528 495	82 109	253 304	2148 2243	74.1 77.3
1988-89 UK Opp.	28 28	802-1822 814-1825	44.0 44.6	78-210 39-131	37.1 29.8	384-555 426-634	69.2 67.2	1094-39.1 1212-43.3	556-12 532-15	391 375	572 576	62 75	275 280	2066 2093	73.8 74.8
1989-90 UK Opp.	31 31	971-2084 767-1906	46.6 40.2	38-128 90-224	29.7 40.2	560-853 419-645	65.7 65.0	1340-43.2 1277-41.2	621-14 728-34	567 433	603 790	78 92	372 279	2540 2043	81.9 65.9
1990-91 UK Opp.	29 29	861-2024 769-1868	42.5 41.2	134-401 69-219	33.4 31.5	476-697 425-655	68.3 64.9	1314-45.3 1231-42.4	568-6 593-13	427 428	575 649	97 67	382 316	2332 2032	80.4 70.1
1991-92 UK Opp.	30 30	753-1816 818-1919	41.5 42.6	157-466 101-313	33.7 32.3	543-782 432-641	69.4 67.4	1177-39.2 1278-42.6	588 618	319 396	594 603	71 85	314 305	2206 2169	73.5 72.3
1992-93 UK Opp.	28 28	719-1802 600-1574	39.9 38.1	134-502 77-277	30.7 27.8	342-519 398-601	65.9 66.2	1173-41.9 1127-40.3	555-2 502	353 278	518 640	71 73	324 282	1934 1675	69.1 59.8
1993-94 UK Opp.	28 28	786-1918 703-1695	41.0 41.5	156-464 144-417	33.6 34.5	453-656 457-668	69.1 68.4	1195-42.7 1179-42.1	610-0 571	434 378	526 666	76 98	345 254	2181 2007	77.9 71.7
1994-95 UK Opp.	28 28	682-1753 628-1555	38.9 40.4	164-548 108-387	29.9 27.9	310-464 394-568	66.8 69.4	1100-39.3 1106-39.5	502-3 480	346 315	457 552	61 56	271 220	1838 1758	65.6 62.8
1995-96 UK Opp.	27 27	605-1496 708-1631	40.4 43.4	127-416 140-378	30.5 37.0	335-479 301-421	69.9 71.5	984-36.4 987-36.6	425-9 432	370 414	546 460		213 254	1672 1857	61.9 68.8
1996-97 UK Opp.	27 27	602-1491 679-1599	40.4 42.5	107-318 102-326	33.6 31.3	346-490 377-536	70.6 70.3	974-36.1 1013-37.5	530-12 463	363 354	586 503		216 288	1657 1937	61.4 68.0
1997-98 UK Opp.	28 28	661-1550 675-1636	42.6 41.3	91-291 95-341	31.3 27.9	361-545 462-693	66.2 66.7	1020-36.4 1065-38.0	585-14 492	345 370	732 626		251 288	1774 1907	63.4 68.1
1998-99 UK Opp.	32 32	858-1935 761-1897	44.3 40.1	136-392 125-428	34.7 29.2	514-805 565-817	63.9 69.2	1280-40.0 1195-37.3	698-21 647	465 281	622 609		277 236	2366 2212	73.9 69.1
1999-200 UK Opp.	29 29 29	756-1718 654-1661	44.0 39.4	99-315 98-359	31.4 27.3	309-501 383-566	61.7 67.7	1052-36.3 1101-38.0	560-16 484	374 313	595 651		317 220	1920 1789	66.2 61.7
2000-01 UK Opp.	27 27	644-1601 756-1600	40.2 47.3	48-178 110-334	27.0 32.9	304-478 432-618	63.6 69.9	932-34.5 1050-38.9	553-22 453	306 415	588 543		270 251	1640 2054	60.7 76.1





As we roll to that **goal**, Varsity,

Season	G	FG-FGA	FG%	3FG-3FGA	3FG%	FT-FTA	FT%	Reb-Avg	PF-D	Α	то	BS St	Pts	Avg
2001-02														
UK Opp.	29 29	748-1713 743-1681	43.7 44.2	97-320 127-400	30.3 31.8	275-439 412-621	62.6 66.3	991-34.2 1077-37.1	549-13 424	412 209	612 611	63 331 76 273	1868 2025	64.4 69.8
2002-03														
UK	27	671-1581	42.4	158-416	38.0	277-404	68.6	979-36.3	513-15	329	529	91 219	1777	65.8
Opp.	27	688-1686	40.8	154-463	33.3	381-570	66.8	1064-39.4	398	392	444	88 234	1911	70.8
2003-04 UK	28	675-1669	40.4	121-391	30.9	392-533	73.5	1035-37.0	483-11	483	457	52 201	1863	66.5
Орр.	28	709-1701	41.7	154-543	28.4	332-490	67.8	1086-38.8	517	338	465	110 172	1904	68.0
2004-05														
UK Opp.	34 34	867-1969 788-2044	44.0 38.6	162-475 173-554	34.1 31.2	452-631 395-581	71.6 68.0	1334-39.2 1204-35.4	532-7 564	406 372	553 518	125 223 117 231	2348 2144	69.1 63.1
2005-06		700 20 1 1	30.0	270 00 1	01.I	333 302	00.0	120 (001)		372	323	117 201		00.12
2003-06 UK	31	774-1834	42.2	149-433	34.4	438-636	.689	1284-41.4	530-8	424	525	135 195	2135	68.9
Орр.	31	702-1836	38.2	128-454	28.2	387-569	.680	1073-34.6	563	327	487	133 231	1919	61.9
2006-07	24	000 2004	42.5	155 534	20.6	464 605	C7.4	1400 41 2	F0C 13	455	F 4 F	452 227	2202	70.4
UK Opp.	34 34	888-2091 760-2032	42.5 37.4	155-524 133-438	29.6 30.4	461-685 463-647	67.4 71.6	1400-41.2 1243-36.6	596-12 616	455 328	545 555	152 227 116 230	2392 2116	70.4 62.2
2007-08														
UK Opp.	33 33	721-1908 756-1970	37.8 38.4	124-420 143-460	29.5 31.1	458-714 410-617	64.1 66.5	1319-40.0 1265-38.8	566-3 615	350 337	581 542	141 205 115 237	2024 2065	61.3 62.6
	33	750-1970	30.4	143-400	31.1	410-017	00.5	1203-38.8	015	337	342	113 237	2003	02.0
2008-09 UK	32	712-1882	.378	141-477	.296	459-649	.707	1313-41.0	525-7	319	566	113 222	2024	63.2
Орр.	32	718-1838	.391	144-457	.315	378-541	.699	1158-36.2	571	330	541	134 245	1958	61.2
2009-10	26	022 2246	41.0	107 500	240	C24 004	700	1260 20 0	CEO 13	442	FF0	145 410	2002	72.0
UK Opp.	36 36	922-2216 775-1991	.416 .389	187-588 138-473	.318 .292	631-891 456-666	.708 .685	1368-38.0 1345-37.4	659-12 743	442 361	559 823	145 418 158 234	2662 2144	73.9 59.6
2010-11														
UK Opp.	34 34	829-2155 761-1834	.385 .415	182-597 166-455	.305 .365	572-825 429-629	.693 .682	1305-38.4 1297-38.1	626-12 694	378 350	558 817	115 373 151 201	2412 2117	70.9 62.3
	34	701-1054	.415	100-455	.505	429-029	.002	1297-36.1	094	550	017	151 201	2117	02.5
2011-12 UK	35	925-2302	.402	211-659	.320	528-784	.673	1379-39.4	688-9	439	614	129 422	2589	74.0
Орр.	35	748-1820	.411	105-368	.285	482-715	.674	1281-36.6	676	360	939	134 253	2083	59.5
2012-13														
UK Opp.	36 36	1001-2392 757-1907	.418 .397	240-731 121-410	.328 .295	471-672 448-659	.701 .680	1410-39.2 1292-35.9	647-10 624	475 365	558 853	181 429 108 226	2713 2083	75.4 57.9
2013-14														
UK	35	1029-2369	.434	192-564	.340	595-883	.674	1513-43.2	725-11	496	543	141 343	2845	81.3
Opp.	35	862-2156	.400	153-526	.291	519-760	.683	1354-38.7	733	414	699	133 206	2396	68.5
2014-15 UK	34	905-2271	.399	154-539	.286	607-903	.672	1414-41.6	715-20	370	553	148 335	2571	75.6
Орр.	34	828-2057	.403	162-511	.317	527-761		1392-40.9	746	418	741	175 223	2345	69.0







ALL-TIME LETTERWINNERS

-A-	
Adams, Rita 2000-200	03
Alcius, Natassia 2004-200	
Alexander, Carolyn 1999-200	
Ali, Bra'shey 201	
Andrew, Audre	
,	-
−B−	
Baker, Stephanie 1993-199	95
Baluyut, Arlene 197	79
Barber, Cathy 198	30
Barnes, Jaye 1998-199	99
Barnett, Sarah Beth 202	11
Beickman, Julie 199	96
Bett, Catina 2008-200)9
Bishop, Azia 2012-202	15
Bonets, Aisha 200	01
Bowman, Chanté 2005-200	80
Boyd, Patrice 1997-199	98
Boyd, Terry197	78
Browning, Pam	78
-C-	
Campbell, Kayla 1991-199	
Christman, Stephanie 1998-200	
Chowning, Chelsea 200	
Coe, Jaycee	
Cole, Anna	
Coulos, Lisa	
Combs, Mitzi	
Conwright, Maegan 2011-203	
Croley, Bebe	
Custond Many	
Custard, Mary 198	59
-D-	
Daniel, Mia 1990-199	
	93
Davis, Tracye 1988-199	91
Davis, Tracye	91 98
Davis, Tracye 1988-199	91 98 31
Davis, Tracye 1988-199 Denkins, Kim 1995-199 Donhoff, Maria 1978-198	91 98 31 90
Davis, Tracye 1988-199 Denkins, Kim 1995-199 Donhoff, Maria 1978-198 Dowdell, Tammy 198	91 98 81 90 14
Davis, Tracye 1988-199 Denkins, Kim 1995-199 Donhoff, Maria 1978-198 Dowdell, Tammy 199 Drake, Samantha 2011-202 Dunlap, Victoria 2008-2	91 98 81 90 14
Davis, Tracye 1988-199 Denkins, Kim 1995-199 Donhoff, Maria 1978-198 Dowdell, Tammy 199 Drake, Samantha 2011-202 Dunlap, Victoria 2008-2	91 98 31 90 14 11
Davis, Tracye 1988-199 Denkins, Kim 1995-199 Donhoff, Maria 1978-198 Dowdell, Tammy 199 Drake, Samantha 2011-202 Dunlap, Victoria 2008-2 —E— Eagan 193	91 98 31 90 14 11
Davis, Tracye 1988-199 Denkins, Kim 1995-199 Donhoff, Maria 1978-198 Dowdell, Tammy 199 Drake, Samantha 2011-202 Dunlap, Victoria 2008-2 —E— Eagan 193 Eberhart, Tedra 1991-199	91 98 31 90 14 11
Davis, Tracye 1988-199 Denkins, Kim 1995-199 Donhoff, Maria 1978-198 Dowdell, Tammy 199 Drake, Samantha 2011-202 Dunlap, Victoria 2008-2 —E— Eagan 193 Eberhart, Tedra 1991-199 Edelen, Brittany 2007-200	91 98 31 90 14 11 78 94
Davis, Tracye	91 98 31 90 14 111 78 94 99 30
Davis, Tracye	91 98 81 90 14 111 78 94 99 80 82
Davis, Tracye	91 98 81 90 14 11 78 94 99 80 82 87
Davis, Tracye	91 98 831 90 14 111 78 94 99 80 82 87
Davis, Tracye	91 98 831 90 14 111 78 94 99 80 832 837 98
Davis, Tracye	91 98 31 90 14 111 78 94 99 30 32 37 98 90 90
Davis, Tracye	91 98 831 90 14 111 78 94 99 80 82 87 98 90 90 97
Davis, Tracye	91 98 831 90 114 111 78 94 99 80 832 837 90 94 97 nt
Davis, Tracye	91 98 831 90 114 111 78 94 99 80 82 837 90 90 91 91 91
Davis, Tracye	91 98 831 90 114 111 78 94 99 80 82 837 90 90 91 91 91
Davis, Tracye	91 98 831 90 114 111 78 94 99 80 82 837 90 90 91 91 91
Davis, Tracye	91 98 81 90 14 111 78 94 99 80 90 90 97 nt 114
Davis, Tracye	91 98 81 90 114 111 78 94 99 80 90 90 90 114 114 90 90 90 90 90 90 90 90 90 90 90 90 90
Davis, Tracye	91 98 831 90 14 111 78 94 99 80 93 90 94 97 nt 114 94
Davis, Tracye	91 98 831 90 14 111 78 94 99 80 93 90 97 nt 114 94
Davis, Tracye 1988-199 Denkins, Kim 1995-199 Donhoff, Maria 1978-198 Dowdell, Tammy 199 Drake, Samantha 2011-202 Dunlap, Victoria .2008-2 -E- Eagan 197 Eberhart, Tedra 1991-199 Edelen, Brittany 2007-200 Edelman, Linda 1978-198 Edington, Lori 1980-198 Elliott, Sarah 2005-200 Ellis, Lisa 1989-198 Ellis, Racquel 2003-200 Embry, Robyn 199 Epps, Makayla 2014-prese Evans, Kastine 2011-200 Everette, Jenerrie 2001-200 -F- Fetter, Denise 197 Fogle, Tayna 1979-198 Foster-Sutton, Vanessa 1989-199	91 98 31 90 14 11 78 94 99 30 33 90 90 97 nt 14 94 97

TTERWINNER
-G-
Gamble, LaQwesha 2006
Garland, Sharon
Goin, Jennifer 2003-2004
Goss, Bria
Goodin-Rogers, Kyvin 2014-present Grassi, Kristen 2003-2004
Gray, Rebecca 2009-2010
Gray, Jennifer 1991-1994
Greenfield, Carmen 1996
Grigsby, Geri 1978-1980
-H-
Harding, Sandy 1984-1987
Harper, Linnae 2014-present
Harrell, Davitria 1987-1988
Hawthorne, Dasieka 2001-2002
Hay, Nikki
Helm, SeSe 2001-2004
Henderson, Brittany 2010-2013
Higginbotham, Stephanie . 1994-1995
Hobgood, Jamie 1989-1991
Hoskins, Debbie 1988
Hudgens, Laurie 1985-1986
Humphrey, Jennifer 2003-2007
Hurst
_J _
Jackson, Erica 1999-2000
Jackson, Jenn'e 2006-2009
Jackson, Vonda 1995-1998
Jakubcova, Ivana 2015-present
Jansen, Christina 1993-1996
Jennings, Alexis 2015-present Johnson, Jennifer 1990
Jones, Shambrica 2001-2004
Jordan, Christie 1991-1994
V
-K -
Keith, Rae
Koach, Karri 1992-1995
Kogoy, Beth 1981
-L-
Ladson, E'Lisa
Langelier, Melissa 2000
Leonard, Pattresa 1990-1992 Lewis, Lynnette 1981, 1983-1984
Lokie, Kathy
Love, Tiundra 1991
Lukschu, Liz 1978-1981
Lykins 1978
-M-
Mack, Debbie 1978-1979
Mahoney, Samantha 2005-2008
Manning, Shawn 1996-1997
Martin, Donna 1981-1984
Martinez, Natalie 1997-2000
Mathies, A'dia 2010-2013
McDole, LaTonya 1999-2002 McIntura Stacy
McIntyre, Stacy 1989-1992 McKinley, Becky 1993
Wickiniey, Decky

5
Mendong Alvino 2001 2002
Mendeng, Alvine 2001-2002 Miller, Debbie 1984-1987
Miller, Kris 1987-1990
Miller, Shelly 1985-1986
Mills, Jocelyn 1990-1993
Mitchell, Domonique 1996
Mjoseth, Jeannie 1978
Morrow, Carly
Mosley, Karen 1983-1986
Mountain, Ruth 1989
-N-
Naiser, Terri 1982-1983
Nichols, Leslie 1983-1986
-0-
Oden, Debra
O'Neill, Jennifer 2011-2015
Ormerod, Carly 2006-2009
Ousley, Beth
Owens, Shanda 1999-2000
-P-
Patterson, Niecee 2002
Payne, Danyelle 2002-2005
Pennie, Michele 1985-1988
Perry, Afton 2004, 2006
Peterson, Latasha 1995
Pfeiffer, Jenny 2003-2004, 2006-2007
Phillips, Angela 2004-2005
Pinkett, Bernisha 2011-2014 Potts, Sara 2002-2005
Proctor, Cathy 1990-1993
-R-
Reasor, Rebekah 1991-1992 Reed, Stacey 1992-1995
Riley, Crystal 2009-2012
Rice, Alyssa 2015-present
Roberts, Chrissy 1994-1995
Roberts, Shaunda 1995-1997
Roddy, Eleia 2005-2009
Rose 1983
Ross, Natasha
Runge, Jody 1981-1984
- \$ -
Salhi, Malinka 1989-1990
Sarkalahti, Anne 1989-1990
Schultz, Jenny 2002
Seaton, Tanesha 1999-2000
Shrum, Pam 1986-1989
Sidney, Jelléah 2013-2015
Simpson, Lyssa
Sizemore, Bonnie
Smith, Amber
Snowden, Keyla
Spence, Lora
Stephens, Diane 1982-1985
Stevens, Angel 1988-1989
Stewart, Theresa 1989
Still, Valerie 1980-1983
Stadin Stanbania 2001 2002

Stoglin, Stephanie 2001-2002

Ctumba Ctanbania	
stumbo, stephanie	2003-06
Swarens, Julie	1993-1995
T	
•	4005 4000
Tarantini, Monique	1985-1988
Tate, Keiko	
Taylor, Oreonna	
Thompson, Janee	
Tillman, Tory	
Timperman, Janet	1978-1979
-U-	
Upton, Laura	
Opton, Laura	
-V-	
Vieth, Katie	1997-2000
·	
-W-	
Wait, Tiffany	1996-2000
Walker, Samarie	2012-2014
Wardford, Keeoma	1994-1995
Warren, Melanie	1984-1987
Watkins, Lydia	2007-2010
	1996
Webb, Marcia	
Webb, Marcia Whitaker, Jodie	1986-1989
•	
Whitaker, Jodie Wise, Lea	
Whitaker, Jodie Wise, Lea	1980-1983
Whitaker, Jodie Wise, Lea -Y Young, Kenya	1980-1983
Whitaker, Jodie Wise, Lea	1980-1983
Whitaker, Jodie Wise, Lea	1980-1983 1998-1999 2000-2001
Whitaker, Jodie Wise, Lea -Y— Young, Kenya Young, Nikki	1980-1983 1998-1999 2000-2001
Whitaker, Jodie Wise, Lea	1980-1983 1998-1999 2000-2001

MISS BASKETBALL & UK HOOPS

Kentucky has been the home to 10 winners of Kentucky's Miss Basketball award. The award, given annually to the top high school basketball player in the state of Kentucky, has been awarded annually since 1976.

Kentucky Miss Basketball Winners

81-1984	at UK	
32 230 .	1977	Geri Grigsby, McDowell
		(1978-80)
89-1990	1980	Lisa Collins, Laurel County
		(1981-84)
89-1990	1986	Kris Miller, Owensboro Catholic
2002		(1987-90)
99-2000	1992	Becky Miller, Bullitt East
86-1989		(1993)
13-2015	2005	Carly Ormerod, Sacred Heart
1994		(2006-2009)
1979	2007	Rebecca Gray, Scott Country
08-2012		(2009-2010)
09-2012	2009	A'dia Mathies, Iroquois
		(2010-13)
87-1989	2010	Sarah Beth Barnette, Lexington
12-2014		Christian Academy
82-1985		(2011)
88-1989	2013	Makayla Epps, Marion County

(2014-Present) 2015 Maci Morris, Bell County

(Present)

WHERE ARE THE CATS FROM?

In 41 years of varsity women's basketball, Kentucky has been represented by Wildcats from 29 states, the District of Columbia and eight countries.

ALABAMA (5)

Florence

Karen Killen

Birmingham

Stephanie Stumbo, Jackie Sanders

Gadsden

Catina Bett

Madison

Alexis Jennings

ARKANSAS (1)

Hot Springs

Tiffany Wait



CALIFORNIA (3)

Pasadena

Brittany Henderson

Richmond

DeNesha Stallworth



CONNECTICUT (1)

Salem

Kastine Evans



Washington, D.C.

Danyelle Payne, Bernisha Pinkett

FLORIDA (4)

Clearwater

Michele Pennie

Ft. Walton Beach

Afton Perry



Moe Gamble, Amber Smith

GEORGIA (7)

Atlanta

E'Lisa Ladson

Chickamauga

Vanessa Foster-Sutton

Decatur

Tedra Eberhart, Amani Franklin

Hephzibah

Niecee Patterson

Jonesboro

Jaye Barnes

Lookout Mountain

Carly Morrow

ILLINOIS (5)

Altamont

Caroline Huelskoetter

Jennifer Goin

Chicago

Stephanie Christman, Janee Thomp-

son, Linnae Harper

East St. Louis

Rita Adams

Flmhurst

Laurie Hudgens

INDIANA (7)

Austin

Jodie Whitaker

Crown Point

Nancy Cowan

Indianapolis

Bria Goss

North Vernon

Jenny Pfeiffer

Arlene Baluyut

Portland

Shannon Freeman

Ramsev

Julie Swarens-Beickman

IOWA (2)

Panora

Cathy Proctor

Waukon

Jody Runge

KENTUCKY (73)

Alvaton

Laura Unton

Ashland

Terry Boyd, Nikki Young

Barbourville

Melissa Napier

Bardstown

Samantha Drake

Bedford

Audre Andrew

Berea

Chelsea Chowning

Bowling Green

Selia Helm

Carlisle

Kim Denkins

Corbin

Lisa Collins

Covinaton

Lori Edgington, Katie Vieth

Cynthiana

Mary Custard

East McDowell

Geri Grigsby

Eminence

Chrissy Roberts

Florence

Julie Duerring

Georgetown

Stacy McIntyre, Rebecca Gray

Ghent

Pam Browning

Stephanie Baker, Carolyn Alexander

Henderson

Nikki Hay

Hopkinsville

Lydia Watkins

Jackson

Angel Stevens

Jamestown

Stephanie Higginbotham

Jenkins

Mitzi Combs

Lawrencebura

Makenzie Cann

Lebanon

Makayla Epps, Kyvin Goodin-Rogers

Lexington

Debbie Mack, Tayna Fogle, Lea Wise, Donna Martin, Leslie Nichols,

Belitta Croley, Lisa Ellis, Tracye Davis, Marcia Webb, Erica Jackson,

Nastassia Alcius, Keyla Snowden, Sarah Beth Barnette

Liberty

Debbie Miller

London

Bonnie Sizemore, Sharon Garland,

Stacey Reed

Louisville

Carly Ormerod, Janet Timperman, Maria Donhoff, Denise Fetter, Patty Jo Hedges, Diane Stephens, Terri Naiser, Lynne Elbert, Christina Jansen, Latasha Peterson, Domonique

Mitchell, A'dia Mathies

Loyall

Lynnette Lewis

Madisonville

Jamie Hobgood

McKee

Sarah Elliott

Manchester

Vonda Jackson

McRoherts

Debra Oden

Mt. Washington

Sarah Rowe, Becky McKinley

Monticello

Pam Shrum

Owensboro

Elisabeth Lukschu, Melanie Warren,

Kris Miller

Pineville

Maci Morris

Radcliff Jenn'e Jackson

Richmond

Robyn Embry

Russellville Lora Spencer

Scottsville

Morgan Rich

Springfield

Brittany Edelen

LOUISIANA (1)

Metairie

Shawn Manning

MARYLAND (4)

Baltimore

Pattresa Leonard

Clarksville

Keiko Tate Landover

Cathy Barber Odenton

Taylor Murray





On, on, U of K we are right for the fight today





MICHIGAN (4)

Detroit

Chanté Bowman,

Samantha Mahone

Lansing

Michelle Smith

Rochester Hills

Sara Potts

MISSISSIPPI (2)

Gulfport

Dasieka Hawthorne

Yazoo City

Shambrica Iones

NEVADA (1)

Carson City

Jennifer Gray

NEW JERSEY (5)

Camden

Grace Odrick

Cherry Hill

Valerie Still

Jersey City

Lyssa Simpson

Newark

Shantia Owens

Plainfield

Bra'Shey Ali

NEW YORK (6)

Sandy Harding

Bronx

Jennifer O'Neill

New York

Aisha Bonets, Batouly Camara

Queens

Tanesha Seaton

Queens Village

Jelleah Sidney

Rochester

Oreonna Taylor

NEW MEXICO (1)

Albuquerque

Natalie Martinez



OHIO (15)

Cincinnati

Rae Keith, Racquel Ellis

Clayton

Mary Jane White, Ruth Ann Moun-

tain, Theresa Stewart

Columbus

Jenerrie Everette, Eleia Roddy

LaTonya McDole, Alvine Mendeng

Karen Mosley, Shaunda Roberts,

Azia Bishop

Medina

Shelly Miller

Reynoldsburg

Alyssa Rice

West Carrollton

Samarie Walker

OKLAHOMA (2)

Oklahoma City

Christe Jordan

Stephanie Stoglin

OREGON (2)

Beaverton

Keeoma Wardford

Lake Oswego

Ali Lomax

PENNSYLVANIA (1)

Havertown

Linda Edelman

SOUTH CAROLINA (1)

Greenville

Kenya Young



TENNESSEE (15)

Brownsville

Patrice Boyd

Carly Morrow

Chattanooga

Jennifer Johnson, Tiundra Love,

Collinwood

Mia Daniel

Gainesboro

Jaycee Coe

Hendersonville

Kristi Cushenberry

Kingsport

Josh Mills

Knoxville

Sade Buley

Memphis

Davitria Harrell, Jennifer Humphrey,

Crystal Riley

Nashville

Victoria Dunlap

Oak Ridge

Tammy Dowdell, Angela Phillips

TEXAS (2)

Colleyville

Kristen Grassi

Arlington

Maegan Conwright

VIRGINIA (2)

Chesapeake

Kathy Lokie

Chilhowie

Rebekah Reasor

WASHINGTON (1)

Sammamish

Kristin Connolly

WEST VIRGINIA (4)

Becklev

Natasha Ross

So. Charleston

Beth Kogoy

Huntington

Laura Meadows

Westover

Monique Tarantini

WISCONSIN (1)

Mondovi

Anna Cole

CATS

Nassau



Mons

Brantford, Ontario

Montreal, Quebec Melissa Langelier

FINLAND

Anne Sarkalahti

Evelyn Akhator

SLOVAKIA

Ivana Jakubcova

UNITED KINGDOM

Stafford Sally Loughton

INTERNATIONAL

BAHAMAS

Kayla Campbell

BELGIUM

Malinka Salhi



Karri Koach

Helsinki

GERMANY

Zweibruecken Jeannine Mjoseth

NIGERIA

Lagos

Bratislava



The 2015-16 team is comprised of players from six different states, including Alabama, Illinois, Kentucky, Maryland, New York and Ohio. UK has two international players in Ivana Jakubcova from Slovakia and Evelyn Akhator from Nigeria.

CATS BY THE NUMBERS



#0 O'Neill, Jennifer



#00 Ormerod, Carly



#1 Camara, Batouly Mathies, A'dia Roddy, Eleia



#2 Chowning, Chelsea Jakubcova, Ivana Sanders, Jackie



#3 Grigsby, Geri Potts, Sara Riley, Crystal Rowe, Sarah Sizemore, Bonnie Spencer, Lora Taylor, Oreonna Thompson, Janee



#4
Adams, Rita
Elliott, Sarah
Martinez, Natalie
Morris, Maci
Reed, Stacey
Snowden, Keyla
Stephens, Diane



#5
Alexander, Carolyn
Grigsby,
Geri
Harding, Sandy
Hoskins, Debbie
Johnson, Jennifer
Morrow, Carly
Kyvin Goodin-Rogers
Schultz, Jenny
Stewart, Theresa



#10 Alcius, Natassia Collins, Lisa Cowan, Nancy Edelman, Linda Lomax, Ali McIntyre, Stacy Mendeng, Alvine Pinkett, Bernisha



#11 Barnette, Sarah Beth Everette, Jenerrie Koach, Karri Mahoney, Samantha Nichols, Leslie

Malinka, Salhi Rich, Morgan Stallworth, DeNesha Timperman, Janet Wait, Tiffany



#12
Cushenberry, Kristi
Payne, Danyelle
Sidney, Jelléah
Simpson, Lyssa
Still, Valerie
Watkins, Lydia



#13
Akhator, Evelyn
Boyd, Terry
Connolly, Kristin
Ellis, Lisa
Fetter, Denisse
Galloway, Cathy
Goss, Bria
Hedges, Patty Jo



#14 Embry, Robyn Hobgood, Jamie Phillips, Angela Sarkalahti, Anne Tarantini, Monique Wise, Lea



#15
Edelen, Brittany
Ellis, Racquel
Harper, Linnae
Mack, Debbie
Mitchell, Domonique
Whitaker, Jodie
Young, Nikki



#20 Browning, Pam Bowman, Chanté Conwright, Maegan Grassi, Kristen Miller, Shelly



#21
Davis, Tracye
Donhoff, Maria
Jackson, Jenn'e
Lewis, Karen
McDole, LaTonya
Payne, Danyelle
Postell, Porsha



#22 Adams, Rita Andrew, Audre Cann, Makenzie Barber, Cathy Lokie, Kathy Pennie, Michele Stumbo, Stephanie Wardford, Keeoma



#23
Combs, Mitzi
Custard, Mary
Galloway, Terri
Gamble, LaQwesha
Gray, Rebecca
Hawthorne, Dasieka
Hay, Nikki
Keith, Rae
Langelier, Melissa
Leonard, Pattresa
Stumbo, Stephanie
Walker, Samarie



#24
Coe, Jaycee
Elbert, Lynne
Foster-Sutton,
Vanessa
Jackson, Erica
Love, Tiundra
Martin, Donna
Murray, Taylor
Smith, Amber



#25
Ali, Bra'Shey
Barry, Ceal
Epps, Makayla
Frankin, Amani
Goin, Jennifer
Roberts, Chrissy
Runge, Jody
Tillman, Tory
Vieth, Katie



#30 Barnes, Jaye Cole, Anna Combs, Mitzi Daniel, Mia Jones, Shambrica Warren, Melaine



#31Drake, Samantha
Eberhart, Tedra



#32
Bett, Catina
Edgington, Lori
Evans, Kastine
Humphrey, Jennifer
Miller, Kris
Reasor, Rebekah
Roberts, Shaunda
Ross, Natasha



#33
Baluyut, Arlene
Campbell, Kayla
Christman, Stephanie
Deters, Ann
Greenfield, Carmen
Kidd, Lisa
Miller, Debbie
Naiser, Terri
Ousley, Beth
Patterson, Niecee
Pfeiffer, Jenny



#34
Baker, Stephanie
Dunlap, Victoria
Killen, Karen
Owens, Shantia
Perry, Afton
Shrum, Pam



#35
Bonets, Aisha
Boyd, Patrice
Grigsby, Geri
Jennings, Alexis
McKinley, Becky
Peterson, Latasha



#40 Harrell, Davitria Henderson, Brittany Jansen, Christina Lewis, Lynnette Tate, Keiko Young, Kenya



#41 Ladson, E'Lisa Runge, Jody Webb, Marcia



Hudgens, Laurie Mills, Jocelyn Seaton, Tanesha



#43
Jordan, Christie
Kogoy, Beth
Mjoseth, Jeannie



#44
Beickman, Julie
Freeman, Shannon
Meadowns, Laura
Mosley, Karen
Swarens, Julie



#45 Manning, Shawn Rice, Alyssa Stoglin, Stephanie Upton, Laura



#50 Bishop, Azia Croley, Bebe Garland, Sharon Higginbotham, Stephanie



#51Baker, Stephanie
Jackson, Vonda
Oden, Debra



#52Denkins, Kim
Dowdell, Tammy
Gray, Jennifer



#53Helm, SeSe
Lukschu, Liz
Manning, Shawn



#55Fogle, Tanya
Proctor, Cathy
Stevens, Angel

Note: Some players wore multiple numbers over the course of their career, all numbers each individual wore are listed. Numbers begin 1978-present. The followings players' numbers were unavailable: Eagan (1978), Hurst (1978), Lykins (1978), Mountain (1989), and Rose (1983).





ALL-TIME KENTUCKY COACHES



SUE FEAMSTER • 1971-76

RECORD AT UK: 64-39 (62.1%)

Sue Feamster became UK's first head women's basketball coach of the modern era when the program regained its varsity status in 1974. Women's basketball had been a varsity sport at UK from 1903 until 1925, when the University senate passed a bill abolishing the sport for being "too strenuous" for

females. Feamster began coaching the UK women in 1971-72, when the squad earned a 10-3 record, and remained head coach as the squad rolled up a 26-15 record over the next two seasons. After women's basketball became a varsity sport, Feamster helped the program to a fast start, passing along to incoming coach Debbie Yow a squad that included All-American Pam Browning, who still holds several spots in the UK record book, and standout Ceal Barry.



DEBBIE YOW •1976-80

RECORD AT UK: 79-40 (66.4%)

In the last year of her four seasons at Kentucky, Debbie Yow's Wildcats stormed to a 24-5 record and earned the school's first trip to the national playoffs — then the Association of Intercollegiate Women's Athletics Tour-

nament. It was clear then that both Yow and the UK women's program were primed for success. And just as the Cats continued to earn postseason berths, Yow's career remained on the fast track as well. Yow enjoyed a successful coaching stint at Florida and subsequent athletics administration positions at Florida and UNC-Greensboro. She then became Athletics Director at St. Louis, and from 1994-2010, was AD at Maryland. She served as president of the National Association of Collegiate Athletics Directors.



TERRY HALL •1980-87

RECORD AT UK: 138-66 (67.6%)

Terry Hall held the laudable distinction of being the winningest coach in UK women's basketball history as well as owning the best winning percentage of any coach to guide the program. Hall coached the Cats to seven straight

winning seasons, starting with a 25-6 record and a trip to the second round of the AIAW national tournament before falling by one point to Maryland to end the 1980-81 season. The NCAA welcomed women's basketball into its ranks the following year, and that historical season ended with the Cats falling to eventual national champion Louisiana Tech in the Midwest Regional finals on the Lady Techsters' home floor. After the Cats failed to make the NCAA tournament in 1986-87, Hall left coaching for the business sector. But three years later, she accepted the head coaching job at Wright State University, where she coached for seven years before succumbing to cancer in 1997.



SHARON FANNING • 1987-95

RECORD AT UK: 134-97 (58%)

Sharon Fanning guided the Cats through eight seasons and despite a dubious beginning that saw her squad record back-to-back losing seasons, she never suffered another losing season. In just her third year, Fanning

coached the Wildcats to an impressive 23-8 record while also edging them into the top 25. UK won three tournament titles in 1989-90, including an 85-76 come-from-behind victory over Toledo in the NWIT Championship. The following season, the Wildcats advanced to the NCAA Tournament, UK's first appearance in the Big Dance in five years. Prior to her stint at UK, Fanning was a graduate assistant at Tennessee and a head coach at UT-Chattanooga. Since leaving UK, she was the head coach at Mississippi State University before retiring following the 2011-12 season.



BERNADETTE MATTOX • 1995-2003

RECORD AT UK: 91-135 (40.2%)

Bernadette Mattox spent eight seasons at the helm of the Wildcats basketball program. She began her coaching career at her alma mater, Georgia, but became a household name in Kentucky and across the nation when

she was hired by former Wildcats coach Rick Pitino as the first female Division I assistant "bench" coach for a men's team in 1990. She was promoted to assistant athletics director at Kentucky for one year before taking over the UK women's program in 1995. Her most notable season came in 1998-99, when she led the Cats to their first 20-plus win season and first appearance in the NCAA Tournament in nearly a decade. The Cats won their first NCAA Tournament game in 17 years, finished with a 21-11 overall record and captured seven wins in the SEC, the most conference wins in school history at the time. After leaving UK in 2003, Mattox served 10 seasons as an assistant coach for the WNBA's Connecticut Sun.



MICKIE DEMOSS • 2003-07

RECORD AT UK: 71-56 (55.9%)

Mickie DeMoss will best be remembered as the architect who took over a struggling program in 2003 and in just a short amount of time rebuilt UK women's basketball back into a national contender. During her tenure the Wildcats participated in postseason play three consecutive seasons (one

NCAA Tournament and two WNIT) and captured back-to-back 20-win seasons (2005-06 and 2006-07) for the first time since the 1989-90 and 1990-91 teams accomplished the feat. DeMoss was named the 2006 SEC Coach of the Year, a UK Hoops first, after guiding the Wildcats to the NCAA Tournament for the first time in seven seasons. The Cats posted a 22-9 overall record in 2005-06, including a school-record nine conference wins and Kentucky made national headlines when it defeated No. 1 Tennessee in Rupp Arena. It was UK's first win over a topranked team in school history. DeMoss also drastically increased fan attendance, as UK ranked in the top three of the SEC and top 20 in the national average attendance poll all four of her seasons. UK went from averaging 1,694 fans prior to her arrival in 2003 to breaking the school record with 5,863 fans per game in her final season.

Prior to UK, DeMoss spent 18 seasons at Tennessee, helping the Lady Vols garner six national championship titles and 13 Final Four appearances. She also was the head coach four seasons at Florida (1979-83). In eight seasons as a head coach, DeMoss has a career record of 116-124, including a 26-65 mark in the SEC. Since leaving UK, DeMoss has served as an assistant coach at Texas, Tennessee and for the WNBA's Indiana Fever. She is currently the associate head coach at her alma mater, Louisiana Tech.

ALL-TIME WILDCAT COACHES

Year	Overall	SEC	Finish	Post-Season	Head Coach
1974-75	16-9	-	-	None	Sue Feamster
1975-76	13-12	-	-	None	Sue Feamster
1976-77	19-7	-	-	None	Debbie Yow
1977-78	23-12	-	-	AIAW, NWIT 3rd Rd	Debbie Yow
1978-79	13-16	-	-	None	Debbie Yow
1979-80	24-5	-	-	AIAW	Debbie Yow
1980-81	25-6	-	-	AIAW	Terry Hall
1981-82	24-8	-	-	NCAA Regionals	Terry Hall
1982-83	23-5	6-2	East 2nd	NCAA 1st Round	Terry Hall
1983-84	15-13	2-6	East 3rd	None	Terry Hall
1984-85	16-12	3-5	East 4th	None	Terry Hall
1985-86	18-11	4-5	6th	NCAA 1st Rd	Terry Hall
1986-87	17-11	3-6	7th	None	Terry Hall
1987-88	14-15	0-9	10th	None	Sharon Fanning
1988-89	12-16	3-6	8th	None	Sharon Fanning
1989-90	23-8	3-6	8th	NWIT Champions	Sharon Fanning
1990-91	20-9	4-5	5th	NCAA 1st Rd	Sharon Fanning
1991-92	16-14	5-6	6th	None	Sharon Fanning
1992-93	18-10	5-6	6th	None	Sharon Fanning
1993-94	17-11	5-6	7th	None	Sharon Fanning
1994-95	14-14	4-7	9th	None	Sharon Fanning
1995-96	8-19	2-9	12th	None	Bernadette Mattox
1996-97	8-19	2-10	10th	None	Bernadette Mattox
1997-98	13-15	5-9	8th	None	Bernadette Mattox
1998-99	21-11	7-7	7th	NCAA 2nd Rd	Bernadette Mattox
1999-00	15-14	5-9	9th	None	Bernadette Mattox
2000-01	6-21	2-12	12th	None	Bernadette Mattox
2001-02	9-20	1-13	12th	None	Bernadette Mattox
2002-03	11-16	4-10	9th	None	Bernadette Mattox
2003-04	11-17	3-11	11th	None	Mickie DeMoss
2004-05	18-16	4-10	10th	WNIT Final Four	Mickie DeMoss
2005-06	22-9	9-5	4th	NCAA 2nd Rd	Mickie DeMoss
2006-07	20-14	6-8	7th	WNIT 3rd Rd	Mickie DeMoss
2007-08	17-16	8-6	4th	WNIT Quarterfinals	Matthew Mitchell
2008-09	16-16	5-9	10th	WNIT 2nd Rd	Matthew Mitchell
2009-10	28-8	11-5	2nd	NCAA Elite Eight	Matthew Mitchell
2010-11	25-9	11-5	2nd	NCAA 2nd Rd	Matthew Mitchell
2011-12	28-7	13-3	1st	NCAA Elite Eight	Matthew Mitchell
2012-13	30-6	13-3	2nd	NCAA Elite Eight	Matthew Mitchell
2013-14	26-9	10-6	4th	NCAA Sweet 16	Matthew Mitchell
2014-15	24-10	10-6	T4th	NCAA 2nd Rd	Matthew Mitchell





ALL-TIME KENTUCKY ASSISTANTS

Assistant Coaches Directory

Name	Years
Adeniyi Amadou	2014-Present
Andy Barnes	1987-89
Diane Beauchamp *	1977-78 (J.V.)
	1978-80
Dorothy Jean Berry	1981-83
Robin Board	1983-85 (G.A.)
Karen Booker	1989-91
Assoc. Head Coach	1994-95
Lisa Bressman	1989-91
Dawn Bryant	1994-95
Meghan Burke	1998-01
Niya Butts	2003-08
Ken Byrd	1995-97
Trey Clark	2001-03
Kerry Cremeans	1994-96 (G.A.)
Jane Dalton	1988-90 (G.A.)
Brandi Dunigan	1991-92 (S.A.)
Kyra Elzy	2008-2012
Myra Fishback	1991-92
Rick Griffith	1997-02
Scott Groninger	2002-03
Ilene Hauser	1990-94
Cindy Noble-Hauserman	1985-89
Jeff House	2013-2014
Matt Insell	2008-2013
Mike Kindred	1983-85
Jennifer Knoll	1992-94 (G.A.)
Mollie McClure	1996-98
Jerry McLaughlin	1989-94
Matthew Mitchell	2003-05
Donna Murphy	1985-87
Leslie Nichols	1996-2003
Lynn Norenberg	1981-83 (G.A.)
Wendy Palmer	2007-09
Carolyn Peck	1995-96
Shalon Pillow	2009-2014
Vonn Read	2005-08
Crystal Riley	2012-13 (S.A.)
Danielle Santos	2012-2014
Pam Stackhouse	2003-07
Christian Stefanopoulos	2014
Tamika Williams	2014-present
Camryn Whitaker	2015-present

G.A.-Graduate Assistant S.A.-Student Assistant

Year-by-Year Assistant Coaches

* First full-time women's assistant coach Note-Full-time assistants unless otherwise noted

1977-78	Diane Beauchamp
1978-79	Diane Beauchamp
1979-80	Diane Beauchamp
Hall Era	
1980-81	Dorothy Jean (Dottie) Berry
1981-82	Dorothy Jean (Dottie) Berry,
	Lynn Norenberg
1982-83	Dorothy Jean (Dottie) Berry,
	Lynn Norenberg
1983-84	Mike Kindred, Robin Board
1984-85	Mike Kindred, Robin Board
1985-86	Cindy Noble-Hauserman,

Donna Murphy 1986-87 Cindy Noble-Hauserman, Donna Murphy

Fanning Era		
1987-88	Andy Barnes,	
	Cindy Noble-Hauserman	
1988-89	Andy Barnes, Cindy Noble-	
	Hauserman, Jane Dalton	
1989-90	Jerry McLaughlin, Karen Booker,	
	Jane Dalton, Lisa Bressman	
1990-91	Jerry McLaughlin, Karen Booker,	
	llene Hauser, Lisa Bressman	
1991-92	Jerry McLaughlin, Myra Fishback,	
	llene Hauser, Brandi Dunigan	
1992-93	Jerry McLaughlin, Ilene Hauser,	
	Jennifer Knoll	
1993-94	Jerry McLaughlin, Ilene Hauser,	
	Jennifer Knoll	
1994-95	Karen Booker, Dawn Bryant,	
	Kerry Cremeans	

Mattox Era		
1995-96	Ken Byrd, Carolyn Peck,	
	Kerry Cremeans	
1996-97	Ken Byrd, Leslie Nichols,	
	Mollie McClure	
1997-98	Rick Griffith, Leslie Nichols,	
	Mollie McClure	
1998-99	Rick Griffith, Leslie Nichols,	
	Meghan Burke	
1999-2000	Rick Griffith, Leslie Nichols,	
	Meghan Burke	
2000-01	Leslie Nichols, Rick Griffith,	
	Meghan Burke	
2001-02	Leslie Nichols, Rick Griffith,	
	Trey Clark	
2002-03	Leslie Nichols, Scott Groninger,	
	Trey Clark	

DeMoss Fra

DEIVIUSS L	ıa
2003-04	Matthew Mitchell, Niya Butts,
	Pam Stackhouse
2004-05	Matthew Mitchell, Niya Butts,
	Pam Stackhouse
2005-06	Niya Butts, Vonn Read,
	Pam Stackhouse
2006-07	Niya Butts, Vonn Read,
	Pam Stackhouse

2007-08 Niya Butts, Wendy Palmer,

Mitchell Era

	,,,
	Vonn Read
2008-09	Kyra Elzy, Matt Insell,
	Wendy Palmer
2009-10	Kyra, Elzy, Matt Insell,
	Shalon Pillow
2010-11	Kyra, Elzy (Assoc. Head Coach),
	Matt Insell, Shalon Pillow
2011-12	Kyra, Elzy (Assoc. Head Coach),
	Matt Insell, Shalon Pillow
2012-13	Matt Insell, Shalon Pillow, Danielle
	Santos
2013-14	Jeff House, Shalon Pillow, Danielle
	Santos
2014-15	Adeniyi Amadou, Christian Stefanopoulos,
	Tamika Williams
2015-16	Adeniyi Amadou, Camryn Whitaker
	Tamika Williams

COACHING SPOTLIGHT

NIYA BUTTS



Niya Butts served as an assistant coach at Kentucky for five years and is now in her eighth season as the head coach of the Arizona women's basketball program.

JENERRIE EVERETTE



Former Wildcat Jenerrie Everette (2001-04) is in her second season as the head coach at Massachusetts-Lowell.

WENDY PALMER



Wendy Palmer was an assistant coach for two seasons under Matthew Mitchell is in her sixth season as the head coach at University of North Carolina at Greensboro.

CAROLYN PECK



Carolyn Peck served as an assistant under Bernadette Mattox and is now a college and professional basketball analyst for ESPN.

JENNY PFEIFFER



Former Wildcat Jenny Pfeiffer (2003-04, 2006-07) was the head women's basketball coach at Coker College, a Division II university in Hartsville, S.C.

Yow Era





1974-75

Back Row (L-R): Janie Begley, Sally Bussell, Pam Browning, Karen Kidd, Liz March, Carol Mindell, Brenda Wheeler, Linda Finamore, Manager. Front Row (L-R): Coach Sue Feamster, Wendy Martin, Ceal Barry, Ann French Thomas, Laura Schwager, Susie Sweitzer, Pam Sullivan, Cynthia Douglag, Manager.



1975-76

Back Row (L-R): Coach Sue Feamster, Lisa Kidd, Brenda Wheeler, Cathy Galloway, Janet Timperman, Liz March, Terri Galloway, Cael Barry, Teri Boyd, Debbie Mack, Manager Angie Williams. Front Row (L-R): Noreen White, Pam Browning, Karen Lewis, Melinda Warren, Kassie Kessinger, Sally Bussell.



1976-77

Back Row (L-R): Coach Debbie Yow, Debbie Oden, Karen Lewis, Laura Upton, Ann Deters, Janet Timperman, Pam Browning, Linda Edelman, Sharon Shipley (scorekeeper), Angie Williams (Statistician). Front Row: Mitzi Combs, Cathy Galloway, Teri Boyd, Ceal Barry, Debbie Mack.



1977-78

Back Row (L-R): Coach Debbie Yow, Maria Donhoff, Pam Browning, Laura Upton, Liz Lukschu, Jeannine Mjoseth, Janet Timperman, Assistant Coach Diane Beauchamp. Front Row (L-R): Manager Margaret LaFontaine, Debra Oden, Linda Edelman, Geri Grigsby, Debbie Mack, Terry Boyd, Mitti Combs, Trainer Mimi Porter.



1978-79

Back Row (L-R): Coach Debbie Yow, Trainer Mimi Porter, Tanya Fogle, Liz Lukschu, Maria Donhoff, Debra Oden, Manager Margaret LaFontaine, Assistant Coach Diane Beauchamp. Front Row (L-R): Carolline Huelskoetter, Arlene Baluyut, Linda Edelman, Debbie Mack, Janet Timperman, Geri Grigsby, Denise Fetter, Bonnie Sizemore.



1979-80

Back Row (L-R): Trainer Mimi Porter, Coach Debbie Yow, Debra Oden, Sharon Garland, Maria Donhoff, Liz Lukschu, Valerie Still, Linda Edelman, Tanya Fogle, Manger Margaret LaFontaine, Assistant Coach Diane Beauchamp. Front Row (L-R): Van Harden, Cathy Barber, Geri Grigsby, Pathy Jo Hedges, Lea Wise, Lori Edgington.



1980-81

Back Row (L-R): Trainer Mimi Porter, Coach Terry Hall, Kathy Lokie, Maria Donhoff, Jody Runge, Liz Lukschu, Valerie Still, Tanya Fogle, Assistant Coach Dottie Berry, Graduate Assistant Margaret LaFontaine. Front Row (L-R): Beth Kogoy, Lynette Lewis, Lori Edgington, Patty Jo Hedges, Lea Wise, Lisa Collins.



1981-82 • SEC Champions

Back Row (L-R): Coach Terry Hall, Graduate Assistant Lynn Norenberg, Kathy Lokie, Valerie Still, Jody Runge, Grace Odrick, Terri Naiser, Tanya Fogle, Assistant Coach Dottie Berry, Trainer Mimi Porter. Front Row (L-R): Manager Michele Oberst, Lisa Collins, Donna Martin, Patty Jo Hedges, Lori Edgington, Lea Wise, Diane Stephens, Manager Gary Loyd.



1982-83

Back Row (L-R): Assistant Coach Dottie Berry, Trainer Sue Stanley, Terri Naiser, Valerie Still, Jody Runge, Sally Loughton, Karen Mosley, Leslie Nichols, Lisa Collins, Graduate Assistant Lynn Norenberg, Coach Terry Hall. Front Row (L-R): Diane Stephens, Donna Martin, Patty Jo Hedges, Lea Wise, Audre Andrew, Lynnette Lewis.



1983-84

Back Row (I-R): Coach Terry Hall, Graduate Assistant Robin Board, Leslie Nichols, Debbie Miller, Karen Mosley, Melanie Warren, Jody Runge, Melissa Napier, Assistant Coach Mike Kindred, Volunteer Assistant Patty Jo Hedges, Trainer Sue Stanley. Front Row (I-R): Sandy Harding, Julie Duerring, Lisa Collins, Lynnette Lewis, Diane Stephens and Donna Martin.



1984-85

Back Row (L-R): Graduate Assistant Robin Board, Assistant Coach Milke Kindred, Laurie Hudgens, Shelly Miller, Michelle Smith, Melanie Warren, Karen Mosely, Debbie Miller, Coach Terry Hall. Front Row (L-R): Nancy Cowan, Monique Tarantini, Michele Pennie, Leslie Nichols, Diane Stephens, Bellita Croley, Sandy Harding.



1985-86

Back Row (L-R): Coach Terry Hall, Trainer Sue Stanley, Laurie Hudgens, Shelly Miller, Karen Mosley, Melanie Warren, Debbie Miller, Leslie Nichols, Assistant Coach Cindy Noble, Assistant Coach Donna Murphy. Front Row (L-R): Michele Pennie, Monique Tarantini, Pam Shrum, Jodie Whitaker, Bebe Croley, Lynne Elbert, Sandy Harding.



1986-87

Back Row (L-R): Assistant Coach Cindy Hauserman, Assistant Coach Donna Murphy, Lynne Elbert, Pam Shrum, Laurie Hudgens, Shannon Freeman, Melanie Warren, Davitria Harrell, Debbie Miller, Bebe Croley, Coach Terry Hall, Trainer Sue Stanley. Front Row (L-R): Kris Miller, Monique Tarantini, Michele Pennie, Lora Spencer, Mary Jane White, Jodie Whitaker, Sandy Harding.



1987-88

Back Row (L-R): Trainer Sue Stanley, Assistant Coach Cindy Noble Hauserman, Beth Ousley, Pam Shrum, Angel Stevens, Davitria Harrell, Shannon Freeman, Lora Spencer, Debbie Hoskins, Julie Whitaker, Assistant Coach Andy Barnes, Coach Sharon Fanning.

Front Row (L-R): Kris Miller, Mary Jane White, Monique Tarantini, Michele Pennie, Bebe Croley, Jodie Whitaker, Tracye Davis.



1988-89

Back Row (L-R): Publicist Rena Vicini, Manager Jenn Holman, Assistant Coach Andy Barnes, Assistant Coach Cindy Noble, Mary Custard, Pam Shrum, Angel Stevens, Lora Spencer, Vanessa Foster-Sutton, Jamie Hobgood, Stacy McIntyre, Coach Sharon Fanning, Trainer Sue Stanley, Graduate Assistant Jane Dalton, Manager Sharon McCauley. Front Row (L-R): Kris Miller, Malinka Salhi, Theresa Stewart, Jodie Whitaker, Ruth Mountain, Kristi Cushenberry, Tracye Davis.



1989-90 • WNIT Champions

Back Row (L-R): Assistant Coach Karen Booker, Graduate Assistant Lisa Bressman, Graduate Assistant Jane Dalton, Assistant Coach Jerry McLaughlin, Mia Daniel, Vanessa Foster-Sutton, Cathy Proctor, Lisa Ellis, Patressa Leonard, Josh Mills, Trainer Sue Stanley, Manager Susan Crabtree, Manager Tracy Livingston, Coach Sharon Fanning. Front Row (L-R): Kris Miller, Stacy McIntyre, Tracye Davis, Kristi Cushenberry, Tammy Dowdell, Jennifer Johnson, Malinka Salhi.





1990-91

Back Row (L-R): Graduate Assistant Ilene Hauser, Graduate Assistant Lisa Bressman, Jennifer Gray, Christe Jordan, Cathy Proctor, Tedra Eberhart, Coach Sharon Fanning, Jocelyn Mills, Rebekah Reasor, Tiundra Love, Pattressa Leonard, Assistant Coach Laren Booker, Assistant Coach Jerry McLaughlin. Front Row (L-R): Trainer Lucresia Hunter, Manager Mila Daniel, Stacy McIntyre, Jamie Hobgood, Tracye Davis, Kristi Cushenberry, Kayla Campbell, Karen Killen, Manager Jennifer Johnson, Manager Stacye Buzzanca.



1992-93

Back Row (L-R): Manager Sherri Hammons, Graduate Assistant Jennifer Kroll, Coach Jerry McLaughlin, Christina Jansen, Christe Jordan, Karri Koach, Coach Sharon Fanning, Jennifer Gray, Becky McKinley, Julie Swarens, Coach Ilene Hauser, Manager Nancy Eckland, Graduate Trainer Heidi Britten. Front Row (L-R): Manager Steven Duanhoo, Student Trainer Ericka Kennedy, Stacey Reed, Kayla Campbell, Cathy Proctor, Jocelyn Mills, Mia Daniel, Tedra Eberhart, Manager Brandi Dunigan, Manager Kevin Quatman.



1994-95

Back Row (L-R): Assistant Coach Karen Booker, Shaundra Roberts, Keeoma Wardford, Kim Denkins, Anne Sarkalahti, Vonda Jackson, Latasha Peterson, Stephanie Higginbotham, Assistant Coach Dawn Bryant. Front Row (L-R): Coach Sharon Fanning, Kristie Combs, Christina Jansen, Stephanie Baker, Karri Koach, Stacey Reed, Julie Swarens-Beickman, Chrissy Roberts, Graduate Assistant Kerry Cremeans.



1996-97

Back Row (L-R): Assistant Coach Ken Byrd, Coach Bernadette Mattox, Tiffany Wait, Kim Denkins, Katie Vieth, Vonda Jackson, Shawn Manning, Assistant Coach Leslie Nichols, Assistant Coach Mollie McClure. Front Row (L-R): Natalie Martinez, Nikki Hay, Shaunda Roberts, Robyn Embry, Patrice Boyd.



1991-92

Back Row (L-R): Publicist Gail Dent, Assistant Coach Jerry McLaughlin, Assistant Coach Myra Fishback, Jocelyn Mills, Cathy Proctor, Christe Jordan, Karri Koach, Coach Sharon Fanning, Jennifer Gray, Pattresa Leonard, Tiundra Love, Mia Daniel, Student Asst. Brandi Dunigan, Trainer Kim Bartley, Graduate Asst. Ilene Hauser. Front Row (L-R): Mgr. Kevin Quatman, Manager Diana Pardee, Stacey Reed, Kayla Campbell, Rebekah Reasor, Stacy McIntyre, Kristi Cushenberry, Tedra Eberhart, Karen Killen, Mgr. Stacye Buzzanca, Trainer Charlie Penny.



1993-94

Back Row (L-R): Publicist Gail Dent, Grad. Asst. Trainer Jennifer Wheeler, Student Trainer Jennifer Stewart, Academic Asst. Ester Cruz, Chrissy Roberts, Lyssa Simpson, Anne Sarkalahti, Karri Koach, Keeoma Warford, Stephanie Higginbotham, Stephanie Baker, Mgr Steven Duanhoo, Mgr Nancy Eckland, Mgr Jeanna Wagner, Staff Asst. Lee Reedy. Front Row (L-R): Coach Sharon Fanning, Asst. Coach Jenry McLaughlin, Stacey Reed, Tedra Eberhart, Kayla Campbell, Jennifer Gray, Christe Jordan, Christiana Jansen, Julie Swarens. Asst. Coach Jennifer Kroll.



1995-96

Back Row (L-R): Assistant Coach Ken Byrd, Assistant Coach Carolyn Peck, Shawn Manning, Marcia Webb, Kim Denkins, Vonda Jackson, Carmen Greenfield, Assistant Coach Kerry Cremeans, Coach Bernadette Locke-Mattox. Front Row (L-R): Domonique Mitchell, Tiffany Wait, Christina Jansen, Julie Swarens-Beickman, Shaunda Roberts, Torri Tilliman.



1997-98

Back Row (L-R): Coach Bernadette Mattox, Assistant Coach Rick Griffith, Stephanie Christman, Vonda Jackson, Katie Vieth, Kim Denkins, Laura Meadows, Assistant Coach Millie McClure, Assistant Coach Lealie Nichols. Front Row (L-R): Natalie Martinez, Natasha Ross, Tiffany Wait, Nikki Hay, Patrice Boyd, Jaye Barnes, Kenya Young.



1998-99

Back Row (L-R): Coach Bernadette Mattox, Assistant Coach Leslie Nichols, Katie Wieth, Shantia Owens, Laura Meadows, Tanesha Seaton, Stephanie Christman, Assistant Coach Meghan Burke, Assistant Coach Rick Griffith. Front Row (L-R): Natalie Martinez, Rae Keith, Carolyn Alexander, Tiffany Wait, Jaye Barnes, Kenya Young, Erica Jackson, LaTonya McDole.



2000-01

Back Row (L-R): Trainer Amy Plas Marlin, Assistant Coach Meghan Burke, Assistant Coach Rick Griffith, Assistant Coach Leslie Nichols, Strength and Conditioning Graduate Assistant Jason Nehring. Middle Row (L-R): Shareon "Niecee" Patterson, Shambrica Jones, Aisha Bonets, Selia Helm, LaTonya McDole, Alvine Mendeng. Front Row (L-R): Danyelle Payne, Dasieka Hawthorne, Nikki Young, Coach Bernadette Mattox, Rita Adams, Kristin Connoly, Stepanie Stoglin.



2002-03

Back Row (L-R): Trainer Pam Waller, Assistant Coach Trey Clark, Assistant Coach Scott Groninger, Assistant Coach Leslie Nichols, Strength and Conditioning Graduate Asst. Jason Nehring, Middle Row (L-R): Kristen Grassi, Jennerie Everette, Keiko Tate, Jennifer Humphrey, Selia Helm, Stephanie Stumbo (not pictured), Shambrica Jones, Danyelle Payne. Front Row (L-R): Jenny Pfeiffer, Rita Adams, Coach Bernadette Mattox, Sara Potts, Racquel Ellis.



2004-05

Back Row (L-R): Chante' Bowman, Keiko Tate, Eleia Roddy, Jennifer Humphrey, Sarah Elliott, Afton Perry, Stephanie Stumbo, Sade Buley. Front Row (L-R): Assistant Coach Matthew Mitchell, Coach Mickie DeMoss, Angela Phillips, Nastassia Alcius, Danyelle Payne, Sara Potts, Samantha Mahoney, Assistant Coach Pam Stackhouse, Assistant Coach Niya Butts.



1999-00

Back Row (L-R): Assistant Coach Rick Griffith, Assistant Coach Leslie Nichols, Tanesha Seaton, Shantia Owens, Katie Vieth, Laura Meadows, Stephanie Christman, LaTonya McDole, Assistant Coach Meghan Burke, Coach Bernadette Mattox. Front Row (L-R): Nikki Young, Natalie Martinez, Carolyn Alexander, Tiffany Wait, Melissa Langelier, Erica Jackson, Rita Adams.



2001-02

Back Row (L-R): Trainer Amy Marlin, Assistant Coach Trey Clark, Assistant Coach Rick Griffith, Assistant Coach Leslie Nichols, Strength and Conditioning Graduate Asst. Jason Nehring. Middle Row (L-R): Danyelle Payne, Shambrica Jones, Keiko Miller-Tate, Selia Helm, LaTonya McDole, Alvine Mendeng, Jenerrie Everette, Stephanie Stoglin. Front Row (L-R): Dasieka Hawthorne, Sara Potts, Coach Bernadette Mattox, Kristin Connoly, Rita Adams.



2003-04

Back Row (L-R): Afton Perry, Jennifer Goin, Keiko Tate, Jennifer Humphrey, Selia Helm, Jenerrie Everette, Shambrica Jones, Stephanie Stumbo, E'Lisa Ladson. Front Row (L-R): Assistant Coach Matthew Mitchell, Coach Mickie DeMoss, Angela Phillips, Nastassia Alcius, Danyelle Payne, Jenny Pfeiffer, Sara Potts, Racquel Ellis, Assistant Coach Niya Butts, Assistant Coach Pam Stackhouse.



2005-06

Back Row (L-R): LaQwesha "Moe" Gamble, Jenn'e Jackson, Jennifer "Lanky" Humphrey, Sarah Elliott, Eleia Roddy, Afton Perry, Stephanie Stumbo, Chante' Bowman. Front Row (L-R): Assistant Coach Vonn Read, Head Coach Mickie DeMoss, Carly Ormerod, Oreonna Taylor, Samantha Mahoney, Nastassia Alcius, Jenny Pfeiffer, Assistant Coach Pam Stackhouse, Assistant Coach Niya Rutts



T

ALL-TIME TEAMS



2006-07

Back Row (L-R): Brittany Edelen, Jenn'e Jackson, Jennifer Humphrey, Sarah Elliott, Eleia Roddy, Lydia Watkins, Amani Franklin. Front Row (L-R): Assistant Coach Vonn Read, Head Coach Mickie DeMoss, Carly Ormerod, Charte' Bowman, Nastassia Alcius, Samantha Mahoney, Jenny Pfeiffer, Moe Gamble, Assistant Coach Piny Satchbuse, Assistant Coach Piny Butts.



2007-08

Back Row (L-R): Christian Stefanopoulos (Video Coordinator), Leslie Lusk (Student Trainer), Melinda Redinger (Mgr.), Stephanie Tracey-Simmons (Strength Coach), Tricia Matysak (Head Trainer), Katle Kaiser (Mgr.), Beth Davis (Administrative Assistant). Middle Row (L-R): Assistant Coach Wondy Palmer, Assistant Coach Vonn Read, Lydia Watkins, Jenn'e Jackson, Eleia Roddy, Sarah Elliott, Catina Bett, Amani Franklin, Victoria Dunlap, (Assoc. Head Coach Niya Butts), Pam Stackhouse (Asst. AD/Women's Basketball), Matthew Mitchell (Head Coach). Front Row (L-R): Brittany Edelen, Amber Smith, Carly Ormerod, Chanté Bowman, Samantha Mahoney, Carly Morrow, Ali Lomax, Chelsea Chowning.



2008-09

Back Row (L-R): Lindsay Halligan (Mgr.), Dr. Robert Hosey (Team Doctor), Dean DiMarco (Mgr.), Melinda Redinger (Mgr.), Stephanie Tracey-Simmons (Strength Coach), Tricia Matysak (Head Trainer), David Stefanopoulos (Mgr.), Donovan Rogers (Mgr.), Angelique Moss (Student Trainer), Middle Row (L-R): Pam Stackhouse (Asst. AD/Womer's Baskeball), Sarah Rowe, Amani Franklin, Jenn'e Jackson, Jackie Sanders, Catina Bett, Eleia Roddy, Lydia Watkins, Victoria Dunlap, Rebecca Gray, Keyla Snowden, Christian Stefanopoulos (Video Coordinator). Front Row (L-R): Assistant Coach Kyra Elzy, Matthew Mitchell (Head Coach), Brittany Edelen, Carly Ormerod, Amber Smith, Carly Morrow, Assistant Coach Matt Insell, Assistant Coach Wendy Palmer.



2009-10

Back Row (I-R): Stephanie Campbell (Admin. Assistant), Brian Sensibaugh (Mgr.), B.J. Hazelwood (Mgr.), Stephanie Tracey-Simmons (Strength Coach), Christian Stefanopoulos (Video Coordinator), Donovan Rogers (Mgr.), David Stefanopoulos (Mgr.), Amy Tilley (Recruiting Assistant), Middle Row (I-R): Assistant Coach Matt Insell, Assistant Coach Shalon Pilliow, Amani Franklin, Brittany Henderson, Anna Cole, Lydia Watkins, Victoria Dunlap, Assistant Coach Kyra Elzy, Pam Stackhouse (Asst. AD/Women's Basketball). Front Row (I-R): A'dia Mathies, Rebecca Gray, Crystal Riley, Matthew Mitchell (Head Coach), Amber Smith, Carly Morrow, Keyla Snowden. (Not) pictured: Bernisha Pinkett)



2010-11

Back Row (L-R): Kyra Elzy (Associate Head Coach), Sarah Gerichs (Student Athletic Trainer), Karen Hewitt (Video Coordinator), Stephanie Campbell (Admin. Assistant), Nikiki Stewart (Recruiting Assistant), Phillip Smith (Mgr.), David Stefanopoulos (Mgr.), Brian Sensibaugh (Mgr.), Donovan Rogers (Mgr.), Shalon Pillow (Assistant Coach). Middle Row (L-R): Assistant Coach Matt Insell, Stephanie Tracey-Simmons (Strength Coach), Amber Smith, Carly Morrow, Brittany Henderson, Samantha Drake, Sarah Beth Barnette, Victoria Dunlap, A'dia Mathies, Courtney Jones (Senior Athletic Trainer), Pam Stackhouse (Asst. AD/Women's Basketball). Front Row (L-R): Maegan Conwright, Jennifer O'Neill, Crystal Riley, Matthew Mitchell (Head Coach), Keyla Snowden, Bernisha Pinkett, Kastine Evans.



2011-12

Back Row (L-R): Sarah Gerichs (Student Athletic Trainer), Amy Tilley (Staff Support Associate), Karen Hewitt (Video Coordinator), Angela Schoenherr (Staff Support Associate), Stephanie Tracey-Simmons (Strength & Conditioning Coach), Courtney Jones (Senior Athletic Trainer), Kalee Robertson (Mgr.), Rachel Smith (Mgr.), Storm Dickerson (Mgr.), Middle Row (L-R): Brian Sensibaugh (Mgr.), Kevin Stewart (Mgr.), Kastine Evans, Maegan Conwright, Brittany Henderson, DeNesha Stallworth, Samantha Drake, Azia Bishop, Samarie Walker, Bra'Shey Ali, Bria Goss, Donovan Rogers (Mgr.), David Stefanopoulos (Mgr.). Front Row (L-R): Ukari Figgs (Asst. AD/Women's Basketball), Kyra Elzy (Associate Head Coach), Bernisha Pinkett, Crystal Riley, Amber Smith, Matthew Mitchell (Head Coach), Revis Sonword, Jennifer O'Neill, d'dial Matthies, Matt Insell (Assistant Coach), Shalon Pillow (Assistant Coach),





2012-13

Back Row (L-R): Morgan Jett (Mgr.), Amy Tilley (Staff Support Associate), Courtney Jones (Senior Athletic Trainer), Angela Schoenherr (Staff Support Associate), Tiffany Hayden (Academic Counselor), Brian Sensibaugh (Mgr.), Brice Littlepage (Mgr.), Justin McKinley (Mgr.), Storm Dickerson (Mgr.), Middle Row (L-R): Bob Dunn (Video Coordinator), Crystal Riley (Student Assistant), Ballon Pillow (Assistant Coach), Danielle Santos (Assistant Coach), Brittany Henderson, Jelléah Sidney, Denesha Stallworth, Samantha Drake, Azia Bishop, Samarie Walker, Maegan Conwright, Matt Insell (Assistant Coach), Ukari Figgs (Asst. AD/Women's Basketball), Stephanle Tracey-Simmons, Strength & Conditioning Coach. Front Row (L-R): Bernisha Pinkett, Jennifer O'Neill, Bria Goss. Matthew Mitchell (Head Coach). A'dia Mathies. Kastine Evans and Janee Thompson.



2013-14

Back Row (L-R): Danielle Santos (Assistant Coach), Jeff House (Assistant Coach), Shalon Pillow (Assistant Coach), Storm Dickerson (Mgr.), Morgan Jett (Mgr.), Brice Littlepage (Mgr.), Tiffany Hayden (Academic Counselor), Justin Mathis (Mgr.), Courtney Jones (Senior Athletic Trainer), Beth Price (Staff Support Associate), Amy Tilley (Administrative Support Associate), Middle Row (L-R): Bob Dunn (Video Coordinator), Kyvin Goodin-Rogers, Jelléah Sidney, DeNesha Stallworth, Samantha Drasek, Azia Bishop, Samarie Walker, Bernisha Pinkett, Ukari Figgs (Asst. AD/Women's Basketball), John Spurlock (Strength & Conditioning Coach), Crystal Riley (Staff Support Associate). Front Row (L-R): Linnae Harper, Bria Goss, Kastine Evans, Matthew Mitchell (Head Coach), Jennifer O'Neill, Janee Thompson, Makavia Eons.



2014-15

Back Row (L-R): Morgan Jett (Mgr.), Abby Newton (Student Athletic Trainer), Courtney Jones (Senior Athletic Trainer), Beth Price (Staff Support Associate), John Spurlock (Strength & Conditioning Coach), Tiffany Hayden (Academic Counselor), Will Alton (Video Coordinator), Eric Huster (Mgr.), Alex Day (Mgr.). Middle Row (L-R): Amani Franklin (Staff Support Associate), Crystal Rilley ((Staff Support Associate), Tamika Williams (Assistant Coach), Christian Stefanopoulos (Assistant Coach), Back Row (L-R): Alyssa Rice, Jelléah Sidney, Alexis Jennings, Ivana Jakubcova, Azia Bishop, Kyvin Goodin-Rogers, Adeniyi Amadou (Assistant Coach), Amy Tilley (Asst. AD/Women's Basketball), Kortez Wilson (Equipment Mgr.), Storm Dickerson (Mgr.). Front Row (L-R): Jaycee Coe, Janee Thomoson, Bria Goss. Head Coach Matthew Mitchell, Jennifer O'Neill, Limnae Harner. Makavia Eons.

ALL-TIME ROSTER BY PREVIOUS COLLEGE/UNIVERSITY

1982-83	Terri Naiser – Hanover College		Kristen Grassi – Hill Junior College Samantha Newton – Wabash Valley Junior College
1985-86	Shelly Miller – Penn St. (played volleyball)	2004	E'Lisa Ladson – Wesleyan College (Ga.)
1989	Mary Custard – Lees Junior College Ruth Ann Mountain – Lees Junior College	2004-07	Nastassia Alcius – Dayton
4000.00	Theresa Stewart – Lees Junior College	2008	Chelsea Chowning – Xavier
1989-90	Vanessa Foster-Sutton – Truett-McConnell Junior College Malinka Salhi – Independence Junior College Lisa Ellis – Oregon St., Long Beach St.	2009-10	Rebecca Gray – North Carolina Jackie Sanders – Gulf Coast Community College
1991-92	Rebekah Reasor – Chowah Junior College	2009-12	Keyla Snowden – Akron Crystal Riley – LSU
1993-95	Stephanie Baker – Sullivan Junior College	2012-14	Samarie Walker – Connecticut DeNesha Stallworth – California
1997-98	Nikki Hay – Northeastern Oklahoma Junior College	2013-15	Jelléah Sidney – Chipola Junior College
1998-99	Jaye Barnes – Florida Community College		Ivana Jakubcova – Murray State College
1999	Rae Keith – Cincinnati St. Community College	•	, c
1999-00 2002	Erica Jackson – Central Florida Community College Shantia Owens – Trinity Valley Community College Shareon Patterson – Pensacola Junior College	zu15-pres.	Evelyn Akhator – Chipola Junior College Makenzie Cann - Cincinnati
2003-04	Racquel Ellis – Cincinnati St. Community College		



CATS IN THE PROFESSIONAL/INTERNATIONAL RANKS



WILDCATS IN THE PROS

Azia Bishop

Ses Okullari 55 Genclik (Turkey), 2015-present

Victoria Dunlap

Washington Mystics (WNBA), 2011-2012 Ankara (Turkey), 2011 Hapoel Rishon Lezion (Israel), 2012 Seattle Storm (WNBA), 2012 Sport León (Spain), 2015-present

Kastine Evans

Leicester Riders (England), 2014-15



Amani Franklin

BC Nokia (Finland), 2012-2013 TG 1889 Sandhausen (Germany), 2011-2012 TSV Amicitia Viernheim (Germany), 2010-2011

Bria Goss

Hyvinkaan Ponteva (Finland), 2015-present

Jennifer Humphrey

Basket Landes (France), Sept. 2011-2013 Basket Landes (France), Oct. 2010 - May 2011 Calais (France), Sept. 2009 - April 2010 Basket Landes (France), Jan. 2009 - April 2009 Maccabi Bnot Ashod (Israel), Oct. 2008 - Dec. 2008 Lodz (Poland), Oct. 2007 - April 2008



Los Angeles Sparks (WNBA), 2013-14 Ramat Hasharon (Israel) 2014-present

Jennifer O'Neill

Minnesota Lynx (WNBA), 2015 Hapoel Rishon Le-Zion (Israel) 2015-16

Shantia Owens

Miami Sol (WNBA), 2000 Charlotte Sting (WNBA), 2000-2002 Gran Canaria (Spain), 2000 Ensino (Spain), 2000 Mersin (Turkey), 2006 Boa Viagem (Portugal), 2007 Odra Brzeg (Poland), 2007-2008

Eleia Roddy

Ensino (Spain), 2010

Valerie Still

Columbus Quest (APL), 1996-99
Washington Mystics (WNBA), 1999
Orlando Miracle (WNBA), 2002,
Assistant Coach
Washington Mystics (WNBA), 2001,
Assistant Coach
GBC Milano (Italy), 1983-1985
GEAS/ Spagetti Express Sesto San Giovanni
Italy), 1985-1988
Nuvenia Magenta (Italy), 1988-1990
Pool Comense Como (Italy), 1990-1991
Sireg Alzate Brianza (Italy), 1991-1992
Conad Cesena (Italy), 1992-1993
Famila Schio (Italy), 1994



DeNesha Stallworth

Stadium Casablanca (Spain), 2014-2015 Universitario de Ferrol (Spain), 2015 SEQ Basketball (Australia), 2015-present

Tiffany Wait

Orlando Miracle (WNBA), 2000-2002

Samarie Walker

Stadium Casablanca (Spain), 2014-2015 Gladstone Port City Power (Australia), 2015 Visby Ladies (Sweden), 2015-present



2014 WNBA DRAFT

DeNesha Stallworth Connecticut Sun 3rd round (25th pick overall)

2013 WNBA DRAFT

A'dia Mathies Los Angeles Sparks 1st round (10th pick overall) - *Highest pick in program* history

2011 WNBA DRAFT

Victoria Dunlap......Washington Mystics 1st round (11th pick overall)

2000 WNBA DRAFT

Shantia Owens Phoenix Mercury 4th round (53rd pick overall)*

*Did not play for team that drafted her

PROFESSIONAL AWARDS/HONORS

- 1997, ABL Finals MVP, Valerie Still, Columbus Quest
- 1998, ABL Finals MVP, Valerie Still, Columbus Quest
- All-ABL Team (top 10 players in the ABL League),
 Valerie Still
- 8-time Italian League All-Star, Valerie Still







CATS REPRESENT AMERICA

Linnae Harper (2013 and 2015)

Harper played for the U19 World Championship team, helping the USA reach a 9-0 record and win a gold medal in Lithuania. She averaged 8.4 points, 5.0 rebounds, 3.6 assists and 2.0 steals per game. In 2015, Harper was a member of the USA Women's Pan American Team which went 4-1, falling to Canada in the gold-medal game. Harper averaged 8.2 points, 1.8 rebounds and a team-high tying 1.8 steals per game, playing in all five contests.

Liz Lukschu/Maria Donhoff (1978)

Both Lukschu and Donhoff won a silver medal in the Junior Pan American Games (1978) with the USA National Junior Women's Basketball team that toured South America.

Valerie Still (1980, 81, 82)

Following her freshman and junior year, Still played for the USA R. William Jones Cup team in Taipei, Taiwan. In the summer of 1981, she competed for the U.S. in the World University Games in Romania, where she helped lead the team to a silver medal.

Patty Jo Hedges (1983)

Hedges was a member of the silver medal winning 1983 USA World Championship Team which compiled a 6-2 record in Sao Paulo, Brazil. Hedges was also a member of the gold medal winning 1983 Junior Pan American Games, which registered a perfect 5-0 record in Caracas, Venezuela.

Bebe Croley (1985, 86)

Croley represented UK two straight years (1985 and '86) on the USA Select squad. In the summer of 1985, Croley and the US squad toured Europe and participated in the Jones Cup competition in Taiwan. In 1986, the Select team competed in the Canadian Invitational games. It marked the second straight year Bebe was named to the USA team.

Jodie Whitaker (1986, 87)

Whitaker played on the Gold medal-winning South squad in the summer of 1986 and went on to compete on the USA Junior Pro team that competed in the Jones Cup tournament in Taiwan in 1987.

Stacey Reed (1995)

Reed won a silver medal as a member of the World University Games Team. She then helped the USA Basketball's Jones Cup team take a Gold medal in Taiwan. She was a member of the USA Junior Select team in the summer of 1992.

Bernadette Mattox (1998)

Mattox was the first head coach for a women's basketball team at UK to be selected to coach at the USA Women's World Championship. Mattox helped lead the 1998 World Championship team to an 8-0 record and its third gold medal by defeating Russia 71-65.








PATTY JO HEDGES



BEBE CROLEY





RETIRED JERSEY - VALERIE STILL

UK's All-Time Leading Scorer and Rebounder, UK Hall of Fame Charter Class

Some programs have a once-in-a-lifetime player who serves as a standard for all future student-athletes. An exceptional personality. An outstanding role model. A great basketball player. For Kentucky, that player is Valerie Still.

Although Still played long ago (1979-83), she remains the "Top Cat" in UK women's basketball annals. She was honored as such on Jan. 12, 2003 with a jersey retirement ceremony at halftime of the Alabama game. She became the first female letter winner in any UK sport to have her jersey retired

Still is the leader among all Wildcats (men or women) for career scoring (2,763) and rebounding (1,525). She was a three-time consensus All-American. She led the program in scoring four-straight seasons with a career average of 23.2 points. At one point during the 1981-82 season, she led the nation in both scoring and rebounding before finishing second in both categories (24.8 ppg and 14.3 rpg).

She led the Cats to their highest national ranking (4th) in 1983 and helped UK roll up a 30-game home court win streak from 1980-82.

In 1983, Still led the sixth-ranked Cats to an 80-66 upset over powerhouse Old Dominion before a record crowd of 10,622 in UK's Memorial Coliseum.

After leaving Kentucky, Still had a successful career in the Italian Professional League. While in Italy, Still was a television actress and hosted her own TV show, "Still Basket." She is also an accomplished print model and a professional caliber jazz, pop and concert pianist.


Upon her return to the United States, Still became a charter member of the American Basketball League for Women and was a two-time MVP of the ABL Championship Series. Still later played for the Washington Mystics of the WNBA before retiring from basketball. She also was an assistant coach for the Orlando Miracle for two seasons.

Still returned to Lexington to complete her degree in animal sciences and graduated with honors in 2001. She went on to earn a master's degree in African American and African studies at The Ohio State University and is working on a doctorate dissertation from there as well.

In September 2005, Still was inducted into the charter class in the newly created UK Athletics Hall of Fame. She was the only female of the 88 inductees.

Still currently lives in Palmyra, N.J. with her son, Aaron, who is attending the Naval Academy Preparatory School. Recently, Still has starred in

OWN's "Mom's Got Game" a reality show which explores the relationship with former WNBA basketball star Pamela McGee and her 25-year-old son, Denver Nuggets center, JaVale McGee. She also owns a publishing company, STILL Publications. One of her first projects was the release of UK legendary sports writer Russell Rice's latest book on UK basketball, "Big Blue Nation: Kentucky's Native Sons and Daughters."



Still was presented with the key to the city of Lexington in 2003.

UK Athletics Director Mitch Barnhart and former UK President Dr. Lee Todd, Jr., present Still with her Hall of Fame honor in September 2005.











KENTUCKY CAREER RECORDS

	MES PLAYED				
	Player		Years		
	A'dia Mathies (G)		2010-13		
	(astine Evans (G)		2011-14		
	Brittany Henderson (F) Azia Bishop (C)		2010-13 2012-15		
	Bria Goss (G)		2012-15		
	/ictoria Dunlap (F)		2008-11		
	ennifer O'Neill (G)		2011-15		
	Sam Mahoney (G)		2005-08		
5	Sarah Elliott (C)		2005-08		
E	Bernisha Pinkett (G)		2011-14		
GAN	NES STARTED				
	Player		Years		
1.	A'dia Mathies		2010-13		
2.	Victoria Dunlap		2008-11		
3.	Sam Mahoney		2005-08		
4.	Valerie Still		1979-83		
	Bria Goss		2012-15		
6.	Tiffany Wait		1995-2000		
7.	Lea Wise		1979-83		
8.	Stacey Reed		1991-95		
9.	Patty Jo Hedges		1979-83		
	Amber Smith		2008-12		
	FFD 0057****				
CAR	EER SCORING		_		
	Player	Season	G	Avg	Pts
1.	Valerie Still (C)	1979-83	119	23.2	2,763
2.	A'dia Mathies (G)	2010-13	140	14.4	2,014
3.	Victoria Dunlap (F)	2008-11	133	13.9	1,846
4.	Leslie Nichols (F)	1982-86	111	18.2	1,797
5.	Sam Mahoney (G)	2005-08	132	12.1	1,601
5.	Pam Browning (C)	1974-78	107	14.9	1,598
7.	Sara Potts (G/F)	2001-05	117	13.4	1,563
8.	Sarah Elliott (C)	2005-08	132	11.4	1,502
9.	Liz Lukschu (C)	1977-81	119	12.5	1,488
10.	SeSe Helm (C)	2000-04	108	13.8	1,487
sco	RING AVERAGE				
300	Player	Season	G	Pts	Avg
1.	Valerie Still	1979-83	119	2,763	23.2
2.	Leslie Nichols	1982-86	111	1,797	18.2
3.	Pam Browning	1974-78	n/a	1,598	14.9
4.	A'dia Mathies	2010-13	140	2,014	14.4
5.	Bebe Croley	1984-88	94	1,399	14.2
6.	Victoria Dunlap	2008-11	133	1,846	13.9
7.	SeSe Helm	2000-04	108	1,487	13.8
8.	Sara Potts	2001-05	117	1,563	13.4
9.	Stacev Reed	1991-95	114	1,482	13.0
10.	Jodie Whitaker	1985-89	111	1,433	12.9
				_,	
FIEL	D GOALS MADE				
	Player	Seasons	G	FGA	FGM
1.	Valerie Still	1979-83	123	1,931	1,118
2.	Leslie Nichols	1982-86	111	1,448	757
3.	A'dia Mathies	2010-13	140	1,687	712
4.	Victoria Dunlap	2008-11	133	1,473	696
5.	Sarah Elliott	2005-08	132	1,221	657
6.	SeSe Helm	2000-04	108	1,195	590
7.	Elisabeth Lukschu	1977-81	119	999	586
8.	Jodie Whitaker	1985-89	111	1,317	571
9.	Belitta Croley	1984-88	94	1,148	569
10.	Sam Mahoney	2005-08	132	1,436	560
FIEL	D GOALS ATTEMPTE		_		
	Player	Seasons	G	FGM	FGA
1.	Valerie Still	1979-83	123	1,118	1,931
2.	A'dia Mathies	2010-13	140	712	1,687
3.	Victoria Dunlap	2008-11	133	696	1,473
4.	Leslie Nichols	1982-86	111	757	1,448
5.	Sam Mahoney	2005-08	132	560	1,436
6.	Sara Potts	2001-05	117	552	1,389

2 D	15					
7.	Stacey Reed	1991-95	114	512	1,318	
8.	Jodie Whitaker	1985-89	111	571	1,317	
9.	Jennifer O'Neill	2011-15	133	472	1,255	
10.	Sarah Elliott	2005-08	132	657	1,221	
FIELI	D GOAL PERCENTAGI	(MIN. 400 ATTEM	PTS)			
	Player	Seasons	FGM	FGA	Pct	
1.	Liz Lukschu	1977-81	586	999	.587	
2.	Valerie Still	1979-83	1,118	1,931	.578	
3.	Debbie Miller	1983-87	396	699	.560	
4.	Sarah Elliott	2005-08	657	1,221	.538	
5.	Leslie Nichols	1982-86	757	1,448	.523	
6.	J. Humphrey	2003-07	365	714	.511	
7.	Karen Mosley	1982-86	470	909	.510	
8.	Lisa Collins	1980-84	415	815	.509	
9.	DeNesha Stallworth	2013-14	332	662	.502	
10.	Samarie Walker	2012-14	339	677	.501	
3-PO	INT FIELD GOALS MA	ADE				
	Player	Years	Pct	3FGA	3FG	
1.	Sara Potts	2001-05	.377	719	271	
2.	Jennifer O'Neill	2011-15	.349	564	197	
3.	A'dia Mathies	2010-13	.368	481	177	
4.	Keyla Snowden	2010-2012	.369	477	176	
5.	Stacey Reed	1991-95	.320	548	175	
6.	Jenny Pfeiffer	2003-07	.347	467	162	
7.	Tiffany Wait	1995-2000	.361	319	115	
8.	Sam Mahoney	2005-08	.318	355	113	
9.	Bria Goss	2012-15	.306	366	112	
10.	Kristi Cushenberry	1988-92	.397	277	110	
3-PO	INT FIELD GOALS AT	TEMPTED				
	Player	Years	Pct	3FG	3FGA	
1.	Sara Potts	2001-05	.377	271	719	
2.	Jennifer O'Neill	2011-Present	.349	197	564	
3.	Stacey Reed	1991-95	.320	176	548	
4.	A'dia Mathies	2010-13	.368	177	481	
5.	Keyla Snowden	2010-2012	.369	176	477	
6.	Jenny Pfeiffer	2003-07	.347	162	467	
7.	Carly Morrow	2008-11	.273	108	395	
8.	Christina Jansen	1992-96	.252	98	388	
9.	Bria Goss	2012-15	.306	112	366	
10.	Sam Mahoney	2005-08	.318	113	355	
3-PT	FIELD GOAL PERCEN	TAGE (MIN. 200 AT	т.)			
	Player	Years	3FG	3FGA	Pct	
1.	Kristi Cushenberry	1988-92	110	277	39.7	
2.	Sara Potts	2001-05	271	719	37.7	
3.	Keyla Snowden	2010-2012	176	477	36.9	
4.	Jodie Whitaker	1985-89	80	217	36.8	
_	A'dia Mathies	2010-13	177	481	36.8	
6.	Shaunda Roberts	1994-96	103	284	36.2	
7.	Tiffany Wait	1995-2000	115	319	36.1	
8.	Mia Daniel	1989-93	90	253	35.5	
9. 10.	Jennifer O'Neill Jenny Pfeiffer	2011-Present 2003-07	197 162	564 467	34.9 34.7	
FREE	THROWS MADE Player	Seasons	G	PCT.	FTA	FTM
1.	Valerie Still	1979-83	119	.704	748	527
2.	Victoria Dunlap	2008-11	133	.623	714	445
3.	A'dia Mathies	2010-13	140	.700	590	413
4.	Bria Goss	2012-15	134	.819	486	398
5.	Tiffany Wait	1996-2000	122	.792	500	396
6.	Sam Mahoney	2005-08	132	.675	545	368
7.	Kristi Cushenberry	1989-92	118	.780	407	318
8.	Elisabeth Lukschu	1978-81	119	.687	460	316
9.	Bria Goss	2012-Present	106	.825	377	311
10.	Stacy McIntyre	1989-92	116	.710	416	296



KENTUCKY CAREER RECORDS

FREE	THROWS ATTEMPTED						5.	Lea Wise	1979-83	120	464	3.866
	Player	Seasons	G	PCT.	FTM	FTA	6.	Angela Phillips	2003-05	62	230	3.710
1.	Valerie Still	1979-83	119	.861	527	748	7.	Rita Adams	1999-2003	110	400	3.636
2.	Victoria Dunlap	2008-11	133	.623	445	714	8.	Amber Smith	2008-2012	123	425	3.455
3.	A'dia Mathies	2010-13	140	.700	413	590	9.	Tracye Davis	1987-91	113	367	3.247
4.	Sam Mahoney	2005-08	132	.675	368	545	10.	Leslie Nichols	1982-86	111	323	2.909
5.	•	1996-2000	122		396	500	10.	Econe Micholo	1302 00	111	323	2.505
	Tiffany Wait			.792			BLO	cvs				
6.	Bria Goss	2012-15	134	.819	398	486	BLO		C	G	A	Blks
7.	Liz Lukschu	1978-81	119	.687	316	460	١.	Player	Seasons		Avg	
8.	Stacy McIntyre	1989-92	116	.710	296	416	1.	Sarah Elliott	2005-08	132	1.47	195
9.	Kristi Cushenberry	1989-92	118	.780	318	407	2.	Victoria Dunlap	2008-11	133	1.34	178
10.	LaTonya McDole	1999-2002	117	.571	232	406	3.	Valerie Still	1979-83	119	1.31	156
							4.	Azia Bishop	2012-15	134	1.13	152
FREE	THROW PERCENTAGE	(MIN. 200 ATT.)					5.	J. Humphrey	2003-07	129	0.83	107
	Player	Seasons	G	FTM	FTA	PCT.	6.	Leslie Nichols	1982-86	111	0.92	102
1.	Jenny Pfeiffer	2003-07	119	247	287	.861	7.	Samarie Walker	2011-14	96	1.00	96
2.	Amani Franklin	2007-10	127	192	233	.824	8.	Laura Meadows	1997-2000	89	1.17	95
3.	Bria Goss	2012-15	134	398	486	.819	9.	Rita Adams	1999-2003	110	0.74	81
4.	Jodie Whitaker	1986-89	111	211	259	.810		Shantia Owens	1998-2000	61	1.33	81
5.	Tiffany Wait	1996-2000	122	396	500	.792						
6.	Debbie Miller	1984-87	109	300	239	.790	BLO	CKS PER GAME (MIN. 50	BLOCKS)			
7.	Selia Helm	2001-04	108	291	369	.789		Player	Seasons	G	Blks	Avg
8.	Sara Potts	2002-05	117	188	240	.783	1.	Sarah Elliott	2005-08	132	195	1.47
9.	Kristi Cushenberry	1989-92	118	318	407	.780	2.	DeNesha Stallworth	2012-14	65	87	1.34
10.	Sandy Harding	1984-87	111	173	224	.770	3.	Shantia Owens	1998-2000	61	81	1.33
10.	Sandy Haramb	1304 07		1,3		.,,,] .		2008-11	133	178	1.33
DED	DUNDS						5.	Victoria Dunlap Valerie Still	1979-83	119	156	1.33
KED		C	_		D-L		6.	Victoria Dunlap	2008-11	100	129	1.29
	Player	Seasons	G	Avg	Reb		7.	Laura Meadows	1997-2000	89	95	1.17
1.	Valerie Still	1979-83	119	12.8	1,525		1	Lisa Ellis			68	1.17
2.	Victoria Dunlap	2008-11	133	8.3	1,099		8.		1988-90	59		
3.	J. Humphrey	2003-07	129	7.5	964		9.	Azia Bishop	2012-15	134	152	1.13
4.	Leslie Nichols	1982-86	111	7.9	877		10.	Samarie Walker	2011-14	96	96	1.00
5.	Sarah Elliott	2005-08	132	6.1	800							
6.	Debra Oden	1976-80	109	7.2	785		STE	ALS				
7.	Samarie Walker	2012-14	96	8.1	777			Player	Seasons	G	Avg	Stls
8.	Kim Denkins	1994-98	107	7.1	762		1.	A'dia Mathies	2010-13	140	2.286	320
9.	Liz Lukschu	1977-81	119	6.1	722		2.	Stacey Reed	1991-95	114	2.710	309
10.	LaTonya McDole	1998-2002	116	6.1	711		3.	Victoria Dunlap	2008-11	133	2.310	307
							4.	Leslie Nichols	1982-86	111	2.504	278
REBO	OUNDING AVERAGE (M	IN. 50 GAMES P	LAYED)				5.	Patty Jo Hedges	1979-83	120	2.266	272
	Player	Seasons	G	Reb	Avg		6.	Rita Adams	1999-2003	110	2.427	267
1.	Valerie Still	1979-83	119	1,525	12.8		7.	LaTonya McDole	1998-2002	117	2.076	243
2.	Victoria Dunlap	2008-11	133	1,099	8.3		8.	Christina Jansen	1992-96	107	2.140	229
3.	Samarie Walker	2012-14	96	777	8.1		9.	Sandy Harding	1983-87	111	2.018	224
4.	Leslie Nichols	1982-86	111	877	7.9		10.	Valerie Still	1979-83	119	1.689	201
5.		2003-07	129	964	7.5		10.	valence Still	1373 03	113	1.005	201
5. 6.	J. Humphrey Debra Oden	1976-80	109	785	7.5 7.2		STE	ALS PER GAME (MIN. 75	STEALS)			
7.	Kim Denkins				7.2		312	Player	Seasons	G	Stls	Λνα
7. 8.		1994-98 1989-93	107 103	762 703	7.1 6.8		1.	•	1991-95	114	309	Avg 2.710
	Jocelyn Mills						1	Stacey Reed				
9.	Bebe Croley	1984-88	94	599 673	6.4		2.	Leslie Nichols	1982-86	111	278	2.504
10.	SeSe Helm	2000-04	108	672	6.2		3.	Rita Adams	1999-2003	110	267	2.427
							4.	Victoria Dunlap	2008-11	133	307	2.310
ASSI		C	•				5.	A'dia Mathies	2010-13	140	320	2.286
_	Player	Seasons	G	Avg	Asst		6.	Patty Jo Hedges	1979-83	120	272	2.266
1.	Patty Jo Hedges	1980-83	120	6.091	731		7.	Christina Jansen	1992-96	107	229	2.140
2.	Sandy Harding	1983-87	111	6.360	706		8.	LaTonya McDole	1998-2002	117	243	2.076
3.	Jodie Whitaker	1985-89	111	4.180	464		9.	Sandy Harding	1983-87	111	224	2.018
	Lea Wise	1979-83	120	3.866	464							
5.	Stacey Reed	1991-95	114	3.877	442		DOL	JBLE-DOUBLES (OVERAL	L/POINTS-REBO	DUNDS)		
6.	Amber Smith	2008-12	123	3.455	425			Player		Total		
7.	Rita Adams	1999-2003	110	3.636	400		1.	Valerie Still		66		
8.	Tracye Davis	1987-91	113	3.247	367		2.	Leslie Nichols		33		
9.		2010 12	140	2.493	349		3.	Victoria Dunlap		31		
	A'dia Mathies	2010-13					4.	Jocelyn Mills		22		
10.	A'dia Mathies Tiffany Wait	1995-2000	122	2.778	339					22		
				2.778	339		5.	Kim Denkins		20		
10.	Tiffany Wait	1995-2000	122	2.778	339		1	Kim Denkins		20		
10.	Tiffany Wait STS PER GAME (MIN. 5	1995-2000 0 GAMES PLAYE	122 D)				5.	Kim Denkins Samarie Walker		20 20		
10. ASSI	Tiffany Wait STS PER GAME (MIN. 5 Player	1995-2000 O GAMES PLAYE Seasons	122 D) G	Asst	Avg		1	Kim Denkins Samarie Walker Jennifer Humphrey		20 20 16		
10. ASSI 1.	Tiffany Wait STS PER GAME (MIN. 5 Player Sandy Harding	1995-2000 O GAMES PLAYE Seasons 1983-87	122 D) G 111	Asst 706	Avg 6.360		5. 7.	Kim Denkins Samarie Walker Jennifer Humphrey Eleia Roddy		20 20 16 16		
10. ASSI 1. 2.	Tiffany Wait STS PER GAME (MIN. 5 Player Sandy Harding Patty Jo Hedges	1995-2000 O GAMES PLAYE Seasons 1983-87 1979-83	122 D) G 111 120	Asst 706 731	Avg 6.360 6.091		5. 7. 9.	Kim Denkins Samarie Walker Jennifer Humphrey Eleia Roddy DeNesha Stallworth		20 20 16 16 15		
10. ASSI 1.	Tiffany Wait STS PER GAME (MIN. 5 Player Sandy Harding	1995-2000 O GAMES PLAYE Seasons 1983-87	122 D) G 111	Asst 706	Avg 6.360		5. 7.	Kim Denkins Samarie Walker Jennifer Humphrey Eleia Roddy		20 20 16 16		



TEAM SEASON TOP-10 PERFORMANCES

POI	NTS		FG A	ATTEMPTS		Δςς	ISTS	
	Pts	Year		FG Attempts	Vear	7.00	Assists	Year
1.	2845	2013-14	1.	2550	1977-78	1.	665	1981-82
2.	2733	1977-78	2.	2392	2012-13	2.	590	1980-81
3.	2713	2012-13	3.	2369	2013-14	3.	575	1985-86
4.	2662	2009-10	4.	2302	2011-12	4.	567	1989-90
5.	2589	2011-12	5.	2271	2014-15	5.	536	1982-83
6.	2571	2014-15	6.	2216	2009-10	6.	511	1983-84
7.	2544	1981-82	7.	2155	2010-11	7.	509	1979-80
8.	2540	1989-90	8.	2140	1981-82	8.	496	2013-14
9.	2494	1980-81	9.	2091	2006-07	9.	483	2003-04
10.	2421	1979-80	10.	2084	1989-90	10.	480	1977-78
201	NITC DED CANA	-	2.04	OINT FIELD CO	AALC MADE	_ n. c	cvc	
POI	NTS PER GAM		3-PC	DINT FIELD GC		BLU	OCKS	Vari
	PPG	Year		Made	Year		Blocks	Year
1.	83.5	1979-80	1.	240	2012-13	1.	181	2012-13
2.	83.4	1982-83	2.	211	2011-12	2.	152	2006-07
3.	81.9	1989-90	3.	192	Current	3.	148	2014-15
4.	81.3	2013-14	4.	187	2009-10	4.	145	2009-10
5.	80.4	1990-91	5.	182	2010-11	5.	141	2007-08
	80.4	1980-81	6.	164	1994-95		141	2013-14
7.	80.1	1985-86	7.	162	2004-05	7.	135	2005-06
8.	79.5	1981-82	8.	158	2002-03	8.	130	1999-00
9.	78.0	1977-78	9.	157	1991-92	9.	129	2011-12
10.	77.9	1993-94	10.	156	1993-94	10.	125	2004-05
sco	RING MARGI		<u>3PT</u>	ATTEMPTS		TUF	NOVERS FOR	
	PPG	Year		3PT Attempts			Forced TOs	Year
1.	17.7	1979-80	1.	731	2012-13	1.	939	2011-12
2.	17.5	2012-13	2.	659	2011-12	2.	853	2012-13
3.	16.0	1989-90	3.	597	2010-11	3.	823	2009-10
4.	14.5	2011-12	4.	588	2009-10	4.	817	2010-11
5.	14.4	1980-81	5.	564	2013-14	5.	790	1989-90
6.	14.3	2009-10	6.	548	1994-95	6.	741	2014-15
7.	12.9	1982-83	7.	539	2014-15	7.	699	2013-14
8.	12.8	2013-14	8.	524	2006-07	8.	686	1977-78
9.	9.8	1985-86	9.	502	1992-93	9.	666	1993-94
10.		1981-82	10.	477	2008-09	10.	651	1999-2000
REB	OUNDS		FTS	MADE		STE		
	Rebounds	Year		Made	Year		Steals	Year
1.	1513	2013-14	1.	631	2009-10	1.	429	2012-13
2.	1426	1977-78	2.	607	2014-15	2.	422	2011-12
3.	1414	2014-15	3.	595	2013-14	3.	418	2009-10
4.	1413	1978-79	4.	572	2010-11	4.	382	1990-91
5.	1410	2012-13	5.	560	1989-90	5.	373	2010-11
6.	1400	2006-07	6.	543	1991-92	6.	372	1989-90
7.	1377	1981-82	7.	541	1977-78	7.	345	1993-94
8.	1368	2009-10	8.	528	2011-12	8.	344	1980-81
9.	1340	1989-90	9.	514	1998-99	9.	343	2013-14
	1340	1980-81	10.	486	1980-81	10.	341	1985-86
FGS	MADE		FTS	ATTEMPTED		Not	e: Records kent	since the 1977-78 season
103	Made	Year	1.13	FT Attempts	Year	1401	c. Necords Rept	Since the 1377 70 season
1.	1096	1977-78	1.	903	2014-15			
2.	1045	1981-82	2.	891	2010-11			
3.	1043	2013-14	3.	853	1991-92			
3. 4.	1029	1980-81	4.	825	2011-12			
			5.					
5. 6	1001	2012-13	6.	805 784	1999-2000			
6. 7	987	1985-86		784	2012-13			
7.	983	1979-80	7.	782	1992-93			
8.	971	1989-90	8.	714	2008-09			
9.	929	1982-83	9.	701	1981-82			
10.	925	2011-12	10.	697	1991-92			
			1			1		



TEAM SINGLE-GAME TOP-10 PERFORMANCES

POINTS

- 133 vs. Baylor (12/6/13)
- 2. 121 vs. Kentucky State (11/24/89)
- 3. 117 vs. Bradley (11/27/13)
- 4. 116 vs. Lipscomb (11/21/13)
- 5. 114 vs. Kent State (11/23/90)
- 112 vs. Florida Atlantic (12/30/2000)
- 111 vs. Appalachian State (11/14/14)
- 111 vs. Charleston (1/31/86) 9. 109 vs. Grambling (12/29/13)
 - 109 vs. National College (2/22/84)

REBOUNDS

- 67 vs. Wright State (3/22/14)
- 66 vs. Rutgers (1/12/80)
 - 66 vs. National College (2/9/82)
- 4. 65 vs. Cincinnati (2/10/93)
- 63 vs. Morehead State (11/23/12)
 - 63 vs. Kent State(11/23/90)
 - 63 vs. Duquesne (11/24/90)
 - 63 vs. Alabama-Birmingham (2/1/91)
- 62 vs. Murray State (11/26/10)
- 61 vs. Florida A&M (11/21/04)
 - 61 vs. Morris Brown (12/23/02)

FGS MADE

- 53 vs. Kentucky State (11/24/89)
- 52 vs. Kentucky State (11/24/
- 45 vs. Bradley (11/27/13)
- 45 vs. Lipscomb (11/21/13)
 - 45 vs. Morris Brown (12/23/02)
- 44 vs. Wright State (3/22/14)
- 40 vs. Georgia Southern (11/13/13)
- 40 vs. Eastern Kentucky (2/1/94)
- 39 vs. Kent State (11/23/90)
 - 39 vs. Ohio State (11/28/90)
 - 39 vs. Marist (11/26/93) 39 vs. Baylor (12/6/13)

 - 39 vs. DePaul (12/7/12)
 - 39 vs. Appalachian State (11/14/14)

FG ATTEMPTS

- 101 vs. Marshall (2/1/78)
- 93 vs. Baylor (12/6/13)
- 90 vs. Jacksonville State (11/15/11)
- 89 vs. Morehead State (11/19/14)
 - 89 vs. Bradley (11/27/13)
 - 89 vs. Southern Miss (11/19/11)
- 87 vs. Mississippi State (2/12/15)
- 86 vs. Lipscomb (11/21/13)
 - 86 vs. Morris Brown (12/23/02)
- 10. 85 vs. Alabama (3/8/92)

FG PERCENTAGE

- 74.1 vs. Alabama (2/7/87) 35-49
- 60.9 vs. Nicholls State (12/21/04) 39-64
- 3. 60.7 vs. Arkansas (2/18/07) 34-56
- 4. 60.3 vs. Tennessee State (12/22/05) 38-63
- 59.3 vs. Duquesne (11/28/03) 32-54 59.3 vs. Chattanooga (3/20/05) 35-59
- 7. 57.6 vs. UAB (12/18/04) 34-59
- 57.1 vs. Miami Ohio (12/1/09) 36-63
- 55.9 vs. DePaul (12/12/13) 33-59

3-POINT FIELD GOALS MADE

- 14 vs. Mississippi State (1/8/12)
- 13 vs. Detroit (12/1/93)
- 12 vs. Charleston Southern (12/10/04)
 - 12 vs. Stetson (11/22/05)
 - 12 vs. USC Upstate (11/25/12)
 - 12 vs. Auburn (1/20/13)
 - 12 vs. Gonzaga (3/25/12)
 - 12 vs. Miami Ohio (12/1/09)
- 11 vs. Eastern Kentucky (2/18/93)
 - 11 vs. Miami Ohio (12/21/02)
 - 11 vs. Alabama (2/23/03)
 - 11 vs. High Point (1/6/04) 11 vs. Miami Ohio (11/28/12)
 - 11 vs. Arkansas-Pine Bluff (12/11/11)
 - 11 vs. Arkansas (1/5/12)
 - 11 vs. Middle Tennessee (12/29/10)

3PT ATTEMPTS

- 32 vs. Southern Miss (11/19/11)
- 32 vs. UCLA (12/28/94)
- 31 vs. Alabama (1/6/13)
 - 31 vs. Arkansas-Pine Bluff (12/11/11)
 - 31 vs. Morehead State (11/17/09)
- 30 vs. USC Upstate (11/25/12)
 - 30 vs. Mississippi State (1/8/12)
 - 30 vs. Western Kentucky (12/5/95)

FTS MADE

- 49 vs. Baylor (12/6/13)
- 2. 36 vs. Miami Ohio (11/14/10)
 - 36 vs. Louisville (12/20/09)
- 34 vs. Oklahoma (11/28/14)
 - 33 vs. Louisville (2/19/92)
 - 33 vs. Vanderbilt (1/23/11)
- 7. 32 vs. Arkansas-Pine Bluff (12/11/11)
- 8. 31 vs. Tennessee State (3/20/15)
- 29 vs. North Carolina A&T (1/1/09)
 - 29 vs. Memphis State (12/4/93)
 - 29 vs. Ohio State (1/7/92)

FTS ATTEMPTED

- 1. 66 vs. Baylor (12/6/13)
- 2. 54 vs. Miami Ohio (11/14/10)
- 53 vs. Oklahoma (11/28/14)
- 4. 52 vs. Louisville (12/20/09)
- 50 vs. Louisville (2/19/92) 5.
- 6. 48 vs. Vanderbilt (1/23/11)
- 44 vs. Arkansas-Pine Buff (12/11/11)
- 43 vs. Tennessee State (12/28/14)
 - 43 vs. Northern Kentucky (12/3/14)
 - 43 vs. Memphis State (12/4/93)

FT PERCENTAGE (MIN 10 MADE)

- 100.0 vs. Morehead (1977)
 - 100.0 vs. Chattanooga (11-of-11) (3/20/04) 100.0 vs. Missouri (12-of-12) (1/13/13)
 - 100.0 vs. Furman (11-of-11) 12/6/08)
- 95.8 vs. Wake Forest (23-of-24) 12/30/04
- 95.5 vs. UConn (21-of-22) (3/27/12) 95.5 vs. Florida (21-of-22) (2/18/10)
- 94.7 vs. South Carolina (18-of-19) (2/21/10)
- 93.3 vs. Vanderbilt (14-of-15) (2/9/03)
- 92.9 vs. Indiana (13-of-14) (12/4/89)

ASSISTS

- 34 vs. Western Kentucky (2/16/81)
- 33 vs. Michigan (1/23/82) and Detroit (12/28/83)
- 32 vs. Kentucky State (11/24/89)
- 31 vs. Eastern Kentucky (1/5/86)
 - 31 vs. Detroit (2/26/86)
- 30 vs. East Carolina (11/28/87)
 - 30 vs. Mississippi State (1/15/90)
 - 30 vs. Valdosta State (11/27/83) 30 vs. Seton Hall (12/5/81)
- 29 vs. Eastern Kentucky (2/1/94)
 - 29 vs. Tennessee State (1/15/87)
 - 29 vs. Old Dominion (1/23/87)
 - 29 vs. Charleston (12/19/82)
 - 29 vs. Florida (12/31/81)
 - 29 vs. LSU (2/27/82)

BLOCKS

- 19 vs. North Carolina A&T (12/6/06)
- 12 vs. Wright State (3/22/14)
 - 12 vs. Tennessee State (12/22/05)
- 11 vs. Mississippi State (1/13/08)
 - 11 vs. Winthrop (1/3/00)
 - 11 vs. Kentucky State (1/16/89) 10 vs. Ole Miss (1/14/07)
 - 10 vs. UT-Martin (12/28/99)
 - 10 vs. Morehead State (11/23/12)
 - 10 vs. Texas A&M (2/18/13) 10 vs. McNeese State (11/28/09)
 - 10 vs. Furman (12/6/08)
 - 10 vs. Indiana (12/9/88)

TURNOVERS FORCED (83-84)

- 49 vs. Arkansas Pine Bluff (12/11/11)
- 48 vs. Jacksonville State (11/15/11)
- 3. 46 vs. Stetson (12/20/89)
- 42 vs. Nebraska Omaha (11/23/11) 4.
- 5. 40 vs. Mississippi Valley State (1/1/10) 38 vs. USC Upstate (11/25/12)
- 38 vs. Louisville (12/20/09)
 - 36 vs. Alcorn State (12/28/12)
 - 36 vs. Morehead (11/12/10) 36 vs. Charleston (1/31/86)

- STEALS (83-84) 28 vs. West Virginia (12/12/93)
- 25 vs. Eastern Illinois (12/17/90)
- 25 vs. Arkansas Pine Bluff (12/21/10)
- 24 vs. Georgia Southern (11/13/13) 24 vs. Morehead State (2/20/90)
- 22 vs. Louisville (1/19/94)
- 22 vs. UT-Chattanooga (11/30/81)
- 21 vs. USC Upstate (11/25/12)
 - 21 vs. Arkansas Pine Bluff (12/11/11) 21 vs. Louisville (12/20/09)
 - 21 vs. Mississippi State (1/4/92) 21 vs. Miami (Ohio) (11/26/91)
 - 21 vs. Carson-Newman (12/13/80) 21 vs. Morehead State (3/4/78)

Note: Records kept since the 1977-78 season





RDS **KENTUCKY SINGLI**

POINTS					
Player		Season	G	PPG	PTS
1. Valerie		1981-82	32	24.8	794
2. Valerie		1982-83	28	25.0	700
3. Pam B		1976-77	26 29	25.5	663
 Valerie Victori 		1979-80 2009-10	29 35	22.1 18.1	641 633
6. Valerie		1980-81	30	20.9	628
7. A'dia N		2012-13	36	16.1	579
8. Victori		2010-11	33	17.0	562
9. Sara Po		2001-05	33	15.6	530
10. Stacey	Reed	1993-94	28	18.2	509
A'dia N	/lathies	2011-12	34	15.0	509
CORING	AVERAG	E			
Player		Season	G	Pts	Avg
1. Pam B	-	1976-77	26	663	25.5
2. Valerie		1982-83	28	700	25.0
3. Valerie		1981-82	32	794	24.8
 Valerie Valerie 		1979-80 1980-81	29 31	641 628	22.1 20.9
6. Leslie I		1984-85	27	497	18.4
	Nichols	1983-84	27	496	18.4
8. Stacey		1993-94	28	509	18.2
9. Victori		2009-10	35	633	18.1
10. Bebe C		1986-87	28	495	17.7
FIELD GO	ALS MAD	E			
Player		Season	G	FGA	FGM
1. Valerie	Still	1981-82	32	565	329
Valerie	Still	1982-83	28	456	273
Valerie		1980-81	30	447	260
4. Valerie		1979-80	29	463	256
5. Victori		2009-10	35	459	228
6. Leslie I		1984-85	27	423	211
7. Belitta		1987-88	23	409	209
8. Sarah I		2006-07	34	372	208
Leslie I		1983-84	27	379	208
	a Dunlap	2010-11	33	450	206
FIELD GO Player	ALS ATTE	MPTED Season	G	FGM	FGA
1. Valerie	Still	1981-82	32	329	565
2. Valerie		1979-80	29	256	463
3. Victori	a Dunlap	2009-10	35	228	459
4. Valerie		1982-83	28	273	456
5. Victori	a Dunlap	2010-11	33	206	450
6. Valerie	Still	1980-81	30	260	447
7. Sara Po	otts	2004-05	34	186	446
8. A'dia N	/lathies	2009-10	36	178	439
9. Sara Po	otts	2003-04	28	166	429
10. A'dia N	/lathies	2011-12	34	181	424
	FIELD GO	ALS MADE			
Player		Year	Pct	3FGA	3FG
L. Sara Po		2004-05	.363	223	81
2. Sara Po		2002-03	.454	163	74
	/lathies	2012-13	.422	173	73
	r O'Neill	2012-13	.356	188	67
Sara Po		2003-04	.354	186	66
5. Stacey		1992-93	.386	168	65
•	inowden	2010-11	.380	171	65
	da Roberts Inowden	1995-96 2011-12	.367 .345	174 174	64 60
10. Jenny		2006-07	.324	176	57
	FIFLD GO	ALS ATTEN	1PTFD		
3-POINT		Year	Pct	3FG	3FGA
<u>3-POIN I</u> Player			.363	81	223
Player	otts	2004-05			
		2004-05	.356	67	188
Player 1. Sara Po 2. Jennife	r O'Neill			67 57	188 176
Player 1. Sara Po 2. Jennife 3. Jenny	r O'Neill	2012-13	.356		
Player 1. Sara Po 2. Jennife 3. Jenny 4. Shauno	er O'Neill Pfeiffer	2012-13 2006-07	.356 .324	57	176
Player 1. Sara Po 2. Jennife 3. Jenny 4. Shauno	er O'Neill Pfeiffer da Roberts inowden	2012-13 2006-07 1995-96	.356 .324 .368	57 64	176 174
Player 1. Sara Po 2. Jennife 3. Jenny 4. Shauno Keyla S	er O'Neill Pfeiffer da Roberts Inowden Mathies	2012-13 2006-07 1995-96 2011-12	.356 .324 .368 .345	57 64 60	176 174 174
Player 1. Sara Po 2. Jennife 3. Jenny Pl 4. Shaund Keyla S 6. A'dia N	er O'Neill Pfeiffer da Roberts Inowden Mathies Reed	2012-13 2006-07 1995-96 2011-12 2012-13	.356 .324 .368 .345 .422	57 64 60 73	176 174 174 173

F	-SEAS	O N	I R	FC	OE
9.	Carly Morrow Sara Potts	2008-09 2002-03	.294 .454	48 74	163 163
<u>3-P</u>	T FIELD GOAL PC	T. (MIN.	100 AT	г.)	
	Player	Year	3FG	3FGA	Pct
1.	Sara Potts	2002-03	74	163	45.4
2.	A'dia Mathies	2012-13	73	173	42.2
3.	Tiffany Wait	1998-99	46	110	41.8
4.	Carly Ormerod	2005-06	49	118	41.5
5.	Stacey Reed	1992-93	65	168	38.7
6.	Keyla Snowden	2009-10	51 48	132	38.6
7. 8.	Jodie Whitaker Keyla Snowden	1987-88 2010-11	48 65	126 171	38.1 38.0
9.	A'dia Mathies	2010 11	51	135	37.8
10.	Tedra Eberhart	1993-94	38	101	37.6
FRI	EE THROWS MAD				
	Player	Season	G	FTA	FTM
	Pam Browning	1976-77	26	263	196
	Victoria Dunlap	2009-10	35	254	175
	Valerie Still	1982-83	28	212	154
	Valerie Still	1981-82	32	199	136
	Valerie Still	1979-80	29 30	183	129
	Stacy McIntyre Victoria Dunlap	1991-92 2010-11	33	124 206	160 145
	Bria Goss	2010-11	35	206 141	127
	Stacey Reed	1993-94	28	162	123
	Tiffany Wait	1998-99	32	149	121
10.	A'dia Mathies	2010-11	34	178	121
FRI	EE THROWS ATTE	MPTED			
	Player	Season	G	FTM	FTA
	Pam Browning	1976-77	26	196	263
	Victoria Dunlap	2009-10	25	175	254
	Valerie Still	1982-83	28	154	212
	Victoria Dunlap	2010-11	33	145	206
	Valerie Still	1981-82	32	136	199
	Valerie Still	1979-80	29	129	183
	A'dia Mathies	2010-11	34	121	178
	Makayla Epps	2014-15	34	114	165
	Stacey Reed Sam Mahoney	1993-94 2005-08	28 33	123 106	162 161
FRI	EE THROW PERCE	NTAGE (MIN. 50	ATT.)	
	Player	Season	FTM	FTA	Pct
1.	Bria Goss	2013-14	127	141	.901
	Jenny Pfeiffer	2005-06	94	106	.887
	Amani Franklin	2008-09	69	78	.885
	Sara Potts	2004-05	49	58	.865
	Jenny Pfeiffer	2006-07	69	80	.863
	SeSe Helm	2001-02	62	72	.861
	Keyla Snowden	2011-12	63	54	.857
8.	Jenny Pfeiffer	2003-04	51	60	.850
10.	Kristi Cushenberry Chanté Bowman	1988-89 2004-05	85 49	100 58	.850 .845
RE	BOUNDS				
	Player	Season	G	Avg	Reb
1.	Valerie Still	1981-82	32	14.3	457
2.	Valerie Still	1979-80	29	13.9	403
3.	Debra Oden	1977-78	35	10.6	371
4.	Jennifer Humphrey	2006-07	34	10.3	351
5.	Valerie Still	1982-83	28	12.0	336
6.	Valerie Still	1980-81	30	10.9	329
7.	Samarie Walker	2013-14	35	8.7	305
8.	Victoria Dunlap	2009-10	35	8.4	293
10	Samarie Walker Victoria Dunlap	2012-13 2008-09	36 32	8.1 8.0	293 290
			32	0.0	230
KE	<u>BOUNDING AVER</u> Player	Season	G	Reb	Δνσ
1	Valerie Still	1981-82	32	кер 457	Avg 14.3
	Valerie Still	1979-80	29	403	13.9
	Valerie Still	1982-83	28	336	12.0
	Valerie Still	1980-81	30	329	10.9
	Debra Oden	1977-78	35	371	10.6

Jennifer Humphrey Leslie Nichols Victoria Dunlap Kim Denkins Jocelyn Mills SISTS Player Patty Jo Hedges Patty Jo Hedges Sandy Harding	2006-07 1984-85 2008-09 1995-96 1990-91	34 29 32 27 28	351 247 290 242 250	10.3 9.1 9.1 9.0 8.9
Victoria Dunlap Kim Denkins Jocelyn Mills SISTS Player Patty Jo Hedges Patty Jo Hedges	2008-09 1995-96 1990-91 Season	32 27	290 242	9.1 9.0
Kim Denkins Jocelyn Mills SISTS Player Patty Jo Hedges Patty Jo Hedges	1995-96 1990-91 Season	27	242	9.0
Jocelyn Mills SISTS Player Patty Jo Hedges Patty Jo Hedges	1990-91 Season			
Flayer Patty Jo Hedges Patty Jo Hedges	Season		250	0.5
Player Patty Jo Hedges Patty Jo Hedges				
Patty Jo Hedges	1004 00	G	Avg	Assists
	1981-82	32	6.53	209
Sandy Harding	1982-83	28	7.14	200
Januy Harung	1986-87	28	6.60	185
Sandy Harding	1985-86	28	6.53	183
Patty Jo Hedges	1980-81	31	5.83	181
Jodie Whitaker	1987-88	29	6.10 6.29	177 170
Sandy Harding	1984-85	27		168
, -				162
	2009-10	36	4.47	161
оскѕ				
Player	Season	G	Avg	Blks
				66
				56
				56
				53
				53 52
				50
				49
Victoria Dunlap	2010-11	33	1.484	49
	1979-80	29	1.586	46
OCKS PER GAME (MIN. 30	BLOCK	(S)	
Player	Season	G	Blks	Avg
	2009-10	35	66	1.888
	1980-81	31	53	1.709
				1.696
•				1.606
				1.586
				1.555 1.517
				1.486
				1.484
		29	43	1.482
ALS				
Player	Season	G	Avg	Stls
•	2009-10	35	3.0	107
				104
				104
				100
•				97 93
				90
				87
	1980-81	31	2.5	78
Stacey Reed	1994-95	28	2.7	75
-				Avg
				3.586
				3.586
•				3.464 3.057
				2.903
		27		2.740
	1994-95	28	75	2.678
	2009-10	36	93	2.583
	2011-12	34	87	2.485
	Victoria Dunlap Sarah Elliott Samarie Walker Valerie Still Azia Bishop DeNesha Stallworth Sarah Elliott Sarah Elliott Victoria Dunlap Valerie Still OCKS PER GAME (Player Victoria Dunlap Valerie Still Sarah Elliott Azia Bishop Valerie Still Samarie Walker Pattresa Leaonard DeNesha Stallworth Sarah Elliott Sarah Elliott Azia Bishop Valerie Still Samarie Walker Pattresa Leaonard DeNesha Stallworth Sarah Elliott Shantia Owens 15 ALS Player Victoria Dunlap Leslie Nichols Rita Adams Victoria Dunlap Stacey Reed A'dia Mathies Malinka Salhi A'dia Mathies Patty Jo Hedges Stacey Reed	Rita Adams 2001-02 Amber Smith 2009-10 DCKS Player Season Victoria Dunlap 2009-10 Sarah Elliott 2007-08 Samarie Walker 2012-13 Valerie Still 1980-81 Azia Bishop 2014-15 DeNesha Stallworth 2012-13 Sarah Elliott 2006-07 Sarah Elliott 2004-05 Victoria Dunlap 2010-11 Valerie Still 1979-80 DCKS PER GAME (MIN. 30 Player Valerie Still 1980-81 Sarah Elliott 2009-10 Valerie Still 1980-81 Sarah Elliott 2009-10 Valerie Still 1979-80 Samarie Walker 2012-13 Pattresa Leaonard 1990-91 DeNesha Stallworth 2012-13 Sarah Elliott 2004-05 Shantia Owens 1999-2000 EALS Player Season Victoria Dunlap 2001-02 Victoria Dunlap	Rita Adams 2001-02 29 Amber Smith 2009-10 36 DCKS Player Season G Victoria Dunlap 2009-10 35 Sarah Elliott 2007-08 33 Samarie Walker 2012-13 36 Valerie Still 1980-81 31 Azia Bishop 2014-15 33 DeNesha Stallworth 2012-13 35 Sarah Elliott 2006-07 34 Sarah Elliott 2004-05 34 Victoria Dunlap 2010-11 33 Valerie Still 1979-80 29 DCKS PER GAME (MIN. 30 BLOCK Player Season G Victoria Dunlap 2009-10 35 Valerie Still 1980-81 31 Sarah Elliott 2007-08 33 Valerie Still 1979-80 29 Samarie Walker 2012-13 36 Pattresa Leaonard 1990-91 29 D	Rita Adams





KENTUCKY INDIVIDUAL SINGLE-GAME RECORDS

sco	RING			3-
	Player, Opponer	nt (Date)	PTS	
1.	Jennifer O'Neill	/s. Baylor (12/6/13)	43	1
2.	Makayla Epps vs	. Mississippi State (2/12,	/ 15) 42	2
	Valerie Still vs. C	harleston (12/19/82)	42	3
4.	Valerie Still vs. F	lorida (2/20/82)	41	4
5.	Bebe Croley vs. I	Morehead State (12/20/	87) 40	
6.	Valerie Still vs. Ir	ndiana (12/6/80)	39	
7.	Valerie Still vs. Ir	ndiana (12/15/79)	38	
	Valerie Still vs. C	hio State (12/2/82)	38	
	Valerie Still @ Ru	utgers (2/16/83)	38	
10.	Valerie Still vs. Ir	ndiana State (1/17/81)	37	10
FIEL	D GOALS MAI	DE		
	Player, Opponer	, ,	FGM	
1.	Makayla Epss vs.	. Mississippi State (2/12/	15) 18	
	Valerie Still @ Fl	orida (2/20/82)	18	
3.	Valerie Still @ Ru	utgers (2/16/83)	16	
	Valerie Still vs. S	eton Hall (12/5/81)	16	
	Valerie Still @ G	eorgia (2/6/82)	16	
	Valerie Still @ M	lurray State (12/10/80)	16	
7.	Jocelyn Mills vs.	Florida (2/28/93)	15	FR
	Lisa Collins vs. V	anderbilt (2/20/84)	15	
	Lea Wise vs. Illin	ois (3/14/82)	15	:
	Valerie Still vs. Ir	ndiana State (1/17/81)	15	:
	Valerie Still vs. Ir	ndiana (12/15/79)	15	
				'
FIEL	D GOALS ATT			
	Player, Opponer		FGA	
		/s. Baylor (12/6/13)	31	
	,	. Mississippi State (2/12,	,	
		Central Missouri (12/1		
4.	Stacey Reed @ F		28	
	, -	Ohio State (12/4/94)	28	
	Valerie Still vs. R		27	FR.
7.		Mississippi State (1/16/9		
		s. Tennessee (3/5/88)	26	
9.		nnessee (1/29/04)	25	
	Valerie Still @ M	lurray State (12/10/80)	25	
FIEL		ENTAGE (MIN. 10 AT		!
	Player, Opponer	nt (Date)	Pct	
1.	Lisa Collins vs. LS	SU (3/3/84)	100.0 [10-10]	
2.	Lea Wise vs. Illin		.938 [15-16]	Ι.
		. , , ,	.909 [10-11]	'
4.		rey vs. Miss. St. (1/25/07		
		Nicholls State (12/21/04)		
		am Houston St. (11/23/0	01).900 [9-10]	
	Karri Koach @ N	liss. St. (1/15/95)	.900 [9-10]	FR
	Josh Mills vs. Mo	orehead State (2/20/90)	.900 [9-10]	
9.	Karen Mosley vs.	National College (2/22/84		
10.	Valerie Still vs. L	ouisville (2/29/80)	.857 [12-14]	
3-P	DINT FIELD GO	ALS MADE		
	Player	Opp (Date)	BFGA 3FG	
1.	Sara Potts	High Point (1/6/04)	12 7	
		Chattanooga (3/20/05)	14 7	
3.	A'dia Mathies	Dayton (3/26/13)	7 6	
	Keyla Snowden	UT Martin (12/22/09)	6 6	
		Automore Diver Diveff	12 6	

Keyla Snowden Arkansas Pine Bluff

Tedra Eberhart Detroit-Mercy (12/1/93) 10

@ Alabama (2/23/03) 10

Long Island (12/15/02) 8

Alabama (2/26/06) Florida (1/12/06)

Sara Potts

Jenny Pfeiffer

Jenny Pfeiffer

6

6

6

	OAL .	JINGLL	'	4
<u>3-P</u>	OINT FIELD GO	ALS ATTEMPTED		
	Player	- 111 (BFG	3FGA
	Shaunda Roberts	So. Carolina (1/2496)	5	17
2.	Jennifer O'Neill	Central Mich. (11/22/14) 5	15
	Sara Potts	Chattanooga (3/20/05)	7	14
4.	Jennifer O'Neill	Texas A&M (3/10/13)	2	13
	Shaunda Roberts	Marshall (2/8/96)	3	13
	Shaunda Roberts	Auburn (3/1/96)	4	13
	Stacey Reed	Western Ky. (12/10/93)	5	13
	Jenny Pfeiffer	Oakland (3/15/07)	5	13
	Keyla Snowden	LSU (3/3/12)	5	13
10.	Sara Potts	High Point (1/6/04)	7	12
	Sara Potts	Tennessee (1/29/04)	5	12
	Rita Adams	at Auburn (2/6/03)	4	12
	Mia Daniel	Auburn (1/16/93)	4	12
	Jenny Pfeiffer	Alabama (2/26/06)	6	12
	Jenny Pfeiffer	Old Dominion (11/18/06		12
	Keyla Snowden	Arkansas-PB (12/21/10)	6	12
	Keyla Snowden	Notre Dame (11/21/10)	5	12
	Jennifer O'Neill	at Duke (12/21/14)	2	12
FRE	E THROWS MA	NDE		
	Player, Opponen	it (Date)		FTM
1.	Bernisha Pinkett	vs. Vanderbilt (1/23/11		15
2.	Stacy McIntyre v	s. Houston (11/30/92)		14
	Valerie Still vs. Ch	narleston (12/19/82)		14
4.	Jennifer O'Neill v	s. Baylor (12/6/13)		13
	-	s. Eastern Kentucky (1976	-77)	13
	Tiffany Wait at M			13
		Ohio State (11/19/98)		13
	Tiffany Wait vs. G			13
	,	South Alabama (12/30/0	7)	13
	Victoria Dunlap v	rs. Butler (11/15/09)		13
FRE	E THROWS AT	TEMPTED		
	Player, Opponen	t (Date)		FTA
1.	Jennifer O'Neill v	s. Baylor (12/6/13)		19
2.	Erica Jackson at 0	Ohio State (11/19/98)		18
	Bernisha Pinkett	vs. Vanderbilt (1/23/11)		18
	Victoria Dunlap a	it Arkansas (1/6/11)		18
5.	Liz Lukschu vs. M	lorehead (1/22/80)		17
	Karen Mosely vs.	Auburn (2/2/86)		17
	Victoria Dunlap v	rs. MTSU (12/28/09)		17
	A'dia Mathies vs.	Liberty (3/20/10)		17
9.	Pam Browning vs	s. Mt. St. Joseph (2/21/77)	16
	Valerie Still vs. Ch	narleston (12/19/82)		16
	Debbie Miller vs.	Tennessee (1/24/86)		16
FRE	E THROW PER	CENTAGE (MIN. 10 A	TTEI	MPTS]
	Dlaver Opponen	t (Date)		Dct

1\L	E THROW PERCENTAGE (MIN. 10 ATTEN	/IP I S]
	Player, Opponent (Date)	Pct
1.	Stacey McIntyre vs. Houston (11/30/92) [14-of-14]	100.0
	L. Watkins vs. South Alabama (12/30/07) [13-of-13]	100.0
	Bria Goss vs. Grambling State (12/29/13) [12-of-12]	100.0
	Jenny Pfeiffer vs. Xavier (12/10/03) [11-of-11]	100.0
	Patty Jo Hedges vs. Cincinnati (11/27/82) [10-of-10]	100.0
	Bebe Croley vs. Vanderbilt (3/4/88) [10-of-10]	100.0
	Kristi Cushenberry vs. Ole Miss (2/23/92) [10-of-10]	100.0
	Tiffany Wait vs. LSU (2/26/99) [10-of-10]	100.0
	Jennifer O'Neill at DePaul (12/12/13) [10-of-10]	100.0
	Bria Goss vs. Missouri (1/12/14) [10-of-10]	100.0

REB	OUNDS		
	Player	Opponent (Date)	Reb
1.	Valerie Still	National College (2/9/82)	27
2.	Valerie Still	Rutgers (1/12/80)	26
3.	Pam Browning	UT-Martin (1/22/77)	23
	Victoria Dunlap	Louisville (12/5/10)	23
5.	Valerie Still	UT-Chattanooga (11/30/81)	21
6.	Valerie Still	Charleston (12/19/82)	20
	Debra Oden	Morehead (3/4/78)	20
	Jennifer Humphrey	Auburn (1/21/07)	20
	DeNesha Stallworth	Mississippi State (2/27/14)	20
10.	J. Humphrey	Arkansas (3/1/07)	19

	Player	Opponent (Date)	Assists
1.	Patty Jo Hedges	Cincinnati (1/15/82)	16
2.	Patty Jo Hedges	LSU (2/27/82)	15
	Sandy Harding	Dayton (1/14/86)	15
4.	Patty Jo Hedges	Memphis State (1/3/83)	14
	Jodie Whitaker	East Carolina (11/28/87)	14
6.	Tracye Davis	Tennessee State (1/30/88)	13
7.	Stacey Reed	Detroit (12/1/93)	12
	Jodie Whitaker	Miami (2/8/86)	12
	Leslie Nichols	Detroit (2/26/86)	12

BLC	OCKS		
	Player (Opponent (Date)	Blks
1.	DeNesha Stallworth	Texas A&M (2/18/13)	7
2.	Azia Bishop	Tennessee State (12/28/14)	6
	Laura Meadows	Nebraska (11/29/99)	6
	Lisa Ellis	Middle Tennessee (1/8/89)	6
	Jody Runge	Memphis State (1/31/82)	6
	Sarah Elliott	NCA&T (12/6/05)	6
7.	Sarah Elliott	West Virginia (3/28/05)	5
	Shantia Owens	Ole Miss (1/10/99)	5
	Shantia Owens	Winthrop (1/3/00)	5
	Lisa Ellis	Kentucky State (1/16/89)	5
	Leslie Nichols	Old Dominion (1/10/86)	5
	Sarah Elliott	Louisville (12/20/07)	5
	Sarah Elliott	James Madison (3/26/08)	5
	Sarah Elliott	Marquette (3/30/08)	5
	Jenn'e Jackson	Furman (12/6/08)	5
	Victoria Dunlap	Mississippi State (3/6/10)	5
	Azia Bishop	Central Michigan (11/17/13)	5
	DeNesha Stallworth	Wright State (3/22/14)	5

	Player	Opponent (Date)	Steals
1.	Leslie Nichols	Louisville (2/14/86)	11
2.	Rita Adams	VCU (12/16/01)	9
	A'dia Mathies	Nebraska Omaha (11/23/11)	9
4.	13 players		8
	Last, Victoria Du	nlap vs. Louisville (12/20/09) an	d
	A'dia Mathies vs	. Mississippi Valley State (1/1/1	0)

SCORING

TEAM RECORDS

MOST POINTS

Half: 64 vs. Miami (2/8/86, 2nd half) and Nebraska (3/13/99, 2nd half)

Game: 133 vs. Baylor (40T) (12/6/13)

By an Opponent: 130 vs. Baylor (4OT) (12/6/13) Game (both teams): 263 - UK 133 vs. Baylor 130

4OT(12/6/13)

Home Floor: 121 vs. Kentucky State (11/24/89) Opponent's Floor: 107 @ Detroit (12/28/83)

Season: 2,845 (2013-14) (35 games)

In a Losing Game: 94 @ Ohio State (1/7/92) and vs. Dayton (3/21/15)

Largest Halftime Lead: 41 vs. Grambling State [60-19].... (12/29/13)

Largest Deficit Overcome to Win a Game:

-19 - Miami (Ohio), 53-34, 16:27 in second half, (won, 77-71) 11/21/00

Margin of Victory: 77 vs. Kentucky State [121-44] (11/24/89)

HIGHEST SCORING AVERAGE

Season: 83.5 (1979-80) [2,421 in 29 games]

HIGHEST SCORING MARGIN

Season: +17.5 (2011-12)



Makayla Epps led the team in scoring last season with 14.9 points per game, including 15.1 ppg in conference play.

FEWEST POINTS

Game: 38, three times, last vs. Georgia Southern (11/13/13)

Season: 1,657 (1996-97) [27 games]

Both Teams: 88 (UK 43 @ Arkansas 45) (1/23/93) Allowed in a Season: 2,054 (2000-01) [27 games] Allowed in a Game: 23 vs. Alcorn State (12/28/12) Half by an Opponent: 9 vs. Charleston So. (12/10/04) Worst Defeat: 72 vs. Tennessee [38-110] (1/21/01)

INDIVIDUAL RECORDS

POINTS SCORED

Game: 43, Jennifer O'Neill vs. Baylor (12/6/13) Season: 794, Valerie Still (1981-1982)

Career: 2,763, Valerie Still (1979-83)

HIGHEST SCORING AVERAGE

Season (min. 20 games): 25.5, Pam Browning (1976-77) Career (min. 40 games): 23.2, Valerie Still (1979-83)

CAREER LEADERS

SCORING AVERAGE				
Player	Career	G	Pts	Avg
 Valerie Still 	1979-83	119	2,763	23.2
Leslie Nichols	1982-86	111	1,797	18.2
3. Pam Browning	1974-78	n/a	1,598	14.9
A'dia Mathies	2010-13	140	2,014	14.4
Bebe Croley	1984-88	94	1,399	14.2
Victoria Dunlap	2008-11	133	1,846	13.9
SeSe Helm	2000-04	108	1,487	13.8
8. Sara Potts	2001-05	117	1,563	13.4
Stacey Reed	1991-95	114	1,482	13.0
Jodie Whitaker	1985-89	111	1,433	12.9

SINGLE-SEASON LEADERS

SINGLE-SEASON	LEADERS			
POINTS				
Player	Season	G	Avg	Pts
 Valerie Still 	1981-82	32	24.8	794
Valerie Still	1982-83	28	25.0	700
Pam Browning	1976-77	26	25.5	663
Valerie Still	1979-80	29	22.1	641
Victoria Dunlap	2009-10	35	18.1	633
Valerie Still	1980-81	30	20.9	628
7. A'dia Mathies	2011-12	36	16.1	579
8. Victoria Dunlap	2010-11	33	17.0	562
Sara Potts	2001-05	33	15.6	530
Stacey Reed	1993-94	28	18.2	509
A'dia Mathies	2011-12	34	15.0	509
BY A FRESHMAN:				
Valerie Still	1979-80	29	22.1	641
A'dia Mathies	2009-10	36	13.6	491
Bria Goss	2011-12	35	11.0	384
Samantha Mahoney	2004-05	34	10.6	362
Kristi Cushenberry	1988-89	28	12.9	361
BY A SOPHOMORE:				
Valerie Still	1980-81	30	20.9	628
Makayla Epps	2014-15	34	14.9	506
Leslie Nichols	1983-84	27	18.4	496
A'dia Mathies	2010-11	34	12.8	435
Victoria Dunlap	2008-09	32	12.8	411
BY A JUNIOR:				
Valerie Still	1980-82	28	26.6	746
Victoria Dunlap	2009-10	35	18.1	633
A'dia Mathies	2011-12	35	5.0	509

BY.	A SENIOR:				
Valerie Still		1982-83	28	25.0	700
Vict	oria Dunlap	2010-11	33	17.0	562
Lesl	ie Nichols	1985-86	29	16.7	486
Jeni	nifer O'Neill	2014-15	33	14.4	474
sco	ORING AVERAGE				
	Player	Season	G	Pts	Avg
1.	Pam Browning	1976-77	26	663	25.5
2.	Valerie Still	1982-83	28	700	25.0
3.	Valerie Still	1981-82	32	794	24.8
4.	Valerie Still	1979-80	29	641	22.1
5.	Valerie Still	1980-81	31	628	20.9
6.	Leslie Nichols	1984-85	27	497	18.4
	Leslie Nichols	1983-84	27	496	18.4
8.	Stacey Reed	1993-94	28	509	18.2

2009-10

1986-87

35

28

633

495

18 1

17.7

GAME LEADERS

9. Victoria Dunlap

10. Bebe Croley

POINTS								
	Player, Opponent (Date)	Pts						
1.	Jennifer O'Neill vs. Baylor (12/6/13)	43						
2.	Valerie Still vs. Charleston (12/19/82)	42						
	Makayla Epps vs. Mississippi State (2/12/15)	42						
4.	Valerie Still vs. Florida (2/20/82)	41						
5.	Bebe Croley vs. Morehead State (12/20/87)	40						
6.	Valerie Still vs. Indiana (12/6/80)	39						
7.	Valerie Still vs. Indiana (12/15/79)	38						
	Valerie Still vs. Ohio State (12/2/82)	38						
	Valerie Still @ Rutgers (2/16/83)	38						
10.	Valerie Still vs. Indiana State (1/17/81)	37						

BY A FRESHMAN:

Valerie Still vs. Indiana (12/15/79)	38
BY A SOPHOMORE:	
Makayla Epps vs. Mississippi State (2/12/15)	42
BY A JUNIOR:	
Jennifer O'Neill vs. Baylor (12/6/13)	43
BY A SENIOR:	
Valerie Still vs. Charleston (12/19/82)	42

MOST POINTS IN FIRST VARSITY GAME (SINCE 1979-80) Player, Opponent (Date) Pts

1.	Maria Donhoff vs. n/a (1977-78)	20
	Laura Meadows @ Indiana (11/18/97)	20
3.	Valerie Still at Cincinnati (12/1/79)	18
4.	Carly Ormerod vs. IUPUI (11/18/05)	17
5.	Mary Custard vs. American (11/25/88)	14
6.	Pattresa Leonard vs. Kentucky State (11/24/89)	13
	A'dia Mathies vs. Boston (11/13/09)	13
7.	Debbie Hoskins vs. Louisville (11/27/87)	12
	Josh Mills vs. Kentucky State (11/24/89)	12
	Bernisha Pinkett vs. Morehead (11/12/10)	12
10.	Tracye Davis vs. Louisville (11/27/87)	11
	Carly Morrow vs. USC-Upstate (11/10/07)	11
	Kyvin Goodin-Rogers vs. Appalachian State (11/14/2	14) 11



YEAR-BY-YEAR SCORING - TOTAL POINTS LEADERS


Year	Player	CI	Pos.	G	Pts Avg.
1974-75	Pam Browning	FR	С	26	297 11.4
1975-76	Pam Browning	SO	С	20	268 13.4
1976-77	Pam Browning	JR	С	26	663 25.5
<u>1977-78</u>	Maria Donhoff	FR	G	33	413 12.5
1978-79	Liz Lukschu	SO	С	29	400 14.8
1979-80	Valerie Still	FR	С	29	641 22.1
1980-81	Valerie Still	SO	С	31	628 20.9
1981-82	Valerie Still	JR	С	32	794 24.8
1982-83	Valerie Still	SR	С	28	700 25.0
1983-84	Leslie Nichols	SO	F	27	496 18.4
<u>1984-85</u>	Leslie Nichols	JR	F	27	497 18.4
1985-86	Leslie Nichols	SR	F	29	486 16.7
1986-87	Bebe Croley	JR	F	28	495 17.7
1987-88	Bebe Croley	SR	F	23	402 17.5
1988-89	Kristi Cushenberry	FR	G/F	28	361 12.9
1989-90	Vanessa Foster-Sutton	SR	С	31	388 12.5
1990-91	Stacy McIntyre	JR	F	29	434 15.0
1991-92	Stacy McIntyre	SR	F	30	483 16.1
1992-93	Jocelyn Mills	SR	С	28	432 15.4
1993-94	Stacey Reed	JR	G	28	509 18.2
1994-95	Stacey Reed	SR	G	28	387 13.8
1995-96	Shaunda Roberts	SO	F	27	481 17.8
1996-97	Shaunda Roberts	JR	F	24	182 13.0
1997-98	Jaye Barnes	JR	F	28	411 14.7
1998-99	Tiffany Wait	JR	G	32	437 13.7
1999-2000) LaTonya McDole	SO	F	29	335 11.6
2000-01	LaTonya McDole	JR	F	27	345 12.8
2001-02	Selia "SeSe" Helm	so	С	29	492 17.0
2002-03	Rita Adams	SR	G	25	340 13.6
2003-04	Sara Potts	JR	G/F	28	469 16.8
2004-05	Sara Potts	SR	G/F	33	530 15.6
2005-06	Sam Mahoney	SO	G	31	370 11.9
2006-07	Sarah Elliott	JR	С	34	460 13.5
2007-08	Sam Mahoney	SR	G	33	448 13.6
2008-09	Victoria Dunlap	so	F	32	411 12.8
2009-10	Victoria Dunlap	JR	F	35	633 18.1
2010-11	Victoria Dunlap	SR	F	34	562 17.0
2011-12	A'dia Mathies	JR	G	34	509 15.0
2012-13	A'dia Mathies	SR	G		579 16.1
	Jennifer O'Neill	JR			441 12.6
2014.45				24	506.440

2014-15 Makayla Epss

SO G 34 506 14.9

ALL	ALL-TIME LEADING SCORERS - VARSITY CAREER (1,000-PT CLUB)									
	Player (Position)	Years	Seasons	Games	Average	Points				
1.	Valerie Still (C)	4	1979-83	119	23.2	2,763				
2.	A'dia Mathies (G)	4	2010-2013	140	14.4	2,014				
3.	Victoria Dunlap (F)	4	2008-2011	133	13.9	1,846				
4.	Leslie Nichols (F)	4	1982-86	111	18.2	1,797				
5.	Samantha Mahoney (G)	4	2005-2008	132	12.1	1,601				
6.	Pam Browning (C)	4	1974-78	107	14.9	1,598				
7.	Sara Potts (G/F)	4	2001-2005	117	13.4	1,563				
8.	Sarah Elliott (C)	4	2005-2008	132	11.4	1,502				
9.	Elisabeth Lukschu (C)	4	1977-81	119	12.5	1,488				
10.	Selia "SeSe" Helm (C)	4	2000-2004	108	13.8	1,487				
11.	Stacey Reed (G)	4	1991-95	114	13.0	1,482				
12.	Jennifer O'Neill (G)	5	2010-2015	133	10.9	1,449				
13.	Tiffany Wait (G)	5	1995-2000	122	11.8	1,445				
14.	Jodie Whitaker (G)	4	1985-89	111	12.9	1,433				
15.	Kristi Cushenberry (G)	4	1988-92	118	11.5	1,358				
16.	Belitta Croley (F)	4	1984-88	94	14.2	1,339				
17.	Bria Goss (G)	4	2012-2015	134	9.8	1,318				
18.	Stacy McIntyre (F)	4	1988-92	116	10.5	1,215				
19.	Maria Donhoff (G)	4	1977-81	121	9.8	1,187				
20.	LaTonya McDole (F)	4	1998-2002	117	10.1	1,180				
21.	Lea Wise (G)	4	1979-83	120	9.8	1,179				
22.	Patty Jo Hedges (G)	4	1979-83	120	9.8	1,176				
23.	Jocelyn Mills (C)	4	1989-93	103	11.4	1,170				
24.	Karen Mosley (F)	4	1982-86	109	10.4	1,135				
25.	Janet Timperman (G)	4	1975-79	N/A	N/A	1,080				
26.	Tedra Eberhart (G)	4	1990-94	113	9.5	1,071				
27.	Kim Denkins (C)	4	1994-98	107	9.9	1,057				
28.	Debbie Miller (G)	4	1983-87	109	8.5	1,031				
29.	Laura Meadows (F)	3	1997-2000	89	11.5	1,024				
29.	Sandy Harding (G)	4	1983-87	111	9.2	1,023				

QUICKEST TO 1,000 POINTS (BY GAMES PLAYED)								
	Name	Years	Games to	Date	Opponent	Total Points	Total Games	
1.	Valerie Still	1979-83	44	1/27/81	Eastern Kentucky	2,763	119	
2.	Leslie Nichols	1982-86	66	12/29/84	Old Dominion	1,797	111	
3.	Selia Helm	2000-2004	73	2/9/03	Vanderbilt	1,487	108	
4.	A'dia Mathies	2010-2013	74	11/19/11	Southern Miss	1,435	104	
5.	Victoria Dunlap	2008-2011	85	1/31/10	Mississippi State	1,846	133	



BY A JUNIOR:

FIELD GOALS

TEAM RECORDS

FIELD GOALS MADE

Game: 53 vs. Kentucky State (11/24/89)

Season: 1,096 (1977-78)

FIELD GOALS ATTEMPTED

Game: 101 vs. Marshall (2/1/78) **Season:** 2,550 (1977-78)

FIELD GOAL PERCENTAGE

First Half: .755 vs. Marshall (11/22/85) [25-of-34] Second Half: .833 vs. Alabama (2/7/87) [20-of-24] Game: .741 vs. Alabama (2/7/87) [35-of-49] Season: .513 (1983-84) [897-of-1,747]

By an Opponent in a Season: .473 (2000-01) [756-of-1,600]

INDIVIDUAL RECORDS

FIELD GOALS MADE

Game: 18, Valerie Still @ Florida (2/20/82) and Makayla Epps vs. Mis-

sissippi State (2/12/15) Season: 329, Valerie Still (1981-82) Career: 1,118, Valerie Still (1979-83)

FIELD GOALS ATTEMPTED

Game: 31, Jennifer O'Neill vs. Baylor (12/6/13)

Season: 565, Valerie Still (1981-82) Career: 1,931, Valerie Still (1979-83)

FIELD GOAL PERCENTAGE

Game (min. 10 made): 1.000, Lisa Collins vs. LSU (3/3/84) [10-of-10] Season (min. 100 att.): .617, Liz Lukschu (1979-80) [169-of-275] Career (min. 400 att.): .586, Liz Lukschu (1977-81) [586-of-999]

CAREER LEADERS

FIELD GOALS MADE					
Player	Seasons	G	FGA	FGM	
 Valerie Still 	1979-83	123	1,931	1,118	
Leslie Nichols	1982-86	111	1,448	757	
A'dia Mathies	2010-13	140	1,687	712	
 Victoria Dunlap 	2008-11	133	1,473	696	
Sarah Elliott	2005-08	132	1,221	657	
SeSe Helm	2000-04	108	1,195	590	
Elisabeth Lukschu	1977-81	119	999	586	
Jodie Whitaker	1985-89	111	1,317	571	
Belitta Croley	1984-88	94	1,148	569	
10. Sam Mahoney	2005-08	132	1.436	560	

FIELD	GOALS	ATTEMPTE	כ

Pla	yer	Seasons	G	FGM	FGA
1.	Valerie Still	1979-83	123	1,118	1,931
2.	A'dia Mathies	2010-13	140	712	1,687
3.	Victoria Dunlap	2008-11	133	696	1,473
4.	Leslie Nichols	1982-86	111	757	1,448
5.	Sam Mahoney	2005-08	132	560	1,436
6.	Sara Potts	2001-05	117	552	1,389
7.	Stacey Reed	1991-95	114	512	1,318
8.	Jodie Whitaker	1985-89	111	571	1,317
9.	Jennifer O'Neill	2010-14	133	472	1,255
10.	Sarah Elliott	2005-08	132	657	1.221

FIELD GOAL PERCENTAGE (MIN. 400 ATTEMPTS)

	Player	Seasons	FGIVI	FGA	PCt
1.	Liz Lukschu	1977-81	586	999	.587
2.	Valerie Still	1979-83	1,118	1,931	.578
3.	Debbie Miller	1983-87	396	699	.560
4.	Sarah Elliott	2005-08	657	1,221	.538
5.	Leslie Nichols	1982-86	757	1,448	.523
6.	J. Humphrey	2003-07	365	714	.511
7.	Karen Mosley	1982-86	470	909	.510
8.	Lisa Collins	1980-84	415	815	.509
9.	DeNesha Stallworth	2012-14	332	662	.502
10.	Samarie Walker	2011-14	339	677	.501

SINGLE-SEASON LEADERS

D GOALS MADE				
Player	Season	G	FGA	FGM
Valerie Still	1981-82	32	565	329
Valerie Still	1982-83	28	456	273
Valerie Still	1980-81	30	447	260
Valerie Still	1979-80	29	463	256
Victoria Dunlap	2009-10	35	459	228
Leslie Nichols	1984-85	27	423	211
Belitta Croley	1987-88	23	409	209
Sarah Elliott	2006-07	34	372	208
Leslie Nichols	1983-84	27	379	208
Leslie Nichols	1985-86	29	399	208
A'dia Mathies	2012-13	36	487	207
Victoria Dunlap	2010-11	33	450	206
	Valerie Still Valerie Still Valerie Still Valerie Still Victoria Dunlap Leslie Nichols Belitta Croley Sarah Elliott Leslie Nichols	Player Season Valerie Still 1981-82 Valerie Still 1982-83 Valerie Still 1980-81 Valerie Still 1979-80 Victoria Dunlap 2009-10 Leslie Nichols 1984-85 Belitta Croley 1987-88 Sarah Elliott 2006-07 Leslie Nichols 1983-84 Leslie Nichols 1985-86 A'dia Mathies 2012-13	Player Season G Valerie Still 1981-82 32 Valerie Still 1982-83 28 Valerie Still 1980-81 30 Valerie Still 1979-80 29 Victoria Dunlap 2009-10 35 Leslie Nichols 1984-85 27 Belitta Croley 1987-88 23 Sarah Elliott 2006-07 34 Leslie Nichols 1983-84 27 Leslie Nichols 1983-86 29 A'dia Mathies 2012-13 36	Player Season G FGA Valerie Still 1981-82 32 565 Valerie Still 1982-83 28 456 Valerie Still 1980-81 30 447 Valerie Still 1979-80 29 463 Victoria Dunlap 2009-10 35 459 Leslie Nichols 1984-85 27 423 Belitta Croley 1987-88 23 409 Sarah Elliott 2006-07 34 372 Leslie Nichols 1983-84 27 379 Leslie Nichols 1983-86 29 399 A'dia Mathies 2012-13 36 487

BY A FRESHMAN:						
256 Valerie Still (463 atts.)						
260 Valerie Still (447	7 atts.)			980-81		
BY A JUNIOR:						
329 Valerie Still (565	atts.)		1	981-82		
BY A SENIOR:						
273 Valerie Still (456	atts.)			.982-83		
FIELD GOALS ATTEMPTED						
Player	Season	G	FGM	FGA		
 Valerie Still 	1981-82	32	329	565		
A'dia Mathies	2012-13	36	207	487		
Valerie Still	1979-80	29	256	463		
Victoria Dunlap	2009-10	35	228	459		
Valerie Still	1982-83	28	273	456		
Victoria Dunlap	2010-11	33	206	450		
Valerie Still	1980-81	30	260	447		
8. Sara Potts	2004-05	34	186	446		
A'dia Mathies	9. A'dia Mathies 2009-10 36 178 439					
10. Sara Potts	2003-04	28	166	429		
BY A FRESHMAN:						
463 Valerie Still (ma BY A SOPHOMORE:	de 256)			.979-80		
447 Valerie Still (ma	de 260)			980-81		
BY A JUNIOR:						
565 Valerie Still (ma	de 329)			981-82		
BY A SENIOR:						
487 A'dia Mathies (r	made 207)		2	2012-13		
FIELD GOAL PERCENTAGE (MIN. 150 ATTEMPTS]						
Player	Season	FGM	FGA	Pct		
 Liz Lukschu 	1979-80	169	275	61.7		
Debbie Miller	1985-86	138	229	60.3		
Liz Lukschu	1980-81	161	268	60.0		
Valerie Still	1982-83	273	456	59.9		
V. Foster-Sutton	1989-90	143	243	58.8		
Debbie Miller	1986-87	161	275	58.5		

1981-82

1980-81

1998-99

1978-79

329

260

156

565

447

202

275

58.2

58.1

56.7

BY A EDECHMAN

Valerie Still

Valerie Still

Jaye Barnes

10 Liz Lukschu

BY A FRESHMAN:

2014-15

Makayla Epps

SOPHOMORE:

ВΙА	JUNIUR:	
DV A	61.7 Liz Lukschu (169-of-275)	1979-80
ВΙА	60.0 Liz Lukschu (161-of-268)	1000 01
	00.0 Liz Luksciiu (101-01-208)	1980-81
	GLE-GAME LEADERS	
FIELD	O GOALS MADE	
	Player, Opponent (Date)	FGM
1.	Valerie Still @ Florida (2/20/82)	18
	Makayla Epps vs. Mississippi State (2/12/15)	18
3.	Valerie Still @ Rutgers (2/16/83)	16
	Valerie Still vs. Seton Hall (12/5/81)	16
	Valerie Still @ Georgia (2/6/82)	16
	Valerie Still @ Murray State (12/10/80)	16
7.	Jocelyn Mills vs. Florida (2/28/93)	15
	Lisa Collins vs. Vanderbilt (2/20/84)	15
	Lea Wise vs. Illinois (3/14/82)	15
	Valerie Still vs. Indiana State (1/17/81)	15
	Valerie Still vs. Indiana (12/15/79)	15
FIELD	GOALS ATTEMPTED	
	Player, Opponent (Date)	FGA
	Jennifer O'Neill vs. Baylor (12/6/13)	31
	Makayla Epps vs. Mississippi State (2/12/15)	30
	Pam Browning @ Central Missouri (12/18/76)	29
4.	Stacey Reed @ Florida (1/4/94)	28
	Stacey Reed @ Ohio State (12/4/94)	28
	Valerie Still vs. Rutgers (1/12/80)	27
7.	Stacey Reed vs. Mississippi State (1/16/94)	26
	Jodie Whitaker vs. Tennessee (3/5/88)	26
9.	Sara Potts vs. Tennessee (1/29/04)	25
	Valerie Still @ Murray State (12/10/80)	25
FIELD	GOAL PERCENTAGE (MIN. 10 ATTEMPTS)	
	Player, Opponent (Date)	Pct
	Lisa Collins vs. LSU (3/3/84)	100.0 [10-10]
	Lea Wise vs. Illinois (3/14/82)	.938 [15-16]
	Sandy Harding vs. Alabama (2/7/87)	.909 [10-11]
4.	Jennifer Humphrey vs. Mississippi St. (1/25/07)	.900 [9-10]
	Sarah Elliott vs. Nicholls State (12/21/04)	.900 [9-10]
	Rita Adams vs. Sam Houston State (11/23/01)	.900 [9-10]
	Karri Koach @ Mississippi State (1/15/95)	.900 [9-10]
	Josh Mills vs. Morehead State (2/20/90)	.900 [9-10]

Karen Mosley vs. National College (2/22/84)

Valerie Still vs. Louisville (2/29/80)

184

414

.867 [13-15]

YEAR-BY-YEAR FIELD GOAL PCT. LEADERS (MIN. 100 MADE) 1977-78 Liz Lukschu Fr. 100 182 .550 1978-79 156 275 .567 Liz Lukschu So. 1979-80 Liz Lukschu 274 .617 1980-81 Liz Lukschu Sr 161 268 .600 1981-82 Valerie Still Jr. F/C 565 .582 329 1982-83 Valerie Still 273 456 .599 379 1983-84 Leslie Nichols So. 208 .549 1984-85 Leslie Nichols 423 .499 1985-86 Debbie Miller 138 229 .603 1986-87 Debbie Miller Jr. 161 275 .583 1987-88 Belitta Croley 166 322 .516 208 243 .505 .588 1988-89 Pam Shrum Sr. Sr. F/C 105 1989-90 V. Foster-Sutton 143 279 Jocelyn Mills .481 .506 1991-92 Stacy McIntyre Sr. Sr. 162 337 Joceyln Mills 1992-93 174 344 . Tedra Eberhart G/F 168 1994-95 Stacey Reed Sr G C 149 377 310 .395 .513 1995-96 Kim Denkins So 159 1996-97 Tiffany Wait 1997-98 Jaye Barnes 160 287 .557 1998-99 Sr. 202 .569 Jave Barnes 115 1999-2000 Laura Meadows 271 .517 LaTonya McDole SeSe Helm .479 .510 2000-01 140 292 2001-02 198 388 So 2002-03 SeSe Helm 122 251 .486 2003-04 SeSe Helm Sr. 155 310 .500 2004-05 Fr. 267 .558 Sarah Elliott 149 2005-06 Sarah Elliott 149 273 .546 2006-07 Sarah Elliott 208 372 .559 2007-08 309 .538 Sarah Elliott 151 2008-09 Victoria Dunlap So 162 336 .482 2009-10 Victoria Dunlan 228 459 .497 2010-11 206 450 .417 Victoria Dunlap 2011-12 Samarie Walker 88 182 .484 .524 2012-13 Samarie Walker 122 233 2013-14 DeNesha Stallworth



THREE-POINT FIELD GOALS

٩M		

3-POINT FIELD GOALS MADE

Game: 14 vs. Mississippi State (1/8/12) [14-of-30] **Half:** 11 vs. Detroit (12/1/93) [11 of 19]

Season: 240, 2012-13 [240-of-731 in 36 games]

Both Teams in a Game: 22, UK [14-of-30] - Mississippi State

[8-of-11], 1/8/12

3-POINT FIELD GOALS ATTEMPTED

Game: 32 vs. UCLA (12/28/94) [8-of-32] **Season:** 731 (2012-13) [240-of-731 in 36 games]

3-POINT FIELD GOAL PERCENTAGE

Game (min. 8 made): 78.6 vs. Miami (Ohio) [11-of-14], 12/21/02

Season: .380 (2002-03) [158-of-416 in 27 games]

INDIVIDUAL RECORDS

3-POINT FIELD GOALS MADE

Half: 5, Keyla Snowden vs. UT Martin (12/22/09) [5-of-6]; Amani Franklin vs. UC Santa Barbara (12/21/08) [5-of-6]; Sara Potts vs. Chattanooga (3/20/05) [7-of-14]; A'dia Mathies vs. Alabama (1/06/13) [5-of-7]

Game: 7, Sara Potts vs. High Point (1/6/04) [7-of-12]; Chattanooga (3/20/05) [7-of-14]

Season: 81. Sara Potts (2004-05) [81-of-223]

Career: 271, Sara Potts (2001-05) [271-of-719]

3-POINT FIELD GOALS ATTEMPTED

Game: 17, Shaunda Roberts vs. South Carolina (1/24/96) [5-of-17]

Season: 223, Sara Potts (2004-05) [81-223] Career: 719, Sara Potts (2001-05) [271-of-719]

3-POINT FIELD GOAL PERCENTAGE

Game (min. 10 att.): 60.0, Sara Potts vs. Alabama (2/23/03)

[6-of-10]; Tedra Eberhart vs. Detroit-Mercy (12/1/93) [6-of-10] Season (min. 100 att.): .454, Sara Potts (2002-03) [74-of-163] Career (min. 200 att.): .397, Kristi Cushenberry (1988-92) [110-of-277]

CAREER LEADERS

4. Jennifer O'Neill

.Stacey Reed

Kevla Snowden

8. Shaunda Roberts

9. Keyla Snowden

10. Jenny Pfeiffer

5. Sara Potts

3-PC	DINT FIELD GOALS M	IADE			
	Player	Seasons	Pct	3FGA	3F6
	Sara Potts	2001-05	.377	719	27
2.	Jennifer O'Neill	2011-15	.349	564	197
3.	A'dia Mathies	2010-13	.368	481	17
4.	Keyla Snowden	2010-12	.369	477	176
5.	Stacey Reed	1991-95	.320	548	175
6.	Jenny Pfeiffer	2003-07	.347	467	16
7.	Tiffany Wait	1995-2000	.361	319	115
8.	Sam Mahoney	2005-08	.318	355	113
9.	Bria Goss	2012-15	.306	366	11
10.	Kristi Cushenberry	1988-92	.397	277	110
3-PC	DINT FIELD GOALS A	TTEMPTED			
	Player	Seasons	Pct	3FG	3FG/
1.	Sara Potts	2001-05	.377	271	71
2.	Jennifer O'Neill	2011-15	.349	197	56
3.	Stacey Reed	1991-95	.320	176	54
4.	A'dia Mathies	2010-13	.368	177	48
5.	Keyla Snowden	2010-12	.369	176	47
6.	Jenny Pfeiffer	2003-07	.347	162	46
7.	Carly Morrow	2008-11	.273	108	39
8.	Christina Jansen	1992-96	.252	98	38
9.	Bria Goss	2012-15	.306	112	36
10.	Sam Mahoney	2005-08	.318	113	35
3-РТ	FIELD GOAL PERCE	NTAGE (MIN. 20	00 ATT.)		
	Player	Seasons	3FG	3FGA	Po
1.	Kristi Cushenberry	1988-92	110	277	39.
	Sara Potts	2001-05	271	719	37.
3.	Keyla Snowden	2010-12	176	477	36.
4.	Jodie Whitaker	1985-89	80	217	36.
	A'dia Mathies	2010-13	177	481	36.
6.	Shaunda Roberts	1994-96	103	284	36.
7.	Tiffany Wait	1995-2000	115	319	36.
8.	Mia Daniel	1989-93	90	253	35.
9.	Jennifer O'Neill	2011-15	197	564	34.
10.	Jenny Pfeiffer	2003-07	162	467	34.
<u>SI</u> N	IGLE-SEASON L	EADERS			
3-PC	DINT FIELD GOALS M	ADE			
Play	er	Year	Pct	3FGA	3F(
1.	Sara Potts	2004-05	.363	223	8
2.	Sara Potts	2002-03	.454	163	7
3.	A'dia Mathies	2012-13	.422	173	73

2012-13

2003-04

1992-93

2010-11

1995-96

2011-12

2006-07

.356

.354

.386

.380

.367

.345

.324

188

186

168

171

174

174

176

66

65

65

64

60

57

BYAFKE	SHIVIAN:	
50	Sara Potts (147 atts.)	2001-02
BY A SOP	HOMORE:	
74	Sara Potts (163 atts.)	2002-03
BY A JUN	IOR:	
66	Cara Dotte (196 atte)	2002 04

DI A JUNI	ion.	
66	Sara Potts (186 atts.)	2003-04
BY A SENI	OR:	
81	Sara Potts (223 atts.)	2004-05

3-POINT FIELD GOALS ATTEMPTED

Player	Year	Pct	3FG	3FGA
 Sara Potts 	2004-05	36.3	81	223
Jennifer O'Neill	2012-13	35.6	67	188
Jenny Pfeiffer	2006-07	32.4	57	176
Shaunda Roberts	1995-96	36.8	64	174
Keyla Snowden	2011-12	34.5	60	174
A'dia Mathies	2012-13	42.2	73	173
Stacey Reed	1992-93	38.7	65	168
Jennifer O'Neill	2014-15	32.2	54	167
Carly Morrow	2008-09	29.4	48	163
Sara Potts	2002-03	45.4	74	163

3-PT FIELD GOAL PCT. (MIN. 100 ATT.) Player

1.	Sara Potts	2002-03	74	163	45.4
2.	A'dia Mathies	2012-13	73	173	42.2
3.	Tiffany Wait	1998-99	46	110	41.8
4.	Stacey Reed	1992-93	65	168	38.7
5.	Keyla Snowden	2009-10	51	132	38.6
	Jodie Whitaker	1987-88	48	126	38.1
7.	Keyla Snowden	2010-11	65	171	38.0
8.	A'dia Mathies	2011-12	51	135	37.8
9.	Tedra Eberhart	1993-94	38	101	37.6

2008-09

1995-96

3FG

46

64

3FGA

12

174

36.8

36.8

BY A FRESHMAN:

BY A SENIOR:

10. Amani Franklin

Shaunda Roberts

	Carly Ormerod (49-118)	2005-06
BY A SOPHO	MORE:	
45.4	Sara Potts (74-163)	2002-03
BY A JUNIOR	₹:	
41.8	Tiffany Wait (46-100)	1998-99

42.2 A'dia Mathies (73-173)......2012-13

SINGLE-GAME HIGHS

.	JIN TILLD GOALS	IVIADE		
	Player	Opp (Date)	3FGA	3FG
1.	Sara Potts	High Point (1/6/04)	12	7
		Chattanooga (3/20/05)	14	7
3.	A'dia Mathies	Dayton (3/26/13)	7	6
	Keyla Snowden	UT Martin (12/22/09)	6	6
	Keyla Snowden	Arkansas Pine Bluff	12	6

@ Alabama (2/23/03)

Jenny Pfeiffer	Long Island (12/15/02)	8	6
Tedra Eberhart	Detroit-Mercy (12/1/93)	10	6
Jenny Pfeiffer	Alabama (2/26/06)	12	6
	Florida (1/12/06)	9	6

3-POINT FIELD GOALS ATTEMPTED

, , ,	MINI TILLD GOALS A	LILIVIELED		
	Player	Opp (Date)	3FG	3FGA
1.	Shaunda Roberts	So. Carolina (1/2496)	5	17
2.	Jennifer O'Neill	Central Michigan (11/22/14)) 5	15
3.	Sara Potts	Chattanooga (3/20/05)	7	14
4.	Jennifer O'Neill	Texas A&M (3/10/13)	2	13
	Shaunda Roberts	Marshall (2/8/96)	3	13
	Shaunda Roberts	Auburn (3/1/96)	4	13
	Stacey Reed	Western Ky. (12/10/93)	5	13
	Jenny Pfeiffer	Oakland (3/15/07)	5	13
	Keyla Snowden	LSU (3/3/12)	5	13

Consecutive Games Hitting a 3-Point Field Goal:

Season: 16, Sara Potts (2004-05)

Career: 25, Keyla Snowden (Feb. 18, 2010-Jan. 23, 2011)



Jennifer O'Neill finished her career No. 2 on UK's all-time 3-pointers made list with 197.

YEAR-BY-YEAR THREE-POINT LEADERS (MIN. 20 MADE)

Year	Name	Class	Pos.	3FG	3FGA	Pct.
1987-88	Jodie Whitaker	Jr.	G	48	126	38.1
1988-89	Ruth Mountain	Jr.	G/F	22	59	37.3
1989-90	Kristi Cushenberry	So.	G	22	51	43.1
1990-91	Mia Daniel	So.	F	20	50	40.0
1991-92	Mia Daniel	Jr.	F	28	75	37.3
1992-93	Stacey Reed	So.	G	65	168	38.7
1993-94	Tedra Eberhart	Sr.	G/F	38	101	37.6
1994-95	Chrissy Roberts	So.	G	47	130	36.2
1995-96	Shaunda Roberts	So.	F	64	174	36.8
1996-97	Patrice Boyd	Fr.	F	20	50	40.0
1997-98	Laura Meadows	Fr.	G/F	43	129	33.3
1998-99	Tiffany Wait	Jr.	Ğ	46	110	41.8
1999-2000	Natalie Martinez	Sr.	G	28	67	41.8
2000-01	Dasieka Hawthorne	Fr.	G	20	71	28.2
2001-02	Sara Potts	Fr.	G	50	147	34.0
2002-03	Sara Potts	So.	G	74	163	45.4
2003-04	Jenny Pfeiffer	So.	G	29	78	37.2
2004-05	Sara Potts	Sr.	G/F	81	223	36.3
2005-06	Carly Ormerod	Fr.	G	49	118	41.5
2006-07	Jenny Pfeiffer	Sr.	G	57	176	32.4
2007-08	Sam Mahoney	Sr.	G	40	113	35.4
2008-09	Carly Morrow	So.	G	48	163	29.4
2009-10	Keyla Snowden	So.	G	51	132	38.6
2010-11	Keyla Snowden	Jr.	G	65	171	38.0
2011-12	A'dia Mathies	Jr.	G	51	135	37.8
2012-13	A'dia Mathies	Sr.	G	73	173	42.2
2013-14	Jennifer O'Neill	Jr.	G	55	151	36.4
2014-15	Jennifer O'Neill	Sr.	G	54	167	32.3



FREE THROWS

TEAM RECORDS

FREE THROWS MADE

Game: 49 vs. Baylor 40T (12/6/13) Season: 631 (2009-10)

FREE THROWS ATTEMPTED

Game: 66 vs. Baylor 4OT (12/6/13) Season: 903 (2014-15)

FREE THROW PERCENTAGE

Game (min. 10 att.): 1.000 vs. Missouri (1/13/13) [12-of-12]); Chattanooga (3/20/04) [11-of-11]; vs. Morehead (1977)

Season: .778 (1983-84) [328-of-416]

FEWEST FREE THROWS ATTEMPTED Game: 1 @ Vanderbilt (1/19/03); vs. Drake (3/12/86)

INDIVIDUAL RECORDS

FREE THROWS MADE

Game: 15, Bernisha Pinkett vs. Vanderbilt (1/23/11)

Season: 196, Pam Browning (1976-77) Career: 527, Valerie Still (1979-83)

FREE THROWS ATTEMPTED

Game: 19, Jennifer O'Neill vs. Baylor (12/6/13)

Season: 263, Pam Browning (1976-77) Career: 748, Valerie Still (1979-83)

FREE THROW PERCENTAGE

Game (min. 10 att.): 1.000, (10 times), most by Stacy McIntyre vs. Houston (11/30/91) [14-of-14]; last by Bria Goss vs. Missouri (1/12/14) [10-of-10]

Season (min. 75 att.): .887, Jenny Pfeiffer (2005-06) [94-of-106] Career (min. 200 att.): .861, Jenny Pfeiffer (2003-07) [247-of-287]

CAREER LEADERS

FRE	FREE THROWS MADE							
	Player	Seasons	G	PCT.	FTA	FTM		
1.	Valerie Still	1979-83	119	.704	748	527		
2.	Victoria Dunlap	2008-11	133	.623	714	445		
3.	A'dia Mathies	2010-13	140	.700	590	413		
4.	Bria Goss	2012-15	134	.819	486	398		
5.	Tiffany Wait	1996-2000	122	.792	500	396		
6.	Sam Mahoney	2005-08	132	.675	545	368		
7.	Kristi Cushenberry	1989-92	118	.780	407	318		
8.	Elisabeth Lukschu	1978-81	119	.687	460	316		
9.	Stacy McIntyre	1989-92	116	.710	416	296		
10.	Selia Helm	2001-04	108	.789	369	291		
EDEI	EDEE THROWS ATTEMPTED							

Player Seasons

NEE THROWS ATTEMETED							
Player	Seasons	G	PCT.	FTM	FTA		
Valerie Still	1979-83	119	.861	527	748		
Victoria Dunlap	2008-11	133	.623	445	714		
A'dia Mathies	2010-13	140	.700	413	590		
Sam Mahoney	2005-08	132	.675	368	545		
Tiffany Wait	1996-2000	122	.792	396	500		
Bria Goss	2012-15	134	.819	398	486		
Liz Lukschu	1978-81	119	.687	316	460		
Stacy McIntyre	1989-92	116	.710	296	416		
Kristi Cushenberry	1989-92	118	.780	318	407		
LaTonya McDole	1999-2002	117	.571	232	406		
	Player Valerie Still Victoria Dunlap A'dia Mathies Sam Mahoney Tiffany Wait Bria Goss Liz Lukschu Stacy McIntyre Kristi Cushenberry	Player Seasons Valerie Still 1979-83 Victoria Dunlap 2008-11 A'dia Mathies 2010-13 Sam Mahoney 2005-08 Tiffany Wait 1996-2000 Bria Goss 2012-15 Liz Lukschu 1978-81 Stacy McIntyre 1989-92 Kristi Cushenberry 1989-92	Player Seasons G Valerie Still 1979-83 119 Victoria Dunlap 2008-11 133 A'dia Mathies 2010-13 140 Sam Mahoney 2005-08 132 Tiffany Wait 1996-2000 122 Bria Goss 2012-15 134 Liz Lukschu 1978-81 119 Stacy Michtyre 1989-92 116 Kristi Cushenberry 1989-92 118	Player Seasons G PCT. Valerie Still 1979-83 119 .861 Victoria Dunlap 2008-11 133 .623 A'dia Mathies 2010-13 140 .700 Sam Mahoney 2005-08 132 .675 Tiffany Wait 1996-2000 122 .792 Bria Goss 2012-15 134 .819 Liz Lukschu 1978-81 119 .687 Stacy McIntyre 1989-92 116 .710 Kristi Cushenberry 1989-92 116 .780	Player Seasons G PCT. FTM Valerie Still 1979-83 119 .861 527 Victoria Dunlap 2008-11 133 .623 445 A'dia Mathies 2010-13 140 .700 413 Sam Mahoney 2005-08 132 .675 368 Tiffany Wait 1996-2000 122 .792 396 Bria Goss 2012-15 134 .819 398 Liz Lukschu 1978-81 119 .687 316 Stacy McIntyre 1989-92 116 .710 296 Kristi Cushenberry 1989-92 118 .780 318		

FREE THROW PERCENTAGE (MIN. 200 ATT.)

	Player	Seasons	G	FIIVI	FIA	PCI.
1.	Jenny Pfeiffer	2003-07	119	247	287	.861
2.	Amani Franklin	2007-10	127	192	233	.824
3.	Bria Goss	2012-15	134	398	486	.819
4.	Jodie Whitaker	1986-89	111	211	259	.810
5.	Tiffany Wait	1996-2000	122	396	500	.792
6.	Debbie Miller	1984-87	109	300	239	.790
7.	Selia Helm	2001-04	108	291	369	.789
8.	Sara Potts	2002-05	117	188	240	.783
9.	Kristi Cushenberry	y 1989-92	118	318	407	.780
10.	Sandy Harding	1984-87	111	173	224	.770

SINGLE-SEASON LEADERS

FKE	E THROWS MADE				
	Player	Season	G	FTA	FTM
1.	Pam Browning	1976-77	26	263	196
2.	Victoria Dunlap	2009-10	35	254	175
3.	Valerie Still	1982-83	28	212	154
4.	Valerie Still	1981-82	32	199	136
5.	Valerie Still	1979-80	29	183	129
6.	Stacy McIntyre	1991-92	30	124	160
7.	Victoria Dunlap	2010-11	33	206	145
8.	Bria Goss	2013-14	35	141	127
9.	Stacey Reed	1993-94	28	162	123
10.	Tiffany Wait	1998-99	32	149	121
	A'dia Mathies	2010-11	34	178	121

FREE THROWS ATTEMPTED Player Season FTM Pam Browning 1976-77 26 196 2. Victoria Dunlap 2009-10 25 175

3.	valerie Still	1982-83	28	154
4.	Victoria Dunlap	2010-11	33	145
5.	Valerie Still	1981-82	32	136
6.	Valerie Still	1979-80	29	129
7.	A'dia Mathies	2010-11	34	121
8.	Makayla Epps	2014-15	34	114
9.	Stacey Reed	1993-94	28	123
10.	Sam Mahoney	2005-08	33	106

FREE THROW PERCENTAGE (MIN. 50 ATT.)

	Player	Season	FIIVI	FIA	PCT
1.	Bria Goss	2013-14	127	141	.901
2.	Jenny Pfeiffer	2005-06	94	106	.887
3.	Amani Franklin	2008-09	69	78	.885
4.	Sara Potts	2004-05	49	58	.865
5.	Jenny Pfeiffer	2006-07	69	80	.863
6.	SeSe Helm	2001-02	62	72	.861
7.	Keyla Snowden	2011-12	54	63	.857
8.	Jenny Pfeiffer	2003-04	51	60	.850
	Kristi Cushenberry	1988-89	85	100	.850
10.	Chanté Bowman	2004-05	49	58	.845

CONSECUTIVE FREE THROWS MADE

	Player (Seasons)
1.	Bria Goss (over nine games) 2014-15
2.	Jenny Pfeiffer (over nine games) 2005-06
3.	Debbie Miller (over seven games)1986-87
	Jenny Pfeiffer (over five games) 2005-06
5.	Diane Stephens (over 14 games) 1982-83
6.	Sara Potts (over 15 games) 2004-05
	Jenny Pfeiffer (over 11 games) 2006-07
8.	Amani Franklin (over nine games) 2008-09
	Stacy McIntyre (over four games) 1991-92
10.	Amber Smith (over seven games) 2009-10

SINGLE-GAME LEADERS

,,,	TIROWS MADE	
	Player, Opponent (Date)	FTM
1.	Bernisha Pinkett vs. Vanderbilt (1/23/11	15
2.	Stacy McIntyre vs. Houston (11/30/92)	14
	Valerie Still vs. Charleston (12/19/82)	14
4.	Pam Browning vs. Eastern Kentucky (1976-77)	13
	Tiffany Wait at Miami (12/20/97)	13
	Erica Jackson at Ohio State (11/19/98)	13

	Tiffany Wait vs. Georgia (2/7/99)	1
	Lydia Watkins at South Alabama (12/30/07)	1
	Victoria Dunlap vs. Butler (11/15/09)	1
10.	Debbie Miller vs. Tennessee (1/24/86)	1
	Jodie Whitaker vs. Ohio (12/28/87)	1
	Tracye Davis vs. Ole Miss (2/16/91)	1
	Bria Goss vs. Grambling State (12/29/13)	1
	3 333 (, 3, 3,	

FREE THROWS ATTEMPTED

FTA

263

254

212 206

199

183

178

165

162

161

FT 31

27

26

26

23

22

22 21

21

	Player, Opponent (Date)	FTA
1.	Jennifer O'Neill vs. Baylor (12/6/13)	19
2.	Erica Jackson at Ohio State (11/19/98)	18
	Bernisha Pinkett vs. Vanderbilt (1/23/11)	18
	Victoria Dunlap at Arkansas (1/6/11)	18
5.	Liz Lukschu vs. Morehead (1/22/80)	17
	Karen Mosely vs. Auburn (2/2/86)	17
	Victoria Dunlap vs. MTSU (12/28/09)	17
	A'dia Mathies vs. Liberty (3/20/10)	17
9.	Pam Browning vs. Mt. St. Joseph (2/21/77)	16
	Valerie Still vs. Charleston (12/19/82)	16
	Debbie Miller vs. Tennessee (1/24/86)	16

FREE THROW PERCENTAGE (MIN. 10 ATTEMPTS]

	Player, Opponent (Date)	Pc
1.	Stacey McIntyre vs. Houston (11/30/92) [14-of-14]	100.
	Lydia Watkins vs. South Alabama (12/30/07) [13-of-13]	100.
	Bria Goss vs. Grambling State (12/29/13) [12-of-12]	100.
	Jenny Pfeiffer vs. Xavier (12/10/03) [11-of-11]	100.
	Patty Jo Hedges vs. Cincinnati (11/27/82) [10-of-10]	100.
	Bebe Croley vs. Vanderbilt (3/4/88) [10-of-10]	100.
	Kristi Cushenberry vs. Ole Miss (2/23/92) [10-of-10]	100.
	Tiffany Wait vs. LSU (2/26/99) [10-of-10]	100.
	Jennifer O'Neill at DePaul (12/12/13) [10-of-10]	100.
	Bria Goss vs. Missouri (1/12/14) [10-of-10]	100.

YEAR-BY-YEAR FREE THROW LEADERS (MIN. 50 ATT)

Year	Name	Class	Pos.	FT	FTA	Pct.
1977-78	Linda Edelman	So.	G	38	50	.760
1978-79	Liz Lukschu	So.	С	88	122	.721
1979-80	Patty Jo Hedges	Fr.	G	40	53	.755
1980-81	Lea Wise	So.	G	39	51	.764
1981-82	Lea Wise	Jr.	G	46	63	.730
1982-83	Lea Wise	Sr.	G	62	77	.805
1983-84	Jody Runge	Sr.	С	42	50	.840
1984-85	Sandy Harding	So.	G	60	74	.811
1985-86	Leslie Nichols	Sr.	F	70	87	.804
1986-87	Sandy Harding	Sr.	G	49	67	.802
1987-88	Jodie Whitaker	Jr.	G	80	92	.870
1988-89	Kristi Cushenberry	Fr.	G/F	85	100	.850
1989-90	Kristi Cushenberry	So.	G/F	66	91	.725
1990-91	Karen Killen	Fr.	G	40	51	.784
1991-92	Stacy McIntyre	Sr.	F	124	160	.775
1992-93	Stacey Reed	So.	G	45	56	.804
1993-94	Tedra Eberhart	Sr.	G/F	86	113	.761
1994-95	Stacey Reed	Sr.	G	52	69	.754
1995-96	Shaunda Roberts	So.	F	101	125	.808
1996-97	Shaunda Roberts	Jr.	F	48	59	.814
1997-98	Tiffany Wait	So.	G/F	98	119	.824
1998-99	Tiffany Wait	Jr.	G/F	121	149	.812
1999-2000	Tiffany Wait	Sr.	G/F	79	90	.778
2000-01	SeSe Helm	So.	С	62	72	.861
2001-02	SeSe Helm	Jr.	С	92	115	.800
2002-03	Rita Adams	Sr.	G	55	73	.753
2003-04	Jenny Pfeiffer	So.	G	51	60	.850
2004-05	Sara Potts	Sr.	G/F	77	89	.865
2005-06	Jenny Pfeiffer	Jr.	G	94	106	.887
2006-07	Jenny Pfeiffer	Sr.	G	69	80	.863
2007-08	Amani Franklin	So.	G	56	69	.812
2008-09	Amani Franklin	Jr.	G	69	78	.885
2009-10	Amber Smith	Jr.	PG	115	142	.810
2010-11	Bernisha Pinkett	Fr.	G	63	81	.768
2011-12	Keyla Snowden	Sr.	G	54	63	.857
2012-13	Bria Goss	So.	G	86	102	.843
2013-14	Bria Goss	Jr.	G	127	141	.901
2014-15	Bria Goss	Sr.	G	87	109	.798





REBOUNDING

TEAM RECORDS

MOST REBOUNDS
Game: 67 vs. Wright State (3/22/14)

Game: 67 vs. Wright State (3/22/14) Season: 1,513 (2013-14) [35 games] By The Opponent: 1,392 (2014-15) [34 games]

HIGHEST REBOUNDING AVERAGE

Season: 48.7 (1979-80) [1,413 in 29 games] **By An Opponent:** 40.9 (2014-05) [1,392 in 34 games]

-, -pp------- (---- ..., (-/--- ... - . 8-----

HIGHEST REBOUNDING MARGIN

Season: +16.5 (1979-80)

INDIVIDUAL RECORDS

MOST REBOUNDS

Game: 27, Valerie Still vs. National College (2/9/82)

Season: 457, Valerie Still (1981-82) Career: 1,525, Valerie Still (1979-83)

HIGHEST REBOUNDING AVERAGE

Season: 16.8, Pam Browning (1974-75) [419 in 25 games] Career: 12.8, Valerie Still (1979-83) [1,525 in 119 games]

CAREER LEADERS

REBOUNDS							
	Player	Seasons	G	Avg	Reb		
1.	Valerie Still	1979-83	119	12.8	1,525		
2.	Victoria Dunlap	2008-11	133	8.3	1,099		
3.	Jennifer Humphrey	2003-07	129	7.5	964		
4.	Leslie Nichols	1982-86	111	7.9	877		
5.	Sarah Elliott	2005-08	132	6.1	800		
6.	Debra Oden	1976-80	109	7.2	785		
7.	Samarie Walker	2012-14	96	8.1	777		
8.	Kim Denkins	1994-98	107	7.1	762		
9.	Liz Lukschu	1977-81	119	6.1	722		
10.	LaTonya McDole	1998-2002	116	6.1	711		
PEROLINDING AVERAGE (MIN. EQ GAMES DI AVED)							

REBOUNDING AVERAGE (MIN. 50 GAMES PLAYED)

	Player	Seasons	G	Reb	Avg
1.	Valerie Still	1979-83	119	1,525	12.8
2.	Victoria Dunlap	2008-11	133	1,099	8.3
3.	Samarie Walker	2012-14	96	777	8.3
4.	Leslie Nichols	1982-86	111	877	7.9
5.	Jennifer Humphrey	2003-07	129	964	7.5
6.	Debra Oden	1976-80	109	785	7.2
7.	Kim Denkins	1994-98	107	762	7.1
8.	Jocelyn Mills	1989-93	103	703	6.8
9.	Bebe Croley	1984-88	94	599	6.4
10.	SeSe Helm	2000-04	108	672	6.2

SINGLE-SEASON LEADERS

REBOUNDS

	Player	Season	G	Avg	Reb	
1.	Valerie Still	1981-82	32	14.3	457	
2.	Valerie Still	1979-80	29	13.9	403	
3.	Debra Oden	1977-78	35	10.6	371	
4.	Jennifer Humphrey	2006-07	34	10.3	351	
5.	Valerie Still	1982-83	28	12.0	336	
6.	Valerie Still	1980-81	30	10.9	329	
7.	Samarie Walker	2013-14	35	8.7	305	
8.	Victoria Dunlap	2009-10	35	8.4	293	
	Samarie Walker	2012-13	36	8.1	293	
10.	Victoria Dunlap	2008-09	32	8.0	290	

BY A FRESI	HMAN:	
403 BY A SOPH	Valerie Still	1980
271	Dehra Oden	1079

	OO	
371	Debra Oden	. 1978
BY A JUNIO	DR:	
457	Valerie Still	. 1982
BY A SENIO	DR:	
251	Ionnifor Humanhaus	2007

REBOUNDING AVERAGE

	Player	Season	G	Reb	Avg
1.	Pam Browning	1974-75	25	419	16.8
2.	Valerie Still	1981-82	32	457	14.3
3.	Valerie Still	1979-80	29	403	13.9
4.	Valerie Still	1982-83	28	336	12.0
5.	Valerie Still	1980-81	30	329	10.9
6.	Debra Oden	1977-78	35	371	10.6
7.	Jennifer Humphrey	2006-07	34	351	10.3
8.	Victoria Dunlap	2008-09	32	290	9.1
	Leslie Nichols	1984-85	27	247	9.1
10	Kim Denkins	1995-96	27	242	9.0

BY A FRESHMAN:

13.9	Valerie Still (403 in 29 games)
BY A SOPHO	DMORE:
10.9	Valerie Still (329 in 30 games)
BY A JUNIO	R:
14.3	Valerie Still (457 in 32 games)
BY A SENIO	R:
12.0	Valerie Still (336 in 28 games)

SINGLE-GAME HIGHS

SIN	SINGLE-GAME HIGHS						
REB	OUNDS						
Play	er	Opponent (Date)	Reb				
1.	Valerie Still	National College (2/9/82)	27				
2.	Valerie Still	Rutgers (1/12/80)	26				
3.	Pam Browning	UT-Martin (1/22/77)	23				
	Victoria Dunlap	Louisville (12/5/10)	23				
5.	Valerie Still	UT-Chattanooga (11/30/81)	21				
6.	Valerie Still	Charleston (12/19/82)	20				
	Debra Oden	Morehead (3/4/78)	20				
	Jennifer Humphrey	Auburn (1/21/07)	20				
	DeNesha Stallworth	Mississippi State (2/27/14)	20				
10	Jennifer Humphrey	Arkancac (3/1/07)	10				

BY A FRESHMAN:

	26	Valerie Still vs. Rutgers Jan. 12, 1980
BY A	SOPH	OMORE:
	20	Debra Oden vs. Morehead March 4, 1978
BY A	JUNIO	OR:
	27	Valerie Still vs. National College Feb. 9, 1982

Y	A SENI	OR:		
	23	Victoria Dunlap vs. Louisville	Dec. 5, 2	010



Linnae Harper became the shortest player to lead UK in rebounding in school history last season with 7.1 rpg. She also became the first guard to grab a team-high rebounding mark since Stacey Reed in 1994-95. She was the only player in the nation to stand at 5-foot-8 or under and average more than 7.0 rpg.

YEAR-BY-YEAR REBOUNDING LEADERS

Year	Name	Class	Pos.	Games	Rebounds	Avg.
1977-78	Debra Oden	So.	F	35	371	10.6
1978-79	Debra Oden	Jr.	F	29	225	7.8
1979-80	Valerie Still	Fr.	F/C	29	403	13.9
1980-81	Valerie Still	So.	F/C	30	329	10.9
1981-82	Valerie Still	Jr.	F/C	32	457	14.3
1982-83	Valerie Still	Sr.	F/C	28	336	12.0
1983-84	Leslie Nichols	So.	F	27	218	8.0
1984-85	Leslie Nichols	Jr.	F	27	247	9.1
1985-86	Leslie Nichols	Sr.	F	29	215	7.4
1986-87	Debbie Miller	Sr.	С	28	223	8.0
1987-88	Belitta Croley	Sr.	F	23	190	8.3
1988-89	V. Foster-Sutton	Jr.	С	28	172	6.1
1989-90	V. Foster-Sutton	Sr.	С	31	236	7.6
1990-91	Jocelyn Mills	So.	С	28	250	8.9
1991-92	Pattresa Leonard	Jr.	F/C	21	127	6.0
1992-93	Jocelyn Mills	Sr.	C	28	210	7.5
1993-94	Stacey Reed	Jr.	G	28	191	6.8
1994-95	Stacey Reed	Sr.	G	28	190	6.8
1995-96	Kim Denkins	So.	С	27	242	9.0
1996-97	Kim Denkins	Jr.	С	25	193	7.7
1997-98	Kim Denkins	Sr.	С	28	185	6.6
1998-99	Shantia Owens	Jr.	С	32	206	6.4
1999-2000	Shantia Owens	Sr.	С	29	219	7.6
2000-01	LaTonya McDole	Jr.	F	27	193	7.1
2001-02	SeSe Helm	So.	С	29	194	6.7
2002-03	SeSe Helm	Jr.	С	27	176	6.5
2003-04	SeSe Helm	Sr.	С	28	190	6.8
2004-05	Jennifer Humphrey	Jr.	F/C	34	199	6.0
2005-06	Jennifer Humphrey	Sr.	F/C	31	264	8.5
2006-07	Jennifer Humphrey	Sr.	F/C	34	351	10.3
2007-08	Victoria Dunlap	Fr.	F	33	228	6.9
2008-09	Victoria Dunlap	So.	F	32	290	9.1
2009-10	Victoria Dunlap	Jr.	F	35	293	8.4
2010-11	Victoria Dunlap	Sr.	F	33	288	8.7
2011-12	Samarie Walker	So.	F	25	179	7.2
2012-13	Samarie Walker	Jr.	F	36	293	8.1
2013-14	Samarie Walker	Sr.	С	35	305	8.7
2014-15	Linnae Harper	So.	G	34	240	7.1



ASSISTS

TEAM RECORDS

MOST ASSISTS

Game: 33 vs. Michigan (1/23/82) and @ Detroit-Mercy (12/28/83) Season: 665 (1981-82) [32 games]

MOST ASSISTS PER GAME

Season: 20.8, (1981-82) [665 in 32 games]

INDIVIDUAL RECORDS

MOST ASSISTS

Game: 16, Patty Jo Hedges vs. Cincinnati (1/15/82) Season: 209, Patty Jo Hedges (1981-82) [32 games] Career: 731, Patty Jo Hedges (1979-83) [120 games]

MOST ASSISTS PER GAME

Season: 7.1, Patty Jo Hedges (1979-83) [200 in 28 games] Career: 6.4, Sandy Harding (1983-87) [706 in 111 games]

CAREER LEADERS

ASS	ISTS				
	Player	Season	s G	Avg	Asst
1.	Patty Jo Hedges	1980-83	3 120	6.091	731
2.	Sandy Harding	1983-87	7 111	6.360	706
3.	Jodie Whitaker	1985-89	111	4.180	464
	Lea Wise	1979-83	3 120	3.866	464
5.	Stacey Reed	1991-95	5 114	3.877	442
6.	Amber Smith	2008-12	2 123	3.455	425
7.	Rita Adams	1999-20	003110	3.636	400
8.	Tracye Davis	1987-93	1 113	3.247	367
9.	A'dia Mathies	2010-13	3 140	2.493	349
10.	Tiffany Wait	1995-20	000122	2.778	339
ASS	ISTS PER GAME				
	Player	Seasons	G	Asst	Avg
1.	Sandy Harding	1983-87	111	706	6.360
2.	Patty Jo Hedges	1979-83	120	731	6.091
3.	Jodie Whitaker	1985-89	111	464	4.180
4.	Stacey Reed	1991-95	114	442	3.877
5.	Lea Wise	1979-83	120	464	3.866
6.	Amber Smith	2008-12	123	425	3.455
7.	Angela Phillips	2003-05	62	230	3.710
8.	Rita Adams	1999-2003	110	400	3.636
	Tracye Davis	1987-91	113	367	3.247
10.	Leslie Nichols	1982-86	111	323	2.909

SINGLE-SEASON LEADERS

ASSI:	STS				
	Player	Season	G	Avg	Assists
1.	Patty Jo Hedges	1981-82	32	6.53	209
2.	Patty Jo Hedges	1982-83	28	7.14	200
3.	Sandy Harding	1986-87	28	6.60	185
4.	Sandy Harding	1985-86	28	6.53	183
5.	Patty Jo Hedges	1980-81	31	5.83	181
6.	Jodie Whitaker	1987-88	29	6.10	177
7.	Sandy Harding	1984-85	27	6.29	170
8.	Sandy Harding	1983-84	28	6.00	168
9.	Rita Adams	2001-02	29	5.58	16
10.	Amber Smith	2009-10	36	4.47	163
11.	Malinka Salhi	1989-90	31	4.70	140
12.	Patty Jo Hedges	1979-80	29	4.86	14:
13.	Stacey Reed	1993-94	28	4.92	138
14.	Lea Wise	1981-82	32	4.18	13
15.	Erica Jackson	1998-99	31	4.16	12
16.	Christina Jansen	1995-96	27	4.70	12
17.	Lea Wise	1982-83	28	4.46	12
18.	Debbie Mack	1977-78	35	3.51	12
19.	Carly Ormerod	2006-07	34	3.58	12
20.	Angela Phillips	2003-04	28	4.25	11
	Jodie Whitaker	1985-86	29	4.10	11
22.	Leslie Nichols	1985-86	29	4.00	11
23.	Tracye Davis	1990-91	26	4.34	11
	Stacey Reed	1994-95	28	4.03	11
25.	Rita Adams	2002-03	27	4.14	11
26.	Angela Phillips	2004-05	34	3.36	11
27.	Tracye Davis	1989-90	31	3.48	10
28.	Lisa Collins	1983-84	28	3.82	10
	Janee Thompson	2013-14	35	3.10	10
30.	Lea Wise	1980-81	31	3.35	10
31.	Tiffany Wait	1996-97	27	3.81	10
32.	Geri Grigsby	1978-79	29	3.51	10
	Tracye Davis	1987-88	29	3.51	10
34.	Lea Wise	1979-80	29	3.48	10
	Stacey Reed	1992-93	28	3.60	10
	Carly Ormerod	2005-06	31	3.30	10
	Makayla Epps	2014-15	34	2.97	10

BY A FRESH	IMAN:
168 BY A SOPH	Sandy Harding1983-84 OMORE:
181 BY A JUNIO	Patty Jo Hedges
	Patty Jo Hedges
200	Patty Jo Hedges

ASS	ASSISTS PER GAME							
	Player	Season	G	Assists	Avg			
1.	Patty Jo Hedges	1982-83	28	200	7.14			
2.	Patty Jo Hedges	1981-82	32	209	6.53			
3.	Sandy Harding	1986-87	28	185	6.60			
4.	Sandy Harding	1985-86	28	183	6.53			
5.	Patty Jo Hedges	1980-81	31	181	5.83			
6.	Jodie Whitaker	1987-88	29	177	6.10			
7.	Sandy Harding	1984-85	27	170	6.29			
8.	Sandy Harding	1983-84	28	168	6.00			
9.	Rita Adams	2001-02	29	162	5.58			

SINGLE-GAME HIGHS

ASS	ISTS		
	Player	Opponent (Date)	Assists
1.	Patty Jo Hedges	Cincinnati (1/15/82)	16
2.	Patty Jo Hedges	LSU (2/27/82)	15
	Sandy Harding	Dayton (1/14/86)	15
4.	Patty Jo Hedges	Memphis State (1/3/83)	14
	Jodie Whitaker	East Carolina (11/28/87)	14
6.	Tracye Davis	Tennessee State (1/30/88)	13
7.	Stacey Reed	Detroit (12/1/93)	12
	Jodie Whitaker	Miami (2/8/86)	12
	Leslie Nichols	Detroit (2/26/86)	12
10.	Several players, last		
	Carly Ormerod	Ball State (3/19/07)	11



Janee Thompson charted her first career double-double (points/assists) with 12 points and a career-high 10 assists vs. Alabama on Jan 2, 2015. It was UK's first points/assists double-double since Carly Ormerod vs. Ball State on March 19, 2007 and marked the most assists in a single game since Ormerod's 11 vs. Ball State.

YEAR-BY-YEAR ASSIST LEADERS

Year	Player	Class	Pos.	G	Asst.	Avg.
1977-78	Debbie Mack	Jr.	G	35	123	3.5
1978-79	Geri Grigsby	So.	G	29	102	3.5
1979-80	Patty Jo Hedges	Fr.	G	29	141	4.9
1980-81	Patty Jo Hedges	So.	G	31	181	5.8
1981-82	Patty Jo Hedges	Jr.	G	32	209	6.5
1982-83	Patty Jo Hedges	Sr.	G	28	200	7.1
1983-84	Sandy Harding	Fr.	G	28	168	6.0
1984-85	Sandy Harding	So.	G	27	170	6.3
1985-86	Sandy Harding	Jr.	G	28	183	6.5
1986-87	Sandy Harding	Sr.	G	28	185	6.6
1987-88	Jodie Whitaker	Jr.	G	29	177	6.1
1988-89	Jodie Whitaker	Sr.	G	28	78	2.8
1989-90	Malinka Salhi	Sr.	G	31	146	4.7
1990-91	Tracye Davis	Sr.	G	26	113	4.3
1991-92	Stacey Reed	Fr.	G	30	90	3.0
1992-93	Stacey Reed	So.	G	28	101	3.6
1993-94	Stacey Reed	Jr.	G	28	138	4.9
1994-95	Stacey Reed	Sr.	G	28	113	4.0
1995-96	Christina Jansen	Sr.	G	27	127	4.7
1996-97	Tiffany Wait	So.	G/F	27	103	3.8
1997-98	Natalie Martinez	So.	G	28	95	3.4
1998-99	Erica Jackson	Jr.	G	31	129	4.2
1999-2000	Erica Jackson	Sr.	G	29	91	3.1
2000-01	Rita Adams	So.	G	27	88	3.3
2001-02	Rita Adams	Jr.	G	29	162	5.6
2002-03	Rita Adams	Sr.	G	27	68	2.7
2003-04	Angela Phillips	Fr.	G	28	119	4.3
2004-05	Angela Phillips	So.	G	34	111	3.3
2005-06	Carly Ormerod	Fr.	G	31	101	3.3
2006-07	Carly Ormerod	So.	G	34	122	3.6
2007-08	Samantha Mahoney	Sr.	G	33	74	2.2
2008-09	Amber Smith	So.	PG	32	114	3.6
2009-10	Amber Smith	Jr.	PG	36	161	4.5
2010-11	A'dia Mathies	So.	G	34	89	2.6
2011-12	A'dia Mathies	Jr.	G	34	93	3.4
2012-13	Jennifer O'Neill	R-So.	PG	36	99	2.7
2013-14	Janee Thompson	So.	PG	35	107	3.1
2014-15	Makayla Epps	So.	G	34	101	2.9



BLOCKS

TEAM RECORDS

MOST BLOCKS
Game: 19 vs. North Carolina A&T (12/6/06) Season: 181 (2012-13) [36 games]

MOST BLOCKS PER GAME

Season: 5.0 (2012-13) [181 in 36 games]

INDIVIDUAL RECORDS

Game: 7, DeNesha Stallworth vs. Texas A&M (2/18/13) Season: 66, Victoria Dunlap (2009-10) [35 games] Career: 195, Sarah Elliott (2005-08) [132 games]

MOST BLOCKS PER GAME

Season: 1.885, Victoria Dunlap (2009-10) [66 in 35 games] Career: 1.47, Sarah Elliott (2005-08) [195 in 132 games]

CAREER LEADERS

BLO	CKS				
	Player	Seasons	G	Avg	Blks
1.	Sarah Elliott	2005-2008	132	1.47	195
2.	Victoria Dunlap	2008-2011	133	1.34	178
3.	Valerie Still	1979-83	119	1.31	156
	Azia Bishop	2012-2015	134	1.13	152
5.	Jennifer Humphrey	2003-2007	129	0.83	107
	Leslie Nichols	1982-86	111	0.92	102
7.	Samarie Walker	2012-2014	96	1.00	96
8.	Laura Meadows	1997-2000	89	1.17	95
9.	Rita Adams	1999-2003	110	0.74	81
	Shantia Owens	1998-2000	61	1.33	81
BLO	CKS PER GAME (MIN.	50 BLOCKS)			
	Player	Seasons	G	Blks	Avg
1.	Sarah Elliott	2005-2008	132	195	1.47
2.	DeNesha Stallworth	2013-2014	65	87	1.34
3.	Shantia Owens	1998-2000	61	81	1.33
	Victoria Dunlap	2008-2011	133	178	1.33
5.	Valerie Still	1979-83	119	156	1.31
6.	Victoria Dunlap	2008-2011	100	129	1.29
7.	Laura Meadows	1997-2000	89	95	1.17
8.	Lisa Ellis	1988-90	59	68	1.15
9.	Azia Bishop	2012-2015	134	152	1.13
10	Samarie Walker	2012-2014	96	96	1.00
20.	Julianc Walker	2012 2014	50	50	1.00

SINGLE-SEASON LEADERS BLOCKS

Player

8. Sarah Elliott

10. Sarah Elliott

9. Shantia Owens

Player	Season	G	Avg	DIKS
 Victoria Dunlap 	2009-2010	35	1.885	66
Sarah Elliott	2007-2008	33	1.696	56
Samarie Walker	2012-2013	36	1.555	56
Valerie Still	1980-81	31	1.709	53
Azia Bishop	2014-2015	33	1.606	53
DeNesha Stallworth	2012-2013	35	1.485	52
Sarah Elliott	2006-2007	34	1.471	50
Sarah Elliott	2004-2005	34	1.484	49
Victoria Dunlap	2010-2011	33	1.484	49
Valerie Still	1979-80	29	1.586	46
BY A SOPHOMORE: 53 Valerie Still BY A JUNIOR: 66 Victoria Dunlap BY A SENIOR: 56 Sarah Elliott				. 1981
BLOCKS PER GAME (MIN.				
Player	Season	G	Blks	Avg
Victoria Dunlap	2009-2010	35	66	1.888
Valerie Still	1980-81	31	53	1.709
Sarah Elliott	2007-2008	33	56	1.696
Azia Bishop	2014-2015	33	53	1.606
Valerie Still	1979-80	29	46	1.586
Samarie Walker	2012-2013	36	56	1.555
Pattresa Leaonard	1990-91	29	44	1.517

2004-2005

1999-2000

2006-2007

34 29

49 1.484

43 1 482

50 1.471

Avg

SINGLE-GAME HIGHS

BLO	CKS		
	Player	Opponent (Date)	Blks
1.	DeNesha Stallworth	Texas A&M (2/18/2013)	7
2.	Jody Runge	Memphis State (1/31/82)	
6			
	Lisa Ellis	Middle Tennessee (1/8/89)	6
	Laura Meadows	Nebraska (11/29/99)	6
	Sarah Elliott	NCA&T (12/6/2005)	6
	Azia Bishop	Tennessee State (12/282014)	6
7.	Leslie Nichols	Old Dominion (1/10/86)	5
	Lisa Ellis	Kentucky State (1/16/89)	
5			
	Shantia Owens	Ole Miss (1/10/99)	5
	Shantia Owens	Winthrop (1/3/2000)	5
	Sarah Elliott	West Virginia (3/28/2005)	5
	Sarah Elliott	Louisville (12/20/2007)	
5			
	Sarah Elliott	James Madison (3/26/2008)	5
	Sarah Elliott	Marquette (3/30/2008)	
5			
	Jenn'e Jackson	Furman (12/6/2008)	5
	Victoria Dunlap	Mississippi State (3/6/2010)	5
	Azia Bishop	Central Michigan (11/17/2013)	5
	DeNesha Stallworth	Wright State (3/22/2014)	5

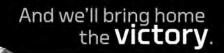
Note: Records kept since 1978-79 season



With a team-high 53 blocks last season, Azia Bishop climbed to No. 4 on UK's all-time blocks list with 152 in her four-year

YEAR-BY-YEAR BLOCKS LEADERS

Year	Player	Class	Pos	G	Blks	Avg.
1978-79	Liz Lukschu	So.	F/C	29	22	0.7
1979-80	Valerie Still	Fr.	F/C	29	46	1.6
1980-81	Valerie Still	So.	F/C	31	53	1.7
1981-82	Valerie Still	Jr.	F/C	32	39	1.2
1982-83	Leslie Nichols	Fr.	F	28	38	1.3
1983-84	Jody Runge	Jr.	С	28	32	1.1
1984-85	Leslie Nichols	Jr.	F	23	28	1.2
1985-86	Leslie Nichols	Sr.	F	30	29	1.0
1986-87	Debbie Miller	Sr.	G	28	22	0.8
	Melanie Warren	Sr.	С	28	22	0.8
1987-88	Bebe Croley	Sr.	F	29	16	0.5
1988-89	Lisa Ellis	Jr.	С	28	29	1.0
1989-90	Lisa Ellis	Sr.	С	31	39	1.2
1990-91	Pattresa Leonard	So.	F/C	29	44	1.5
1991-92	Jennifer Gray	So.	C	30	18	0.6
1992-93	Jennifer Gray	Jr.	С	28	15	0.5
1993-94	Jennifer Gray	Sr.	С	28	19	0.6
	Christe Jordon	Sr.	F	28	19	0.6
1994-95	Karri Koach	Sr.	С	28	30	1.1
1995-96	Kim Denkins	So.	С	27	15	0.5
1996-97	Kim Denkins	Jr.	С	25	13	0.5
1997-98	Laura Meadows	Fr.	G/F	28	35	1.2
1998-99	Shantia Owens	Jr.	С	32	38	1.2
1999-00	Shantia Owens	Sr.	С	29	43	1.5
2000-01	Rita Adams	So.	G	27	19	0.7
2001-02	Rita Adams	Jr.	G	29	17	0.6
2002-03	Rita Adams	Sr.	G	25	29	1.2
2003-04	Keiko Tate	Jr	F	26	20	0.8
2004-05	Sarah Elliott	Fr.	С	34	49	1.4
2005-06	Sarah Elliott	So.	С	31	40	1.3
2006-07	Sarah Elliott	Jr.	С	34	50	1.4
2007-08	Sarah Elliott	Sr.	С	33	56	1.6
2008-09	Victoria Dunlap	So.	F	32	38	1.2
2009-10	Victoria Dunlap	Jr.	F	35	66	1.9
2010-11	Victoria Dunlap	Sr.	F	33	49	1.5
2011-12	Azia Bishop	Fr.	С	32	31	0.8
2012-13	Samarie Walker	Jr.	F	36	56	1.5
2013-14	Azia Bishop	Jr.	С	35	41	1.2
2014-15	Azia Bishop	Sr.	С	33	53	1.6



STEALS

TEAM RECORDS

MOST STEALS
Game: 28 vs. West Virginia (12/12/93) Season: 429 (2012-13) [36 games]

MOST STEALS PER GAME Season: 13.1 (1990-91) [29 games]

INDIVIDUAL RECORDS

MOST STEALS

Game: 11, Leslie Nichols vs. Louisville (2/14/86) Season: 107, Victoria Dunlap (2009-10) [35 games] Career: 320, A'dia Mathies (2010-13) [140 games]

MOST STEALS PER GAME

Season: 3.58, Rita Adams (2001-02) [104 in 29 games]; Leslie Nichols

(1985-86) [104 in 29 games]

Career: 2.71, Stacey Reed (1991-95) [309 in 114 games]

CAREER LEADERS

STE	ALS				
	Player	Seasons	G	Avg	Stls
1.	A'dia Mathies	2010-2013	140	2.285	320
2.	Stacey Reed	1991-95	114	2.710	309
3.	Victoria Dunlap	2008-2011	133	2.310	307
4.	Leslie Nichols	1982-86	111	2.504	278
5.	Patty Jo Hedges	1979-83	120	2.266	272
6.	Rita Adams	1999-2003	110	2.427	267
7.	LaTonya McDole	1998-2002	117	2.076	243
8.	Christina Jansen	1992-96	107	2.140	229
9.	Sandy Harding	1983-87	111	2.018	224
10.	Valerie Still	1979-83	119	1.689	201



Linnae Harper not only led the Cats in rebounding last season (7.1 rpg) but steals as well. She swiped a team-high 69 steals, including a career-high six vs. Florida on Jan. 15, 2015.

2. Leslie Nichols 1982-86 111 278 2.50 3. Rita Adams 1999-2003 110 267 2.4 4. Victoria Dunlap 2008-2011 133 307 2.3 5. A'dia Mathies 2010-2013 140 320 2.2 6. Patty Jo Hedges 1979-83 120 272 2.2 7. Christina Jansen 1992-96 107 229 2.1 8. LaTonya McDole 1998-2002 117 243 2.0		Player	Seasons	G	Stls	Avg
3. Rita Adams 1999-2003 110 267 2.4. 4. Victoria Dunlap 2008-2011 133 307 2.3. 5. A'dia Mathies 2010-2013 140 320 2.2. 6. Patty Jo Hedges 1979-83 120 272 2.2. 7. Christina Jansen 1992-96 107 229 2.1. 8. LaTonya McDole 1998-2002 117 243 2.00	1.	Stacey Reed	1991-95	114	309	2.710
4. Victoria Dunlap 2008-2011 133 307 2.3 5. A'dia Mathies 2010-2013 140 320 2.2 6. Patty Jo Hedges 1979-83 120 272 2.2 7. Christina Jansen 1992-96 107 229 2.1 8. LaTonya McDole 1998-2002 117 243 2.0	2.	Leslie Nichols	1982-86	111	278	2.504
5. A'dia Mathies 2010-2013 140 320 2.21 6. Patty Jo Hedges 1979-83 120 272 2.21 7. Christina Jansen 1992-96 107 229 2.11 8. LaTonya McDole 1998-2002 117 243 2.00	3.	Rita Adams	1999-2003	110	267	2.427
6. Patty Jo Hedges 1979-83 120 272 2.2(7. Christina Jansen 1992-96 107 229 2.14 8. LaTonya McDole 1998-2002 117 243 2.00	4.	Victoria Dunlap	2008-2011	133	307	2.310
7. Christina Jansen 1992-96 107 229 2.14 8. LaTonya McDole 1998-2002 117 243 2.01	5.	A'dia Mathies	2010-2013	140	320	2.285
8. LaTonya McDole 1998-2002 117 243 2.01	6.	Patty Jo Hedges	1979-83	120	272	2.266
- · · · · · · · · · · · · · · · · · · ·	7.	Christina Jansen	1992-96	107	229	2.140
	8.	LaTonya McDole	1998-2002	117	243	2.076
 Sandy Harding 1983-87 111 224 2.03 	9.	Sandy Harding	1983-87	111	224	2.018
	SII	EADERS				

STEALS Player Season Stls 1. Victoria Dunlap 2009-2010 35 3.0 107 1985-86 29 2. Leslie Nichols 3.6 104 2001-2002 Rita Adams 29 3.6 104 33 28 Victoria Dunlap 2010-2011 3.0 100 1993-94 Stacey Reed 3.5 97 2.6 2.9 2.5 36 31 A'dia Mathies 2009-2010 93 Malinka Salhi 1989-90 90 A'dia Mathies 2011-2012 34 87 Patty Jo Hedges 1980-81 10. Stacey Reed 1994-95 75

BY A FRE	SHMAN:
	A'dia Mathies (36 games)
78 BY A JUN	Patty Jo Hedges (31 games)
107 BV A SEN	Victoria Dunlap (35 games) 2009-2010

104 Leslie Nichols (29 games)......1985-86

STEALS PER GAME (MIN. 30 STEALS)						
	Player	Season	G	Stls	Avg	
1.	Leslie Nichols	1985-86	29	104	3.586	
	Rita Adams	2001-2002	29	104	3.586	
3.	Stacey Reed	1993-94	28	97	3.464	
4.	Victoria Dunlap	2009-2010	35	107	3.057	
5.	Malinka Salhi	1989-90	31	90	2.903	
6.	Leslie Nichols	1984-85	27	74	2.740	

1994-95

2011-2012

2009-2010

28

75

87

2.678

2.600 2.583

7. Stacey Reed

8. A'dia Mathies

9. A'dia Mathies

SINGLE-GAME HIGHS

STE	ALS		
	Player	Opponent (Date)	Steals
1.	Leslie Nichols	Louisville (2/14/86)	11
2.	Rita Adams	VCU (12/16/2001)	9
	A'dia Mathies	Nebraska Omaha (11/22/2011)	9
4.	13 players		8
	Last, Victoria Dun	lap vs. Louisville (12/20/2009) and	
	A'dia Mathies vs.	Mississippi Valley State (1/1/2010)	
15.	10 players		7
	Last, Janee Thomp	oson vs. Tennessee State (12/28/2014)	

Note: Records kept since 1978-79 season

YEAR-	BY-YEAR STEAL	S LEADE	R S			
Year	Player	Class	Pos	G	Steals	Avg.
1978-79	Janet Timperman	Sr.	G/F	29	52	1.8
1979-80	Patty Jo Hedges	Fr.	G	29	60	2.1
1980-81	Patty Jo Hedges	So.	G	31	78	2.5
1981-82	Patty Jo Hedges	Jr.	G	32	61	1.9
1982-83	Patty Jo Hedges	Sr.	G	28	73	2.6
1983-84	Leslie Nichols	So.	F	27	64	2.4
1984-85	Leslie Nichols	Jr.	F	27	74	2.7
1985-86	Leslie Nichols	Sr.	F	29	104	3.6
1986-87	Bebe Croley	Jr.	G	28	73	2.6
1987-88	Jodie Whitaker	Jr.	G	29	44	1.5
1988-89	Malinka Salhi	Jr.	G	28	48	1.7
1989-90	Malinka Salhi	Sr.	G	31	90	2.9
1990-91	Stacy McIntyre	Jr.	F	29	68	2.3
1991-92	Stacey Reed	Fr.	G	30	69	2.3
1992-93	Stacey Reed	So.	G	28	68	2.4
1993-94	Stacey Reed	Jr.	G	28	97	3.5
1994-95	Stacey Reed	Sr.	G	28	75	2.7
1995-96	Christina Jansen	Sr.	G	27	63	2.3
1996-97	Nikki Hay	Jr.	G	27	50	1.9
1997-98	Tiffany Wait	Jr.	G/F	28	48	1.7
1998-99	Erica Jackson	Jr.	G	31	64	2.1
1999-2000	Erica Jackson	Sr.	G	29	68	2.3
2000-01	LaTonya McDole	Jr.	F	27	77	2.9
2001-02	Rita Adams	Jr.	G	29	104	3.6
2002-03	Rita Adams	Sr.	G	27	68	2.5
2003-04	Sara Potts	Jr.	G	28	38	1.4
	Shambrica Jones	Sr.	F	28	38	1.4
2004-05	Sara Potts	Sr.	G/F	34	40	1.2
2005-06	Nastassia Alcius	Jr.	G	31	43	1.4
2006-07	Carly Ormerod	Jr.	G	34	41	1.2
2007-08	Victoria Dunlap	Fr.	F	33	43	1.3
2008-09	Victoria Dunlap	So.	F	32	57	1.8
2009-10	Victoria Dunlap	Jr.	F	35	107	3.1
2010-11	Victoria Dunlap	Sr.	F	33	100	3.0
2011-12	A'dia Mathies	Jr.	G	34	87	2.6
2012-13	Samarie Walker	Jr.	F	36	72	2.0
2013-14	DeNesha Stallworth	Sr.	F	30	44	1.5
2014-15	Linnae Harper	So.	G	34	69	2.0



STREAKS

WIN	I ST	REAL	(

ov	DVERALL					
	No.	Began	Ended			
1.	17	Nov. 17, 2012 vs. High Point (H) 80-46	Jan. 24, 2013 vs. South Carolina (A) 50-55			
2.	11	Nov. 8, 2013 at Marist (A) 75-61	Dec. 22, 2013 vs. Duke (H) 61-69			
	11	Nov. 13, 2009 vs. Boston (H) 92-58	Dec. 28, 2009 vs. MTSU (A) 51-57			
	11	Jan. 6, 1983 vs. Middle Tennessee (H) 73-68	Feb. 9, 1983 vs. Tennessee (H) 85-95			
5.	10	Jan. 1, 2012 vs. Florida (A) 59-56	Feb. 5, 2012 vs. LSU (A) 51-61			
	10	Nov. 11, 2011 vs. Morehead State (A) 96-60	Dec. 18, 2011 vs. Notre Dame (A) 83-92			
	10	Jan. 5, 1980 vs. South Carolina State (A) 87-72	Feb. 2, 1980 vs. Tennessee (H) 83-91			
8.	9	Nov. 30, 1989 vs. Miami (OH) (A) 61-56	Jan. 7, 1990 vs. Vanderbilt (A) 70-79			
	9	Dec. 1, 1980 vs. Charleston (H) 94-57	Jan. 11, 1981 vs. Rutgers (A) 67-69			
10.	8	Jan. 17, 2010 vs. Alabama (H) 88-63	Feb. 14, 2010 vs. Vanderbilt (A) 55-68			
	8	Dec. 8, 2006 vs. Alabama State (H) 75-46	Jan. 6, 2007 vs. Ohio State (A) 51-53			
	8	Nov. 18, 2005 vs. IUPUI (H) 81-52	Dec. 18, 2005 vs. #3 LSU (H) 36-66			
	8	Dec. 5, 1990 vs. Miami (OH) (H) 72-68	Jan. 6, 1991 vs. LSU (A) 74-78			
	8	Nov. 11, 1982 vs. East Carolina (H) 78-67	Jan. 3, 1983 vs. Memphis State (A) 71-75			
	8	Feb. 10, 1980 vs. Auburn (N) 88-59	March 6, 1980 vs. N.C. State (A) 63-71			
16.	7	Dec. 3, 1987 vs. Ohio State (H) 68-51	Jan. 4, 1998 vs. Florida (A) 58-100			
	7	Dec. 20, 1992 vs. Chicago State (N) 95-33	Jan. 16, 1993 vs. Auburn (H) 49-52			
	7	March 22, 1990 vs. Maine (N) 76-66	Dec. 2, 1990 vs. Indiana (A) 64-80			
	7	Feb. 20, 1982 vs. Florida (A) 89-87	March 20, 1982 vs. La. Tech (A) 60-82			
	7	Dec. 21, 1981 vs. UCLA (H) 83-72	Jan. 20, 1982 vs. Old Dominion (A) 68-91			
	7	Jan. 13, 1981 vs. Western Kentucky (A) 77-70	Jan. 31, 1981 vs. Auburn (N) 66-70			
	7	Jan. 13, 2011 vs. South Carolina (H) 66-48	Feb. 7, 2011 vs. Tennessee (H) 67-73			

SINGLE SEASON

No.	Beg	an	Ended
1.	17	Nov. 17, 2012 vs. High Point (H) 80-46	Jan. 24, 2013 vs. South Carolina (A) 50-55
2.	11	Nov. 8, 2013 at Marist (A) 75-61	Dec. 22, 2013 vs. Duke (H) 61-69
	11	Nov. 13, 2009 vs. Boston (H) 92-58	Dec. 28, 2009 vs. MTSU (A) 51-57
	11	Jan. 6, 1983 vs. Middle Tennessee (H) 73-68	Feb. 9, 1983 vs, Tennessee (H) 85-95
4.	10	Jan. 1, 2012 vs. Florida (A) 59-56	Feb. 5, 2012 vs. LSU (A) 51-61
	10	Nov. 11, 2011 vs. Morehead State (A) 96-60	Dec. 18, 2011 vs. Notre Dame (A) 83-92
	10	Jan. 5, 1980 vs. South Carolina State (A) 87-72	Feb. 2, 1980 vs. Tennessee (H) 83-91
7.	9	Nov. 30, 1989 vs. Miami (OH) (A) 61-56	Jan. 7, 1990 vs. Vanderbilt (A) 70-79
	9	Dec. 1, 1980 vs. Charleston (H) 94-57	Jan. 11, 1981 vs. Rutgers (A) 67-69
9.	8	Jan. 17, 2010 vs. Alabama (H) 88-63	Feb. 14, 2010 vs. Vanderbilt (A) 55-68
	8	Dec. 8, 2006 vs. Alabama State (H) 75-46	Jan. 6, 2007 vs. Ohio State (A) 51-53
	8	Nov. 18, 2005 vs. IUPUI (H) 81-52	Dec. 18, 2005 vs. #3 LSU (H) 36-66
	8	Dec. 5, 1990 vs. Miami (OH) (H) 72-68	Jan. 6, 1991 vs. LSU (A) 74-78
	8	Nov. 11, 1982 vs. East Carolina (H) 78-67	Jan. 3, 1983 vs. Memphis State (A) 71-75
	8	Feb. 10, 1980 vs. Auburn (N) 88-59	March 6, 1980 vs. N.C. State (A) 63-71

HOME COURT

	•••	oon:	
No.	Beg	an	Ended
1.	34	Feb. 13, 2011 vs. LSU 49-47	Feb. 3, 2013 vs. Georgia 71-75
2.	30	Feb. 12, 1980 vs. Northern Kentucky 62-61	Jan. 31, 1982 vs. Memphis State 69-70
3.	25	March 19, 2009 vs. Chattanooga 81-76	Jan. 9, 2011 vs. Georgia 59-61
4.	19	Feb. 23, 1982 vs. Louisville 84-80	Feb. 9, 1983 vs. Tennessee 85-95
5.	14	Jan. 31, 1990 vs. Eastern Kentucky 80-59	Jan. 27, 1991 vs. Alabama 65-72
6.	13	Jan. 30, 1984 vs. New Orleans 85-68	Jan. 13, 1985 vs. Old Dominion 63-64
	13	March 2, 2014 vs. Vanderbilt 65-63	Jan. 29, 2015 vs. Tennessee 72-73
8.	11	Feb. 7, 1987 vs. Alabama 89-80	Jan. 7, 1988 vs. Mississippi State 61-68
	11	Feb. 10, 1979 vs. Detroit 80-61	Feb. 2, 1980 vs. Tennessee 83-91
10.	10	Nov. 19, 2004 vs. Butler 82-44	Jan. 27, 2005 vs. Vanderbilt 67-73

BI	BIGGEST WINS				
Mai	gin	Opponent (Site)	Score	Date	
1.	+77	Kentucky State (H)	121-44	Nov. 24, 1989	
2.	+75	Jacksonville State (H)	100-25	Nov. 15, 2011	
3.	+74	Morris Brown (H)	106-32	Dec. 23, 2002	
4.	+72	Arkansas-Pine Bluff (H)	107-35	Dec. 21, 2010	
5.	+67	Lipscomb (H)	116-49	Nov. 21, 2013	
	+67	Alcorn State (H)	90-23	Dec. 28, 2012	
7.	+66	USC Upstate (H)	100-34	Nov. 25, 2012	
8.	+65	Georgia Southern (H)	103-38	Nov. 13, 2013	
9.	+63	Grambling State (H)	109-46	Dec. 29, 2013	
	+63	National College (H)	109-46	Feb. 22, 1984	
11.	+62	Chicago State (N)	95-33	Dec. 20, 1992	
12.	+60	Tennessee State (H)	105-45	Dec. 22, 2005	
13.	+59	Southern Utah (H)	98-39	Jan. 17, 1990	
14.	+58	Arkansas-Pine Bluff (H)	101-43	Dec. 12, 2011	
15.	+56	Charleston Southern (H)	89-33	Dec. 10, 2004	
	+56	Western Kentucky (H)	99-43	Jan. 14, 1980	
17.	+55	Nicholls State (H)	106-51	Dec. 21, 2004	
	+55	Winthrop (H)	94-39	Jan. 3, 2000	

	+55	Miami (Fla.) (H)	108-53	Feb. 8, 1986
20.	+54	Miami (Ohio) (H)	107-53	Dec. 1, 2009
21.	+53	Mississippi State (H)	100-47	Jan. 17, 2013
22.	+52	Florida A&M (H)	91-39	Dec. 13, 2009
23.	+51	Bellarmine (N/A)	83-32	Jan. 10, 1975
24.	+50	Indiana (H)	102-52	Dec. 15, 1979

BIGGEST SEC WINS

DIX	DIGGEST SEC WINS				
Margin		Opponent (Site)	Score	Date	
1.	+53	Mississippi State (H)	100-47	Jan. 17, 2013	
2.	+48	Mississippi State (H)	88-40	Jan. 8, 2012	
3.	+44	Auburn (H)	97-53	Jan. 20, 2013	
4.	+36	Mississippi State (A)	76-40	Feb. 26, 2012	
5.	+31	Auburn (H)	69-38	Feb. 3, 2011	
6.	+30	Ole Miss (H)	108-78	Feb. 13, 2014	
7.	+29	Arkansas (A)	79-50	Feb. 12, 2006	
	+29	Auburn (N)	88-59	Feb. 10, 1980	
9.	+28	South Carolina (H)	93-65	Feb. 21, 1999	
10.	+27	Alabama (A)	104-77	Jan. 18, 1983	
	+27	Arkansas (H)	87-60	Feb. 18, 2007	
12.	+26	Florida (H)	77-51	Feb. 18, 2010	
13.	+25	Ole Miss (A)	90-65	Feb. 28, 2013	
	+25	Alabama (H)	88-63	Jan. 17, 2010	
	+25	Florida (A)	76-61	Feb. 3, 1984	

RIGGEST LOSSES

וט	biddest cosses				
Ma	rgin	Opponent (Site)	Score	Date	
1.	-79	Australian National	40-119	Feb. 1, 1974	
2.	-72	Tennessee (H)	38-110	Jan. 21, 2001	
3.	-54	Tennessee (A)	53-107	Nov. 13, 1976	
4.	-49	Delta State (A)	40-89	Dec. 19, 1976	
5.	-46	Georgia (A)	67-113	Feb. 23, 1986	
6.	-44	Tennessee (A)	39-83	Jan. 27, 2001	
	-44	Tennessee (A)	57-101	Jan. 21, 1989	
	-44	Tennessee (N)	66-100	March 5, 1988	
9.	-42	Florida (A)	58-100	Jan. 4, 1998	
	-42	Auburn (A)	46-88	Feb. 10, 1996	

BIGGEST COMEBACKS

- Miami (Ohio), 53-34, 16:27 in second half, (won, 77-71) 11/21/00 -19
- Miami (Ohio), 14:35 in second half, (won, 108-102, OT) 12/21/02 -18 Middle Tenn., 31-13, 3:54 in first half (also down 46-29, 14:29 in second half)
- (won, 68-66) 1/8/89
- -17 Oregon State, 38-21, 2:29 in first half (won 73-70) 11/25/04
 - WKU, 30-47, 17:09 in second half, (won 76-63) 12/22/03 -17 Villanova, 19-2, 11:52 in first half (won 63-54) 12/29/96
- 7. -16 Louisville, 32-16, 6:44 in first half (won 77-68) 12/7/14
- -16 South Carolina, 30-46 in second half, (won, 78-74) 2/14/13 Vanderbilt, 53-37, 11:19 in second half (won, 74-68) 1/6/89
- Ole Miss, 24-8, 6:51 in first half (won, 69-61) 2/8/07 -16
- 11. -15
- Mississippi State, 54-39, 15:18 in second half (won, 76-67) 3/6/15
- Baylor, 40-26, 18:31 in the second half (won, 74-64) 11/17/14 12. -14
 - -14 Louisville, 21-7, 11:16 in first half (won 69-64) 12/1/13
 - -14 Louisville, 35-21, 15:08 in second half (won, 48-47) 2/2/12
 - -14 Florida, 20-6, 12:46 in first half (won, 71-67) 3/2/12
 - Mississippi St., 40-26, 18:52 in second half, (won, 76-65) 3/6/10 -14
 - Xavier, 40-26, 18:49 in second half (won, 67-62) 3/24/05 -14
 - Toledo, 32-18, 5:43 in second half (won, 85-76) 3/24/90 -14
 - -14 Auburn, 22-8, 8:36 in first half (won 91-90 2OT) 2/2/86

Larg	Largest Comebacks in the Matthew Mitchell Era				
1.	-16	Louisville, 32-16, 6:44 in first half (won 77-68) 12/7/14			
	-16	South Carolina, 30-46 in second half, (won, 78-74) 2/14/13			
3.	-15	Mississippi State, 54-39, 15:18 in second half (won, 76-67) 3/6/15			
4.	-14	Baylor, 40-26, 18:31 in the second half (won, 74-64) 11/17/14			
	-14	Louisville, 21-7, 11:16 in first half (won 69-64) 12/1/13			
	-14	Louisville, 35-21, 15:08 in second half, (won, 48-47) 12/2/12			
	-14	Florida, 20-6, 12:46 in first half, (won, 71-67) 3/2/12			
	-14	Mississippi St., 40-26, 18:52 in second half, (won, 76-65) 3/6/10			
9.	-13	Auburn, 25-12, 9:52 in first half, (won, 73-71) 1/19/14			
10.	-12	Cincinnati, 18-6, 13:18 in first half, (won, 58-55) 11/17/08			
11	_11	Middle Tenn 52-41 15:41 in second half (won 81-72) 12/29/10			

- Middle Tenn., 52-41, 15:41 in second half, (won 81-72) 12/29/10
- -11 Ole Miss, 36-25, 00:27 in first half, (won 74-68) 1/27/11
- Middle Tenn., 23-12, 9:54 in first half (won, 68-66 OT) 3/21/08 -11
- -11 Arkansas, 30-19 in first half (won, 80-74 OT) 2/7/13
- DePaul, 21-10 in first half (won, 96-85) 12/12/13





MISCELLANEOUS RECORDS

100-PT. GAMES

- The Cats are a perfect 47-0 when scoring 100+ Points.
- The last time the Cats hit the century mark was in the season opener vs. Appalachian State when they won 111-74.
- UK has scored 100+ Points five times against schools from the SEC, defeating Alabama 104-77 on Jan. 18, 1983, Vanderbilt 106-85 on Jan. 23, 1983, Mississippi State 106-82 on Jan. 30, 1981 and also on Jan. 27, 2013, 100-47 and Ole Miss 108-78 on Feb. 13, 2014.

Cita Onnanant

Date	Site	Opponent	Score
1/17/76	Н	Morehead	104-63
11/17/77	Α	Memphis State	101-94
12/13/77	Н	Murray State	102-64
12/15/79	Н	Indiana	102-52
12/17/79	Н	Eastern Kentucky	100-77
1/30/81	Ν	Mississippi State	106-82
3/2/81	Н	Marshall	100-60
12/19/82	Н	Charleston	106-81
1/10/83	Н	Tennessee Tech	102-67
1/18/83	Α	Alabama	104-77
1/23/83	Α	Vanderbilt	106-85
12/28/83	Α	Detroit Mercy	107-102 (2OT)
2/22/84	Н	National College	109-46
11/22/85	Α	Marshall	102-73
11/29/85	Н	Cleveland State	101-63
1/31/86	Н	Charleston	111-64
2/8/86	Н	Miami (Fla.)	108-53
12/20/87	Н	Morehead State	101-83
11/24/89	Н	Kentucky State	121-44
11/25/89	Н	Missouri	102-84
12/17/89	Α	Central Florida	102-58
2/20/90	Н	Morehead State	106-71
11/23/90	Н	Kent State	114-83
11/24/90	Н	Duquesne	101-56
11/28/90	Н	Ohio State	107-73
12/7/90	Н	Bradley	103-75
12/30/00	Н	Florida Atlantic	112-71
11/23/01	Ν	Sam Houston State	100-55
12/21/02	Н	Miami (Ohio)	108-102 (OT)
12/23/02	Н	Morris Brown	106-32
12/21/04	Н	Nicholls State	106-51
12/22/05	Н	Tennessee St.	105-45
12/1/09	Н	Miami (Ohio)	107-53
12/20/09	Н	Louisville	101-67
12/21/10	Н	Arkansas-Pine Bluff	
11/15/11	Н	Jacksonville State	100-25
12/11/11	Н	Arkansas-Pine Bluff	
11/25/12	Н	USC Upstate	100-34
1/17/13	Н	Mississippi State	100-47
11/13/13	Н	Georgia Southern	103-38
11/21/13	Н	Lipscomb	116-49
11/27/13	Н	Bradley	117-77
12/6/13	N	Baylor	133-130 (4OT)
12/29/13	Н	Grambling State	109-46
2/13/14	Н	Ole Miss	108-78
3/22/14	Н	Wright State	106-60
11/14/14	Н	Appalachian State	111-74

UK IN OVERTIME

- The Cats are 27-24 all-time in overtime games.
- Matthew Mitchell holds a 10-3 career record in extra minutes, 8-2 at UK.
- The Cats are 10-14 in OT vs. teams currently in the SEC.

Single Overtime Games: 20-19					
	Site	Opponent	Score	Result	
12/19/77	Α	Louisville	94-88	W	
1/19/78	Н	Alabama	62-66	L	
11/18/78	N	Miss. Univ.	76-81	L	
2/21/79	Α	WKU	62-58	W	
2/2/80	Н	Tennessee	83-91	L	
1/11/81	Α	Rutgers	67-69	L	
1/24/81	Н	South Carolina	70-65	W	
3/10/81	Н	N.C. State	75-74	W	
1/30/83	Н	Georgia	66-59	W	
1/23/85	Α	Tennessee	76-72	W	
1/2/86	Α	Tenn. Tech	65-69	L	
1/11/89	Α	EKU	83-77	W	
1/11/90	Н	LSU	79-80	L	
1/24/92	Н	Arkansas	75-74	W	
12/10/93	Α	WKU	77-82	L	
12/31/93	N	North Carolina	75-80	L	
2/18/94	Н	Tennessee	89-95	L	
1/11/95	Α	Louisville	76-77	L	
12/8/97	Α	WKU	66-64	W	
1/14/98	Н	LSU (Cincinnati)	74-71	W	
11/19/98	Α	Ohio State	92-84	W	
1/31/99	Α	Arkansas	69-74	L	
1/13/00	Α	Vanderbilt	55-60	L	
12/21/02	Н	Miami (Ohio)	108-102	W	
2/6/03	Α	Auburn	56-63	L	
12/3/03	Н	Louisville (Rupp)	84-80	W	
12/13/03	Α	Temple	82-86	L	
1/9/05	Α	Alabama	63-69	L	
1/2/06	Н	Bowling Green	66-62	W	
1/14/07	Н	Ole Miss	65-67	L	
2/15/07	Н	Georgia	72-82	L	
11/30/07	Н	Western Ky.	74-78	L	
3/21/08	Н	Middle Tenn.	68-66	W	
3/19/09	Н	Chattanooga	81-76	W	
1/7/10	Α	Georgia	60-61	L	
3/19/11	N	Hampton (NCAA)		W	
2/7/13	Α	Arkansas	80-74	W	
2/27/14	Α	Mississippi State	81-74	W	
11/28/14	N	Oklahoma	92-88	W	
Double Overtime Games: 6-4					

12/18/75	Α	Gulf Coast	79-77 (2OT) W
1/28/78	Н	Tennessee	90-92 (2OT) L
3/16/78	Ν	Kansas	92-87 (2OT) W
12/28/83	Α	Detroit Mercy	107-102 (2OT)W
2/2/86	Α	Auburn	91-90 (2OT) W
2/23/03	Α	Alabama	73-71 (2OT) W
2/1/04	Α	Ole Miss	88-90 (2OT) L
3/28/05	Н	West Virginia	75-80 (2OT) L
1/25/07	Н	Mississippi St.	75-83 (2OT) L
2/12/15	Н	Mississippi St.	92-90 (2OT) W

Triple Overtime Games: 0-1

11/28/89 A Ohio State 86-89 (3OT) L

Four Overtime Games: 1-0

133-130 (4OT) W 12/6/13 N Baylor

RECORD BY STATE

Date	Record	Pct.
Alabama	25-20	.555
Alaska	0-0	.000
Arizona	0-0	.000
Arkansas	8-12	.400
California	8-12 11-9	.550
Colorado	0-0	
	1-5	.000
Connecticut Delaware	1-5 2-0	.200 1.000
District of Columbia	0-2	.000
Florida	13-14	.481
	13-14 17-30	.362
Georgia	5-5	
Hawaii Idaho	5-5 0-0	.500
		.000
Illinois	8-6	.571
Indiana	7-10	.412
lowa	3-2	.600
Kansas	6-3	.667
Kentucky	419-180	.699
Louisiana	7-21	.250
Maine	0-0	.000
Maryland	1-1	.500
Massachusetts	1-0	1.000
Michigan	10-4	.714
Minnesota	0-0	.000
Mississippi	30-23	.566
Missouri	4-2	.667
Montana	0-0	.000
Nebraska	2-2	.500
Nevada	2-0	1.000
New Hampshire	4-0	1.000
New Jersey	1-1	.500
New Mexico	2-1	.667
New York	7-2	.778
North Carolina	6-12	.333
North Dakota	0-0	.000
Ohio	28-22	.560
Oklahoma	1-0	1.000
Oregon	0-1	.000
Pennsylvania	2-1	.667
Rhode Island	1-1	.500
South Carolina	15-16	.483
South Dakota	0-1	.000
Tennessee	48-69	.410
Texas	13-4	.765
Utah	0-0	.000
Vermont	0-0	.000
Virginia	5-6	.455
Virgin Islands	1-2	.333
Washington	2-1	.667
West Virginia	6-2	.750
Wisconsin	2-3	.400
Wyoming	0-0	.000
Total	736-496	.597

RECORD BY MONTH

Month	Won	Lost	Home	Away	Neutral
Novembe	r 115	38	75-10	24-16	16-12
December	r 190	90	106-24	58-50	25-16
January	194	161	123-62	64-95	6-5
February	169	146	108-57	56-84	5-5
March	68	60	22-8	3-7	43-45
April	0	1	0-0	0-0	0-1
Total: 736	-496				





MISCELLANEOUS RECORDS

TOP INDIVIDUAL SCOPING
TOP INDIVIDUAL SCORING PERFORMANCES
43 POINTS Jennifer O'Neill vs. Baylor
42 POINTS Valerie Still vs. Charleston
41 POINTS Valerie Still vs. Florida
40 POINTS Bebe Croley vs. Morehead State12/20/87
39 POINTS Valerie Still vs. Indiana12/6/80
38 POINTS Valerie Still vs. Indiana
37 POINTS Valerie Still vs. Indiana State1/17/81
Pam Browning vs. C. Missouri
34 POINTSPam Browning vs. Morehead.1976-77Valerie Still vs. LSU.2/27/82Leslie Nichols at Seton Hall.12/5/81Leslie Nichols vs. New Orleans.1/30/84A'dia Mathies vs. Tennessee.1/12/12A'dia Mathies vs. Dayton.3/26/13
33 POINTS Valerie Still vs. Mississippi State 1/30/81 Valerie Still vs. Indiana State 1/7/82 Valerie Still vs. Tennessee 2/28/82 Valerie Still vs. Louisville 1/20/83 Karen Mosley vs. Auburn 2/2/86 Victoria Dunlap vs. Butler 11/15/09
POINTS Pam Browning vs. Tennessee Tech 1976-77 Valerie Still at Maryland 3/21/81 Valerie Still vs. Cincinnati 1/15/82 Valerie Still vs. Vanderbilt 1/23/83 Karen Mosley vs. Valdosta 1/27/83 Leslie Nichols vs. Morehead 1/24/84 Leslie Nichols vs. Miami (Fla.) 2/8/86 Lisa Collins vs. Vanderbilt
31 POINTS Pam Browning vs. Western Ky

RECORDS
Kim Denkins vs. N.C. State
Valerie Still vs. Rutgers 1/11/81 Valerie Still vs. Eastern Ky 1/27/81 Liz Lukschu vs. South Carolina 3/14/81 Valerie Still vs. UT-Chattanooga 11/30/81 Valerie Still vs. UCLA 12/21/81 Valerie Still vs. Miami 12/5/82 Lea Wise vs. Illinois 3/14/82 Leslie Nichols at Ohio State 12/2/83 Leslie Nichols vs. Georgia 1/29/85 Bebe Croley vs. Florida 2/14/87 Erica Jackson vs. South Carolina 2/21/99 Sara Potts at Ole Miss 2/1/04 Sam Mahoney vs. James Madison 3/26/08 Victoria Dunlap vs. Tennessee Tech 12/7/10
TOP INDIVIDUAL REBOUNDING PERFORMANCES
27 REBOUNDS Valerie Still vs. National College 2/9/82
26 REBOUNDS Valerie Still vs. Rutgers1/12/80
23 REBOUNDS Pam Browning vs. UT-Martin1/22/77 Victoria Dunlap at Louisville12/5/10
21 REBOUNDS Valerie Still vs. UT-Chattanooga11/30/81
20 REBOUNDS Valerie Still vs. Charleston
19 REBOUNDS Liz Lukschu vs. MUW
18 REBOUNDS Valerie Still vs. Michigan
Valerie Still vs. Vanderbilt

Valerie Still vs. Indiana State 1/7/82

Valerie Still vs. Cincinnati..........1/15/82

Valerie Still vs. Memphis State 1/31/82

Lisa Ellis v Shantia O Shantia O	Ill vs. Arkansas 1/6/83 s. Ohio State
Valerie Sti Valerie Sti Valerie Sti Leslie Nich Vanessa F Laura Med Jennifer H Jennifer H Jennifer H Lydia Wat Victoria D Victoria D	III vs. Indiana
DOUBLE-DO REBOUNDS FROM 1980	
THE 20-20 CLI Valerie Still	JB 30/21 UTC11/30/81 42/20 Charleston 12/19/82
THE 20-15 CLU Valerie Still	37/19 Indiana State 1/17/81 30/19 EKU 1/27/81 32/17 Maryland 3/21/81 34/19 Seton Hall 12/5/81 31/16 Indiana 12/8/81 23/15 Florida 12/31/81 33/17 Indiana State 1/7/82 32/17 Cincinnati 1/15/82 27/16 So. Illinois 1/16/82 27/18 Michigan 1/23/82 28/18 Vanderbilt 1/26/82 24/16 Georgia St 2/4/82 23/15 So. Carolina 2/13/82 42/20 Charleston 12/19/82 29/18 Tenn. Tech 1/10/83 22/17 Arkansas 1/15/83 38/19 Rutgers 2/16/83 28/16 Auburn 3/3/83
Leslie Nichols Bebe Croley Kim Denkins J. Humphrey J. Humphrey Victoria Dunlap	26/15 Dayton 1/20/84 25/15 E. Carolina 11/28/87 40/15 Morehead St. 12/20/87 23/17 Marshall 2/8/96 22/16 Miss. State 1/25/07 21/19 Arkansas 3/1/07 20/15 Miami (Ohio) 1/3/09 21/15 LSU 2/22/09 33/18 Butler 11/15/09 21/16 Miami Ohio 12/1/09 20/16 MTSU 12/28/09
DOUBLE-DOU (POINTS – AS 1980-81 TO PI	SISTS)
P.J. Hedges (6) 10/13 19/11	

16/14 Memphis State . . . 1/3/83

15/10 South Florida 1/14/83

12/10Old Dominion ..12/29/84

14/10 Tennessee 1/23/85

18/15 Dayton 1/14/86

Sandy Harding (6)





MISCELLANEOUS RECORDS

	24/10 Drake 3/12/86 16/10 Old Dominion 1/23/87
Jodi	e Whitaker (4) 16/12 Miami 2/8/86
	16/14 East Carolina11/28/87
	16/11EKU12/1/87
	17/10 Virginia Tech 2/29/88
Lesl	ie Nichols (2)
	21/11 Valdosta State 11/27/83
	16/12Detroit2/26/86
Lea	Wise (2)
	14/10 Michigan 1/23/82
	11/12 Tennessee 2/28/82
Mal	inka Salhi (1)
	15/11 Ohio State 11/28/89
Stac	ey Reed (1)
	17/12Detroit12/1/93
Carl	y Ormerod (1)
	13/11
Jane	ee Thompson (1)
	12/10
	JBLE-DOUBLES (POINTS – STEALS) 0-81 TO PRESENT
Lesli	e Nichols (1) 18/11Louisville2/14/86
(PO	DOUBLE-DOUBLES INTS-REBOUNDS/ASSISTS/STEALS) 0-81 TO PRESENT
(PO 198	INTS-REBOUNDS/ASSISTS/STEALS) 0-81 TO PRESENT
(PO 198 1.	INTS-REBOUNDS/ASSISTS/STEALS) 0-81 TO PRESENT Valerie Still
(PO 198 1. 2.	INTS-REBOUNDS/ASSISTS/STEALS) 0-81 TO PRESENT Valerie Still
(PO 198 1. 2. 3.	INTS-REBOUNDS/ASSISTS/STEALS) 0-81 TO PRESENT Valerie Still
(PO 198 1. 2. 3. 4.	INTS-REBOUNDS/ASSISTS/STEALS) 0-81 TO PRESENT Valerie Still
(PO 198 1. 2. 3.	Valerie Still
(PO 198 1. 2. 3. 4. 5.	INTS-REBOUNDS/ASSISTS/STEALS) 0-81 TO PRESENT Valerie Still
(PO 198 1. 2. 3. 4.	Valerie Still
(PO 198 1. 2. 3. 4. 5.	INTS-REBOUNDS/ASSISTS/STEALS) 0-81 TO PRESENT Valerie Still
(PO 198) 1. 2. 3. 4. 5.	Valerie Still
(PO 198 1. 2. 3. 4. 5. 7.	INTS-REBOUNDS/ASSISTS/STEALS) 0-81 TO PRESENT Valerie Still
(PO 198 1. 2. 3. 4. 5. 7.	INTS-REBOUNDS/ASSISTS/STEALS) 0-81 TO PRESENT Valerie Still
(PO 198 1. 2. 3. 4. 5. 7. 9.	INTS-REBOUNDS/ASSISTS/STEALS) 0-81 TO PRESENT Valerie Still
(PO 198 1. 2. 3. 4. 5. 7. 9. 10.	INTS-REBOUNDS/ASSISTS/STEALS) 0-81 TO PRESENT Valerie Still
(PO 198 1. 2. 3. 4. 5. 7. 9. 10.	INTS-REBOUNDS/ASSISTS/STEALS) 0-81 TO PRESENT Valerie Still
(PO 198 1. 2. 3. 4. 5. 7. 9. 10.	INTS-REBOUNDS/ASSISTS/STEALS) 0-81 TO PRESENT 66 Leslie Nichols 35 Victoria Dunlap 31 Jocelyn Mills 22 Kim Denkins 20 Samarie Walker 20 Jennifer Humphrey 16 Eleia Roddy 16 DeNesha Stallworth 15 Selia Helm 14 Karen Mosley 14 Belitta Croley 13 Vanessa Foster-Sutton 12 Sarah Elliott 11 Stacy Reed 11 LaTonya McDole 10
(PO 198 1. 2. 3. 4. 5. 7. 9. 10. 12. 13. 14. 16. 17.	INTS-REBOUNDS/ASSISTS/STEALS) 0-81 TO PRESENT Valerie Still
(PO 198 1. 2. 3. 4. 5. 7. 9. 10. 12. 13. 14. 16. 17. 18.	INTS-REBOUNDS/ASSISTS/STEALS) 0-81 TO PRESENT Valerie Still
(PO 198 1. 2. 3. 4. 5. 7. 9. 10. 12. 13. 14. 16. 17.	INTS-REBOUNDS/ASSISTS/STEALS) 0-81 TO PRESENT Valerie Still
(PO 198 1. 2. 3. 4. 5. 7. 9. 10. 12. 13. 14. 16. 17. 18.	INTS-REBOUNDS/ASSISTS/STEALS) 0-81 TO PRESENT Valerie Still
(PO 198 1. 2. 3. 4. 5. 7. 9. 10. 12. 13. 14. 16. 17. 18. 19.	INTS-REBOUNDS/ASSISTS/STEALS) 0-81 TO PRESENT Valerie Still
(PO 198 1. 2. 3. 4. 5. 7. 9. 10. 12. 13. 14. 16. 17. 18. 19.	INTS-REBOUNDS/ASSISTS/STEALS) 0-81 TO PRESENT Valerie Still
(PO 198 1. 2. 3. 4. 5. 7. 9. 10. 12. 13. 14. 16. 17. 18. 19.	INTS-REBOUNDS/ASSISTS/STEALS) 0-81 TO PRESENT Valerie Still 66 Leslie Nichols 35 Victoria Dunlap 31 Jocelyn Mills 22 Kim Denkins 20 Samarie Walker 20 Jennifer Humphrey 16 Eleia Roddy 16 DeNesha Stallworth 15 Selia Helm 14 Karen Mosley 14 Belitta Croley 13 Vanessa Foster-Sutton 12 Sarah Elliott 11 Staronya McDole 10 Laura Meadows 9 Shantia Owens 8 Amani Franklin 7 Linae Harper 7 Lisa Ellis 6 Sandy Harding 6 Patty Jo Hedges 6 Pam Shrum 6
(PO 198 1. 2. 3. 4. 5. 7. 9. 10. 12. 13. 14. 16. 17. 18. 19.	INTS-REBOUNDS/ASSISTS/STEALS) 0-81 TO PRESENT Valerie Still 66 Leslie Nichols 35 Victoria Dunlap 31 Jocelyn Mills 22 Kim Denkins 20 Samarie Walker 20 Jennifer Humphrey 16 Eleia Roddy 16 DeNesha Stallworth 15 Selia Helm 14 Karen Mosley 14 Belitta Croley 13 Vanessa Foster-Sutton 12 Sarah Elliott 11 Stacy Reed 11 LaTonya McDole 10 Laura Meadows 9 Shantia Owens 8 Amani Franklin 7 Linae Harper 7 Lisa Ellis 6 Sandy Harding 6 Patty Jo Hedges 6 Pam Shrum 6 Debbie Miller 5
(PO 198 1. 2. 3. 4. 5. 7. 9. 10. 12. 13. 14. 16. 17. 18. 19. 21.	INTS-REBOUNDS/ASSISTS/STEALS) 0-81 TO PRESENT Valerie Still 66 Leslie Nichols 35 Victoria Dunlap 31 Jocelyn Mills 22 Kim Denkins 20 Samarie Walker 20 Jennifer Humphrey 16 Eleia Roddy 16 DeNesha Stallworth 15 Selia Helm 14 Karen Mosley 14 Belitta Croley 13 Vanessa Foster-Sutton 12 Sarah Elliott 11 Staronya McDole 10 Laura Meadows 9 Shantia Owens 8 Amani Franklin 7 Linae Harper 7 Lisa Ellis 6 Sandy Harding 6 Patty Jo Hedges 6 Pam Shrum 6

	Azia Bishop	5
28.	Tedra Eberhart	
	Samantha Drake	4
	Sara Potts	4
	Shaunda Roberts	4
32.	Jaye Barnes	3
	Mia Daniel	3
	Pattresa Leonard	
	Liz Lukschu	3
	A'dia Mathies	3
37.	Maria Donhoff	2
	Makayla Epps	2
	Tayna Fogle	
	Shambrica Jones	2
	Ruth Mountain	2
	Carly Ormerod	2
	Diane Stephens	
	Lea Wise	
45.	Rita Adams	
	Chante Bowman	
	Tracye Davis	
	Jennifer Goin	
	Jennifer Gray	
	Nikki Hay	
	Laurie Hudgens	
	Alexis Jennings	
	Karri Koach	
	Samantha Mahoney	
	Bernisha Pinkett	
	Chrissy Roberts	
	Malinka Salhi	
	Tanesha Seaton	
	Lora Spencer	
	Stephanie Stoglin	
	Katie Vieth	
	Lydia Watkins	1
DO	UBLE-DOUBLES (POINTS-REBOUNDS ONL	Y)

1980-81 TO PRESENT

1.	Valerie Still	66
2.	Leslie Nichols	33
3.	Victoria Dunlap	31
1.	Jocelyn Mills	22
5.	Kim Denkins	20
	Samarie Walker	20
7.	Jennifer Humphrey	16
	Eleia Roddy	16
€.	DeNesha Stallworth	15
10.	Selia Helm	14
	Karen Mosley	14
12.	Belitta Croley	13
13.	Vanessa Foster-Sutton	12
14.	Sarah Elliott	11
15.	LaTonya McDole	10
	Stacy Reed	10
17.	Laura Meadows	9
18.	Shantia Owens	8
19.	Amani Franklin	7
	Linnae Harper	7
21.	Lisa Ellis	6
	Pam Shrum	6
23.	Debbie Miller	5
	Azia Bishop	5
25.	Tedra Eberhart	4
	Samantha Drake	4
	Sara Potts	4
	Shaunda Roherts	4

29.	Jaye Barnes	. 3
	Mia Daniel	. 3
	Pattresa Leonard	. 3
	Liz Lukschu	. 3
	A'dia Mathies	. 3
34.	Maria Donhoff	. 2
	Makayla Epps	.2
	Tayna Fogle	. 2
	Shambrica Jones	. 2
	Ruth Mountain	. 2
	Diane Stephens	. 2
40.	Rita Adams	. 1
	Chante Bowman	. 1
	Tracye Davis	. 1
	Jennifer Goin	. 1
	Jennifer Gray	. 1
	Nikki Hay	. 1
	Laurie Hudgens	. 1
	Alexis Jennings	.1
	Karri Koach	. 1
	Samantha Mahoney	. 1
	Carly Ormerod	. 1
	Bernisha Pinkett	. 1
	Chrissy Roberts	. 1
	Tanesha Seaton	. 1
	Lora Spencer	. 1
	Stephanie Stoglin	. 1
	Katie Vieth	. 1
	Lydia Watkins	. 1
	Jodi Whitaker	. 1

CONSECUTIVE DOUBLE-DOUBLES (ANY COMBINATION) 1980-81 TO PRESENT


10	Valerie Still (1980-81)	1.
8	Valerie Still (1981-82)	2.
7	Eleia Roddy (2008-09)	3.
7 (Twice)	Valerie Still (1981-82)	
ə) 4	Victoria Dunlap (2008-09	5.
4	Jocelyn Mills (1990-91)	
4	Leslie Nichols (1984-85)	
4 (Three times)	Valerie Still	
3	Belitta Croley	9.
	Victoria Dunlap	
3	Vanessa Foster-Sutton	
3	Selia Helm	
3	Jennifer Humphrey	
3	Jocelyn Mills	
3 (Three times)	Leslie Nichols	
	Shantia Owens	
3	Shaunda Roberts	
	Valerie Still	






MISCELLANEOUS RECORDS

TRIPLE DOUBLE PERFORMANCE - LESLIE NICHOLS







Leslie Nichols is the only Kentucky player in school history to record a triple double. She posted 18 Points, 13 rebounds and 11 steals vs. in-state rival Louisville on Valentine's Day, 1986.

1/23/03	vs. Ole Miss	12	10
Jaye Barne 12/08/97	es (3) at Western Kentucky	22	10
1/31/98	vs. Arkansas	18	10
12/06/98	at Auburn	16	11
Azia Bisho 12/08/11	vs. Duke	12	11
11/13/13	vs. Georgia Southern	10	12
1/9/14	vs. South Carolina	12	11
11/19/14	vs. Morehead State	11	11
12/14/14	vs. Belmont	15	12
Chante Bo 1/16/05	vs. Ole Miss	11	11
Belitta Cro 12/22/85	oley (13) vs. Western Michigan	16	10
2/12/86	at Alabama	20	11
1/15/87	vs. Tennessee State	18	14
1/21/87	vs. Vanderbilt	14	11

3/4/87 3/05/87 11/28/87	vs. Georgia	15	12		
12/07/87 12/9/87	vs. Tennessee Techvs. Indiana				
12/20/87	vs. Morehead State	40	15		
1/30/88	vs. Tennessee State	18	12		
2/7/88	at Georgia	18	13		
3/4/88	vs. Vanderbilt	25	10		
Mia Danie	el (3)	4-			
1/4/93	at Mississippi State	15	10		
1/31/93 2/6/93	vs. Alabamaat Tennessee				
Tracye Da 1/15/90	vis (1) vs. Mississippi State	19	11		
	Kim Denkins (20)				
	vs. Toledovs. Ohio State				
12/8/95	at Indiana				
12/21/95 12/23/95	vs. Syracuseat Miami (Ohio)				
,,					

12/30/95 1/3/96	vs. North Carolina Statevs. Mississippi		
1/11/96	at Vanderbilt	14	16
1/24/96	vs. South Carolina	25	11
2/7/96	at Marshall	23	17
2/24/96	at South Carolina	17	14
11/30/96	at Dayton	13	14
12/29/96	at Villanova	16	10
1/5/97	at LSU	14	11
2/16/97	at Mississippi State	14	10
2/28/97	vs. Arkansas	14	13
12/3/97	vs. Ohio State	11	14
12/8/97	at Western Kentucky	11	10
2/8/98	vs. South Carolina	18	11
2/21/98	at South Carolina	12	16
Maria Do i 12/13/80	nhoff (2) vs. Carson Newman	13	10

1/16/81	vs. James Madison 16 14
Samantha 12/30/10	Drake (4) vs. Tennessee/Martin 14 13
11/25/11 11/27/11	vs. Sam Houston St
11/23/12	vs. Morehead St 15 13
Victoria D 12/4/07	Dunlap (31) vs. William & Mary2010
3/26/08 3/30/08 11/15/08	vs. James Madison
11/23/08	vs. George Washington 13 14
1/1/09 1/3/09	vs. North Carolina A&T 11 12 at Miami (Ohio)
1/15/09 1/18/09 1/25/09 1/29/09	at Alabama 16 12 vs. Mississippi State 12 13 vs. LSU 10 11 at Florida 16 12
2/22/09 2/26/09	at LSU
11/13/09 11/15/09 11/17/09	vs. Boston University 24 12 vs. Butler 33 18 at Morehead State 12 16
12/1/09	vs. Miami (Ohio)21 16
12/28/09	at Middle Tennessee 20 16
1/31/10	at Mississippi State 19 12
2/7/10	at Arkansas 22 11
2/25/10	at Tennessee 22 10
3/30/10	vs. Oklahoma
11/21/10	vs. Notre Dame
12/05/10	at Louisville
1/06/11	at Arkansas 26 13
1/16/11	vs. Mississippi State 22 10
1/30/11 2/3/11	at Alabama
2/17/11	at Georgia1411
3/05/11	vs. Vanderbilt 22 11
3/19/11	vs. Hampton 13 12
Tedra Ebe 2/10/93	erhart (4) at Cincinnati 10 14
12/1/93	at Detroit2610
1/16/94	vs. Mississippi State 16 11
2/5/94	vs. Arkansas 16 10
Sarah Ellio 3/28/05	ott (11) vs. West Virginia1412
1/22/06	at Ole Miss 15 13
3/18/06	vs. Chattanooga 22 11
11/24/06 11/25/06	vs. Delaware
1/14/07	vs. Ole Miss 14 18
2/8/07	at Ole Miss 14 11

	JULLJ D		
2/11/07	at Tennessee	21	10
11/25/07	vs. Lipscomb	23	12
12/20/07	vs. Louisville	12	13
2/7/08	vs. Ole Miss	14	12
Lisa Ellis (1/13/89	6) vs. Marshall	. 16	11
11/28/89	at Ohio State	19	17
12/8/89	at Michigan State	20	12
12/20/89	at Stetson	10	11
1/11/90	vs. LSU	. 22	11
3/23/90	vs. Miami (Fla.)	16	10
Makayla E 11/19/14	pps (2) vs. Oklahoma	. 29	10
1/25/15	vs. Missouri	18	10
Tayna Fog 12/8/81	; le (2) vs. Indiana	. 19	10
1/23/82	vs. Michigan	14	10
Vanessa F 11/26/88	oster/Sutton (12) vs. Radford	. 17	11
12/6/88	vs. Dayton	13	10
11/28/89	at Ohio State	15	10
12/4/89	vs. Indiana	. 12	12
12/9/89	vs. Miami (Fla.)	17	10
1/3/90 1/7/90	vs. Cincinnatiat Vanderbilt		
1/31/90	vs. Eastern Kentucky	. 13	19
2/27/90	vs. Middle Tennessee	. 17	16
3/22/90 3/23/90 3/24/90	vs. Mainevs. Miami (Fla.)vs. Toledo	. 21	11
Amani Fra 12/4/07	unklin (7) vs. William & Mary	. 16	10
2/14/08	at Vanderbilt	13	11
12/30/08	vs. IUPUI	12	13
3/19/09	vs. Chattanooga	18	11
11/15/09	vs. Butler	13	14
1/10/10	vs. Vanderbilt	11	11
1/17/10	vs. Alabama	15	10
Jennifer G 12/23/2	oin (1) vs. Morris Brown	. 10	10
Jennifer G 2/16/92	iray (1) vs. Louisiana State	. 10	13
Sandy Hai 12/29/84	rding (6) vs. Old Dominion	. 1210 ((A)
1/23/85	at Tennessee	14	10
1/14/86	at Dayton	18	15
3/1/86 3/12/86	vs. LSUat Drake		
1/22/07	vs. Old Dominion	16	10

Linnae Ha 11/19/14	rper (7) vs. Morehead State	13	10
	vs. Oklahoma		
1/4/15	vs. Ole Miss		
1/18/15	vs. LSU		
1/25/15	vs. Missouri		
2/23/15	vs. Ole Miss		
3/20/15	vs. Tennessee State		
Nikki Hav			
Patty Jo H 1/8/81	edges (6) at Louisville	1710	(A
3/14/81	vs. South Carolina		
3/14/82	vs. Illinois	10	. 13
12/19/82			
1/3/83	at Memphis		
1/14/83	vs. South Florida		
Selia Helm 2/22/01			
	vs. Sam Houston State		
12/22/01	vs. Evansville	26	. 13
1/20/02	at South Carolina	11	. 11
2/19/02	at Cincinnati	26	. 10
12/7/02	vs. Western Kentucky	18	. 10
1/12/03	vs. Alabama	14	. 10
2/2/03	vs. South Carolina	11	. 13
11/21/03	vs. IPFW	20	. 10
11/29/03	vs. San Francisco	23	. 11
12/3/03	vs. Louisville		
12/13/03 12/20/03	at Templevs. Miami (Ohio)	21	. 11
12/22/03	vs. Western Kentucky	22	. 13
Laurie Hu e 2/23/85	dgens (1) vs. Mississippi State	10	. 15
Jennifer H 12/21/02	umphrey (16) vs. Miami (Ohio)	15	. 11
12/23/02	vs. Morris Brown	20	. 13
1/23/03	vs. Ole Miss	15	. 10
11/21/04 11/25/04	vs. Florida A&Mvs. Oregon State		
12/5/04	vs. Louisville	14	. 13
12/8/05	vs. Georgetown		
2/16/06	vs. Ole Miss		
11/29/06	vs. Detroit		
12/30/06 1/2/07	vs. Memphisvs. Texas/Pan American	10 11	12
1/21/07 1/25/07	at Auburnvs. Mississippi State	16	. 20
2/18/07	vs. Arkansas		





3/ 1/ 0/	V3. / ((National))
Alexis Jen 1/18/15	nings (1) vs. LSU 13 11
	a Jones (2) vs. Southern Illinois 13 11
1/25/04	vs. South Carolina 16 10
Karri Koad 1/11/95	ch (1) at Louisville2010
Pattresa L 11/28/90	eonard (3) vs. Ohio State 11 11
12/7/90	vs. Bradley 12 11
2/1/91	vs. Alabama/Birmingham 14 11
Liz Luksch 12/4/80	u (3) vs. Cincinnati 12 12
1/11/81	at Rutgers 23 11
3/14/81	vs. South Carolina 30 11
Samantha 2/24/05	vs. South Carolina19 19
A`dia Mat 11/26/10	thies (3) vs. Murray State 26 10
12/7/10	vs. Tennessee Tech 17 10
11/15/11	vs. Jacksonville State 18 10
LaTonya N 2/7/99	VicDole (10) vs. Georgia 15 10
1/3/02	vs. Mississippi State 10 10
11/19/99	at Austin Peay 16 10
12/22/99 12/28/99	at Cincinnati
2/22/00	vs. Louisville
11/21/00	vs. Miami (Ohio)1512
12/19/00 12/22/00	at Miami (Fla.)
2/25/01	at Mississippi State22 13
Laura Mea 12/8/97	
2/11/98	at Georgia 13 13
1/20/99	at Louisville 10 10
2/11/99	at South Carolina 20 11
2/24/99	vs. Ole Miss 18 1
11/22/99	at Miami (Ohio)1811
11/26/99	vs. Clemson 16 14
1/13/00	at Vanderbilt 21 11
3/2/00	vs. Alabama 11 16
Debbie M 2/15/85 11/29/85	iller (5) vs. Florida
11/28/86	vs. Bowling Green State 18 11
3/4/87 3/5/87	vs. Florida

Jocelyn M 11/25/89	ills (22) vs. Missouri
12/30/89	at Dayton 14 13
11/24/90	vs. Duquesne 16 10
12/15/90	vs. Dayton 16 10
1/2/91	at Pepperdine 13 10
1/27/91	vs. Alabama 13 15
2/3/91	vs. Georgia 16 14
2/16/91 2/21/91 2/23/91 3/2/91	at Ole Miss
2/23/92	vs. Ole Miss 19 11
3/7/92 3/8/92 12/1/92	vs. Alabama
12/31/92	vs. Kansas 11 11
1/19/93	vs. Western Kentucky1114
2/10/93	at Cincinnati 28 11
2/18/93	vs. Eastern Kentucky 18 10
2/23/93	vs. Vanderbilt 16 11
3/5/93 3/6/93	vs. Mississippi State
Karen Mo 11/26/83 11/27/83	sley (14) vs. Eastern Kentucky
12/6/83 12/10/83	vs. Indiana
1/9/84	vs. Middle Tennessee 17 13
1/22/84	at Vanderbilt 11 13
1/30/84	vs. New Orleans 21 11
1/19/85	at Louisville 18 11
2/1/85	at New Orleans 22 11
2/20/85	vs. Vanderbilt 18 12
11/29/85	vs. Cleveland State 20 12
1/8/86	vs. Ole Miss 10 11
2/2/86	vs. Auburn 33 12
2/08/86	vs. Miami (Fla.) 10 10
Ruth Mou 1/13/89	ntain (2) vs. Marshall 10
1/18/89	at Louisville 14 10
Leslie Nich 1/6/83	nols (35) vs. Middle Tennessee 15 10
1/18/83	at Alabama 23 14
2/2/83	vs. South Carolina 16 10
2/12/83	vs. Vanderbilt 20 11
2/20/83 2/22/83	at Georgia
11/27/83	vs. Valdosta State 2111 (A)

12/20/83	vs. Alabama	14	10
12/28/83	at Detroit	19	11
1/7/84	vs. Georgia	25	10
1/17/84 1/20/84 1/22/84	vs. Rutgersvs. Daytonat Vanderbilt	26	15
2/3/84	at Florida	27	10
2/20/84 2/22/84 2/25/84	vs. Vanderbiltvs. National Collegevs. Louisville	17	11
11/24/84	vs. Morehead State	32	13
11/27/84 11/29/84 12/1/84	vs. Ohio State at Miami (Ohio) vs. South Carolina	26	12
12/21/84 12/28/84	vs. Illinoisat North Carolina State	10 14	10 10
1/9/85	vs. Dayton	16	10
1/26/85 1/29/85 2/1/85 2/3/85	at Florida	30 23	13 11
2/13/85	vs. Tennessee	19	13
11/30/85	vs. Middle Tennessee	21	12
12/22/85	vs. Western Michigan	22	12
1/10/85	at Old Dominion	14	10
2/14/86	vs. Louisville		
2/26/86	vs. Detroit	161	L2 (A)
Carly Orm 3/19/07	erod (2) at Ball State	131	L1 (A)
2/26/09	vs. Georgia	11	10
Shantia O 11/29/98	wens (8) vs. UCLA	12	14
2/4/99	vs. Auburn	11	10
12/11/99	at Liberty	14	11
12/22/99 12/28/99 12/31/99	at Cincinnativs. Tennessee/Martinvs. Xavier	10	
1/16/00 2/22/00	vs. Arkansasvs. Louisville		12 12
Bernisha F 11/28/12	Pinkett (1) vs. Miami (Ohio)	21	10
Sara Potts 12/3/03	(4) vs. Louisville	14	11
12/30/03	vs. Austin Peay	21	11
3/4/03 2/27/05	vs. Vanderbiltvs. Arkansas		11 10
Stacy Ree 3/6/92	d (11) vs. Arkansas	16	11
12/1/93	at Detroit	17 1	L2 (A)
1/4/94 1/8/94	at Floridaat South Carolina		11 11
1/16/94	vs. Mississippi State	29	11



2/16/94 at Marshall11	11	1/10/83 vs. Tennessee Tech	18
3/4/94 vs. South Carolina 26	12	3/24/13 vs. Navy	11 17
12/4/94 at Ohio State	10	11/10/13 vs. Wagner	13 13
1/11/95 at Louisville26	11	11/27/13 vs. Bradley	14
1/22/95 vs. Georgia		2/9/14 vs. Florida 14 13 1/30/83 vs. Georgia 20 2/13/14 vs. Ole Miss 19 11 2/2/83 vs. South Carolina 26	10 12
2/22/95 vs. Eastern Kentucky 16	11	2/23/14 vs. Texas A&M	13
Chrissy Roberts (1)		2/27/14 vs. Mississippi State	19 10
11/27/93 vs. Georgetown 10	11	Diane Stephens (2) 2/20/83 at Georgia 29 2/20/84 vs. Vanderbilt 10 11 2/22/83 at Florida 18	10 13
Shaunda Roberts (4)	10		
12/16/95 vs. Florida		2/06/85 vs. Tennessee Tech	16 13
12/30/95 vs. North Carolina State 16 1/3/96 vs. Mississippi		Valerie Still (66) 12/1/80 vs. Charleston	
1/7/96 vs. LSU17		12/4/80 vs. Cincinnati	10
Floir Poddy (16)		12/6/80 at Indiana	
Eleia Roddy (16) 11/18/05 vs. IUPUI	12	12/10/80 at Murray State	(A)
		1/1/81 vs. Morehead State 14 15	()
12/22/05 vs. Tennessee State 10	10	Katie Vieth (1) 1/08/81 at Louisville	10
1/12/06 at Florida 10	14	1/08/81 at Louisville	10
		1/13/81 at Western Kentucky	
2/12/06 at Arkansas 17	11	1/16/81 vs. James Madison	12
10/1/00		1/17/81 vs. Indiana State	4.0
12/4/08 at Western Kentucky 15	11	1/22/81 vs. Chattanooga	13
12/12/08 vs. East Tennessee State 13	11	1/24/81 vs. South Carolina	12
12/14/08 at Louisville		1/30/81 vs. Mississippi State	13
12/19/08 vs. Alabama A&M		1/31/81 vs. Auburn	13
12/21/08 vs. UC Santa Barbara 14		2/7/12 vs. DePaul	10
12/30/08 vs. IUPUI		2/10/81 vs. Northern Kentucky 20 14	
1/1/09 vs. North Carolina A&T 13 1/3/09 at Miami (Ohio)		3/2/81 vs. Marshall	10 14
1/15/09 at Alabama 19	10	3/13/81 vs. Tennessee	13
2/05/09 vs. South Carolina		3/18/81 vs. Syracuse	13
		3/21/81 at Maryland	11
		2/10/13 vs. Vanderbilt	13
3/22/09 at Wisconsin	10	12/5/81 vs. Seton Hall	11
Malinka Salhi (1) 11/28/89 at Ohio State	11 (Δ)	12/10/81 vs. Vanderbilt	14
11/20/05 at 01110 State	11 (//)	12/21/81 vs. UCLA	14
Tanesha Seaton (1)		12/31/81 vs. Florida	
11/22/99 at Miami (Ohio)	10	1/3/82 vs. Georgia	13
(-)		1/05/82 vs. East Carolina	12
Pam Shrum (6) 11/28/87 vs. East Carolina	11	1/07/82 vs. Indiana State	13
11/20/07 VS. EdSt Cd101111d 20	11	1/15/82 vs. Cincinnati	10
12/20/87 vs. Morehead State	10	1/16/82 vs. Southern Illinois	12
, .,.		1/20/82 at Old Dominion	
1/28/88 at Vanderbilt 14	13	1/23/82 vs. Michigan	14
2/5/00 Alabama/Dimainaham 22	12	1/26/82 at Vanderbilt	
2/5/88 vs. Alabama/Birmingham 23	13	1/28/82 at Tennessee	16
2/25/88 vs. Middle Tennessee	11	2/4/82 at Georgia State	10
2, 23, 33 13		Jodi Whitaker (5)	
12/18/88 at Illinois 14	10	2/9/82 vs. National College	(A)
Lava Smanaay (1)		2/13/82 at South Carolina	1.1
Lora Spencer (1) 2/10/88 at Dayton11	10	2/18/82 vs. Tennessee	14 11
2, 10,00 at Dayton	10	2/23/82 vs. Louisville	11
DeNesha Stallworth (15)		2/26/82 vs. Alabama	10
11/23/12 vs. Morehead St 10	10	2/27/82 vs. LSU	
12/7/12 vs. DePaul	12	2/29/88 vs. Virginia Tech	10
12///12 VS. Derdul	13	3/14/82 vs. Illinois	
12/28/12 vs. Alcorn St 10	10	3/20/82 at Louisiana Tech	(A)
		11/27/82 vs. Cincinnati	. ,
1/3/13 vs. Florida		2/28/82 vs. Tennessee	12
1/6/13 vs. Alabama 19	10	12/5/82 vs. Miami (Ohio)	ive
1/20/13 vs. Auburn 16	10	Note: Games grouped together signify consecuti double-doubles	VE
1/24/13 vs. South Carolina		12/21/82 vs. Florida	
2/18/13 vs. Texas A&M	12	1/6/83 vs. Middle Tennessee 21 14	



UK FRESHMAN SEASON RECORDS

Points

- 1. 641 Valerie Still, 1979-80
- 2. 491 A'dia Mathies, 2009-10
- 3. 413 Maria Donhoff, 1977-78
- 4. 362 Samantha Mahoney, 2004-05
- 5. 361 Kristi Cushenberry, 1988-89
- 6. 364 Sarah Elliott, 2004-05
- 7. 319 Leslie Nichols, 1982-83
- 8. 310 Laura Meadows, 1997-98
- 9. 298 Carly Ormerod, 2005-06
- .0. 294 SeSe Helm, 2000-01

Points Per Game

- 1. 22.1 Valerie Still, 1979-80
- 2. 13.6 A'dia Mathies, 2009-10
- 3. 12.9 Kristi Cushenberry, 1988-89
- 4. 12.5 Maria Donhoff, 1977-78
- 5. 12.3 SeSe Helm, 2000-01
- 6. 11.4 Leslie Nichols, 1982-83
- 7. 11.1 Laura Meadows, 1997-98
- 8. 10.7 Jodie Whitaker, 1985-86
- 9. 10.6 Samantha Mahoney, 2004-05
- 10. 10.5 Liz Lukschu, 1977-78

Rebounds

- 1. 403 Valerie Still, 1979-80
- 2. 228 Victoria Dunlap, 2007-08
- 3. 199 Maria Donhoff, 1977-78
- 4. 197 Leslie Nichols, 1982-83
- 5. 185 Sarah Elliott, 2004-05
- 6. 175 LaTonya McDole, 1998-99
- 7. 174 A'dia Mathies, 2009-10
- 8. 162 Laura Meadows, 1997-98
- 9. 142 Kim Denkins, 1994-95
- 10. 138 Jennifer Humphrey, 2002-03

Rebounds Per Game

- 1. 13.9 Valerie Still, 1979-80
- 2. 7.0 Leslie Nichols, 1982-83
- 3 6.9 Victoria Dunlap, 2007-08
- 4. 6.2 Elisabeth Lukschu, 1977-78
- 5. 6.0 Maria Donhoff, 1977-78
- 6. 5.8 Laura Meadows, 1997-98
- 7. 5.5 LaTonya McDole, 1998-99
- 5.5 Jennifer Humphrey, 2002-03
- 9. 5.4 Sarah Elliott, 2004-05
- 10. 5.3 Kim Denkins, 1994-95

Field Goals Made

- 1. 256 Valerie Still, 1979-80
- 2. 178 A'dia Mathies, 2009-10
- 3. 165 Maria Donhoff, 1977-78
- 4. 149 Sarah Elliott, 2004-05
- 5. 130 Leslie Nichols, 1982-83
- 6. 129 Kristi Cushenberry, 1988-89
- 7. 127 Samantha Mahoney, 2004-05
- 8. 123 Jodie Whitaker, 1985-86
- 9. 115 SeSe Helm, 2000-01
- 10. 114 Laura Meadows, 1997-98

Field Goals Attempted

- 1. 463 Valerie Still, 1979-80
- 2. 439 A'dia Mathies, 2009-10
- 3. 370 Maria Donhoff, 1977-78
 4. 329 Laura Meadows, 1997-98
- 5. 296 Samantha Mahoney, 2004-05
- 6. 268 Kristi Cushenberry, 1988-89
- 7. 267 Sarah Elliott, 2004-05
- 8. 266 Stacey Reed, 1991-92
- 9. 247 Leslie Nichols, 1982-83
- 10. 246 SeSe Helm, 2000-01

Field Goal Percentage

- 1. 55.8 Sarah Elliott, 2004-05
- 2. 55.3 Valerie Still, 1979-80
- 3. 55.0 Elisabeth Lukschu, 1977-78
- 4. 52.6 Leslie Nichols, 1982-83
 - 52.6 Jodie Whitaker, 1985-86
- 6. 50.8 Josh Mills, 1989-90
- 7. 48.3 Makayla Epps, 2013-14
- 8. 48.1 Sandy Harding, 1983-84
- 48.1 Kristi Cushenberry, 1988-89
- 10. 47.3 Katie Vieth, 1996-97

Three-Pointers Made

- 1. 50 Sara Potts, 2001-02
- 2. 49 Carly Ormerod, 2005-06
- 3. 43 Laura Meadows, 1997-98
- 4. 38 Natalie Martinez, 1996-97
- 5. 34 Bria Goss, 2011-12
- 6. 31 A'dia Mathies, 2009-10
- 7. 30 Stacey Reed, 1991-92
- 8. 25 Shaunda Roberts, 1994-95
- 25 Dominique Mitchell, 1995-96
- 10. 21 Crissy Roberts, 1993-94
 - 21 Jenny Pfeiffer, 2002-03

Three-Pt. Field Goal Percentage (min 100 attempts)

- 1. 41.5 Carly Ormerod, 2005-06
- 2. 34.0 Sara Potts, 2001-02
- 3. 33.3 Laura Meadows, 1997-98
- 4. 31.4 Natalie Martinez, 1996-97
- 5. 29.0 A'dia Mathies, 2009-10
- 6. 26.3 Stacey Reed, 1991-92

Free Throws Made

- 1. 129 Valerie Still, 1979-80
- 2. 104 A'dia Mathies, 2009-10
- 3. 91 Samantha Mahoney, 2004-05
- 4. 85 Kristi Cushenberry, 1988-89
- 83 Maria Donhoff, 1977-78
 74 Alexis Jennings, 2014-15
- 7. 62 Stacey Reed, 1991-92
 - 62 LaTonya McDole, 1998-99
- 62 SeSe Helm, 2000-01 0. 56 Josh Mills, 1989-90
 - 56 Sarah Elliott, 2004-05

Free Throws Attempted

- 1. 183 Valerie Still, 1979-80
- 2. 149 A'dia Mathies, 2009-10
- 3. 145 Samantha Mahoney, 2004-05
- 4. 134 Bria Goss, 2011-12
- 5. 131 Maria Donhoff, 1977-78
- 6. 101 Victoria Dunlap, 2007-087. 100 Kristi Cushenberry, 1988-89
- 8. 99 LaTonya McDole, 1998-99
 - 99 Alexis Jennings, 2014-15
 - 83 Stacey Reed, 1991-92
 - 83 Sarah Elliott, 2004-05

Free Throw Percentage (min 50 attempts)

- 1. 86.1 SeSe Helm, 2000-01
- 2. 85.0 Kristi Cushenberry, 1988-89
- 3. 84.5 Chante' Bowman, 2004-05
- 4. 78.4 Karen Killen, 1990-91
- 5. 77.3 Angela Phillips, 2003-04
- 6. 76.8 Bernisha Pinkett, 2010-11
- 7. 75.5 Patty Jo Hedges, 1979-80
- 8. 74.7 Stacey Reed, 1991-92
- 74.7 Alexis Jennings, 2014-15
- 10. 72.2 Laura Meadows, 1997-98

Blocks

- 1. 49 Sarah Elliott, 2004-05
- 2. 46 Valerie Still, 1979-80
- 3. 38 Leslie Nichols, 1982-83
- 4. 35 Laura Meadows, 1977-98
- 5. 31 Azia Bishop, 2011-12
- 25 Victoria Dunlap, 2007-08
 24 Alyssa Rice, 2014-15
- 7. 24 Alyssa Rice, 2014-15
 8. 23 Alexis Jennings, 2014-15
- 9. 22 Jennifer Humphrey, 2002-03
 - 22 A'dia Mathies, 2009-10

. .

- Steals
- 1. 93 A'dia Mathies, 2009-10
- 2. 69 Stacey Reed, 1991-92
- 3. 60 Patty Jo Hedges, 1979-80
- 4. 55 Sandy Harding, 1983-84
- 47 Laura Meadows, 1997-98
 43 Valerie Still, 1979-80
- 43 Victoria Dunlap, 2007-08
- 42 Christina Jansen, 1992-93
- 42 Maegan Conwright, 2010-11
- . 40 Jodie Whitaker, 1985-86
- 40 LaTonya McDole, 1998-99

Assists

- 1. 168 Sandy Harding, 1983-84
- 2. 141 Patty Jo Hedges, 1979-80
- 3. 119 Angela Phillips, 2002-03

93 LaToya McDole, 1999-2000

90 Julie Whitacker, 1999-2000

5. 90 Stacey Reed, 1991-92

- 7. 87 Rita Adams, 2000-01
 - 87 A'dia Mathies, 2009-10

67 Samantha Mahoney, 2004-05

9. 73 Daiesha Hawthorne, 2001-02

- Double-Figure Scoring Games1. 29 Valerie Still, 1979-80
- 2. 26 A'dia Mathies, 2009-10
- 3. 23 Bria Goss, 2011-12
- 4. 22 Maria Donhoff, 1977-78
- 5. 18 Kristi Cushenberry, 1988-89
- 18 Samantha Mahoney, 2004-05
- . 17 Leslie Nichols, 1982-83
 - 17 Laura Meadows, 1997-98
- 17 Sarah Elliot, 2004-05

 10. 15 Jodie Whitaker, 1985-86

Double-Figure Rebounds Games

- ouble rigure nebounds cur
- 25 Valerie Still, 1979-809 Leslie Nichols, 1982-83
- 3. 7 Victoria Dunlap, 2007-08
- 4. 6 Elisabeth Lukschu, 1977-78
 - 3 Laura Meadows, 1997-983 Jennifer Humphrey, 2002-03

- Double-Figure Assists
 - 2 Sandy Harding, 1983-841 Jodie Whitaker, 1985-86
 - 1 Tracye Davis, 1987-88

SINGLE-GAME FRESHMAN RECORDS

Points
39 Valerie Still vs. Indiana (12/6/80)

Rebounds 26 Valerie Still vs. Rutgers (Jan. 12, 1980)

13 Tracye Davis vs. Tennessee St.

(1/30/88)

DeNesha Stallworth vs. Texas A&M (2/18/13)

Steals

8 A'dia Mathies vs. Miss. Valley St. (1/1/10)



YEAR-BY-YEAR RESULTS

Coach	Feamster	Feamster	Yow	Yow	Yow	Yow	Hall	Hall	Hall	Hall	Hall	Hall	Hall	Fanning	Fanning	Fanning	Fanning	Fanning	Fanning	Fanning	Fanning	Mattox	Mattox	Mattox	Mattox	Mattox	Mattox	Mattox	Mattox	DeMoss	DeMoss	DeMoss	DeMoss	Mitchell		Mitchell	Mitchell	Mitchell	Mitchell	Mitchell	Mitchell		
NCAA/WNIT Tournament V L Finish				3rd (WNIT)				Elite Eight	First Round			First Round				Champions (WNIT)	First Round								Second Round						Semifinals (WNIT)	Second Round	Third Round (WNIT)	Quarterfinals (WNIT)	Second Round (WNIT)	Elite Eight	Second Round	Elite Eight	Elite Eight	Sweet 16	Second Round		
NCAA/				2 1				2 1	0 1			0 1				3 0	0 1								1 1						3 1	1 1	2 1	2 1	1 1	3 1	1 1	3 1	3 1	2 1	1 1		30 1/
SEC Tournament V L Finish						Semifinals	Semifinals	Champions	Quarterfinals	Quarterfinals	1st Round	Quarterfinals	Quarterfinals	Quarterfinals	1st Round	1st Round	Quarterfinals	Semifinals	Quarterfinals	Quarterfinals	Quarterfinals	1st Round	1st Round	1st Round	Semifinals	Quarterfinals	1st Round	Quarterfinals	1st Round	1st Round	1st Round	Semifinals	Quarterfinals	Semifinals	1st Round	Finals	Finals	Semifinals	Finals	Finals	Semifinals		
SEC To W L						2 1	1 2	3 0	0 1	0 1	0 1	0 1	1 1	1 1	0 1	0 1	0 1	2 1	1 1	1 1	1 1	0 1	0 1	0 1	2 1	1 1	0 1	1 1	0 1	0 1	0 1	1 1	1 1	1 1	0 1	2 1	2 1	1 1	2 1	2 1	2 1	,	31 30
Finish									t2nd SEC/2nd East	t7th SEC/t3rd East	t7th SEC/4th East	t6th	7th	10th	t7th	8th	t5th	6th	t6th	t7th	9th	t11th	10th	8th	t5th	t8th	12th	12th	9th	11th	t9th	4th	t7th	t4th	t9th	3rd	2nd	1st	2nd	4th	t4th		
SEC Pct.									.750	.250	.375	.444	.333	.000	.333	.333	.444	.455	.455	.455	.364	.182	.167	.357	.500	.357	.143	.071	.286	.214	.286	.643	.429	.571	.357	889.	889.	.812	.812	.625	.625		.435
N									6 2	2 6	3 5	4 5	3 6	6 0	3 6	3 6	4 5	5 6	5 6	5 6	4 7	2 9	2 10	5 9	7 7	5 9	2 12	1 13	4 10	3 11	4 10	9 5		9 8	5 9	11 5	11 5	13 3	13 3	10 6	10 6		1/8 231
		3	1	2	3	1	3	1	2	1	1	1	2	1	1	1	2	2	3	2	1	2	3	1	3	3	4	1	1	1	3	2	2	3	1								
z		5 2-3	3 5-1	4 5-5	6 1-3		3 2-3	5 1-1		6 0-1	6 0-1	7 0-1		1-1	11 0-1	4 4-1	4 2-2			5 2-2	8 1-1	9 2-5	1-3			6 1-3	10 0-4	11 4-1	10 2-1	9 1-1		3 4-2		8 2-3	9 1-1	6 5-2	5 4-2	5 4-2	3 5-2	3 5-2	5 4-2	5	-T6 947
4		6-4 5-5	7-3 7-3	13-3 5-4	9-9 2-9	14-1 8-3	16-0 7-3	17-2 6-5	15-1 8-2	11-6 4-6	11-5 5-6	13-3 5-7	8-5 7-4	12-4 1-10	9-4 3-11	11-3 8-4	11-3 7-4	9-4 3-8	10-3 5-4	9-4 6-5	8-2 2-8	6-2 0-6	4-6 3-10	7-5 3-9	7-3 9-5	7-5 7-6	5-7 1-10	3-8 2-11	8-5 1-10	7-7 3-9	15-3 2-10	11-4 7-3		10-5 5-8	11-6 4-9	17-0 6-6	13-2 8-5	18-0 6-5	16-1 9-3	12-4 9-3	14-3 6-5	7	403-151202-246 91-80
<u>Final</u> Rank		9	7	13	9	14 14	11 16	13 17	12 15	1.	13	13	8	15	6	1;	1:	6	10	6	8	9	4	7	7	7	2	3	8	7	15	1	10	1(10	19/t9 17	17/22 13	12/8 18	7/7 16	10/11 12	11/16 14	ç	403
≖l 22								1																																	11		
Pct.	.640		.731	.657	.448	.828	908.	.750	.821	.536	.571	.621		.483		.742	.690	.533	.643	607	.500	.296	.296	.464		.517	222	.450	.407	.393		.710		515	.500	.778	.735	.800	.833	.743	750		lotals /36 496 .59/
_	6		7 6	3 12	3 16	1 5	9 9	1 8	3 5	5 13	5 12	3 11		1 15	2 16	8	6 (5 14	3 10	7 11	1 14	19	19			5 14	21	20	1 16	1 17	3 16	5		7 16	5 16	8 8	6 2	3 7	9 (9	10		/36 496
>			7 19	78 23	9 13	30 24	1 25	32 24		34 15		36 18		14	39 12	0 23	1 20	2 16	3 18	17	5 14	8 9			9 21	00 15	1 6	12 9	3 11	11		16 22		17	9 16	.0 28	.1 25	.2 28	.3 30	.4 26	.5 24		Υ΄
Year	1974-75	1975-76	1976-77	1977-78	1978-79	1979-80	1980-81	1981-82	1982-83	1983-84	1984-85	1985-86	1986-87	1987-88	1988-89	1989-90	1990-91	1991-92	1992-93	1993-94	1994-95	1995-96	1996-97	1997-98	1998-99	1999-00	2000-01	2001-02	2002-03	2003-04	2004-05	2005-06	2006-07	2007-08	2008-09	2009-10	2010-11	2011-12	2012-13	2013-14	2014-15	1	lotals





MATTHEW MITCHELL

Overall Record at UK: 194-81 (2007-present)

2014-15

Coach: Matthew Mitchell								
Record: 2	4-10 (10-6 SEC)							
Nov. 14	Appalachian State	111-74	Won	(H)				
Nov. 17	#8/9 Baylor !	74-64	Won	(H)				
Nov. 19	Morehead State	91-62	Won	(H)				
Nov. 22	Central Michigan	71-68	Won	(A)				
Nov. 27	Illinois *	71-77	Lost	(N)				
Nov. 28	Oklahoma *	92-88 (OT)	Won	(N)				
Nov. 29	South Florida *	61-57	Won	(N)				
Dec. 3	Northern Kentucky	82-64	Won	(H)				
Dec. 7	#7/7 Louisville	77-68	Won	(A)				
Dec. 12	Middle Tennessee	78-62	Won	(H)				
Dec. 14	Belmont	71-55	Won	(H)				
Dec. 21	#13/13 Duke	68-89	Lost	(A)				
Dec. 28	Tennessee State	87-75	Won	(H)				
Jan. 2	Alabama	78-66	Won	(A)				
Jan. 4	Ole Miss	64-58	Won	(H)				
Jan. 8	Auburn	78-57	Won	(H)				
Jan. 11	#1/1 South Carolina	60-68	Lost	(A)				
Jan. 15	Florida	62-56	Won	(H)				
Jan. 18	LSU	79-84	Lost	(A)				
Jan. 25	Missouri	83-69	Won	(A)				
Jan. 29	#6/6 Tennessee	72-73	Lost	(H)				
Feb. 1	#21/20 Georgia	80-72	Won	(H)				
Feb. 8	Vanderbilt	82-68	Won	(A)				
Feb. 12	#13/15 Miss. State 9	92-90 (2OT)	Won	(H)				
Feb. 15	#6/6 Tennessee	58-72	Lost	(A)				
Feb. 19	#15/15 Texas A&M	69-81	Lost	(H)				
Feb. 23	Ole Miss	59-67	Lost	(A)				
Feb. 26	Arkansas	56-51	Won	(H)				
March 1	#2/2 South Carolina	67-56	Won	(H)				
March 5	Vanderbilt **	67-61	Won	(N)				
March 6	#11/13 Miss. State*	*76-67	Won	(N)				
March 7	#5/5 Tennessee **	64-75	Lost	(N)				
	Tennessee State ***	97-52	Won	(H)				
	2 Dayton ***	94-99	Lost	(H)				
! = Game	played in Rupp Aren	a - Lexingto	n,Ky.					

- Paradise Jam St. Thomas, Virgin Islands (UVI Sports and Fitness Center)
- SEC Tournament Little Rock, Ark. (Verizon
- *** NCAA Tournament, First & Second Rounds, Lexington, Ky. (Memorial Coliseum)

2013-14

Coach: M	atthew Mitchell			
Record: 2	6-9 (10-6 SEC)			
Nov. 8	Marist	75-61	Won	(A)
Nov. 10	Wagner	96-57	Won	(A)
Nov. 13	Georgia Southern	103-38	Won	(H)
Nov. 17	Central Michigan	96-74	Won	(H)
Nov. 21	Lipscomb	116-49	Won	(H)
Nov. 24	Middle Tennessee	84-72	Won	(A)
Nov. 27	Bradley	117-77	Won	(H)
Dec. 1	#3/4 Louisville	69-64	Won	(H)
Dec. 6	#9/9 Baylor % 13	33-130 (40	T)Won	(N)
Dec. 12	DePaul	96-85	Won	(A)
Dec. 15	East Tennessee State	e 73-56	Won	(H)
Dec. 22	#2/2 Duke!	61-69	Lost	(H)
Dec. 29	Grambling State	109-46	Won	(H)
Jan. 2	Alabama	85-63	Won	(A)
Jan. 5	Florida	73-83	Lost	(H)
Jan. 9	#10/11 South Carolin	าล 59-68	Lost	(A)
Jan. 12	Missouri	80-69	Won	(H)

Jan. 19	Auburn	73-71	Won	(A)
Jan. 23	Alabama	55-57	Lost	(H)
Jan. 26	Arkansas	68-58	Won	(H)
Jan. 30	Georgia	56-58	Lost	(A)
Feb. 2	#14/14 LSU	63-56	Won	(H)
Feb. 9	Florida	80-86	Lost	(A)
Feb. 13	Ole Miss	108-78	Won	(H)
Feb. 16	#8/8 Tennessee	75-71	Won	(A)
Feb. 20	#4/6 South Carolina	58-81	Lost	(H)
Feb. 23	#16/13 Texas A&M	83-74	Won	(A)
Feb. 27	Mississippi State	81-74 (OT)	Won	(H)
March 2	Vanderbilt	65-63	Won	(H)
March 7	Florida *	75-70	Won	(N)
March 8	#5/7 South Carolina	* 68-58	Won	(N)
March 9	#6/6 Tennessee *	70-71	Lost	(N)
March 22	! Wright State **	106-60	Won	(H)
March 24	Syracuse **	64-59	Won	(H)
March 29	#5/6 Baylor ***	72-90	Lost	(N)
% - Game	Played in AT&T Stad	ium (Arlingt	on, Tex	(as)
! - Game	played in Rupp Arena	1		
* - SEC To	ournament, Duluth, G	a.		
(The	Arena at Gwinnett Ce	enter)		
** - NCA	A 1st & 2nd Rounds, L	exington, K	у.	
(Men	norial Coliseum)			
*** - NCA	AA Regional, South Be	end, Ind.		
(Purc	ell Pavilion)			

(. a. c.				
2012-13	3			
Coach: M	atthew Mitchell			
Record: 3	0-6 (13-3 SEC)			
Nov. 10	Delaware State	96-50	Won	(H
Nov. 13	Baylor #1/1	51-85	Lost	(A
Nov. 17	High Pt.	80-46	Won	(H)
Nov. 23	Morehead State	73-37	Won	(H)
Nov. 25	USC Upstate	100-34	Won	(H)
Nov. 28	Miami (Ohio)	92-53	Won	(H)
Dec. 2	#7/6 Louisville	48-47	Won	(A)
Dec. 7	DePaul!	96-64	Won	(H)
Dec. 9	Middle Tennessee	68-46	Won	(H)
Dec. 18	Pepperdine	80-62	Won	(A)
Dec. 21	UC Santa Barbara	66-38	Won	(A)
Dec. 28	Alcorn State	90-23	Won	(H)
Dec. 30	Marist	78-56	Won	(H)
Jan. 3	Florida	76-69	Won	(H)
Jan. 6	Alabama	87-70	Won	(A
Jan. 10	#20/21 Texas A&M	65-62	Won	(H)
Jan. 13	Missouri	69-43	Won	(A)
Jan. 17	Mississippi State	100-47	Won	(H)
Jan. 20	Auburn	97-53	Won	(H)
Jan. 24	#18/14 South Carolin	a 50-55	Lost	(A)
Jan. 27	LSU	73-60	Won	(H)
Feb. 3	#13/14 Georgia	71-75	Lost	(H)
Feb. 7	Arkansas 8	30-74 (OT)	Won	(A)
Feb. 10	Vanderbilt	75-53	Won	(A)
Feb. 14	#16/14 South Carolin	a 78-74	Won	(H)
Feb. 18	#10/13 Texas A&M	70-66	Won	(A)
Feb. 24	LSU	72-77	Lost	(A)
Feb. 28	Ole Miss	90-65	Won	(A)
March 3	#8/8 Tennessee	78-65	Won	(H)
March 8	Vanderbilt *	76-65	Won	(N
March 9	#12/12 Georgia *	60-38	Won	(N
March 10	#19/19 Texas A&M *	67-75	Lost	(N
March 24	Navy **	61-41	Won	(N
March 26	#18/15 Dayton **	84-70	Won	(N
March 30	#15/16 Delaware ***	69-62	Won	(N

April 1	#3/3 Connecticut ***	53-83	Lost	(N)
	•	55 05	2000	(,
	played in Rupp Arena			
* - SEC T	ournament, Duluth, Ga			
(The	Arena at Gwinnett Cer	iter)		
** - NCA	A 1st & 2nd Rounds, Q	ueens, N	.Υ.	
(Car	nesecca Arena)			
*** - NC	AA Regional, Bridgepor	t, Conn. (Webste	r
Banl	k Arena)			

2011-12

	_			
SEC	Regular	Season	Cham	noig

Coach: Matth	iew Mitche
Record: 28-7	(13-3 SEC)

Coach: Matthew Mitchell					
Record: 2	8-7 (13-3 SEC)				
Nov. 11	Morehead State	96-60	Won	(A)	
Nov. 15	Jacksonville State	100-25	Won	(H)	
Nov. 17	Northeastern	81-47	Won	(H)	
Nov. 19	Southern Miss	88-71	Won	(H)	
Nov. 23	Nebraska Omaha	81-48	Won	(H)	
Nov. 25	Sam Houston State	73-52	Won	(H)	
Nov. 27	Mississippi Valley Sta	te90-51	Won	(H)	
Dec. 4	#10/11 Louisville	74-54	Won	(H)	
Dec. 8	#6/5 Duke !	72-65	Won	(H)	
Dec. 11	Arkansas-Pine Bluff	101-43	Won	(H)	
Dec. 18	#3/3 Notre Dame	83-92	Lost	(A)	
Dec. 21	Samford	90-61	Won	(H)	
Dec. 28	Middle Tennessee	58-70	Lost	(A)	
Jan. 1	Florida	59-56	Won	(A)	
Jan. 5	Arkansas	84-72	Won	(H)	
Jan. 8	Mississippi State	88-40	Won	(H)	
Jan. 12	#6/7 Tennessee	61-60	Won	(H)	
Jan. 15	#24/rv South Carolina	a 66-58	Won	(A)	
Jan. 19	#15/14 Georgia	69-64	Won	(A)	
Jan. 22	Florida	57-52	Won	(H)	
Jan. 26	Auburn	66-48	Won	(A)	
Jan. 29	Alabama	82-68	Won	(H)	
Feb. 2	Ole Miss	82-41	Won	(H)	
Feb. 5	LSU	51-61	Lost	(A)	
Feb. 13	#13/11 Tennessee	54-91	Lost	(A)	
Feb. 16	Alabama	75-77	Lost	(A)	
Feb. 20	RV/#24 Vanderbilt	70-61	Won	(H)	
Feb. 23	South Carolina	53-50	Won	(H)	
Feb. 26	Mississippi State	76-40	Won	(A)	
March 2	Florida *	71-67	Won	(N)	
March 3	LSU *	61-72	Lost	(N)	
March 17	McNeese State **	68-62	Won	(N)	
March 19	#10/10 Green Bay **	65-62	Won	(N)	
	RV/#24 Gonzaga ***	79-62	Won	(N)	
March 27	#3/3 Connecticut ***	* 65-80	Lost	(N)	
! - Game played in Rupp Arena					
* - SEC To	* - SEC Tournament, Nashville, Tenn. (Bridgestone				

- ** NCAA 1st & 2nd Rounds, Ames, Iowa (Hilton Coliseum)
- *** NCAA Regional, Kingston, R.I. (Ryan Center)

2010 11

ı	<u> 2010-1</u>	1			
	Coach: Matthew Mitchell				
	Record: 2	25-9 (11-5 SEC)			
	Nov. 12	Morehead State	82-48	Won	(H)
	Nov. 14	Miami (Ohio)	84-71	Won	(A)
	Nov. 21	#12/12 Notre Dame	81-76	Won	(H)
	Nov. 26	Murray State *	91-59	Won	(N)
	Nov. 27	Southern Miss *	79-60	Won	(A)
	Dec. 5	Louisville	52-78	Lost	(A)
ı	D 7	Tauranaa Tark	77.53	14/	/11





Dec. 11	UT-Chattanooga	79-64	Won	(A)	
Dec. 18	Alabama A&M	84-58	Won	(H)	
Dec. 21	Arkansas Pine Bluff	107-35	Won	(H)	
Dec. 29	Middle Tennessee	81-72	Won	(H)	
Dec. 30	UT-Martin	68-47	Won	(H)	
Jan. 4	#3/3 Duke	48-54	Lost	(A)	
Jan. 6	#25/RV Arkansas	67-78	Lost	(A)	
Jan. 9	Georgia	59-61	Lost	(H)	
Jan. 13	South Carolina	66-48	Won	(H)	
Jan. 16	Mississippi State	72-60	Won	(H)	
Jan. 20	Florida	59-58	Won	(A)	
Jan. 23	Vanderbilt	78-68	Won	(H)	
Jan. 27	Ole Miss	74-68	Won	(A)	
Jan. 30	Alabama	82-69	Won	(A)	
Feb. 3	Auburn	69-38	Won	(H)	
Feb. 7	#4/4Tennessee	67-73	Lost	(H)	
Feb. 10	South Carolina	61-66	Lost	(A)	
Feb. 13	LSU	49-47	Won	(H)	
Feb. 17	Georgia	51-69	Lost	(A)	
Feb. 20	Vanderbilt	80-71	Won	(A)	
Feb. 24	Arkansas	55-54	Won	(H)	
Feb. 27	Auburn	76-62	Won	(A)	
March 4	LSU **	60-58	Won	(N)	
March 5	Vanderbilt **	69-56	Won	(N)	
March 6	#4/4 Tennessee **	65-90	Lost	(N)	
March 19	Hampton ***	66-62 (OT)	Won	(N)	
March 21	#14/14 UNC ***	74-86	Lost	(N)	
* Lady Eagle Thanksgiving Classic (Hattiesburg, Miss.)					
(Ree	(Reed Green Coliseum)				

^{**} SEC Tournament, Nashville, Tenn. (Bridgestone

2009-10

2009-10	U			
Coach: N	latthew Mitchell			
Record: 2	8-8 (11-5 SEC)			
Nov. 13	Boston	92-58	Won	(H)
Nov. 15	Butler	87-66	Won	(H)
Nov. 17	Morehead State	72-55	Won	(A)
Nov. 22	Chattanooga	65-55	Won	(H)
Nov. 25	UC-Santa Barbara	68-54	Won	(A)
Nov. 28	McNeese State	85-50	Won	(H)
Dec. 01	Miami (Ohio)	107-53	Won	(H)
Dec. 04	Cincinnati	68-57	Won	(A)
Dec. 13	Florida A&M	91-39	Won	(H)
Dec. 20	Louisville	101-67	Won	(H)
Dec. 22	UT-Martin	87-47	Won	(H)
Dec. 28	Middle Tennessee	51-57	Lost	(A)
Jan. 1	Mississippi Valley Sta	te 93-48	Won	(H)
Jan. 7	#8/8 Georgia	60-61 (OT)	Lost	(A)
Jan. 10	#17/16 Vanderbilt	63-53	Won	(H)
Jan. 14	South Carolina	71-79	Lost	(A)
Jan. 17	Alabama	88-63	Won	(H)
Jan. 21	Arkansas	69-52	Won	(H)
Jan. 24	Auburn	68-50	Won	(H)
Jan. 28	#18/19 LSU	71-62	Won	(A)
Jan. 31	Mississippi State	69-59	Won	(A)
Feb. 4	Ole Miss	80-66	Won	(H)
Feb. 7	Arkansas	71-57	Won	(A)
Feb. 11	#19/18 Georgia	64-48	Won	(H)
Feb. 14	#RV/No. 22 Vanderbi	ilt 55-68	Lost	(A)
Feb. 18	Florida	77-51	Won	(H)
Feb. 21	South Carolina	71-50	Won	(H)
Feb. 25	#4/4 Tennessee	65-81	Lost	(A)

Feb. 28	Auburn	53-65	Lost	(A)
March 5	Auburn *	65-54	Won	(N)
March 6	Mississippi State *	76-65	Won	(N)
March 7	#4/4 Tennessee *	62-70	Lost	(N)
March 20	Liberty **	83-77	Won	(N)
March 22	#24/25 Michigan St.	** 70-52	Won	(N)
March 28	#4/4 Nebraska ***	76-67	Won	(N)
March 30	#12/12 Oklahoma **	** 68-88	Lost	(N)
* SEC Tou	ırnament, Duluth Ga.			
(The	Arena at Gwinnett Ce	enter)		
** NCAA	1st & 2nd Rounds, Lo	uisville, Ky	' .	
(Free	edom Hall)			
*** NCA/	A Regionals, Kansas Ci	ty, Mo. (Sp	orint Cer	iter)
2000 00	n			

2008-09					
	Coach: Matthew Mitchell				
Record: 1	6-16 (5-9 SEC)				
Nov. 15	Michigan	60-70	Lost	(H)	
Nov. 17	Cincinnati	58-55	Won	(H)	
Nov. 23	George Washington	67-48	Won	(H)	
Nov. 28	Yale*	87-82	Won	(N)	
Nov. 29	Long Island *	46-43	Won	(A)	
Dec. 2	#23/25 Xavier	44-67	Lost	(A)	
Dec. 4	Western Kentucky	57-66	Lost	(A)	
Dec. 6	Furman	74-35	Won	(H)	
Dec. 12	East Tennessee State	e 50-59	Lost	(H)	
Dec. 14	#12/13 Louisville	59-75	Lost	(A)	
Dec. 19	Alabama A&M	65-45	Won	(H)	
Dec. 21	UC-Santa Barbara	69-58	Won	(H)	
Dec. 30	IUPUI	82-60	Won	(H)	
Jan. 1	North Carolina A&T	72-63	Won	(H)	
Jan. 3	Miami (Ohio)	80-55	Won	(A)	
Jan. 8	Tennessee	64-69	Lost	(A)	
Jan. 11	Arkansas	72-63	Won	(H)	
Jan. 15	Alabama	67-57	Won	(A)	
Jan. 18	Mississippi State	45-52	Lost	(H)	
Jan. 25	LSU	56-59	Lost	(H)	
Jan. 29	#12/16 Florida	74-59	Lost	(A)	
Feb. 1	Ole Miss	60-69	Lost	(A)	
Feb. 5	South Carolina	61-47	Won	(H)	
Feb. 8	#20/22 Vanderbilt	62-72	Lost	(H)	
Feb. 12	#5/4 Auburn	69-81	Lost	(A)	
Feb. 19	#13/19 Tennessee	66-56	Won	(H)	
Feb. 22	LSU	56-57	Lost	(A)	
Feb. 26	Georgia	57-61	Lost	(H)	
March 1	South Carolina	70-53	Won	(A)	
March 5	Georgia **	64-82	Lost	(N)	
	•	81-76 (OT)	Won	(H)	
March 22	: Wisconsin ***	45-49	Lost	(A)	
•	ırd LaGuardia Turkey	•		N.Y.)	
- We	 Wellness, Recreation and Athletic Center 				
** SEC To	** SEC Tournament (North Little Rock, Ark.)				
	el Arena				
*** WNI	Tournament (Campi	us Sites)			

<u>2007-08</u>

Coach: Matthew Mitchell Record: 17-16 (8-6 SEC) Nov. 10 USC-Upstate

Nov. 18 Florida Atlantic

Nov. 23 Minnesota *

Nov. 24 #21/22 Texas *

Nov. 25 Lipscomb *

Nov. 14 #14/12 George Wash. 65-75

Won (H)

Lost

Won

Lost

Lost

Won

61-53

80-92

60-72

76-55

Western Kentucky ! 74-78 (OT) Lost

(A) (H)

(N)

(N)

(H)

Feb. 8

Ole Miss

Dec. 4	William & Mary	75-44	Won	(H)	
Dec. 8	Michigan	59-63	Lost	(A)	
Dec. 20	Louisville!	65-80	Lost	(A)	
Dec. 28	#23 Old Dominion	62-71	Lost	(H)	
Dec. 30	South Alabama	66-56	Won	(A)	
Jan. 1	Xavier	46-51	Lost	(H)	
Jan. 7	Wofford	67-57	Won	(H)	
Jan. 10	Florida	60-58	Won	(H)	
Jan. 13	Mississippi State	64-60	Won	(A)	
Jan. 17	#2 Tennessee	40-65	Lost	(A)	
Jan. 20	#20/18 Auburn	62-55	Won	(H)	
Jan. 24	South Carolina	66-62	Won	(A)	
Jan. 27	#9 LSU !	46-72	Lost	(H)	
Jan. 31	#17/14 Georgia	47-44	Won	(A)	
Feb. 3	#2 Tennessee	51-79	Lost	(A)	
Feb. 7	Ole Miss!	59-54	Won	(H)	
Feb. 14	#25 Vanderbilt	49-66	Lost	(A)	
Feb. 17	Alabama	64-44	Won	(H)	
Feb. 21	#6 LSU	48-52	Lost	(A)	
Feb. 24	Arkansas	59-56	Won	(A)	
March 2	South Carolina!	57-65	Lost	(H)	
March 7	#23/21 Georgia **	57-50	Won	(N)	
March 8	#7/6 LSU **	49-66	Lost	(N)	
March 21	. Middle Tennessee **	**68-66 (0	OT)Won	(H)	
March 26	James Madison ***	84-76	Won	(H)	
March 30) Marquette ***	64-69	Lost	(H)	
* Rainbo	w Wahine Classic (Hor	olulu, Ha	waii)		
- Sta	- Stan Sheriff Center				
** SEC To	** SEC Tournament (Nashville, Tenn.)				
- Sor	nmet Center	-			
*** \ \ / \ \	*** MANUT Tournament / ovington // \ Mamorial				

^{***} WNIT Tournament (Lexington, Ky.) – Memorial Coliseum

MICKIE DEMOSS

Overall Record at UK: 71-56 (2003-07)

2006-07	2006-07				
Coach: M	ickie DeMoss				
Record: 2	0-14 (6-8 SEC)				
Nov. 10	Washington State *	80-51	Won	(H)	
Nov. 12	Indiana *	51-54	Lost	(H)	
Nov. 18	Old Dominion	69-55	Won	(A)	
Nov. 24	Delaware **	70-86	Lost	(N)	
Nov. 25	Southern Illinois **	78-59	Won	(N)	
Nov. 29	Detroit	79-44	Won	(H)	
Dec. 3	#19 Louisville	75-83	Lost	(A)	
Dec. 8	Alabama State	75-46	Won	(H)	
Dec. 17	Arkansas-Pine Bluff	! 83-46	Won	(H)	
Dec. 19	Mississippi Valley Sta	ate 84-37	Won	(H)	
Dec. 21	Southern	70-44	Won	(H)	
Dec. 29	Kent State ***	82-47	Won	(N)	
Dec. 30	Memphis ***	86-51	Won	(N)	
Jan. 2	Texas-Pan American	n 77-45	Won	(H)	
Jan. 4	South Carolina	59-55	Won	(H)	
Jan. 6	#7/8 Ohio State	51-53	Lost	(A)	
Jan. 11	Alabama	63-62	Won	(A)	
Jan. 14	Ole Miss	65-67 (OT)	Lost	(H)	
Jan. 18	#8 LSU	58-76	Lost	(A)	
Jan. 21	Auburn	68-65	Won	(A)	
Jan. 25	Mississippi State!	75-83 (2OT)	Lost	(H)	
Jan. 28	South Carolina	56-66	Lost	(A)	
Feb. 1	#15 Vanderbilt	62-63	Lost	(H)	
Feb. 4	Florida	84-74	Won	(H)	

69-61

Won (A)

^{***} NCAA 1st & 2nd Rounds, Albuquerque, N.M. (The Pit/University Arena)

^{! -} Played in Rupp Arena



Feb. 11	#3 Tennessee	62-84	Lost	(A)	
Feb. 15	#11/12 Georgia!	72-82 (OT)	Lost	(H)	
Feb. 18	Arkansas!	87-60	Won	(H)	
Feb. 25	Florida	79-83	Lost	(A)	
March 1	Arkansas ****	72-57	Won	(N)	
March 2	#10/12 Georgia ***	* 40-72	Lost	(N)	
March 15	Oakland *****	65-56	Won	(A)	
March 19	Ball State *****	85-82	Won	(A)	
March 22	Wisconsin ****	61-67	Lost	(A	
* Momon's Sports Foundation Tournament					

- * Women's Sports Foundation Tournament (Lexington, Ky.) - Memorial Coliseum
- ** Odwalla Classic (San Francisco, Calif.)
 - War Memorial Gymnasium
- *** Wells Fargo New Year's Classic
- (San Antonio, Texas) USTA Convocation Center
 **** SEC Tournament (Duluth, Ga.) Gwinnett Center
- ***** WNIT(Campus Sites)
- ! Played in Rupp Arena

2005-06

Coach: Mickie DeMoss Record: 22-9 (9-5 SEC)

Nov. 18	IUPUI	81-52	Won	(H)
Nov. 22	Stetson	84-38	Won	(H)
Nov. 25	Indiana State *	68-58	Won	(N)
Nov. 26	Hofstra *	67-54	Won	(N)
Dec. 1	Florida Internationa	l 71-56	Won	(H)
Dec. 6	North Carolina A&T	71-40	Won	(H)
Dec. 8	Georgetown	63-47	Won	(H)
Dec. 10	Detroit	74-65	Won	(A)
Dec. 18	#3 LSU	36-66	Lost	(H)
Dec. 22	Tennessee State	105-45	Won	(H)
Dec. 28	Louisville!	55-64	Lost	(H)
Dec. 31	Wake Forest	77-82	Lost	(A)
Jan. 2	Bowling Green St.	66-62 (OT)	Won	(H)
Jan. 8	South Carolina	72-60	Won	(H)
Jan. 12	#RV/24 Florida	80-65	Won	(A)
Jan. 15	Georgia Tech **	66-62	Won	(A)
Jan. 19	Auburn!	57-71	Lost	(H)
Jan. 22	Ole Miss	81-75	Won	(A)
Jan. 26	#1/3 Tennessee!	66-63	Won	(H)
Feb. 2	#14 Georgia	57-91	Lost	(A)
Feb. 5	Florida	61-68	Lost	(H)
Feb. 9	South Carolina	75-71	Won	(A)
Feb. 12	Arkansas	79-50	Won	(A)
Feb. 16	Ole Miss	65-61	Won	(H)
Feb. 19	Mississippi State	51-46	Won	(A)
Feb. 23	#23/24 Vanderbilt	55-72	Lost	(A)
Feb. 26	Alabama!	80-60	Won	(H)
March 2	#23/RV Florida ***	88-70	Won	(N)
March 3	#3 LSU ***	52-79	Lost	(N)
	Chattanooga ****	69-59	Won	(N)
March 20	#16/17 Michigan St.	****63-67	Lost	(

- * Pepperdine Tournament (Malibu, Calif.)
 - Firestone Fieldhouse
- ** Russell Athletic Shootout (Duluth, Ga.)
 - Gwinnett Center
- *** SEC Tournament (North Little Rock, Ark.)
 - Alltel Arena
 - **** NCAA First and Second Rounds (Rosemont,
- III.) Allstate Arena
- ! Played in Rupp Arena

2004-05

Coach: Mickie DeMoss

Record: 18-16 (4-10 SEC)					
Nov. 19	Butler	82-44	Won	(H)	
Nov. 21	Florida A&M	84-55	Won	(H)	
Nov. 25	Oregon St. &	73-70	Won	(N)	
Nov. 26	South Dakota St. &	55-57	Lost	(N)	
Nov. 27	#17/18 Rutgers &	60-75	Lost	(N)	
Dec. 1	Northwestern	70-63	Won	(A)	
Dec. 5	Louisville	49-66	Lost	(A)	
Dec. 10	Charleston So.	89-33	Won	(H)	
Dec. 12	Marshall	73-55	Won	(A)	
Dec. 18	UAB	90-60	Won	(H)	
Dec. 21	Nicholls State!	106-51	Won	(H)	
Dec. 28	Xavier	67-75	Lost	(A)	
Dec. 30	Wake Forest!	66-61	Won	(H)	
Jan. 2	St. Francis (Penn.)	85-73	Won	(H)	
Jan. 4	Longwood	79-41	Won	(H)	
Jan. 9	Alabama	63-69 (OT)	Lost	(A)	
Jan. 13	#18 Georgia!	71-63	Won	(H)	
Jan. 16	Ole Miss	70-63	Won	(H)	
Jan. 20	Mississippi St.	59-72	Lost	(A)	
Jan. 23	#7/9 Tennessee	49-67	Lost	(A)	
Jan. 27	#23/21 Vanderbilt	67-73	Lost	(H)	
Jan. 30	South Carolina	66-50	Won	(H)	
Feb. 6	#18/19 Georgia	64-68	Lost	(A)	
Feb. 10	Florida	59-70	Lost	(H)	
Feb. 13	Auburn	50-65	Lost	(A)	
Feb. 17	#1 LSU	58-81	Lost	(A)	
Feb. 20	Mississippi State	55-71	Lost	(A)	
Feb. 24	South Carolina	47-60	Lost	(A)	
Feb. 27	Arkansas	73-67	Won	(H)	
March 3	Auburn *	57-62	Lost	(N)	
March 18	Eastern Michigan **	79-68	Won	(H)	
March 20	Chattanooga **	91-54	Won	(H)	

67-62

75-80 (2OT) Lost

88-90 (2OT) Lost

Won

(H)

Jan. 19

Jan. 23

Jan. 26

Feb. 2

Feb. 6

Feb. 9

Feb. 13

Feb. 16

Feb. 20

Feb. 23

Feb. 27

March 2

2003-04

Feb. 1

Ole Miss

March 24 Xavier **

March 28 West Virginia **

& Paradise Jam (St. Thomas, Virgin Islands)

* SEC Tournament (Greenville, S.C.) - BiLo Center

** WNIT (Lexington, Ky.) - Memorial Coliseum

Coach: Mickie DeMoss Record: 11-17 (3-11 SEC)

! - Played in Rupp Arena

Necoru. 1	11-17 (3-11 300)			
Nov. 21	IPFW	79-59	Won	(H)
Nov. 23	Northwestern	67-60	Won	(H)
Nov. 25	#13 North Carolina	! 59-75	Lost	(H)
Nov. 28	Duquesne *	90-83	Won	(N)
Nov. 29	San Francisco *	59-67	Lost	(A)
Dec. 3	Louisville!	84-80 (OT)	Won	(H)
Dec. 10	Xavier	60-75	Lost	(H)
Dec. 13	Temple	82-86 (OT)	Lost	(A)
Dec. 20	Miami (Ohio)	64-58	Won	(A)
Dec. 22	Western Kentucky	76-63	Won	(A)
Dec. 30	Austin Peay	82-56	Won	(H)
Jan. 2	Cincinnati	52-60	Lost	(A)
Jan. 6	High Pt.	83-45	Won	(H)
Jan. 8	#22 Vanderbilt	57-65	Lost	(A)
Jan. 11	#12/9 Georgia	53-74	Lost	(H)
Jan. 18	#14 LSU	69-70	Lost	(H)
Jan. 22	Mississippi State	67-80	Lost	(A)
Jan. 25	South Carolina	75-61	Won	(A)
Jan. 29	#1 Tennessee	72-81	Lost	(H)

Feb. 5	#19/22 Auburn	54-71	Lost	(H)
Feb. 8	#24/RV Florida	56-76	Lost	(A)
Feb. 15	Mississippi State	41-54	Lost	(H)
Feb. 19	Arkansas	58-69	Lost	(A)
Feb. 22	Alabama	62-59	Won	(H)
Feb. 26	South Carolina	71-54	Won	(H)
Feb. 29	#19/15 Georgia	62-73	Lost	(A)

Lost

(N)

- March 4 #19/RV Vanderbilt ** 41-60 * Odwalla Classic (San Francisco, Calif)
 - War Memorial Gym
- ** SEC Tournament (Nashville, Tenn.)
 - Gaylord Entertainment Center
- ! Played in Rupp Arena

BERNADETTE MATTOX

Overall Record: 91-135 (1995-2003)

2002-03

Coach: Bernadette Mattox

Record: 11-16 (4-10 SEC) Captain: Rita Adams

Vanderbilt

Ole Miss

Georgia

Auburn

Vanderbilt

Arkansas

Alabama

Tennessee

South Carolina

Mississippi State

South Carolina

Nov. 25	Southern Illinois	79-53	Won	(H)
Nov. 29	Pacific *	77-61	Won	(N)
Nov. 30	Washington *	56-88	Lost	(A)
Dec. 4	Evansville	66-70	Lost	(A)
Dec. 7	Western Kentucky	83-88	Lost	(H)
Dec. 14	Hawaii **	59-70	Lost	(A)
Dec. 15	Long Island **	72-64	Won	(N)
Dec. 21	Miami (Ohio)	108-102 (OT)	Won	(H)
Dec. 23	Morris Brown	106-32	Won	(H)
Dec. 31	Cincinnati	69-67	Won	(H)
Jan. 2	Marshall!	75-42	Won	(H)
Jan. 5	Louisville	62-86	Lost	(A)
Jan. 12	Alabama	59-55	Won	(H)
Jan. 16	LSU	39-82	Lost	(A)

50-84

83-66

59-71

46-49

56-63 (OT)

63-85

60-70

46-96

49-47

73-71 (2OT)

51-97

69-84

Lost

Won

Lost

Lost

Lost

Lost

Lost

Won

Lost

Lost

(A)

(H)

(A)

(H)

(A)

(H)

(H)

(A)

(H)

(A)

(A)

(H)

- March 6 Auburn *** 62-68 Lost (N)
 * Seattle Times Husky Classic (Seattle, Wash.) -Bank of America
- ** Hawaii Invitational (Honolulu, Hawaii) Stan Sheriff Center
- *** SEC Tournament (North Little Rock, Ark.) Alltel Arena
- ! Played in Rupp Arena

2001-02

Coach: Bernadette Mattox

Record: 9-20 (1-13 SEC)

Captains: LaTonya McDole and Niecee Patterson					
Nov. 17	Temple	64-55	Won	(H)	
Nov. 23	Sam Houston State *	100-55	Won	(N)	
Nov. 24	Memphis *	55-63	Lost	(A)	
Nov. 28	North Carolina	64-102	Lost	(A)	
Dec. 1	Miami (Fla.)	60-57	Won	(H)	
Dec. 5	Miami (Ohio)	64-73	Lost	(A)	



Dec. 8	Western Kentucky	79-84	Lost	(A)
Dec. 16	Virginia Commonwealth	66-61	Won	(A)
Dec. 19	Louisville	72-53	Won	(H)
Dec. 22	Evansville	72-78	Lost	(H)
Dec. 28	Southern Miss **	59-44	Won	(N)
Dec. 29	Lafayette **	83-60	Won	(N)
Jan. 3	Mississippi State	54-59	Lost	(H)
Jan. 6	Alabama	63-62	Won	(A)
Jan. 10	Vanderbilt	54-71	Lost	(A)
Jan. 13	Auburn	66-70	Lost	(H)
Jan. 17	Arkansas	64-76	Lost	(A)
Jan. 20	South Carolina	49-78	Lost	(A)
Jan. 24	LSU	59-75	Lost	(H)
Jan. 27	Alabama	58-61	Lost	(H)
Feb. 3	Georgia	50-76	Lost	(H)
Feb. 7	Ole Miss	66-76	Lost	(A)
Feb. 10	South Carolina	73-74	Lost	(H)
Feb. 14	Florida	59-81	Lost	(A)
Feb. 19	Cincinnati	57-73	Lost	(A)
Feb. 21	Vanderbilt	57-73	Lost	(H)
Feb. 24	Tennessee	64-89	Lost	(A)
Feb. 28	Mississippi State ***	75-72	Won	(N)
March 1	LSU ***	62-74	Lost	(N)
* Lady Tiger Classic (Memphis Tenn) - Elma Roane Fieldhouse				

^{*} Lady Tiger Classic (Memphis, Tenn.) - Elma Roane Fieldhouse ** Blue Sky Restaurant Group Classic (Hanover, N.H.)

European Tour May 2001 • 5-0

W, 87-56	Nice University Club (Nice, France)	May 9
W, 85-69	Lyon A.L.G.M (Lyon, France)	May 10
W, 59-44	Sion Helios BBC (Montreaux, Switzerland)	May 12
W, 87-50	Fribourg BBC (Fribourg, Switzerland)	May 13
0W, 78-59	Sceaux (Paris, France)	May 15

2000-01

Coach: Bernadette Mattox				
-21 (2-12 SEC)				
LaTonya McDole				
Miami (Ohio)	77-71	Won	(H)	
Missouri *	51-86	Lost	(N)	
Houston *	77-78	Lost	(N)	
IUPUI	76-75	Won	(H)	
Purdue	67-87	Lost	(H)	
Xavier	62-80	Lost	(A)	
Louisville	57-63	Lost	(A)	
Fla. International **	60-58	Won	(A)	
Miami (Fla.)	59-74	Lost	(A)	
Cincinnati ***	38-57	Lost	(N)	
Florida Atlantic	112-71	Won	(H)	
Auburn	40-73	Lost	(A)	
Florida	48-85	Lost	(H)	
Vanderbilt	61-91	Lost	(H)	
Arkansas	50-69	Lost	(A)	
LSU	64-87	Lost	(A)	
Tennessee	38-110	Lost	(H)	
Alabama	71-64	Won	(H)	
Tennessee	39-83	Lost	(A)	
Va. Commonwealth	57-67	Lost	(H)	
Arkansas	78-84	Lost	(H)	
South Carolina	62-70	Lost	(A)	
Georgia	58-91	Lost	(A)	
	-21 (2-12 SEC) -aTonya McDole Miami (Ohio) Missouri * Houston * IUPUI Purdue Xavier Louisville Fla. International ** Miami (Fla.) Cincinnati *** Florida Atlantic Auburn Florida Vanderbilt Arkansas LSU Tennessee Alabama Tennessee Va. Commonwealth Arkansas South Carolina	### Commonwealth ### Commonwe	-21 (2-12 SEC) -aTonya McDole Miami (Ohio) 77-71 Won Missouri * 51-86 Lost Houston * 77-78 Lost IUPUI 76-75 Won Purdue 67-87 Lost Xavier 62-80 Lost Louisville 57-63 Lost Fla. International ** 60-58 Won Miami (Fla.) 59-74 Lost Cincinnati *** 38-57 Lost Florida Atlantic 112-71 Won Auburn 40-73 Lost Florida 48-85 Lost Vanderbilt 61-91 Lost Arkansas 50-69 Lost LSU 64-87 Lost Tennessee 38-110 Lost Alabama 71-64 Won Tennessee 39-83 Lost Va. Commonwealth 57-67 Lost Arkansas 78-84 Lost South Carolina 62-70 Lost	

Feb. 18	South Carolina	61-59	Won	(H)
Feb. 22	Ole Miss	54-75	Lost	(H)
Feb. 25	Mississippi State	66-74	Lost	(A)
March 1	LSU ****	57-72	Lost	(N)
* Pepperdine Classic (Malibu, Calif.) - Firestone Fieldhouse				

^{**} Baptist Health Systems Women's Fab Four Classic (Miami, Fla.) - Golden Panther Arena

1999-2000

Coach: Bernadette Matto	X
Record: 15-14 (5-9 SEC)	

Captains: Tiffany Wait and Erica Jackson

Nov. 19	Austin Peay	88-52	Won	(A
Nov. 22	Miami (Ohio)	77-39	Won	(A)
Nov. 24	Connecticut *	62-68	Lost	(A)
Nov. 26	Clemson *	65-70	Lost	(N)
Dec. 1	Western Kentucky	75-48	Won	(H)
Dec. 6	New Mexico	62-52	Won	(A)
Dec. 11	Liberty	69-57	Won	(A)
Dec. 18	Purdue **	40-48	Lost	(N)
Dec. 22	Cincinnati	68-62	Won	(A)
Dec. 28	Tennessee-Martin	93-55	Won	(H)
Dec. 31	Xavier	67-68	Lost	(H)
Jan. 3	Winthrop	94-39	Won	(H)
Jan. 6	Auburn	71-69	Won	(H)
Jan. 10	Florida	72-58	Won	(A)
Jan. 13	Vanderbilt	55-60 (OT)	Lost	(A)
Jan. 16	Arkansas	68-60	Won	(H)
Jan. 20	LSU	59-66	Lost	(H)
Jan. 23	Tennessee	65-71	Lost	(H)
Jan. 27	Alabama	67-68	Lost	(A)
Jan. 30	Tennessee	48-77	Lost	(A)
Feb. 6	Arkansas	70-83	Lost	(A)
Feb. 13	South Carolina	73-71	Won	(H)
Feb. 17	Georgia	69-73	Lost	(H)
Feb. 20	South Carolina	51-64	Lost	(A)
Feb. 22	Louisville	75-65	Won	(H)
Feb. 24	Ole Miss	59-57	Won	(A)
Feb. 27	Mississippi State	46-63	Lost	(H)
March 2	Alahama ***	67-63	Won	(N

March 3 Georgia *** 45-63 Lost * Coaches vs. Cancer Challenge (Hartford, Conn.) - Hartford ** Boilermaker Blockbuster (Indianapolis, Ind.) - Conseco

1998-99

Record: 21-11 (7-7 SEC) Captains: Tiffany Wait and Jave Barnes

Coach: Bernadette Mattox

Captairis.	captains. Tillany Wait and Jaye Barries				
Nov. 15	Austin Peay	88-71	Won	(H)	
Nov. 19	Ohio State	92-84 (OT)	Won	(A)	
Nov. 22	Tennessee-Martin	90-60	Won	(A)	
Nov. 27	Louisville *	73-62	Won	(N)	
Nov. 28	Hawaii *	66-57	Won	(A)	
Nov. 29	UCLA *	54-64	Lost	(N)	
Dec. 6	Auburn	68-62	Won	(A)	
Dec. 9	Miami (Ohio)	76-56	Won	(H)	
Dec. 12	Liberty	76-80	Lost	(H)	
Dec. 19	Eastern Illinois **	90-71	Won	(N)	
Dec. 20	Wichita State **	58-51	Won	(A)	
Dec. 28	Cincinnati	70-59	Won	(H)	

Jan. 3	Florida	63-77	Lost	(H)	
Jan. 7	Vanderbilt	70-69	Won	(H)	
Jan. 10	Ole Miss	57-60	Lost	(A)	
Jan. 14	LSU	59-67	Lost	(A)	
Jan. 17	Tennessee	60-98	Lost	(A)	
Jan. 20	Louisville	69-56	Won	(A)	
Jan. 24	Alabama	76-72	Won	(H)	
Jan. 28	Florida	80-70	Won	(A)	
Jan. 31	Arkansas	69-74 (OT)	Lost	(A)	
Feb. 4	Auburn	67-68	Lost	(H)	
Feb. 7	Georgia	80-76	Won	(H)	
Feb. 11	South Carolina	78-76	Won	(A)	
Feb. 14	Mississippi State	78-83	Lost	(A)	
Feb. 16	Eastern Kentucky	87-47	Won	(A)	
Feb. 21	South Carolina	93-65	Won	(H)	
Feb. 25	Ole Miss ***	75-59	Won	(N)	
Feb. 26	LSU ***	81-71	Won	(N)	
Feb. 27	Georgia ***	62-68	Lost	(N)	
March 13	Nebraska ****	98-92	Won	(N)	
March 15	UCLA ****	63-87	Lost	(N)	
* Rainbow	* Rainbow Wahine Classic (Honolulu, Hawaii)				
** \ \ / : - - :	Chara Charles Charact	(VAI) alaita IV.a.a	١.		

^{**} Wichita State Shocker Shootout (Wichita, Kan.)

1997-98

Coach: Bernadette Mattox

Record: 13-15 (5-9 SEC)

Kecora: 13-	-12 (2-3 2EC)			
Captains: Ja	aye Barnes, Tiffany Wait	t and Natalie	Martinez	
Nov. 18	Indiana	71-84	Lost	(A)
Nov. 21	Southwest Missouri	54-74	Lost	(A)
Nov. 25	Michigan State	57-71	Lost	(A)
Nov. 28	Illinois Chicago *	60-46	Won	(N)
Nov. 29	Nebraska *	59-68	Lost	(A)
Dec. 3	Ohio State	68-51	Won	(H)
Dec. 6	Dayton	73-69	Won	(H)
Dec. 8	Western Kentucky	66-64 (OT)	Won	(A)
Dec. 14	Auburn	68-67	Won	(H)
Dec. 20	Miami (Ohio)	71-64	Won	(A)
Dec. 28	UMass **	57-51	Won	(N)
Dec. 29	Northeastern **	76-39	Won	(N)
Jan. 4	Florida	58-100	Lost	(A)
Jan. 7	Vanderbilt	54-64	Lost	(A)
Jan. 10	Ole Miss	49-76	Lost	(H)
Jan. 14	LSU (Cincinnati)	74-71 (OT)	Won	(H)
Jan. 18	Tennessee	65-93	Lost	(H)
Jan. 21	Louisville \$	62-80	Lost	(H)
Jan. 24	Alabama	56-62	Lost	(A)
Jan. 28	Florida	63-70	Lost	(H)
Jan. 31	Arkansas	79-63	Lost	(H)
Feb. 4	Auburn	53-48	Won	(A)
Feb. 8	South Carolina	87-73	Won	(H)
Feb. 11	Georgia	46-87	Lost	(A)
Feb. 15	Mississippi State	71-62	Won	(H)
Feb. 17	Eastern Kentucky	76-60	Won	(H)
Feb. 21	South Carolina	65-67	Lost	(A)
Feb. 26	Mississippi State ***	48-67	Lost	(N)
* Nebraska	Cable Vision Classic (Line	coln. Neb.)		

^{*} Nebraska CableVision Classic (Lincoln, Neb.)

⁻ Edward Leede Arena

^{***} SECTournament (Nashville, Tenn.) - Gaylord Entertainment Center

^{***} Louisville, Ky. (double-header with UK Men vs. Indiana) **** SEC Tournament (Memphis, Tenn.) - The Pyramid

Fieldhouse

^{***} SEC Tournament (Chattanooga, Tenn.) - UTC Arena

^{***} SEC Tournament (Chattanooga, Tenn.)

^{****} NCAA Tournament (Los Angeles, Calif.)

^{**} Citizen's Bank Dartmouth Classic (Hanover, N.H.)

^{***} SEC Tournament (Columbus, Ga.)

^{\$ -} Played in Louisville - Freedom Hall (Double-header w/ UK men's team)







1996-9)7			
Coach: Be	rnadette Mattox			
Record: 8	-19 (2-10 SEC)			
Nov. 22	Michigan *	54-68	Lost	(N)
Nov. 23	Western Michigan *	61-44	Won	(A)
Nov. 27	Michigan State	50-76	Lost	(H)
Nov. 30	Dayton	53-55	Lost	(A)
Dec. 4	Ohio State	66-84	Lost	(A)
Dec. 7	Toledo	54-80	Lost	(A)
Dec. 13	Miami (Ohio)	71-63	Won	(H)
Dec. 15	Indiana	62-74	Lost	(H)
Dec. 22	Southwest Missouri	64-58	Won	(H)
Dec. 29	Alaska-Anchorage **	76-41	Won	(N)
Dec. 30	Villanova **	63-54	Won	(A)
Jan. 2	Ole Miss	52-83	Lost	(A)
Jan. 5	LSU	63-73	Lost	(A)
Jan. 8	Vanderbilt	54-65	Lost	(H)
Jan. 12	Tennessee	61-84	Lost	(A)
Jan. 14	Western Kentucky	79-73	Won	(H)
Jan. 22	Alabama #	62-78	Lost	(N)
Jan. 25	Arkansas	55-88	Lost	(A)
Jan. 29	South Carolina	59-68	Lost	(A)
Feb. 2	Auburn	59-60	Lost	(H)
Feb. 5	Eastern Kentucky	62-67	Lost	(A)
Feb. 8	Georgia	62-80	Lost	(H)
Feb. 13	Florida	53-77	Lost	(H)
Feb. 16	Mississippi State	74-57	Won	(A)
Feb. 18	Louisville	52-64	Lost	(A)
Feb. 22	South Carolina	76-52	Won	(H)
Feb. 28	Arkansas ***	60-71	Lost	(N)
* Westerr	n Michigan Tournament (K	alamazzo, N	1ich)	
	va Wildcat Classic (Villano			
*** SEC T	ournament (Chattanooga,	Tenn.)		
# Dla a d :	- Cinning and Ohio Divent			

Played in Cincinnati, Ohio - Riverfront Coliseum

1995-96

Feb. 17

Feb. 19

Feb. 24

Feb. 27

Louisville

Mississippi State

South Carolina

Eastern Kentucky

Coach: Bornadotto Mattoy

Coach: Bernadette Mattox							
Record: 8-19 (2-9 SEC)							
Captains: Christina Jansen and Julie Swarens-Beickman							
Nov. 24	UNC-Asheville *	98-76	Won	(H)			
Nov. 25	Toledo *	88-76	Won	(H)			
Nov. 29	Ohio State	67-77	Lost	(H)			
Dec. 1	Loyola (Md.) **	67-54	Won	(N)			
Dec. 2	Northwestern **	42-78	Lost	(A)			
Dec. 5	Western Kentucky	61-81	Lost	(A)			
Dec. 8	Indiana #	64-71	Lost	(N)			
Dec. 16	Florida ##	46-69	Lost	(N)			
Dec. 21	Syracuse ###	83-63	Won	(N)			
Dec. 23	Miami (Ohio)	62-71	Lost	(A)			
Dec. 29	Duke ***	54-73	Lost	(N)			
Dec. 30	N.C. State ***	62-66	Lost	(N)			
Jan. 3	Ole Miss	60-68	Lost	(H)			
Jan. 7	LSU	52-62	Lost	(H)			
Jan. 11	Vanderbilt	53-58	Lost	(A)			
Jan. 14	Tennessee	45-60	Lost	(H)			
Jan. 20	Alabama	51-66	Lost	(A)			
Jan. 24	South Carolina	53-66	Lost	(H)			
Jan. 28	Arkansas	69-65	Won	(H)			
Feb. 7	Marshall	66-72	Lost	(A)			
Feb. 10	Auburn	46-88	Lost	(A)			
Feb. 13	Georgia	55-75	Lost	(A)			

March 1	Auburn ****	43-58	Lost	(N)			
* UK Invitational Tournament (Lexington, Ky.)							
** Northwestern Inv. Tournament (Evanston, III.)							
*** Big Fo	ur Classic (Greensboro	, N.C.)					
**** SEC Tournament (Chattanooga, Tenn.)							
# Played in Lafayette, Ind Mackey Arena							
## Played in Orlando, Fla Orlando Arena							
### Played	### Played in Cincinnati, Ohio - Riverfront Coliseum						

SHARON FANNING

Overall Record: 134-97

(1987-95)

100/ 05	

Coach: Sharon	Fanning
Record: 14-14	(4-7 SEC)

Captains:	Stacey Reed, Karri Koa	ch and Stephan	ie Baker	
Nov. 25	UMass *	73-55	Won	(H)
Nov. 26	St. John's *	67-54	Won	(H)
Dec. 1	Detroit	71-48	Won	(H)
Dec. 4	Ohio State	59-75	Lost	(A)
Dec. 7	Indiana	60-65	Lost	(A)
Dec. 11	Western Kentucky	48-64	Lost	(H)
Dec. 17	Ole Miss	58-66	Lost	(A)
Dec. 19	Memphis	71-81	Lost	(A)
Dec. 28	UCLA	65-74	Lost	(A)
Dec. 31	Cal StNorthridge	74-52	Won	(A)
an. 4	Florida!	63-55	Won	(H)
an. 7	South Carolina	85-67	Won	(H)
an. 11	Louisville	76-77 (OT)	Lost	(A)
an. 15	Mississippi State	65-53	Won	(A)
an. 17	Cincinnati	52-49	Won	(A)
an. 22	Georgia	57-68	Lost	(H
an. 26	Vanderbilt	53-82	Lost	(H)
an. 29	Auburn	62-73	Lost	(H
eb. 1	UNC-Asheville	70-55	Won	(A
eb. 4	Arkansas	56-62	Lost	(A
eb. 8	Marshall	91-58	Won	(H
eb. 11	Alabama	62-68	Lost	(H
eb. 15	Morehead State	78-49	Won	(H)
eb. 19	Tennessee	41-67	Lost	(A)
eb. 22	Eastern Kentucky	80-67	Won	(H
eb. 25	LSU	63-49	Won	(A
March 3	Auburn **	75-51	Won	(N
March 4	Tennessee **	62-74	Lost	(N

- * Lady Kat Invitational (Lexington, Ky.)
- ** SEC Tournament (Chattanooga, Tenn.)
- ! Played in Rupp Arena

1993-94

Won

Lost

Won

78-60

74-66

65-76

68-62

(H)

(H)

(A)

(H)

Coach: Sharon Fanning Record: 17-11 (5-6 SEC)

Captains: Tedra Eberhart, Jennifer Gray, Kayla Campbell and

Christe J	ordan			
Nov. 26	Marist *	96-65	Won	(H)
Nov. 27	Georgetown *	87-82	Won	(H)
Dec. 1	Detroit	82-76	Won	(A)
Dec. 4	Memphis State	91-63	Won	(H)
Dec. 7	Indiana	74-86	Lost	(H)
Dec. 10	Western Kentucky	77-82 (OT)	Lost	(A)
Dec. 18	Ole Miss	47-51	Lost	(H)
Dec. 21	Ohio State	81-94	Lost	(H)
Dec. 29	Central Florida **	87-45	Won	(A)
Dec. 30	Florida State **	58-55	Won	(N)
Dec. 31	North Carolina **	75-80 (OT)	Lost	(N)

Jan. 4	Florida	64-81	Lost	(A)
Jan. 8	South Carolina	82-63	Won	(A)
Jan. 12	Vanderbilt	56-83	Lost	(A)
Jan. 16	Mississippi State	81-79	Won	(H)
Jan. 19	Louisville	95-62	Won	(H)
Jan. 23	Georgia	71-70	Won	(A)
Jan. 29	Auburn	61-75	Lost	(A)
Feb. 1	Eastern Kentucky	99-75	Won	(H)
Feb. 5	Arkansas	81-60	Won	(H)
Feb. 8	Cincinnati	86-56	Won	(H)
Feb.13	Alabama	82-96	Lost	(A)
Feb. 16	Marshall	66-43	Won	(A)
Feb. 18	Tennessee	89-95 (OT)	Lost	(H)
Feb. 23	Murray State	74-67	Won	(A)
Feb. 26	LSU	89-71	Won	(H)
March 4	South Carolina ***	83-80	Won	(N)
March 5	Vanderbilt ***	67-72	Lost	(N)
* Lady Kat	Invitational (Lexington,	Ky.)		
** Control	Florida Holiday Classic	Orlando Fla \		

- Central Florida Holiday Classic (Orlando, Fla.)
- *** SEC Tournament (Chattanooga, Tenn.)

1992-93

Coach: Sharon Fanning

Record: 18-10 (5-6 SEC)

Captains: Cathy Proctor, Mia Daniel and Jocelyn Mills

Dec. 1	Marshall	79-44	Won	(H)
Dec. 4	Murray State *	89-55	Won	(H)
Dec. 5	Connecticut *	75-54	Won	(H)
Dec. 9	South Carolina	76-55	Won	(H)
Dec. 11	UNC-Charlotte **	54-57	Lost	(N)
Dec. 12	West Virginia **	73-63	Won	(N)
Dec. 19	Oklahoma State ***	57-61	Lost	(N)
Dec. 20	Chicago State ***	95-33	Won	(N)
Dec. 28	Bradley	78-49	Won	(A)
Dec. 31	Kansas	71-61	Won	(H)
Jan. 4	Mississippi State	73-53	Won	(A)
Jan. 6	Louisville	58-53	Won	(A)
Jan. 10	Georgia	69-60	Won	(H)
Jan. 13	Morehead State	66-38	Won	(H)
Jan. 16	Auburn	49-52	Lost	(H)
Jan. 19	Western Kentucky	62-60	Won	(H)
Jan. 23	Arkansas	43-45	Lost	(A)
Jan. 26	Butler	83-76	Won	(A)
Jan. 31	Alabama	77-73	Won	(H)
Feb. 6	Tennessee	61-85	Lost	(A)
Feb. 10	Cincinnati	69-72	Lost	(A)
Feb. 13	LSU	72-65	Won	(A)
Feb. 18	Eastern Kentucky	74-56	Won	(H)
Feb. 20	Ole Miss	65-77	Lost	(A)
Feb. 23	Vanderbilt	52-65	Lost	(H)
Feb. 28	Florida	69-72	Lost	(H)
March 5	Mississippi State ****	84-73	Won	(N)
March 6	Vanderbilt ****	61-68	Lost	(N)

- * Lady Kat Invitational (Lexington, Ky.)
- ** Iowa Amana Hawkeye Classic (Iowa City, Iowa)
- *** Wichita State Pizza Hut Classic (Wichita, Kan.)
- **** SEC Tournament (Chattanooga, Tenn.)

Finland & Estonia Tour May 1992 • 5-0

W, 76-56	Tapiolan Urheiluhall (Finland)
W, 73-49	Finnish Junior National Team
W, 71-66	Estonia
W, 82-80	Meelis Estonian
W. 77-53	Espoo (Finland)



Hold that ball and hit that line;

ALL-TIME RESULTS

1991-92)
---------	---

Coach: Sharon Fanning Record: 16-14 (5-6 SEC)

Captains: Kristi Cushenberry, Rebekah Reasor and

Stacy McIntyre

Nov. 23	lowa	68-74	Lost	(H)
Nov. 26	Miami (Ohio)	90-60	Won	(H)
Nov. 29	Wichita State *	79-58	Won	(H)
Nov. 30	Houston *	70-76	Lost	(H)
Dec. 3	South Carolina	75-63	Won	(A)
Dec. 6	St. John's **	83-77	Won	(N)
Dec. 7	Kansas **	51-62	Lost	(A)
Dec. 11	Western Kentucky	67-66	Won	(A)
Dec. 14	George Washington	62-71	Lost	(A)
Dec. 28	Holy Cross ***	87-69	Won	(N)
Dec. 29	St. John's ***	64-73	Lost	(N)
Dec. 31	Connecticut	53-81	Lost	(A)
Jan. 4	Mississippi State	75-52	Won	(H)
Jan. 7	Ohio State	94-101	Lost	(A)
Jan. 11	Georgia	65-83	Lost	(A)
Jan. 14	Cincinnati	82-72	Won	(H)
Jan. 19	Auburn	51-47	Won	(A)
Jan. 24	Arkansas	75-74 (OT)	Won	(H)
Jan. 28	Butler	97-75	Won	(H)
Feb. 1	Alabama	72-78	Lost	(A)
Feb. 5	Morehead State	79-58	Won	(H)
Feb. 8	Tennessee	52-77	Lost	(H)
Feb. 12	Vanderbilt	67-93	Lost	(A)
Feb. 16	LSU	71-55	Won	(H)
Feb. 19	Louisville	81-71	Won	(H)
Feb. 23	Ole Miss	69-82	Lost	(H)
Feb. 29	Florida	73-77	Lost	(A)
March 6	Arkansas ****	79-63	Won	(N)
March 7	Alabama ****	95-87	Won	(N)
March 8	Tennessee ****	80-94	Lost	(N)

^{*} Lady Kat Invitational Tournament (Lexington, Ky.)

1990-91

Coach: Sharon Fanning Record: 20-9 (4-5 SEC)

Captains: Tracye Davis, Kristi Cushenberry and Stacy McIntyre

Nov. 23	Kent State *	114-83	Won	(H)
Nov. 24	Duquesne *	101-56	Won	(H)
Nov. 26	Northern Kentucky	97-79	Won	(H)
Nov. 28	Ohio State	107-73	Won	(H)
Dec. 2	Indiana	64-80	Lost	(A)
Dec. 5	Miami (Ohio)	72-68	Won	(H)
Dec. 7	Bradley	103-75	Won	(H)
Dec. 15	Dayton!	95-68	Won	(H)
Dec. 17	Eastern Illinois	82-48	Won	(H)
Dec. 19	Marquette	86-60	Won	(A)
Dec. 29	Northeast Louisiana **	73-66	Won	(N)
Dec. 30	Indiana **	78-71	Won	(N)
Jan. 2	Pepperdine	73-64	Won	(A)
Jan. 6	LSU	74-78	Lost	(A)
Jan. 12	Tennessee	70-80	Lost	(A)
Jan. 17	Louisville	63-70	Lost	(A)
Jan. 20	Vanderbilt	80-63	Won	(H)
Jan. 27	Alabama	65-72	Lost	(H)
Jan. 30	Auburn	69-72	Lost	(H)
Feb. 1	Alabama-Birmingham	84-55	Won	(H)

Feb. 3	Georgia	71-87	Lost	(H)
Feb. 6	Morehead State	83-67	Won	(A)
Feb. 9	Mississippi State	75-64	Won	(A)
Feb. 13	Cincinnati	82-50	Won	(A)
Feb. 16	Ole Miss	87-81	Won	(A)
Feb. 21	Eastern Kentucky	79-71	Won	(A)
Feb. 23	Florida	67-65	Won	(H)
March 2	LSU ***	76-96	Lost	(N)
March 13	James Madison ****	62-70	Lost	(N)
* Lady Kat Invitational Tournament (Lexington, Ky.)				
** Nevada	-Reno New Year's Classic	(Reno, Neva	ıda)	
*** SEC To	urnament (Albany, Ga.)			
**** NCAA Tournament First Round				
(East Region - Harrisonburg, Va.)				
! - Played i	n Rupp Arena			

1989-90

Coach: Sharon Fanning Record: 23-8 (3-6 SEC)

Captain: Vanessa Foster-Sutton

Co-Captains: Malinka Salhi, Lisa Ellis and Kris Miller

	,			
Nov. 24	Kentucky State *	121-44	Won	(H)
Nov. 25	Missouri *	102-84	Won	(H)
Nov. 28	Ohio State	86-89 (3OT)	Lost	(A)
Nov. 30	Miami (Ohio)	61-56	Won	(A)
Dec. 2	Marquette	96-68	Won	(H)
Dec. 4	Indiana!	76-48	Won	(H)
Dec. 8	Michigan State **	89-72	Won	(A)
Dec. 9	Miami (Fla.) **	80-71	Won	(N)
Dec. 17	Central Florida	102-58	Won	(A)
Dec. 20	Stetson	93-58	Won	(A)
Dec. 30	Dayton	88-58	Won	(A)
Jan. 3	Cincinnati	79-45	Won	(H)
Jan. 7	Vanderbilt	70-79	Lost	(A)
Jan. 11	LSU	79-80 (OT)	Lost	(H)
Jan. 15	Mississippi State	86-61	Won	(H)
Jan. 17	Southern Utah	98-39	Won	(H)
Jan. 22	Tennessee	60-76	Lost	(H)
Jan. 27	Ole Miss!	64-71	Lost	(H)
Jan. 31	Eastern Kentucky	80-59	Won	(H)
Feb. 3	Georgia	75-78	Lost	(A)
Feb. 5	Alabama-Birmingham	81-71	Won	(A)
Feb. 10	Florida	84-70	Won	(A)
Feb. 15	Louisville	83-68	Won	(H)
Feb. 17	Alabama	74-58	Won	(A)

March 2 Florida*** 54-70 Lost (N) Maine**** March 22 76-66 Won (N) March 23 Miami (Fla.) **** 80-68 Won (N) March 24 Toledo **** 85-76 Won (N)

106-71

60-68

72-56

Won

Lost

Won

(H)

(A)

(H)

* Lady Kat Invitational Tournament (Lexington, Ky.) ** Michigan State Holiday Classic (East Lansing, Mich.)

*** SEC Tournament (Albany, Ga.)

Morehead State

Middle Tennessee

Auburn

**** NWIT (Amarillo, Texas)

! - Played in Rupp ArenA

Feb. 20

Feb. 24

Feb. 27

Coach: Sharon Fanning Record: 12-16 (3-6 SEC)

Captains: Jodie Whitaker and Pam Shrum

Nov. 25	American University *	84-46	Won	(H)
Nov. 26	Radford *	89-83	Won	(H)
Nov. 29	Ohio State	80-82	Lost	(H)

Dec. 3	Ohio	77-80	Lost	(A)
Dec. 6	Dayton	72-59	Won	(H)
Dec. 10	Indiana	71-83	Lost	(A)
Dec. 18	Illinois	71-84	Lost	(A)
Dec. 20	Cincinnati	58-61	Lost	(A)
Dec. 30	Austin Peay	95-57	Won	(H)
Jan. 3	Morehead State	70-74	Lost	(A)
Jan. 6	Vanderbilt	74-68	Won	(H)
Jan. 8	Middle Tennessee	68-66	Won	(A)
Jan. 11	Eastern Kentucky	83-77 (OT)	Won	(A)
Jan. 13	Marshall	72-61	Won	(H)
Jan. 16	Kentucky State	92-53	Won	(H)
Jan. 18	Louisville	77-73	Won	(A)
Jan. 21	Tennessee	57-101	Lost	(A)
Jan. 24	Western Kentucky	75-79	Lost	(H)
Jan. 28	Ole Miss	52-70	Lost	(A)
Jan. 31	Mississippi State	54-64	Lost	(A)
Feb. 4	Georgia	70-92	Lost	(H)
Feb. 7	Tennessee Tech	68-88	Lost	(A)
Feb. 11	Florida	97-90	Won	(H)
Feb. 14	LSU	72-86	Lost	(A)
Feb. 17	Alabama	89-75	Won	(H)
Feb. 19	Virginia Tech	66-75	Lost	(A)
Feb. 25	Auburn	70-89	Lost	(H)
March 3	Florida **	64-67	Lost	(N)

^{*} Lady Kat Invitational Tournament (Lexington, Ky.)

1987-88

Coach: Sharon Fanning Record: 14-15 (0-9 SEC)

Captains: Belitta Croley, Monique Tarantini and Michele

Captains:	Belitta Croley, Monique i	arantını and	iviicheie	
Penn	ie			
Nov. 27	Louisville *	98-77	Won	(H)
Nov. 28	East Carolina *	93-75	Won	(H)
Dec. 1	Eastern Kentucky	96-79	Won	(H)
Dec. 7	Tennessee Tech	78-69	Won	(H)
Dec. 9	Indiana	75-68	Won	(H)
Dec. 11	Western Kentucky	56-80	Lost	(A)
Dec. 20	Morehead State	101-83	Won	(H)
Dec. 28	Ohio	98-85	Won	(H)
Dec. 30	Cincinnati	67-60	Won	(H)
Jan. 4	Louisiana Tech	63-95	Lost	(A)
Jan. 7	Mississippi State	61-68	Lost	(H)
Jan. 10	Marshall	57-58	Lost	(A)
Jan. 13	Alabama	54-74	Lost	(A)
Jan. 16	Illinois State	78-84	Lost	(A)
Jan. 18	Belmont College	79-75	Won	(H)
Jan. 23	Florida	64-68	Lost	(A)
Jan. 28	Vanderbilt	68-83	Lost	(A)
Jan. 30	Tennessee State	88-70	Won	(A)
Feb. 2	Ole Miss	67-75	Lost	(H)
Feb. 5	Alabama-Birmingham	76-69	Won	(H)
Feb. 7	Georgia	70-86	Lost	(A)
Feb. 10	Dayton	58-68	Lost	(A)
Feb. 14	Auburn	57-93	Lost	(A)
Feb. 18	Tennessee	75-99	Lost	(H)
Feb. 23	LSU	74-88	Lost	(H)
Feb. 25	Middle Tennessee	76-68	Won	(H)
Feb. 29	Virginia Tech	80-79	Won	(H)
March 4	Vanderbilt**	75-67	Won	(N)
March 5	Tennessee**	66-100	Lost	(N)
4				

^{*} Lady Kat Invitational (Lexington, Ky.)

^{**} Kansas Dial Classic (Lawrence, Kan.)

^{***} St. John's Cahill Invitational (Jamaica, N.Y.)

^{****} SEC Tournament (Albany, Ga.)

^{**} SEC Tournament (Albany, Ga.)

^{**} SEC Tournament (Albany, Ga.)



TERRY HALL

Overall Record: 138-66 (1980-87)

1986-87

Coach: Terry Hall Record: 17-11 (3-6 SEC)

Nov. 28	Bowling Green State *	74-62	Won	(H)
Nov. 29	Illinois State *	78-70	Won	(H)
Dec. 3	Indiana	63-61	Won	(A)
Dec. 6	Miami (Fla.)	71-55	Won	(A)
Dec. 9	Eastern Kentucky	88-56	Won	(A)
Dec. 12	Ohio State	71-76	Lost	(H)
Dec. 14	Illinois	76-78	Lost	(H)
Dec. 20	Middle Tennessee State	79-68	Won	(A)
Dec. 29	Howard **	65-62	Won	(N)
Dec. 30	Duke **	63-68	Lost	(N)
Jan. 3	Louisiana Tech	63-64	Lost	(H)
Jan. 7	Morehead State	73-57	Won	(A)
Jan. 11	Tennessee	64-76	Lost	(A)
Jan. 15	Tennessee State	91-65	Won	(H)
Jan. 17	LSU	73-83	Lost	(A)
Jan. 21	Vanderbilt	74-71	Won	(H)
Jan. 23	Old Dominion	85-70	Won	(H)
Jan. 28	Ole Miss	64-72	Lost	(A)
Jan. 30	Mississippi State	61-81	Lost	(A)
Feb. 3	Auburn	53-72	Lost	(H)
Feb. 7	Alabama	89-80	Won	(H)
Feb. 14	Florida	83-76	Won	(H)
Feb. 18	Cincinnati	86-56	Won	(A)
Feb. 21	Louisville	70-48	Won	(A)
Feb. 24	Dayton	73-57	Won	(H)
Feb. 27	Georgia	64-73	Lost	(H)
March 4	Florida ***	75-53	Won	(N)
March 5	Georgia ***	64-67	Lost	(N)

^{*} Lady Kat Invitational (Lexington, Ky.)

1985-86

Feb. 5

Vanderbilt

Coach: Terry Hall Record: 18-11 (4-5 SEC)

Cantains: I	eslie Nichols, Karen M	nslev and Shell	v Miller	
Nov. 22	Marshall	102-73	Won	(A)
Nov. 29	Cleveland State *	101-63	Won	(H)
Nov. 30	Middle Tennessee *	85-77	Won	(H)
Dec. 2	Morehead State	73-58	Won	(H)
Dec. 4	Southern Illinois	66-62	Won	(H)
Dec. 7	Illinois	74-78	Lost	(A)
Dec. 13	Indiana	60-68	Lost	(H)
Dec. 22	Western Michigan	84-60	Won	(H)
Dec. 30	Ohio State	70-66	Won	(A)
Jan. 2	Tennessee Tech	65-69 (OT)	Lost	(A)
Jan. 5	Eastern Kentucky	97-55	Won	(H)
Jan. 8	Ole Miss!	69-72	Lost	(H)
Jan. 10	Old Dominion	69-74	Lost	(A)
Jan. 14	Dayton	84-64	Won	(A)
Jan. 18	Florida	66-68	Lost	(A)
Jan. 21	Cincinnati	80-67	Won	(H)
Jan. 24	Tennessee	96-82	Won	(H)
Jan. 28	LSU	63-76	Lost	(H)
Jan. 31	Charleston	111-64	Won	(H)
Feb. 2	Auburn	91-90 (2OT)	Won	(A)

79-70

(A)

Feb. 8	Miami (Fla.)	108-53	Won	(H)
Feb. 12	Alabama	75-76	Lost	(A)
Feb. 14	Louisville	87-77	Won	(H)
Feb. 16	Mississippi State	66-54	Won	(H)
Feb. 23	Georgia	67-113	Lost	(A)
Feb. 26	Detroit	99-71	Won	(H)
March 1	LSU **	66-77	Lost	(N)
March 12	Drake ***	70-73	Lost	(A)
*Ladv Kat I	Dial Classic (Lexington, Kv.)			

1984-85

Coach: Terry Hall

Record: 16-12 (3-5 SEC)

necoru. 10-12 (3-3 31C)					
-	Captains: Leslie Nichols and Diane Stephens				
Nov. 20	Cincinnati	67-56	Won	(H)	
Nov. 24	Morehead State *	77-66	Won	(H)	
Nov. 25	West Virginia *	70-63	Won	(H)	
Nov. 27	Ohio State!	74-61	Won	(H)	
Nov. 29	Miami (Ohio)	76-60	Won	(A)	
Dec. 1	South Carolina	75-63	Won	(H)	
Dec. 7	Indiana	64-65	Lost	(A)	
Dec. 11	National College	83-46	Won	(A)	
Dec. 21	Illinois	77-60	Won	(H)	
Dec. 28	N.C. State **	78-69	Won	(A)	
Dec. 29	#1 Old Dominion **	59-66	Lost	(N)	
Jan. 5	Vanderbilt	58-57	Won	(A)	
Jan. 9	Dayton	69-61	Won	(H)	
Jan. 13	#1 Old Dominion	63-64	Lost	(H)	
Jan. 15	Detroit-Mercy	76-59	Won	(H)	
Jan. 19	Louisville	63-67	Lost	(A)	
Jan. 23	Tennessee	76-72 (OT)	Won	(A)	
Jan. 26	Florida	64-69	Lost	(A)	
Jan. 29	Georgia	61-57	Won	(H)	
Feb. 1	New Orleans	81-86	Lost	(A)	
Feb. 3	Ole Miss	56-82	Lost	(A)	
Feb. 6	Tennessee Tech	87-75	Won	(H)	
Feb. 8	Marshall	95-80	Won	(H)	
Feb. 13	Tennessee	66-77	Lost	(H)	
Feb. 15	Florida	54-57	Lost	(H)	
Feb. 17	Georgia	65-87	Lost	(A)	
Feb. 20	Vanderbilt	73-78	Lost	(H)	
Feb. 23	Mississippi State ***	55-58	Lost	(H)	
* Lady Kat	* Lady Kat Dial Classic (Lexington, Ky.)				

1983-84

Coach: Terry Hall Record: 15-13 (2-6 SEC)

Captains: L	isa Collins and Lynnett	e Lewis		
Nov. 22	Cincinnati	77-84	Lost	(A)
Nov. 26	Eastern Kentucky *	77-67	Won	(H)
Nov. 27	Valdosta State *	89-69	Won	(H)
Dec. 2	Ohio State	73-68	Won	(A)
Dec. 6	Indiana	58-54	Won	(H)
Dec. 10	South Carolina	77-69	Won	(A)
Dec. 20	Alabama	49-78	Lost	(H)
Dec. 22	Florida	64-68	Lost	(H)
Dec. 28	Detroit-Mercy	107-102 (2OT)	Won	(A)
Jan. 4	Nebraska	86-90	Lost	(H)
Jan. 7	Georgia	68-69	Lost	(H)

Jan. 9	Middle Tennessee	68-74	Lost	(H)
Jan. 17	Rutgers	74-45	Won	(H)
Jan. 20	Dayton	77-59	Won	(H)
Jan. 22	Vanderbilt	74-77	Lost	(A)
Jan. 25	Tennessee	63-75	Lost	(H)
Jan. 28	Old Dominion	72-81	Lost	(A)
Jan. 30	New Orleans	85-68	Won	(H)
Feb. 1	Ole Miss	69-59	Won	(H)
Feb. 3	Florida	76-61	Won	(A)
Feb. 5	Georgia	61-87	Lost	(A)
Feb. 12	Tennessee	65-67	Lost	(A)
Feb. 15	DePaul	77-63	Won	(H)
Feb. 18	Auburn	63-83	Lost	(A)
Feb. 20	Vanderbilt	89-70	Won	(H)
Feb. 22	National College	109-46	Won	(H)
Feb. 25	Louisville	94-83	Won	(H)
March 3	LSU **	81-91	Lost	(N)
* 1 - 1 1/-1	D'al Classia /La Casta a	IZ \		

^{*} Lady Kat Dial Classic (Lexington, Ky.)

Summer 1983 • 5-1

W, 61-58	Japan National (Tokyo)
W, 59-51	Japan National (Kyoto)
W, 70-54	Japan National (Nagoya)
W, 76-75 (OT)	Japan National (Kobe)
W, 58-53	Japan National (Shizouka)
L. 59-66	Japan National (Yokohama

1982-83

Coach: Terry Hall Record: 23-5 (6-2 SEC)

Captains: Valerie Still, Patty Jo Hedges and Lea Wise

captains. Valerie Still, Fatty 30 freuges and Lea Wise					
Nov. 27	Cincinnati	84-76	Won	(H)	
Dec. 2	Ohio State	73-60	Won	(H)	
Dec. 5	Miami (Ohio)	90-61	Won	(H)	
Dec. 8	Indiana	85-72	Won	(A)	
Dec. 11	East Tennessee	97-52	Won	(H)	
Dec. 19	Charleston	106-81	Won	(H)	
Dec. 21	Florida	71-66	Won	(H)	
Jan. 3	Memphis State	71-75	Lost	(A)	
Jan. 6	Middle Tennessee	73-68	Won	(H)	
Jan. 10	Tennessee Tech	102-67	Won	(H)	
Jan. 14	South Florida *	93-65	Won	(H)	
Jan. 15	Arkansas *	77-43	Won	(H)	
Jan. 18	Alabama	104-77	Won	(A)	
Jan. 20	Louisville	79-66	Won	(A)	
Jan. 23	Vanderbilt	106-85	Won	(A)	
Jan. 26	DePaul	72-48	Won	(A)	
Jan. 30	Georgia	66-59 (OT)	Won	(H)	
Feb. 2	South Carolina	89-77	Won	(H)	
Feb. 5	Old Dominion	80-66	Won	(H)	
Feb. 9	Tennessee	85-95	Lost	(H)	
Feb. 12	Vanderbilt	80-71	Won	(H)	
Feb. 16	Rutgers	89-80	Won	(A)	
Feb. 18	Auburn	77-55	Won	(H)	
Feb. 20	Georgia	81-99	Lost	(A)	
Feb. 22	Florida	78-68	Won	(A)	
Feb. 27	Tennessee	81-69	Won	(A)	
March 3	Auburn **	70-85	Lost	(N)	
March 18	Indiana ***	76-87	Lost	(N)	
	Invitational (Lexington				
** SEC Tournament (Knoxville, Tenn.)					

*** NCAA Tournament First Round

(Mideast Region - Lexington, Ky.

^{**} St. John's Christmas Tournament (Jamaica, N.Y.)

^{***} SEC Tournament (Albany, Ga.)

^{**}SEC Tournament (Athens, Ga.)

^{***}NCAA Tournament (Midwest Region - Des Moines, Iowa)

^{! -} Played in Rupp Arena

^{**} C.Q. Data Systems Tournament at N.C. State (Raleigh, N.C.) *** SEC Tournament (Campus Sites - Lexington, Ky.)

^{! -} Played in Rupp Arena

^{**} SEC Tournament (Athens, Ga.)



Japa	ın		
July	1982	•	5-1

W, 76-63	Unitika (Tokyo)
W, 66-54	Chanson (Nagoya)

W. 71-47 Japan National B Team (Kobe) W. 74-53 Japan National A Team (Hammamatsu)

L, 62-70 Kyodo Oil (Funabashi)

W, 77-59 Japan National A Team (Odawara)

1981-82

SEC Champions Coach: Terry Hall Record: 24-8

Captains: Patty Jo Hedges and Tayna Fogle

Captains: F	atty to neages and ray	na rogie		
Nov. 30	UT-Chattanooga	82-51	Won	(H)
Dec. 4	N.C. State *	67-77	Lost	(N)
Dec. 5	Seton Hall *	90-62	Won	(A)
Dec. 8	Indiana!	83-68	Won	(H)
Dec. 10	Vanderbilt	84-61	Won	(H)
Dec. 12	Ohio State	69-75	Lost	(A)
Dec. 21	UCLA	83-72	Won	(H)
Dec. 31	Florida	97-61	Won	(H)
Jan. 3	Georgia	62-59	Won	(H)
Jan. 5	East Carolina	78-67	Won	(H)
Jan. 7	Indiana State	87-43	Won	(H)
Jan. 9	Tennessee Tech	72-55	Won	(A)
Jan. 15	Cincinnati **	79-66	Won	(H)
Jan. 16	Southern Illinois **	74-56	Won	(H)
Jan. 20	Old Dominion	68-91	Lost	(A)
Jan. 23	Michigan	98-71	Won	(H)
Jan. 26	Vanderbilt	86-76	Won	(A)
Jan. 28	Tennessee	76-81	Lost	(A)
Jan. 31	Memphis State	69-70	Lost	(H)
Feb. 4	Georgia State	86-65	Won	(A)
Feb. 6	Georgia	77-76	Won	(A)
Feb. 9	National College	94-65	Won	(H)
Feb. 13	South Carolina	81-91	Lost	(A)
Feb. 18	Tennessee	61-65	Lost	(H)
Feb. 20	Florida	89-87	Won	(A)
Feb. 23	Louisville	84-80	Won	(H)
Feb. 26	Alabama ***	82-76	Won	(H)
Feb. 27	LSU ***	85-71	Won	(H)
Feb. 28	Tennessee ***	80-74	Won	(H)
March 14	Illinois ****	88-80	Won	(H)
March 18	South Carolina *****	73-69	Won	(N)
March 20	Louisiana Tech *****	60-82	Lost	(A)
* Detroit C	lassic Tournament (Detro	oit. Mich.) - C	alihan Hal	II

- Detroit Classic Tournament (Detroit, Mich.) Calihan Hall
- ** Lady Kat Invitational (Lexington, Ky.)
- *** SEC Tournament (Lexington, Ky.)
- **** NCAA First Round (Lexington, Ky.)
- ***** NCAA Midwest Regionals (Ruston, La.)
- ! Played in Rupp Arena

1980-81

Coach: Terry Hall Record: 25-6

cuptuiiis. L	iiz Laksciia, ivialia Dolli	ion and vaich	C Juli	
Dec. 1	Charleston	94-57	Won	(H)
Dec. 4	Cincinnati	76-66	Won	(H)
Dec. 6	Indiana	93-62	Won	(A)
Dec. 10	Murray State	72-63	Won	(A)
Dec. 13	Carson-Newman!	93-54	Won	(H)
Jan. 1	Morehead State	84-64	Won	(H)
Jan. 3	Murray State	81-54	Won	(H)
Jan. 6	Northern Kentucky	82-69	Won	(H)

Jan. 8	Louisville	88-66	Won	(A)	
Jan. 11	Rutgers	67-69 (OT)	Lost	(A)	
Jan. 13	Western Kentucky	77-70	Won	(A)	
Jan. 16	James Madison *	72-54	Won	(H)	
Jan. 17	Indiana State *	93-80	Won	(H)	
Jan. 22	UT-Chattanooga	88-64	Won	(H)	
Jan. 24	South Carolina	70-65 (OT)	Won	(H)	
Jan. 27	Eastern Kentucky	79-62	Won	(A)	
Jan. 30	Mississippi State **	106-82	Won	(N)	
Jan. 31	Auburn **	66-70	Lost	(N)	
Feb. 1	Georgia **	62-73	Lost	(N)	
Feb. 3	Eastern Kentucky	74-60	Won	(H)	
Feb. 6	Tennessee	65-81	Lost	(A)	
Feb. 10	Northern Kentucky	88-75	Won	(A)	
Feb. 14	Louisville	83-59	Won	(H)	
Feb. 16	Western Kentucky	95-72	Won	(H)	
Feb. 21	Morehead State	66-51	Won	(A)	
March 2	Marshall	100-60	Won	(H)	
March 10	N.C. State ***	75-74 (OT)	Won	(H)	
March 13	Tennessee ***	49-58	Lost	(N)	
March 14	South Carolina ***	87-69	Won	(N)	
March 18	Syracuse ****	87-63	Won	(H)	
March 21	Maryland ****	82-83	Lost	(A)	
* Lady Kat	Invitational (Lexington	, Ky.)			
** SEC TOU	** SEC Tournament (Paten Pougo La)				

- ** SEC Tournament (Baton Rouge, La.)
- *** AIAW Region II Tournament **** AIAW Championships
- ! Played in Rupp Arena

DEBBIE YOW

Overall Record: 79-40

(1976-80)

1979-80

Feb. 9

Feb. 10

Feb. 12

Feb. 16

Feb. 20

Feb. 23

Feb. 25

Feb. 29

March 1

March 6

Louisville ***

N.C. State ****

March 12 Oregon ****

Morehead State ***

Coach: Debbie Yow							
Record: 24	Record: 24-5						
Captains: Team							
Dec. 1	Cincinnati	81-45	Won	(A)			
Dec. 8	Carson-Newman!	96-58	Won	(H)			
Dec. 11	Louisville	76-57	Won	(A)			
Dec. 15	Indiana!	102-52	Won	(H)			
Dec. 17	Eastern Kentucky	100-77	Won	(H)			
Jan. 3	South Carolina	61-84	Lost	(A)			
Jan. 5	South Carolina State	87-72	Won	(A)			
Jan. 9	Northern Kentucky	79-63	Won	(A)			
Jan. 12	Rutgers!	97-78	Won	(H)			
Jan. 14	Western Kentucky	99-43	Won	(H)			
Jan. 18	Georgia *	82-61	Won	(H)			
Jan. 19	Mississippi State *	86-68	Won	(H)			
Jan. 22	Morehead State	86-67	Won	(H)			
Jan. 27	Ohio State	90-59	Won	(H)			
Jan. 29	Eastern Kentucky	92-60	Won	(A)			
Jan. 31	Murray State	95-59	Won	(H)			
Feb. 2	Tennessee	83-91 (OT)	Lost	(H)			
Feb. 8	Alabama **	77-69	Won	(N)			

(H) (H) Alabama ** 77-69 Won (N) Ole Miss ** 62-79 Lost (N) 88-59 Auburn ** Won (N) Northern Kentucky Won (H) 62-61 Louisville 83-64 Won (H) Morehead State 90-79 Won (A) Western Kentucky 82-64 Won (A) Murray State (A) 76-67 Won

85-54

80-61

63-71

81-86

* Lady Kat Invitational Tournament (1st) (Lexington, Ky.)

** SEC Championship (Knoxville, Tenn.)

*** KWIC State Championship (1st) (Lexington, Ky.)

**** AIAW National Championship

! - Played in Rupp Arena

1978-79

Coach: Debbie Yow

Record: 13-16

Captains: Linda Edelman, Debbie Mack and Debra Oden

Cuptumo: L	maa Laciman, Debbie iii	ack and bes	i a o acii	
Nov. 17	Middle Tennessee *	87-90	Lost	(A)
Nov. 18	Miss. U. for Women	76-81 (OT)	Lost	(N)
Nov. 28	Cincinnati	94-47	Won	(H)
Dec. 2	Ohio State	70-59	Won	(A)
Dec. 6	Murray State	86-68	Won	(A)
Dec. 11	Morehead State	76-83	Lost	(H)
Dec. 15	Florida ***	80-69	Won	(H)
Dec. 16	Dayton ***	65-72	Lost	(H)
Dec. 19	Northern	53-71	Lost	(H)
Jan. 5	Eastern Kentucky	73-52	Won	(H)
Jan. 8	Louisville	49-51	Lost	(A)
Jan. 10	South Carolina	41-66	Lost	(H)
Jan. 13	Alabama	70-83	Lost	(A)
Jan. 15	Mississippi State	52-67	Lost	(A)
Jan. 20	Tennessee	66-64	Won	(H)
Jan. 22	Eastern Kentucky	76-54	Won	(A)
Jan. 24	Western Kentucky	66-67	Lost	(H)
Jan. 28	Old Dominion	65-81	Lost	(H)
Jan. 30	Northern Kentucky	72-71	Won	(A)
Feb. 3	Murray State	82-72	Won	(H)
Feb. 6	Louisville	67-68	Lost	(H)
Feb. 10	Detroit!	80-61	Won	(H)
Feb. 13	Indiana	59-53	Won	(A)
Feb. 17	Tennessee	51-89	Lost	(A)
Feb. 21	Western Kentucky	62-58 (OT)	Won	(A)
Feb. 24	Morehead State	69-86	Lost	(A)
March 1	Murray State ****	82-59	Won	(N)
March 2	Northern Kentucky ****	69-71	Lost	(N)
March 3	Louisville ****	65-61	Lost	(N)
* Middle Te	ennessee State Tourname	ent		

*** Lady Kat Invitational Tournament (Lexington, Ky.)

**** Kentucky Women's Intercollegiate Conference State Tournament (Bowling Green, Ky.)

! - Played in Rupp Arena

1977-78

(H)

(H)

(A)

(A)

Jan. 19

Won

Won

Lost

Lost

Coach: Debbie Yow Record: 23-12

Alabama ***

Captain: Pam Browning					
	Nov. 17	Memphis State *	101-94	Won	(N)
	Nov. 18	Miss. U. for Women *	78-75	Won	(N)
	Nov. 19	Middle Tennessee	82-80	Won	(A)
	Nov. 29	Northern Kentucky	83-65	Won	(A)
	Nov. 30	Ohio State	58-70	Lost	(H)
	Dec. 3	Eastern Kentucky	79-73	Won	(A)
	Dec. 5	Tennessee Tech	69-89	Lost	(A)
	Dec. 13	Murray State	102-64	Won	(H)
	Dec. 17	Morehead State	72-73	Lost	(A)
	Dec. 19	Louisville	94-88 (OT)	Won	(A)
	Dec. 21	Dayton	98-64	Won	(H)
	Jan. 6	#7 UCLA **	72-97	Lost	(N)
	Jan. 7	North Carolina **	65-73	Lost	(N)
	Jan. 11	Louisville	85-72	Won	(H)
	Jan. 15	#17 Immaculata	74-64	Won	(H)

62-66 (OT) Lost

(H)





ALL-TIME RESULTS

Jan. 20	Indiana ***	73-34	Won	(H)
Jan. 25	Eastern Kentucky	85-73	Won	(H)
Jan. 28	#3 Tennessee	90-92 (2OT)	Lost	(H)
Jan. 30	Western Kentucky	82-84	Lost	(A)
Feb. 1	Marshall	93-43	Won	(H)
Feb. 8	Western Kentucky	73-52	Won	(H)
Feb. 11	Northern Kentucky	79-72	Won	(H)
Feb. 16	Murray State	79-58	Won	(A)
Feb. 21	Tennessee Tech	81-72	Won	(H)
Feb. 23	Morehead State	75-68	Won	(H)
Feb. 25	Tennessee	66-69	Lost	(A)
March 3	Morehead State ****	84-76	Won	(H)
March 5	Western Kentucky ****	61-49	Won	(H)
March 9	East Carolina *****	81-65	Won	(N)
March 10	Tennessee *****	60-76	Lost	(N)
March 11	Old Dominion *****	66-82	Lost	(N)
March 16	Kansas \$	92-87 (2OT)	Won	(N)
March 17	Texas \$	60-75	Lost	(N)
March 18	Cal St. Lg Bch \$	79-69	Won	(N)
* MTSU To	urnament			
** at N.C. S	State			
*** LKIT				
**** Ctata				

***** AIAW Region II (Chapel Hill, S.C.) \$NWIT (Amarillo, Texas)

1976-77

Coach: Debbie Yow Record: 19-7

Captains: Ceal Barry and Pam Browning

Nov. 13	Tennessee	53-107	Lost	(A)
Nov. 22	Belmont	76-65	Won	(A)
Nov. 29	Northern Kentucky!	60-58	Won	(A)
Dec. 1	Morris Harvey	78-70	Won	(A)
Dec. 4	#2 Tennessee Tech	72-70	Won	(H)
Dec. 6	#18 Indiana	58-57	Won	(A)
Dec. 8	Marshall	65-58	Won	(A)
Dec. 17	Belhaven *	56-74	Lost	(N)
Dec. 17	Indiana *	57-46	Won	(N)
Dec. 18	Pittsburgh *	74-67	Won	(N)
Dec. 18	Central Missouri *	74-67	Won	(N)
Jan. 7	Tennessee	57-82	Lost	(H)
Jan. 15	Dayton	69-66	Won	(A)
Jan. 21	UT-Chattanooga **	75-58	Won	(N)
Jan. 22	UT-Martin **	63-56	Won	(N)
Jan. 22	Tennessee Tech **	69-92	Lost	(A)
Jan. 25	Morehead State	76-68	Won	(A)
Jan. 29	Louisville	45-60	Lost	(A)
Feb. 11	Western Kentucky	76-66	Won	(H)
Feb. 14	Northern Kentucky	83-89	Lost	(H)
Feb. 21	Mt. St. Joe	85-64	Won	(H)
Feb. 22	Morehead State	84-73	Won	(H)
Feb. 24	Louisville	92-73	Won	(H)
March 3	Louisville ***	85-61	Won	(H)
March 4	Western Kentucky ***	63-71	Lost	(H)
March 5	Eastern Kentucky ***	91-79	Won	(H)
*Miss. Col	lege for Women Invitation	ıal (Columbı	ıs, Miss.)	

^{**}Tennessee Tech Tournament (Cookeville, Tenn.)

SUE FEAMSTER

Overall Record: 64-39 (1971-76)

<u>1975-76</u>

Coacn: 3	ue i	rea	mst
Record:	13-1	12	

Captains:	Team			
Dec. 6	Tennessee Tech	71-79	Lost	(A)
Dec. 10	Marshall	57-56	Won	(H)
Dec. 13	W. Va. AAU	50-40	Won	(H)
Dec. 15	Louisville	75-37	Won	(A)
Dec. 16	Northern Kentucky	55-56	Lost	(A)
Dec. 18	Florida Gulf Coast *	79-77 (2OT)	Won	(N)
Dec. 19	Delta State *	40-89	Lost	(N)
Dec. 19	Anderson College *	71-81	Lost	(N)
Dec. 20	Ohio State	60-56	Won	(A)
Jan. 12	Edinboro	72-78	Lost	(H)
Jan. 16	Western Kentucky	39-74	Lost	(A)
Jan. 17	Morehead State	104-63	Won	(H)
Jan. 23	Tennessee **	67-70	Lost	(N)
Jan. 24	Austin Peay **	76-61	Won	(N)
Jan. 30	Dayton	63-49	Won	(H)
Jan. 31	Mt. St. Joe	53-50	Won	(A)
Feb. 2	Morehead	75-60	Won	(A)
Feb. 6	Bellarmine ***	72-52	Won	(A)
Feb. 7	Eastern Kentucky ***	54-70	Lost	(A)
Feb. 14	Eastern Kentucky	51-76	Lost	(H)
Feb. 16	Ohio State	50-70	Lost	(A)
Feb. 21	Belmont	60-75	Lost	(H)
Feb. 26	Louisville AAU	64-35	Won	(H)
March 3	Louisville ****	75-59	Won	(H)
March 4	Western Kentucky ****	69-71	Lost	(H)

^{*}Christmas Tournament (Miss. University for Women; Columbus, Miss.)

1974-75

Coach: Sue Feamster Record: 16-9

Dec. 3	Lexington Merchants	71-25	W
Dec. 6	AAU Pavers	78-41	W
Dec. 9	AAU Presby. Church	40-42	L
Dec. 13	AAU Pavers	61-39	W
Jan. 10	Bellarmine	83-32	W
Jan. 11	Louisville	57-40	W
Jan. 14	Northern	68-56	W
Jan. 18	Dayton	52-46	W (A)
Jan. 22	Tennessee Tech	Forfeit	W
Jan. 24	Indiana	57-88	L
Jan. 29	Eastern Kentucky	54-63	L
Ian 31	Mt Saint Iosanh	72-30	۱۸/

		00 00	
Jan. 18	Dayton	52-46	W (A)
Jan. 22	Tennessee Tech	Forfeit	W
Jan. 24	Indiana	57-88	L
Jan. 29	Eastern Kentucky	54-63	L
Jan. 31	Mt. Saint Joseph	72-39	W
Feb. 1	Australian National	40-119	L
Feb. 2	Ohio State	66-77	L
Feb. 5	Marshall	62-45	W
Feb. 10	Morehead State	58-41	W
Feb. 11	Eastern Kentucky	54-74	L
Feb. 14	Middle Tennessee	53-52	W
Feb. 15	Miss. St. Co. for Women	42-80	L
Feb. 24	UT-Chattanooga	67-59	W
Feb. 28	Morehead State *	71-40	W
Feb. 29	Murray State *	47-45	W

Feb. 29	Eastern Kentucky	49-62	L
March 5	Union #	80-66	W
March 5	Tennessee Tech #	68-84	L
*KWIC Sta	ite		

Regional II

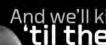
^{***}Kentucky Women's Intercollegiate Conference Tournament ! Played at Rupp Arena

^{**}Tennessee Tech Tournament

^{***}Louisville Classic

 $^{{\}tt ****}{\tt Kentucky\ Women's\ Intercollegiate\ Conf.\ Tourn.}$





Massachusetts.....2-0

Miami (Ohio)16-2

RECORDS VS. ONFERENCES

AMERICAN
Central Florida 2-0
Cincinnati19-6
Connecticut 1-4
Houston0-2
Louisville33-18
Memphis 3-4
Rutgers 3-2
South Florida2-0
Southern Methodistn/a
Temple1-1
TOTAL64-37
101/421111111111111111111111111111111111

AMERICA EAST
Albanyn/a
Binghamtonn/a
Hartfordn/a
Maine 1-0
UMBCn/a
UMass-Lowelln/a
New Hampshiren/a
Stony Brookn/a
Vermontn/a
TOTAL1-0
ATLANTIC 10
Dayton 13-4
Duquesne 2-0
Fordhamn/a
George Masonn/a
George Washington1-2
La Sallen/a
Massachusetts2-0
Rhode Islandn/a
Richmondn/a
Saint Louisn/a
St. Bonaventuren/a
St Joseph's (Pa.) n/a
St. Joseph's (Pa.)n/a
Virginia Commonwealth . 1-1
Virginia Commonwealth . 1-1 TOTAL19-7
Virginia Commonwealth . 1-1 TOTAL19-7 ATLANTIC COAST
Virginia Commonwealth . 1-1 TOTAL
Virginia Commonwealth . 1-1 TOTAL19-7 ATLANTIC COAST
Virginia Commonwealth . 1-1 TOTAL
Virginia Commonwealth . 1-1 TOTAL
Virginia Commonwealth . 1-1 TOTAL
Virginia Commonwealth . 1-1 TOTAL
Virginia Commonwealth . 1-1 TOTAL
Virginia Commonwealth . 1-1 TOTAL
Virginia Commonwealth . 1-1 TOTAL
Virginia Commonwealth . 1-1 TOTAL
Virginia Commonwealth . 1-1 TOTAL
Virginia Commonwealth . 1-1 TOTAL
Virginia Commonwealth . 1-1 TOTAL
Virginia Commonwealth . 1-1 TOTAL
Virginia Commonwealth . 1-1 TOTAL
Virginia Commonwealth . 1-1 TOTAL
Virginia Commonwealth 1-1 TOTAL 19-7 ATLANTIC COAST Boston College n/a Boston College 0-1 1-5 Florida State 1-0 6eorgia Tech 0-0 Maryland 0-1 Miami (Fla.) 5-1 North Carolina 0-5 North Carolina State 2-3 Notre Dame 1-1 Pittsburgh 1-0 Syracuse 3-0 Virginia n/a Virginia 1-1 Wake Forest 1-1
Virginia Commonwealth . 1-1 TOTAL
Virginia Commonwealth . 1-1 TOTAL
Virginia Commonwealth . 1-1 TOTAL
Virginia Commonwealth . 1-1 TOTAL
Virginia Commonwealth . 1-1 TOTAL
Virginia Commonwealth . 1-1 TOTAL
Virginia Commonwealth . 1-1 TOTAL
Virginia Commonwealth . 1-1 TOTAL
Virginia Commonwealth . 1-1 TOTAL
Virginia Commonwealth . 1-1 TOTAL
Virginia Commonwealth . 1-1 TOTAL
Virginia Commonwealth . 1-1 TOTAL
Virginia Commonwealth . 1-1 TOTAL
Virginia Commonwealth . 1-1 TOTAL
Virginia Commonwealth . 1-1 TOTAL
Virginia Commonwealth . 1-1 TOTAL
Virginia Commonwealth . 1-1 TOTAL
Virginia Commonwealth . 1-1 TOTAL
Virginia Commonwealth . 1-1 TOTAL

S VS. MA	JOR C
Kansas Staten/a	COLONIAL
Oklahoma 1-1	College of Charles
Oklahoma State 0-1	Delaware
Texas 0-2	Drexel
Texas Techn/a	Hofstra
TCUn/a West Virginia2-1	James Madison Northeastern
TOTAL7-8	Towson
101AE7-0	UNC-Wilmington
BIG EAST	William and Mary
Butler4-0	TOTAL
Creightonn/a	
DePaul4-0	CONFERENCE USA
Georgetown2-0 Marquette2-1	Charlotte East Carolina
Providencen/a	Florida Atlantic
Seton Hall1-0	Florida Internatio
St. John's (N.Y.)2-1	Louisiana Tech
Villanova1-0	Marshall
Xavier 1-6	Middle Tenn. Stat
TOTAL17-8	North Texas
DIG CIN	Old Dominion
BIG SKY	Rice Southern Miss
Eastern Washingtonn/a Idaho Staten/a	UAB
Montanan/a	UTEP
Montana Staten/a	UTSA
North Dakotan/a	Tulane
Northern Arizonan/a	Tulsa
Northern Coloradon/a	TOTAL
Portland Staten/a	
Sacramento Staten/a Southern Utahn/a	HORIZON LEAGUI Cleveland State
Weber Staten/a	Detroit
Weber State11/a	Green Bay
BIG SOUTH	Illinois-Chicago
Campbelln/a	Oakland
Charleston Southern 1-0	Valparaiso
Coastal Carolinan/a	Wisconsin-Milwa
Gardner-Webbn/a	Wright State
High Pt2-0	Youngstown State TOTAL
Liberty 2-1 Longwood 1-0	IUIAL
N.C. Asheville2-0	IVY LEAGUE
Presbyteriann/a	Brown
Radford1-0	Columbia
Virginia Militaryn/a	Cornell
Winthrop 1-0	Dartmouth
TOTAL10-1	Harvard
BIG TEN	Pennsylvania
Illinois2-4	Princeton Yale
Indiana13-12	TOTAL
lowa0-1	
Michigan1-3	METRO ATLANTIC
Michigan State2-3	Canisius
Minnesota 0-1	Fairfield
Nebraska2-2	lona
Northwestern 2-1 Ohio State 9-13	Manhattan
Penn Staten/a	Marist Monmouth (N.J.)
Purdue 0-2	Niagra
Wisconsin 0-2	Quinnipac
TOTAL31-44	Rider
	Siena
BIG WEST	St. Peter's
Cal Polyn/a	TOTAL
Cal State Fullertonn/a	MID-AMERICAN
Cal State Northridge 1-0 Hawaii 1-1	Akron
Long Beach State 1-0	Ball State
UC-Davisn/a	Bowling Green
UC-Irvinen/a	Buffalo

College of Charleston 3-0 Delaware 1-1 Drexel n/a Hofstra 1-0 James Madison 2-1 Northeastern 2-0 Towson n/a UNC-Wilmington n/a William and Mary 1-0 TOTAL 10-2
CONFERENCE USA Charlotte n/a East Carolina 3-0 Florida Atlantic 2-0 Florida International 2-0 Louisiana Tech 0-3 Marshall 13-2 Middle Tenn. State 13-4 North Texas n/a Old Dominion 3-8 Rice n/a Southern Miss 3-0 UAB 4-0 UTEP n/a UTSA n/a Tulane n/a Tulsa n/a TOTAL 43-17
HORIZON LEAGUE Cleveland State
IVY LEAGUE
METRO ATLANTIC ATHLETIC Canisius n/a Fairfield n/a Iona n/a Iona n/a Manhattan n/a Marist 3-0 Monmouth (N.J.) n/a Niagra n/a Quinnipac n/a Rider n/a Siena n/a St. Peter's n/a TOTAL 3-0
MID-AMERICAN Akron

Northern Illinois	
Ohio University	
Toledo Western Michigan	
TOTAL	
MID-EASTERN ATHLETIC	
Bethune-Cookman	
Coppin State Delaware State	
Florida A&M	
Hampton	
Howard	
MdEastern Shore	
Morgan State	
Norfolk State	
North Carolina A&T North Carolina Central	
Savannah State	
South Carolina State	1-0
TOTAL	
MISSOURI VALLEY	
Bradley	
Drake Evansville	
Illinois State	
Indiana State	
Loyola (III.)	
Missouri State	
Northern Iowa	
Southern Illinois	
Wichita State	
TOTAL	L3-4
MOUNTAIN WEST	
Air Force	n/a
Boise State	
Colorado State	
Colorado State	
Fresno State	n/a n/a
Fresno State	n/a n/a n/a
Fresno State Nevada New Mexico	n/a n/a n/a 1-0
Fresno State Nevada New Mexico San Diego State	n/a n/a n/a 1-0 n/a
Fresno State Nevada New Mexico San Diego State San Jose State	n/a n/a n/a 1-0 n/a n/a
Fresno State Nevada New Mexico San Diego State	n/a n/a n/a 1-0 n/a n/a n/a
Fresno State Nevada New Mexico San Diego State San Jose State UNLV Utah State Wyoming	n/a n/a 1-0 n/a n/a n/a n/a
Fresno State Nevada New Mexico San Diego State UNLV Utah State	n/a n/a 1-0 n/a n/a n/a n/a
Fresno State Nevada New Mexico San Diego State San Jose State UNLV Utah State Wyoming TOTAL	n/a n/a 1-0 n/a n/a n/a n/a
Fresno State Nevada New Mexico San Diego State UNLV Utah State Wyoming TOTAL NORTHEAST	n/a n/a n/a 1-0 n/a n/a n/a n/a
Fresno State	n/a n/a n/a 1-0 n/a n/a n/a n/a n/a
Fresno State	n/a n/a n/a .1-0 n/a n/a n/a n/a .1-0
Fresno State	n/a n/a n/a 1-0 n/a n/a n/a n/a n/a n/a n/a
Fresno State	n/a n/a 1-0 n/a n/a n/a n/a n/a n/a n/a n/a n/a n/a
Fresno State	n/a n/a 1-0 n/a n/a n/a n/a n/a n/a n/a n/a n/a n/a
Fresno State	n/a n/a 1-0 n/a n/a n/a n/a n/a .1-0 .1-0 .1-0
Fresno State	n/a n/a 1-0 n/a n/a n/a n/a n/a .1-0 n/a n/a n/a 1-0 n/a 1-0
Fresno State	n/a n/a 1-0 n/a n/a n/a n/a n/a n/a n/a n/a n/a n/a
Fresno State	n/a n/a 1-0 n/a n/a n/a n/a n/a n/a n/a 2-0 n/a n/a 1-0 1-0
Fresno State	n/a n/a 1-0 n/a n/a n/a n/a n/a n/a n/a 2-0 n/a n/a 1-0 1-0
Fresno State	n/a n/a 1-0 n/a n/a n/a n/a n/a n/a n/a n/a n/a n/a
Fresno State	n/a n/a 1-0 n/a n/a n/a n/a n/a n/a n/a n/a 1-0 n/a n/a 1-0 n/a 1-0 n/a 1-0
Fresno State	n/a n/a 1-0 n/a n/a n/a n/a n/a n/a n/a 1-0 n/a n/a 1-0 n/a 1-0 1-0 n/a 1-0 1-0 1-0 1-0 1-0 1-0 1-0 1-0 1-0 1-0
Fresno State	n/a n/a 1-0 n/a n/a n/a n/a n/a 1-0 n/a n/a 1-0 n/a 1-0 1-0 1-0 1-0 1-0 1-0 1-0 1-0 1-0 1-0
Fresno State	n/a n/a 1-0 n/a n/a n/a n/a n/a 1-0 n/a n/a 1-0 1-0 1-0 1-0 2-0 1-0 1-0 2-0 1-0 2-0 2-0 2-0 2-0 2-0
Fresno State	n/a n/a n/a 1-0 n/a n/a n/a n/a n/a 1-0 n/a n/a 1-0 1-0 1-0 1-0 1-0 1-0 1-0 1-0 1-0 1-0
Fresno State	n/a n/a n/a 1-0 n/a n/a n/a n/a n/a n/a 1-0 n/a 1-0 1-0 1-0 1-0 2-1 1-0 2-1 1-0 2-1 1-0 1-1 2-1 1-0 1-1 1-0 1-1 1-0 1-1 1-1 1-1 1-1 1
Fresno State	n/a n/a n/a 1-0 n/a n/a n/a n/a n/a n/a 1-0 n/a 1-0 1-0 1-0 1-0 1-0 1-0 1-0 1-0 1-0 1-0
Fresno State	n/a n/a n/a 1-0 n/a n/a n/a n/a n/a 1-0 n/a 1-0 n/a 1-0 1-0 1-0 1-0 1-0 1-0 1-0 1-0

5	
UT-Martin91	
PACIFIC 12	
Arizona	n/a
Arizona State	
California	
Colorado	
Oregon	
Oregon State	
Southern Cal	
Stanford	
UCLA	1-4
Utah	
Washington	
Washington State	1-0
TOTAL	
PATRIOT LEAGUE	
American University	1-0
Army	
Boston University	
Bucknell	
Colgate	
Holy Cross	
Lafayette	
Lehigh	
Loyola (Md.)	1-0
Navy	
TOTAL	
SOUTHEASTERN	
Alabama25	-17
Arkansas 19	
Auburn19	
Florida27	
Georgia15	
LSU12	-32
Mississippi State 25	-17
Missouri	
Ole Miss16	
South Carolina 33	
Tennessee10	
Texas A&M	
Vanderbilt22	
TOTAL230-2	
SOUTHERN	
Appalachian State	1-0
Citadel	
Davidson	
Elon	
Furman	1-0
Georgia Southern	1-0
Samford	n/a
UNC Greensboro	n/a
UT-Chattanooga	
Western Carolina	
Wofford	
TOTAL1	
SOUTHLAND	
Abilene Christian	n/a
Central Arkansas	
Houston Baptist	
UIW	
Lamar	
McNeese State	2-0
New Orleans	
Nicholls State	1-0
Northwestern St. (La.)	
	n/a
Oral Roberts	n/a n/a
Oral Roberts Sam Houston State	n/a n/a 2-0
Oral Roberts Sam Houston State Southeastern Louisiana .	n/a n/a 2-0 n/a
Oral Roberts Sam Houston State	n/a n/a 2-0 n/a n/a

TOTAL.....6-1

SOUTHWEST ATHLETIC	
Alabama A&M 2-0	_
Alabama State1-	
Alcorn State1-	
Arkansas-Pine Bluff3-	
Grambling State1-	
Jackson Staten/	
Miss. Valley State 3-	
Prairie View A&Mn/	a
Southern1-0	0
Texas Southernn/s	a
TOTAL12-	0
SUMMIT LEAGUE	
Denvern/	a
IPFW 1-0	0
IUPUI 3-0	
Nebraska-Omaha1-	
North Dakota Staten/s	
South Dakotan/	
South Dakota State 0-	
Western Illinoisn/	
TOTAL5-:	1
SUN BELT	
Ark. Little-Rockn/	
Arkansas Staten/	
Louisiana Lafayetten/	a
Louisiana Monroen/	
Louisiana Monroen/s South Alabama1-	a
South Alabama 1-	a 0
South Alabama 1-0	a 0 a
South Alabama 1-0 UT Arlington n/ Texas State n/	a 0 a a
South Alabama	a 0 a a
South Alabama	a 0 a a 4
South Alabama	a 0 a a 4
South Alabama	a 0 a a 4
South Alabama	a a a 4
South Alabama	a 0 a a 4 4
South Alabama	a 0 a a 4 4 a 0
South Alabama	a 0 a a a 4 4 a 0 a
South Alabama	a 0 a a 4 4 a 0 a 0
South Alabama	a 0 a a a 4 4 a 0 a 0 0
South Alabama	a 0 a a a 4 4 a 0 a 0 0 a
South Alabama	a 0 a a a 4 4 a 0 a a a
South Alabama	a 0 a a a 4 4 a 0 a a a a
South Alabama	a 0 a a a 4 4 a 0 a a a a
South Alabama	a 0 a a a 4 4 a 0 a a a 1
South Alabama	a 0 a a a 4 4 a 0 a a a 1 a
South Alabama	a 0 a a a 4 4 a 0 a a a 1 a
South Alabama	a 0 a a a 4 4 a 0 a a a 1 a 1
South Alabama	a 0 a a a 4 4 a 0 a a a a 1 a a
South Alabama	a 0 a a a 4 4 a 0 a a a a 1 a a
South Alabama	a 0 a a a 4 4 a 0 a 0 0 a a a 1 a 1 a a
South Alabama	a 0 a a a 4 4 a 0 a 0 0 a a a 1 a 1 a a a
South Alabama	a Oaaaa aa aa aa aa
South Alabama	a 0 a a a 4 4 a 0 a 0 0 a a a 1 a 1 a a a a a
South Alabama	a Oaaaa 4 4 a Oaaaa a a a a a a a a

Utah Valleyn/a

UC-Riversiden/a

UC-Santa Barbara 3-0

TOTAL.....6-1





Alabama 25-17	Alaska-Anchorage 1-0	Auburn 19-25	Baylor 2-2	Carson-Newman 2-0	4/1/13 53-83 L(N)
at Lexington: UK leads 12-6	12/29/96 76-41 W(N)	at Lexington: AU leads 10-8	at Waco: BU leads 1-0	12/8/79! 96-58 W(H)	
at Tuscaloosa: Series tied 10-10		at Auburn: AU leads 11-7	at Lexington: UK leads 1-0	12/13/80 ! 93-54 W(H)	Dayton 13-4
at Neutral Sites: UK leads 3-1	Alcorn State 1-0	at neutral: AU leads 5-3	at Neutral Sites: Tied 1-1		1/18/75 52-46 W(A)
Overall Streak: UK has won one	12/28/12 90-23 W(H)	Overall streak: UK has won	Overall Streak: UK has won one	Central Florida 2-0	1/30/76 63-49 W(H)
Largest Margin of Victory: +27,	1/2/14 85-63 W(A)	seven	Largest Margin of Victory: +10,	12/17/89 102-58 W(A)	1/15/77 69-66 W(A)
UK 104 - ALA 77, 1/18/83 (A)	1/23/14 55-57 L(H)	Largest Margin of Victory: +44,	UK 74 - BU 64, 11/17/14 (H)	12/29/93 87-45 W(A)	12/21/77 98-64 W(H) 12/16/78 65-72 L(H)
Largest Margin of Defeat: -29, ALA 78 - UK 49, 12/20/83 (H)	American University 1-0	UK 97 - AU 53, 1/20/13 (H) Largest Margin of Defeat: -42	Largest Margin of Defeat: -34, BU 85 - UK 51, 11/13/12 (A)	Central Michigan 2-0	1/20/84 77-59 W(H)
1/19/78 62-66 LOT(H)	11/25/88 84-46 W(H)	(46-88), 2/10/96 (A)	11/13/12 51-85 L(A)	11/17/13 96-74 W(H)	1/9/85 69-61 W(H)
1/13/79 63-70 L(A)	11/15/00 01 10 11(1.)	2/10/80 88-59 W(N)	12/6/13 133-130 W4OT(N)	11/22/14 71-68 W(A)	1/14/86 84-64 W(A)
2/8/80 77-69 W(N)	Anderson College 0-1	1/31/81 66-70 L(N)	3/29/14 72-90 L(N)	,,	2/24/87 73-57 W(H)
2/26/82 82-76 W(H)	12/19/75 71-81 L(N)	2/18/83 77-55 W(H)	11/17/14! 74-64 W(H)	Central Missouri 1-0	2/10/88 58-68 L(A)
1/18/83 104-77 W(A)		3/3/83 70-85 L(N)		12/18/76 74-67 W(N)	12/6/88 72-59 W(H)
12/20/83 49-78 L(H)	Appalachian State 1-0	2/18/84 63-83 L(A)	Belhaven 0-1		12/30/89 88-58 W(A)
2/12/86 75-76 L(A)	11/14/14 111-74 W(H)	2/2/86 91-90 W2OT(A)	12/17/76 56-74 L(N)	Charleston Southern 1-0	12/15/90! 95-68 W(H)
2/7/87 89-80 W(H)		2/3/87 53-72 L(H)		12/10/04 89-33 W (H)	11/30/96 53-55 L(A)
1/13/88 54-74 L(A)	Arkansas 19-13	2/14/88 57-93 L(A)	Bellarmine 3-0		12/6/97 73-69 W(H)
2/17/89 89-85 W(H)	at Lexington: UK leads 12-3	2/25/89 70-89 L(H)	*1971-72 37-24 W	Chicago State 1-0	3/26/13 84-70 W(N)
2/17/90 74-58 W(A)	at Fayetteville: ARK leads 9-5	2/24/90 60-68 L(A)	59-39 W	12/20/92 95-33 W(N)	3/21/15 94-99 L(H)
1/27/91 65-72 L(H)	at Neutral Sites: UK leads 2-1	1/30/91 69-72 L(H)	*12/29/73 50-30 W	Cincinnet 10 C	Dalassana 4.4
2/1/92 72-78 L(A) 3/8/92 95-87 W(N)	Overall Streak: UK has won five	1/19/92 51-47 W(A)	1/7/74 38-37 W 1/10/75 83-32 W	Cincinnati 19-6 *1972-73 53-29 W(H)	Delaware 1-1 11/24/06 70-86 L(N)
3/8/92 95-87 W(N) 1/31/93 77-73 W(H)	Largest Margin of Victory: +34, UK 77 - ARK 43, 1/15/83 (H)	1/16/93 49-52 L(H) 1/29/94 61-75 L(A)	1/10/75 83-32 W 2/6/76 72-52 W(A)	11/28/78 94-47 W(H)	11/24/06 70-86 L(N) 3/30/13 69-62 W(N)
2/13/94 82-96 L(A)	Largest Margin of Defeat: -33,	1/29/95 62-73 L(H)	2/0/70 /2-32 W(A)	12/1/79 81-45 W(A)	3/30/13 03-02 W(N)
2/11/95 62-68 L(H)	ARK 88 - UK 55, 1/25/97 (A)	3/3/95 75-51 W(N)	Belmont 3-1	12/4/80 76-66 W(H)	Delaware State 1-0
1/20/96 51-66 L(A)	1/15/83 77-43 W(H)	2/10/96 46-88 L(A)	11/22/76 76-65 W(A)	1/15/82 79-66 W(H)	11/10/12 90-50 W(H)
1/22/97 62-78 L(N)	1/24/92 75-74 W(H)	3/1/96 43-58 L(N)	2/21/76 60-75 L(H)	11/27/82 84-76 W(H)	, ,
1/24/98 56-62 L(A)	3/6/92 79-63 W(N)	12/14/97 68-67 W(H)	1/18/88 79-75 W(H)	11/22/83 77-84 L(A)	Delta State 0-1
1/24/99 76-72 W(H)	1/23/93 43-45 L(A)	2/2/97 59-60 L(H)	12/14/14 71-55 W(H)	11/20/84 67-56 W(H)	12/19/75 40-89 L(N)
1/27/2000 67-68 L(A)	2/5/94 81-60 W(H)	2/4/98 53-48 W(A)		1/21/86 80-67 W(H)	
3/2/2000 67-63 W(N)	2/4/95 56-62 L(A)	12/6/98 68-62 W(A)	Boston 1-0	2/18/87 86-56 W(A)	DePaul 4-0
1/25/01 71-64 W(H)	1/28/96 69-65 W(H)	2/4/99 67-68 L(H)	11/13/09 92-58 W(H)	12/30/87 67-60 W(H)	at Lexington: UK leads 2-0
1/6/02 63-62 W(A)	1/25/97 55-88 L(A)	1/6/2000 71-69 W(H)		12/20/88 58-61 L(A)	at DePaul: UK leads 2-0
1/27/02 58-61 L(H)	2/28/97 60-71 L(N)	1/4/01 40-73 L(A)	Bowling Green State 2-0	1/3/90 79-45 W(H)	Overall Streak: UK has won four
1/12/03 59-55 W(H)	1/31/98 63-79 L(H)	1/13/02 66-70 L(H)	11/28/86 74-62 W(H)	2/13/91 82-50 W(A)	Largest Margin of Victory: +24,
2/23/03 73-71 W2OT(A)	1/31/99 69-74 LOT(A)	2/6/03 56-63 LOT(A)	1/2/06 66-62 WOT(H)	1/14/92 82-72 W(H)	UK 96 - DU 64, 12/7/12 (H)
2/22/04 62-59 W(H) 1/9/05 63-69 LOT(A)	1/16/2000 68-60 W(H) 2/6/2000 70-83 L(A)	3/6/03 62-68 L(N) 2/05/04 54-71 L(H)	Bradley 3-0	2/10/93 69-72 L(A) 2/8/94 86-56 W(H)	1/26/83 72-48 W(A) 2/15/84 77-63 W(H)
2/26/06! 80-60 W(H)	1/14/01 60-69 L(A)	2/13/05 50-65 L(A)	at Lexington: UK leads 2-0	1/17/95 52-49 W(A)	12/7/12! 96-64 W(H)
1/11/07 63-62 W(A)	2/4/01 78-84 L(H)	3/3/05 57-62 L(N)	at Peoria: UK leads 1-0	12/28/98 70-59 W(H)	12/12/13 96-85 W(A)
2/17/08 64-44 W(H)	1/17/02 64-76 L(A)	1/19/06! 57-71 L(H)	at Neutral Sites: n/a	12/22/99 68-62 W(A)	,,
1/15/09 67-57 W(A)	2/13/03 60-70 L(H)	1/21/07 68-65 W(A)	Overall Streak: UK has won three	12/22/2000 38-57 L(N)	Detroit Mercy 8-0
1/17/10 88-63 W(H)	2/19/04 58-69 L(A)	1/20/08 62-55 W(H)	Largest Margin of Victory: +40,	2/19/02 57-73 L(A)	2/10/79! 80-61 W(H)
1/30/11 82-69 W(A)	2/27/05 73-67 W(H)	2/12/09 69-81 L(A)	UK 117 - BU 77, 11/27/13 (H)	12/31/02 69-67 W(H)	12/28/83 107-102 W2OT(A)
1/29/12 82-68 W(H)	2/12/06 79-50 W(A)	1/24/10 68-50 W(H)	12/7/90 103-75 W(H)	1/02/04 52-60 L(A)	1/15/85 76-59 W(H)
2/16/12 75-77 L(A)	2/18/07! 87-60 W(H)	2/28/10 53-65 L(A)	12/28/92 78-49 W(A)	11/17/08 58-55 W(H)	2/26/86 99-71 W(H)
1/6/13 87-70 W(A)	3/1/07 72-57 W(N)	3/5/10 65-54 W(N)	11/27/13 117-77 W(H)	12/4/09 68-57 W(A)	12/1/93 82-76 W(A)
1/2/14 85-63 W(A)	2/24/08 59-56 W(A)	2/3/11 69-38 W(H)			12/1/94 71-48 W(H)
1/23/14 55-57 L(H)	1/11/09 72-63 W(H)	2/27/11 76-62 W(A)	Butler 4-0	Clemson 0-1	12/10/05 74-65 W(A)
1/2/15 78-66 W(A)	1/21/10 69-52 W(H)	1/26/12 66-48 W(A)	1/28/92 97-75 W(H)	11/26/99 65-70 L(N)	11/29/06 79-44 W(H)
Alabama-A&M 2-0	2/7/10 71-57 W(A) 1/6/11 67-78 L(A)	1/20/13 97-53 W(H) 1/19/14 73-71 W(A)	1/26/93 83-76 W(A) 11/19/04 82-44 W(H)	Cleveland State 1-0	Drake 0-1
12/19/08 65-45 W(H)	2/24/11 55-54 W(H)	1/8/15 78-57 W(H)	11/15/09 87-66 W(H)	11/29/85 101-63 W(H)	3/12/86 70-73 L(A)
12/18/10 84-58 W(H)	1/5/12 84-72 W(H)	1,0,15 ,007(,	11/15/05 0/00 11(11)	11,25,05 101 05 11(1.)	3,12,00 ,0,0
, -,	2/7/13 80-74 WOT(A)	Austin Peay 5-0	Cal-Santa Barbara 3-0	College of Charleston 3-0	
Alabama-Birmingham 4-0	1/26/14 68-58 W(H)	1/24/76 76-61 W(N)	12/21/08 69-58 W(H)	12/1/80 94-57 W(H)	
2/5/88 76-69 W(H)	2/26/15 56-51 W(A)	12/30/88 95-57 W(H)	11/25/09 68-54 W(A)	12/19/82 106-81 W(H)	
2/5/90 81-71 W(A)		11/15/98 88-71 W(H)	12/21/12 66-38 W(A)	1/31/86 111-64 W(H)	
2/1/91 84-55 W(H)	Arkansas-Pine Bluff 3-0	11/19/99 88-52 W(A)			
12/18/05 90-60 W(H)	12/17/06! 83-46 W(H)	12/30/03 82-56 W(H)	Cal-State Long Beach 1-0	Connecticut 1-4	
	12/21/10 107-35 W(H)		3/18/78 79-69 W(A)	12/31/91 53-81 L(A)	
Alabama State 1-0	12/11/11 101-43 W(H)	Ball State 1-0		12/5/92 75-54 W(H)	
12/8/06 75-46 W(H)		3/19/07 85-82 W(A)	Cal-State Northridge 1-0	11/24/99 62-68 L(A)	
	1	I	12/31/94 74-52 W(A)	3/27/12 65-80 L(N)	

On, on, U of K we are right for the **fight** today

Duka.		1/11/00	02.77		L 2/4/07	04.74	- <u></u>		62.72	1 (N1)	Homeston		1.0	l 11/10/07	71 04	1/4)
Duke	1-5	. ' '	83-77	W(A)	2/4/07	84-74	W(H)	2/1/81	62-73	L(N)	Hampton	66.62	1-0	11/18/97	71-84	L(A)
at Lexington: Ser		1/31/90	80-59	W(H)	2/25/07	79-83	L(A)	1/3/82	62-59	W(H)	3/19/11	66-62	WOT(N)	11/12/06	51-54	L(H)
at Durham: DU	leads 2-0	2/21/91	79-71	W(A)	1/10/08	60-58	W(H)	2/6/82	77-76	W(A)						
at Neutral Sites:	: DU leads 2-0	2/8/93	74-56	W(H)	1/29/09	59-74	L(A)	1/30/83	66-59	WOT(H)	Hawaii		1-1	Indiana St	ate	3-0
Overall Streak: D	OU has won two	2/1/94	99-75	W(H)	2/18/10	77-51	W(H)	2/20/83	81-99	L(A)	11/28/98	66-57	W(A)	12/17/80	93-80	W(H)
Largest Margin o	of Victory: +7,	2/22/95	80-67	W(H)	1/20/11	59-58	W(A)	1/7/83	68-69	L(H)	12/14/02	59-70	L(A)	1/7/82	87-43	W(H)
UK 72 - DU 65, 12	2/8/11 (H)	2/27/96	68-62	W(H)	1/1/12	59-56	W(A)	2/5/84	61-87	L(A)				11/25/05	68-58	W(N)
Largest Margin o	of Defeat: -21,	2/5/97	62-67	L(A)	1/22/12	57-52	W(H)	1/29/85	61-57	W(H)	High Pt.		2-0			
DU 89 - UK 68, 12		2/17/98	76-60	W(A)	3/2/12	71-67	W(N)	2/17/85	65-87	L(A)	1/6/04	83-45	W(H)	Iowa		0-1
	-68 L(N	· '. '.	87-47	W(A)	1/3/13	76-69	W(H)	2/23/86	67-113	L(A)	11/17/12	80-46	W(H)	11/23/91	68-74	L(H)
	-73 L(N		0, 1,	,	1/5/14	73-83	L(H)	2/27/87	64-73	L(H)	Hofstra	00 10	1-0	11,23,31	00 7 1	_(,
	•			0-1		80-86						67-54	W(N)	IPFW		1-0
	•	-			2/9/14		L(A)	3/5/87	64-67	L(N)	11/26/05	07-54	VV(IV)		70.50	
	:-65 W(H		72-78	L(H)	3/7/14	75-70	W(N)	2/7/88	70-86	L(A)				11/21/03	79-59	W(H)
	69 L(H				1/15/15	62-56	W(H)	2/4/89	70-92	L(H)	Holy Cross	5	1-0			
12/21/14 68-	-89 L(A	Evansville	•	0-2				2/3/90	75-78	L(A)	12/28/91	87-69	W(N)	IUPUI		3-0
		12/22/01	72-78	L(H)	Florida A8	&M	2-0	2/3/91	71-87	L(H)	, ,,,,		()	11/29/2000	76-75	W(H)
Duquesne	2-0	12/04/02	66-70	L(A)	11/21/05	84-55	W(H)	1/11/92	65-83	L(A)	Houston		0-2	11/18/05	81-52	W(H)
11/24/90 10:	1-56 W(H				12/13/09	91-39	W(H)	1/10/93	69-60	W(H)	11/30/91	70-76	L(H)	12/30/08	82-60	W(H)
11/28/03 90-	-83 W(N	Florida		27-24				1/23/94	71-70	W(A)	11/26/2000	77-78	L(N)			
	`	at Lexingto	n: LIK leads	14-10	Florida At	tlantic	2-0	1/22/95	57-68	L(H)			. ,	Jacksonvil	le State	1-0
East Carolina	3-0	_			12/30/200		W(H)	2/13/96	55-75	L(A)	Howard		1-0	11/15/11	100-25	W(H)
					1 ' '							CF C2		11/13/11	100-23	VV(11)
	-65 W(A		Ile: UF lead:		11/18/07	61-53	W(H)	2/8/97	62-80	L(H)	12/29/86	65-62	W(N)	1		
	-67 W(H							2/11/98	87-46	L(A)				James Ma		2-1
11/28/87 93-	-75 W(H	Overall stre	eak: UK has	won two	Florida Gu	ulf Coast	1-0	2/7/99	80-76	W(H)	Illinois		2-4	1/16/81	72-54	W(H)
		Largest Ma	rgin of Victo	ory: +36,	12/18/75	79-77 V	W2OT(N)	2/27/99	62-68	L(N)	3/14/82	88-80	W(H)	3/13/91	62-70	L(N)
East Tennesse	ee St. 2-1	UK 97 - UF	61, 12/31/8	31 (H)				2/17/2000	69-73	L(H)	12/21/84	77-60	W(A)	3/26/08	84-76	W(H)
at Lexington: UK	leads 2-1	Largest Ma	rgin of Defe	eat: -42,	Florida In	ternation	al 2-0	3/3/2000	45-63	L(N)	12/7/85	74-78	L(A)	l		
Overall Streak: U	JK has won one	UK 58 - UF	100, 1/4/98	3 (A)	12/17/200	0 60-58	W(A)	2/15/01	58-91	L(A)	12/14/86	76-78	L(H)	Kansas		2-1
Largest Margin o	of Victory: +45,	12/15/78	80-69	W(H)	12/1/05	71-56	W(H)	2/3/02	50-76	L(H)	12/18/88	71-84	L(A)	3/16/78	92-87 W	V2OT(A)
UK 97 - ETSU 52,		12/31/81	97-61	W(H)			` ,	1/26/03	59-71	L(A)	11/27/14	71-77	L(N)	1/7/92	51-62	L(A)
Largest Margin o		2/20/82	89-87	W(A)	Florida St	ato	1-0	1/11/04	53-74	L(H)			-()	12/31/92	71-61	W(H)
					12/30/93	58-55					Illimaia Chi		1.0	12/31/32	71 01	**(11)
ETSU 59 - UK 50		12/21/82	71-66	W(H)	12/30/93	36-33	W(N)	2/29/04	62-73	L(A)	Illinois-Ch		1-0	W	C+-+-	2.0
	'-52 W(H		66-68	L(H)	_			1/13/05!	71-63	W(H)	11/28/97	60-46	W(N)	Kentucky		2-0
12/12/08 50-	1-59 L(H	2/22/83	78-68	W(A)	Furman		1-0	2/6/05	64-68	L(A)				1/16/89	92-53	W(H)
12/15/13 73-	-56 W(H	2/3/84	76-61	W(A)	12/6/08	74-35	W(H)	2/2/06	57-91	L(A)	Illinois Sta	ite	1-1	11/24/89	121-41	W(H)
		1/26/85	64-69	L(A)				2/15/07!	72-82	LOT(H)	11/29/86	78-70	W(H)	l		
Eastern Illinois	is 2-0	2/15/85	54-57	L(H)	Georgeto	wn Colleg	ge	3/2/07	40-72	L(N)	1/10/88	78-84	L(A)	Kent State	•	2-0
12/17/90 82-	-48 W(H	1/18/86	66-68	L(A)	*2/22/190	4 14-10	w	1/31/08	47-44	W(A)				11/23/90	114-83	W(H)
12/19/98 90-	-71 W(N	2/14/87	83-76	W(H)	*3/10/190	6 14-15	L	3/7/08	57-50	W(N)	Immacula	ta	1-0	12/29/06	82-47	W(N)
		3/4/87	75-53	W(N)	*3/5/22	10-2	W	2/26/09	57-61	L(H)	12/15/77	74-64	W(H)	1		
Eastern Michig	igan 1-0		64-68	L(A)	*2/9/23	22-11	W	3/5/09	64-82	L(N)			(,	Lafayette		1-0
	-68 W(H		97-90	W(H)	*1922-23	No Score		1/7/10	60-61	LOT(A)	Indiana		13-12	12/29/01	83-60	W(N)
3/18/03 /3	-08 W(11											F7.00		12/23/01	83-00	VV (14)
		3/3/89	64-67	L(N)	*1/11/24	18-9	W(A)	2/11/10	64-48	W(H)	1/24/74	57-88	L			
Eastern Kentu	ıcky 22-6	. ' -'-	84-70	W(A)	*3/5/24	26-5	W(H)	1/9/11	59-61	L(H)	12/6/76	58-57	W(A)	Liberty		2-1
*1972-73 39-	1-58 I	3/2/90	54-70	L(N)				2/17/11	51-69	L(A)	12/17/76	57-46	W(N)	12/12/98	76-80	L(H)
*1973-74 50-)-56 I	2/23/91	67-65	W(H)	Georgeto	wn	2-0	1/19/12	69-64	W(A)	1/20/78	73-34	W(H)	12/11/99	69-57	W(A)
*2/21/74 No	Score I	2/29/92	73-77	L(A)	11/27/93	87-82	W(H)	2/3/13	71-75	L(H)	12/15/79!	102-52	W(H)	3/20/10	83-77	W(N)
1/29/75 54-	-63 I	2/28/93	69-72	L(H)	12/8/05	63-47	W(A)	3/9/13	60-38	W(N)	2/13/79	59-53	W(A)	l		
2/11/75 54-	-74 I	1/4/94	64-81	L(A)				1/30/14	56-58	L(A)	12/6/80	93-62	W(A)	Lipscomb		2-0
	-62 I	12/16/95	46-69	L(N)	George W	/ashingto	n 1-2	2/1/15	80-72	W(H)	12/8/81 !	83-68	W(H)	at Lexington:	UK leads 1-0)
	-70 L(A		63-55	W(H)	12/14/91	62-71	L(A)	_, _, _,		(,	12/8/82	85-72	W(A)	at Nashville:		
	76 L(H		53-77	L(H)	11/14/07	65-75	L(H)	Georgia So	outhorn	1-0	3/18/83	76-87	L(N)	at Neutral: U		
					1											
	-79 W(H		58-100	L(A)	11/23/08	67-48	W(H)	11/13/13	103-38	W(H)	12/6/83	58-54	W(H)	Overall Streat		
	-73 W(A		63-70	L(H)							12/7/84	64-65	L(A)	Largest Margi	in of Victory	: +67,
1/25/78 85-	-73 W(H	1/3/99	63-77	L(H)	Georgia		15-36	Georgia St	tate	1-0	12/13/85	60-68	L(H)	UK 116 - LU 4	9, 11/21/13	(H)
1/5/79 73-	-52 W(H	1/28/99	80-70	W(A)	at Lexington	n: UGA lead	ls 13-9	2/4/82	86-65	W(A)	12/3/86	63-61	W(A)	11/25/07	76-55	W(N)
1/22/79 76-	i-54 W(A	1/10/2000	72-58	W(A)	In Mem. Colis	seum: UGA le	eads 12-8				12/9/87	75-68	W(H)	11/21/13	116-49	W(H)
12/17/79 100	0-77 W(H	1/7/01	48-85	L(H)	at Athens: \	JGA leads 1	17-4	Grambling	g State	1-0	12/10/88	71-83	L(A)			
	-60 W(A		59-81	L(A)	at Neutral S				109-46	W(H)	12/4/89 !	76-48	W(H)	Long Islan	d	2-0
	-62 W(A		49-47	W(H)	Overall Stre			,,	0		12/2/90	64-80	L(A)	12/15/02	72-64	W(N)
								Green Po	,	1.0				11/29/08		
	-60 W(H		56-76	L(A)	Largest Mai			Green Bay		1-0	12/30/90	78-71	W(H)	11/29/08	46-43	W(N)
	'-67 W(H		59-70	L(H)	UK 60 - UGA			3/19/12	65-62	W(N)	12/7/93	74-86	L(H)			
1/5/86 97-	'-55 W(H	1/12/06	80-65	W(A)	Largest Mai						12/7/94	60-65	L(A)	Longwood		1-0
							100 (1)			4.0	1 12/0/05	C 4 74	1 (61)		70 44	W(H)
	-56 W(A		61-68	L(H)	UGA 113 - U		/86 (A)	Gonzaga		1-0	12/8/95	64-71	L(N)	1/4/05	79-41	VV(11)
	i-56 W(A i-79 W(H		61-68 88-70	L(H) W(N)	1/18/80	82-61	W(H)	3/25/12	79-62	W(N)	12/15/96	62-74	L(N) L(H)	1/4/05	79-41	vv(11)



KENTUCKY WOMEN'S BASKETBALL



LSU 12-32	Louisville 33-18	12/5/04 49-66 L(A)	Memphis 3-4	2/25/88 76-68 W(H)	Mississippi State
at Lexington: LSU leads 10-7	at Lexington: UK leads 21-4	12/3/04 49-66 L(A) 12/28/05! 55-64 L(H)	11/17/77 101-94 W(H)	1/8/89 68-66 W(A)	College of Women 0-1
at Baton Rouge: LSU leads 14-3	at Louisville: UL leads 13-11	12/3/06 75-83 L(A)	1/31/82 69-70 L(H)	2/27/90 72-56 W(H)	2/15/75 42-80 L
at Neutral Sites: LSU leads 8-2	at Neutral: Series tied 1-1	12/20/07! 65-80 L(H)	1/3/83 71-75 L(A)	3/21/08 68-66 WOT(H)	
Overall Streak: LSU has won one	Overall Streak: UK has won four	12/14/08 59-75 L(A)	12/4/93 91-63 W(H)	12/28/09 51-57 L(A)	Mississippi State
Largest Margin of Victory: +18,	Largest Margin of Victory: +36,	12/20/09 101-67 W(H)	12/19/94 71-81 L(A)	12/29/10 81-72 W(H)	University for Women 1-1
UK 89 - LSU 71, 2/26/94 (H)	UK 75 - UL 39, 12/15/75 (A)	12/5/10 52-78 L(A)	11/24/01 55-63 L(A)	12/28/11 58-70 L(A)	11/18/77 78-75 W(A)
Largest Margin of Defeat: -43,	Largest Margin of Defeat: -26,	12/4/11 74-54 W(H)	12/30/06 86-51 W(H)	12/9/12 68-46 W(H)	11/18/78 76-81 LOT(N)
UK 39 - LSU 82, 1/16/03 (A)	UK 52 - UL 78, 12/5/10 (A)	12/2/12 48-47 W(A)		11/24/13 84-72 W(A)	
2/27/82 85-71 W(H)	*2/17/12 19-13 W(H)	12/1/13! 69-64 W(H)	Miami (Fla.) 5-1	12/12/14 78-62 W(H)	Mississippi Valley St. 3-0
3/3/84 81-91 L(N)	*1/17/13 20-19 W	12/7/14 77-68 W(A)	2/8/85 108-53 W(H)		12/19/06 84-37 W(H)
1/28/86 63-76 L(H)	*3/5/13 23-14 W	Lovele (Md)	12/6/86 71-55 W(A)	Minnesota 0-1	1/1/10 93-48 W(H)
3/1/86 66-77 L(N) 1/17/87 73-83 L(A)	*1/30/14 12-23 L(H) *2/3/14 20-19 W(A)	Loyola (Md.) 1-0 12/1/95 67-54 W(N)	12/9/89 80-71 W(N) 3/23/90 80-68 W(N)	11/23/07 80-92 L(N)	11/27/11 90-51 W(H)
2/23/88 74-88 L(H)	*1/22/15 27-16 W(H)	12/1/93 07-34 W(N)	12/19/2000 59-74 L(A)	Mississippi State 25-17	Missouri 4-1
2/14/89 72-86 L(A)	*2/27/15 8-11 L(A)	Maine 1-0	12/1/01 60-57 W(H)	at Lexington: UK leads 11-8	at Lexington: UK leads 2-0
1/11/90 79-89 LOT(H)	*2/5/16 10-12 L(H)	3/22/90 76-66 W(N)	,-,	at Starkville: UK leads 9-8	at Columbia: UK leads 2-0
1/6/91 74-78 L(A)	*2/22/16 32-24 W(A)		Miami (Ohio) 16-2	at Neutral Sites: UK leads 5-1	at Neutral: MU leads 1-0
3/2/91 76-96 L(N)	*3/10/17 24-12 W(H)	Marist 3-0	12/5/82 90-61 W(H)	Overall Streak: UK has won nine	Overall Streak: UK has won
2/16/92 71-55 W(H)	*2/28/22 9-10 L(H)	at Lexington: UK leads 3-0	11/29/84 76-60 W(A)	Largest Margin of Victory: +53,	three
2/13/93 72-65 W(A)	*1922-23 5-8 L(A)	Overall Streak: UK has won	11/30/89 61-56 W(A)	UK 100 - MSU 47, 1/17/13 (H)	Largest Margin of Victory:+26,
2/26/94 89-71 W(H)	*1922-23 18-6 W(H)	three	12/5/90 72-68 W(H)	Largest Margin of Defeat: -50,	UK 69 - MU 43, 1/13/13 (A)
2/25/95 63-49 W(A)	*1922-23 18-6 W	Largest Margin of Victory: +31,	11/26/91 90-60 W(H)	UK 46 - MSU 96, 2/16/03 (A)	Largest Margin of Defeat: -35,
1/7/96 52-62 L(H)	*1/26/24 No Score W(H)	UK 96 - MC 65, 12/26/93 (H)	12/23/95 62-71 L(A)	1/15/79 52-67 L(A)	MU 86 - UK 51, 11/25/00 (N)
1/5/97 63-73 L(A)	*2/2/24 15-9 W(A)	12/26/93 96-65 W(H)	12/13/96 71-63 W(H)	1/19/80 86-68 W(H)	11/25/89 102-84 W(H)
1/14/98 74-71 WOT(H) 1/14/99 59-67 L(A)	12/15/75 75-37 W(A) 1/11/75 57-40 W(H)	12/30/12 78-56 W(H) 11/8/13 75-61 W(A)	12/20/97 71-64 W(A) 12/9/98 76-56 W(H)	1/30/81 106-82 W(N) 2/23/85 55-58 L(H)	11/25/2000 51-86 L(N) 1/13/13 69-43 W(A)
1/14/99 59-67 L(A) 2/26/99 81-71 W(N)	3/3/76 75-59 W(H)	11/8/13 75-61 W(A)	11/22/99 77-39 W(A)	2/23/85 55-58 L(H) 2/16/86 66-54 W(H)	1/12/14 80-69 W(H)
1/20/2000 59-66 L(H)	12/19/77 94-88 WOT(A)	Marquette 2-1	11/21/2000 77-71 W(H)	1/30/87 61-81 L(A)	1/25/15 83-69 W(A)
1/18/01 64-87 L(A)	1/29/77 45-60 L(A)	12/2/89 96-68 W(H)	12/5/01 64-73 L(A)	1/7/88 61-68 L(H)	2,23,23 03 03(,,,
3/1/01 57-72 L(N)	2/24/77 73-92 L(H)	12/19/90 86-60 W(A)	12/21/02 108-102 WOT(H)	1/31/89 54-64 L(A)	Morehead State 27-4
1/24/02 59-75 L(H)	3/3/77 85-61 W(H)	3/30/08 64-69 L(H)	12/20/03 64-58 W(A)	1/15/90 86-61 W(H)	at Lexington: UK leads 17-1
3/1/02 62-74 L(N)	1/11/78 85-72 W(H)		1/3/09 80-55 W(A)	2/9/91 75-64 W(A)	(since 1976)
1/16/03 39-82 L(A)	12/11/79 76-57 W(A)	Marshall 13-2	12/1/09 107-53 W(H)	1/4/92 75-52 W(H)	at Morehead: UK leads 8-3
1/18/04 69-70 L(H)	1/8/79 49-51 L(A)	*1971-72 50-77 L	11/14/10 84-71 W(A)	1/4/93 73-53 W(A)	(since 1976)
2/17/05 58-81 L(A)	2/6/79 67-68 L(H)	*1972-73 51-46 W	11/28/12 92-53 W(H)	3/5/93 84-73 W(N)	Overall Streak: UK has won 10
12/18/05 36-66 L(H)	3/3/79 61-65 L(N)	*2/23/74 50-53 L		1/16/94 81-79 W(H)	Largest Margin of Victory:+41,
3/4/06 52-79 L(N)	2/16/80 83-64 W(H)	2/5/75 60-45 W(A)	Michigan 1-3	1/15/95 65-53 W(A)	UK 104 - MSU 63, 1/17/76 (H)
1/18/07 58-76 L(A) 1/27/08! 46-72 L(H)	2/29/80 85-54 W(H) 1/8/81 88-66 W(A)	12/10/75 57-56 W(H) 12/8/76 65-58 W(A)	1/23/81 98-71 W(H) 11/22/96 54-68 L(N)	2/17/96 78-60 W(H) 2/16/97 74-57 W(A)	Largest Margin of Defeat: -17, MSU 86 - UK 69, 2/24/79 (A)
2/21/08 48-52 L(A)	2/14/81 83-59 W(H)	2/1/78 93-43 W(H)	12/8/07 59-63 L(A)	2/15/98 71-62 W(H)	*2/11/70 56-30 W
3/8/08 49-66 L(N)	2/23/82 84-80 W(H)	3/2/81 100-60 W(H)	11/15/08 60-70 L(H)	2/26/98 48-67 L(N)	*3/4/70 50-48 W
1/25/09 56-59 L(H)	1/20/83 79-66 W(A)	2/8/85 95-80 W(H)	, ,	2/14/99 78-83 L(A)	*2/12/71 62-29 W
2/22/09 56-57 L(A)	2/25/84 94-83 W(H)	11/22/85 102-73 W(A)	Michigan State 2-3	2/27/2000 46-63 L(H)	*2/20/71 56-40 W
1/28/10 71-62 W(A)	1/19/85 63-67 L(A)	1/10/88 57-58 L(A)	12/8/89 89-72 W(A)	2/25/01 66-74 L(A)	*1971/72 56-33 W
2/13/11 49-47 W(H)	2/14/86 87-77 W(H)	1/13/89 72-61 W(H)	11/27/96 50-76 L(H)	1/3/02 54-59 L(H)	50-47 W
3/4/11 60-58 W(N)	11/27/87 98-77 W(H)	12/1/92 79-44 W(H)	11/25/97 57-71 L(A)	2/28/02 75-72 W(N)	*1972/73 54-39 W
2/5/12 51-61 L(A)	2/21/87 70-48 W(A)	2/16/94 66-43 W(A)	3/20/06 63-67 L(N)	2/16/03 46-96 L(A)	52-42 W
3/3/12 61-72 L(N)	1/18/89 77-73 W(A)	2/8/95 91-58 W(H)	3/22/10 70-52 W(N)	1/22/04 67-80 L(A)	*1/28/74 32-37 L
1/27/13 73-60 W(H) 2/24/13 72-77 L(A)	2/15/90 83-68 W(H) 1/17/91 63-70 L(A)	2/7/96 66-72 L(A) 1/02/03! 75-42 W(H)	Middle Tennessee St. 13-4	2/15/04 41-54 L(H) 1/20/05 59-72 L(A)	*2/22/74 55-33 W *3/2/74 55-33 W
2/2/14 63-56 W(H)	2/19/92 81-71 W(H)	1/02/03 : 73-42 W(H) 12/12/04 73-55 W(A)	at Lexington: UK leads 8-1	2/20/05 55-71 L(H)	2/10/75 58-41 W
1/18/15 79-84 L(A)	1/6/93 58-53 W(A)	12/12/04 /3-33 W(A)	at Murfreesboro: UK leads 4-3	2/19/06 51-46 W(A)	2/28/75 71-40 W
1,10,13 7504 2(11)	1/19/94 95-62 W(H)	Maryland 0-1	Overall Streak: UK has won three	1/25/07! 75-83 L2OT(H)	1/17/76 104-63 W(H)
Louisiana Tech 0-3	1/11/95 76-77 LOT(A)	3/21/81 82-83 L(A)	Largest Margin of Victory: +22, UK	1/13/08 64-60 W(A)	2/2/76 75-60 W(A)
3/20/82 60-82 L(A)	2/19/96 74-66 W(H)		68 - MTSU 46, 12/9/12 (H)	1/18/09 45-52 L(H)	2/22/77 84-73 W(H)
1/3/87 63-64 L(H)	2/18/97 52-64 L(A)	Massachusetts 2-0	Largest Margin of Defeat: -12, MT	1/31/10 69-59 W(A)	12/17/77 72-73 L(A)
1/4/89 63-95 L(A)	11/27/98 73-62 W(N)	11/25/94 73-55 W(H)	70 - UK 58, 12/28/11 (A)	3/6/10 76-65 W(N)	1/25/77 76-68 W(A)
	1/21/98 62-80 L(A)	12/28/97 57-51 W(N)	2/14/75 53-52 W(n/a)	1/16/11 72-60 W(H)	12/11/78 76-83 L(H)
	1/20/99 69-56 W(A)		11/19/77 82-80 W(A)	1/8/12 88-40 W(H)	2/23/78 75-68 W(H)
	2/22/2000 75-65 W(H)	McNeese State 2-0	11/17/78 87-90 L(A)	2/26/12 76-40 W(A)	3/3/78 84-76 W(H)
	12/9/2000 57-63 L(A)	11/28/09 85-50 W(H)	1/6/83 73-68 W(H)	1/17/13 100-47 W(H)	2/24/79 69-86 L(A)
	12/19/01 72-53 W(H)	3/17/12 68-62 W(N)	1/9/84 68-74 L(H)	2/27/14 81-74 WOT(A)	1/22/80 86-67 W(H)
	1/5/03 62-86 L(A) 12/3/03! 84-80 WOT(H)		11/30/85 85-77 W(H) 12/20/86 79-68 W(A)	2/12/15 92-90W2OT(H) 3/6/15 76-67 W(N)	2/20/80 90-79 W(A) 3/1/80 80-61 W(H)
	12/3/03! 84-80 WOT(H)	l	12/20/86 79-68 W(A)	3/6/15 76-67 W(N)	3/1/80 80-61 W(H)





1/1/81	84-64	W(H)	New Mex	ico	1-0	Notre Dar	me	1-1	Ole Miss		16-21	Purdue		0-2	2/20/2000	51-64	L(A)
2/21/81	66-51	W(A)	12/6/99	62-52	W(A)	11/21/10	81-76	W(H)	at Lexingtor	n: UK leads		12/18/99	40-48	L(N)	2/11/01	62-70	L(A)
11/24/84	77-66	W(H)	, ,		. ,	12/18/11	83-92	L(A)	at Oxford: U			12/1/2000	67-87	L(H)	2/18/01	61-59	W(H)
12/2/85	73-58	W(H)	New Orle	ans	1-1				at neutral: 1	Γied 1-1					1/20/02	49-78	L(A)
12/20/87	101-83	W(H)	1/30/84	85-68	W(H)	Oakland		1-0	Overall stream	ak: UM has	won one	Radford		1-0	2/10/02	73-74	L(H)
1/7/87	73-57	W(A)	2/1/85	81-86	L(A)	3/15/07	65-56	W(A)	Largest Mar	gin of Vict	ory: +41,	11/26/88	89-83	W(H)	2/2/03	46-49	L(H)
1/3/89	70-74	L(A)							UK 82 - UM	41, 2/2/12	2 (H)				2/27/03	51-97	L(A)
2/20/90	106-71	W(H)	Nicholls S	tate	1-0	Ohio State	е	9-13	Largest Ma	rgin of De	feat: -31,	Rutgers		3-2	1/25/04	75-61	W(A)
2/6/91	83-67	W(A)	12/21/04 !	106-51	W(H)	2/2/75	66-77	L(A)	UM 83 - UK	52, 1/2/9	7 (A)	1/12/80 !	97-78	W(H)	2/26/04	71-54	W(H)
2/5/92	79-58	W(H)				12/20/75	60-56	W(A)	2/9/80	62-79	L(N)	1/11/81	67-69	LOT(A)	1/30/05	66-50	W(H)
1/13/93	66-38	W(H)	UNC-Ashe		2-0	2/16/76	50-70	L(A)	2/1/84	69-59	W(H)	2/16/83	89-80	W(A)	2/24/05	47-60	L(A)
2/15/95	78-49	W(H)	1/24/95	98-76	W(H)	11/30/77	58-70	L(H)	2/3/85	56-82	L(A)	1/17/84	74-45	W(H)	1/8/06	72-60	W(H)
11/17/09	72-55	W(A)	2/1/95	70-55	W(A)	12/2/78	70-59	W(H)	1/8/86 !	69-72	L(H)	11/27/04	60-74	L(N)	2/9/06	75-71	W(A)
11/12/10	82-48	W(H)				1/27/80	90-59	W(H)	1/28/87	64-72	L(A)				1/4/07	59-55	W(H)
11/11/11	96-60	W(A)	UNC-Chap		0-5	12/12/81	69-75	L(A)	2/2/88	67-75	L(H)	Saint Fran		1-0	1/28/07	56-66	L(A)
11/23/12	73-37	W(H)	1/7/78	65-73	L(A)	12/2/82	73-60	W(H)	1/28/89	52-70	L(A)	1/2/05	85-73	W(H)	1/24/08	66-62	W(A)
11/19/14	91-62	W(H)	12/31/93	75-80 64-102	LOT(N)	12/2/83	73-68 74-61	W(A)	1/27/90!	64-71	L(H)	Camford		1.0	3/2/08!	57-65 61-47	L(H)
Morris Br		1-0	11/28/01 11/25/03 !		L(A) L(H)	11/27/84 ! 12/30/85	70-66	W(H) W(A)	2/16/91 2/23/92	87-81 69-82	W(A)	Samford 12/21/11	90-61	1-0 W(H)	2/5/09 3/1/09	70-53	W(H)
12/23/02	106-32	W(H)	3/21/11	74-86	L(N)	12/30/85	71-76	L(H)	12/18/93	47-51	L(H) L(H)	12/21/11	90-01	vv(⊓)	1/14/10	70-33 71-79	W(A) L(A)
12/23/02	100-32	vv(⊓)	3/21/11	74-60	L(IV)	11/29/88	80-82	L(H)	2/20/93	65-77	L(A)	Sam Hous	ton Stat	e 2-0	2/21/10	71-79	W(H)
Morris Ha	rvey Colle	øe 1-0	UNC-Char	lotte	0-1	11/28/89	86-89	L3OT(A)	12/17/95	58-66	L(A)	11/23/01	100-55	W(N)	1/13/11	66-48	W(H)
12/1/76	78-70	W(A)	12/11/92	54-57	L(N)	11/28/90	107-73	W(H)	1/3/96	60-68	L(H)	11/25/11	73-52	W(H)	2/10/11	61-66	L(A)
, _,		(,	,,,		_(,	1/7/92	94-101	LOT(A)	1/2/97	52-83	L(A)	,,		,	1/15/12	66-58	W(A)
Mount Sa	int Joseph	3-0	North Car	olina Sta	te 2-3	12/21/93	81-94	L(H)	1/10/98	76-49	L(H)	San Franc	isco	0-1	2/23/12	53-50	W(H)
1/31/75	72-39	W	3/6/80	63-71	L(A)	12/4/94	59-75	L(A)	1/10/99	57-60	L(A)	11/29/03	67-59	L(A)	1/24/13	50-55	L(A)
1/31/76	53-50	W(A)	12/4/81	67-77	L(A)	11/29/95	67-77	L(H)	2/25/99	75-59	W(N)				2/14/13	78-74	W(H)
2/21/77	85-64	W(H)	3/10/81	75-74	WOT(H)	12/4/96	66-84	L(A)	2/24/2000	59-57	W(A)	Seton Hal	I	1-0	1/9/14	59-68	L(A)
			12/28/84	78-69	W(A)	12/3/97	68-51	W(H)	2/22/01	54-75	L(H)	12/5/81	90-62	W(A)	2/20/14	58-81	L(H)
Murray St	ate	13-0	12/30/95	62-66	L(N)	11/19/98	92-84	WOT(A)	2/7/02	66-76	L(A)				3/8/14	68-58	W(N)
*3/10/72	43-44	L(N)				1/6/07	51-53	L(A)	1/23/03	83-66	W(H)	South Ala	bama	1-0	1/11/15	60-68	L(A)
*2/12/72	43-38	W(N)	North Car	olina A8	T 2-0				2/01/04	88-90	LOT2(A)	12/30/07	66-56	W(A)	3/1/15	67-56	W(H)
*2/17/73	52-45	W(A)	12/6/05	71-40	W(H)	Ohio		2-1	1/16/05	70-63	W(H)						
			, -,						1,10,00								
*3/2/73	47-59	L(H)	1/1/09	72-63	W(H)	12/2/82	73-60	W(H)	1/22/06	81-75	W(A)	South Car	olina	33-22	South Car	olina Stat	e 1-0
*3/2/74	47-59 53-49	W(N)		72-63		12/2/82 12/28/87	98-85	W(H) W(H)	1/22/06 2/16/06	81-75 65-61	W(A) W(H)	South Car at Lexington			South Car 1/5/80	olina Stat 87-72	e 1-0 W(A)
*3/2/74 2/29/75	47-59 53-49 47-45	W(N) W(A)	1/1/09 Northeast	tern	2-0	12/2/82			1/22/06 2/16/06 1/14/07	81-75 65-61 65-67	W(A) W(H) LOT(H)		ı: UK leads	20-6	1/5/80	87-72	W(A)
*3/2/74 2/29/75 12/13/77	47-59 53-49 47-45 102-64	W(N) W(A) W(H)	1/1/09 Northeast 12/29/97	tern 76-39	2-0 W(N)	12/2/82 12/28/87 12/3/88	98-85 77-80	W(H) L(A)	1/22/06 2/16/06 1/14/07 2/8/07	81-75 65-61 65-67 69-61	W(A) W(H) LOT(H) W(A)	at Lexingtor at Columbia at Neutral:	n: UK leads n: USC lead UK leads 4	5 20-6 Is 16-9	1/5/80 S. Carolina	87-72 a-Upstate	W(A)
*3/2/74 2/29/75 12/13/77 2/16/78	47-59 53-49 47-45 102-64 79-58	W(N) W(A) W(H) W(A)	1/1/09 Northeast	tern	2-0	12/2/82 12/28/87 12/3/88 Oklahoma	98-85 77-80	W(H) L(A)	1/22/06 2/16/06 1/14/07 2/8/07 2/7/08!	81-75 65-61 65-67 69-61 59-54	W(A) W(H) LOT(H) W(A) W(H)	at Lexingtor at Columbia at Neutral: Overall Stre	n: UK leads n: USC lead UK leads 4 ak: UK has	s 20-6 ls 16-9 -0 s won one	1/5/80 S. Carolina 11/10/07	87-72 a-Upstate 74-59	2-0 W(H)
*3/2/74 2/29/75 12/13/77 2/16/78 12/6/78	47-59 53-49 47-45 102-64 79-58 86-68	W(N) W(A) W(H) W(A) W(A)	1/1/09 Northeast 12/29/97 11/17/11	76-39 81-47	2-0 W(N) W(H)	12/2/82 12/28/87 12/3/88 Oklahoma 3/30/10	98-85 77-80 a 68-88	W(H) L(A) 1-1 L(N)	1/22/06 2/16/06 1/14/07 2/8/07 2/7/08! 2/1/09	81-75 65-61 65-67 69-61 59-54 60-69	W(A) W(H) LOT(H) W(A) W(H) L(A)	at Lexingtor at Columbia at Neutral: Overall Stre Largest Mar	n: UK leads n: USC lead UK leads 4 ak: UK has gin of Vict	s 20-6 ls 16-9 -0 s won one	1/5/80 S. Carolina	87-72 a-Upstate	W(A)
*3/2/74 2/29/75 12/13/77 2/16/78 12/6/78 2/3/79	47-59 53-49 47-45 102-64 79-58 86-68 82-72	W(N) W(A) W(H) W(A) W(A) W(H)	1/1/09 Northeast 12/29/97 11/17/11 Northeast	tern 76-39 81-47 t Louisia	2-0 W(N) W(H)	12/2/82 12/28/87 12/3/88 Oklahoma	98-85 77-80	W(H) L(A)	1/22/06 2/16/06 1/14/07 2/8/07 2/7/08! 2/1/09 2/4/10	81-75 65-61 65-67 69-61 59-54 60-69 80-66	W(A) W(H) LOT(H) W(A) W(H) L(A)	at Lexingtor at Columbia at Neutral: Overall Stre Largest Mar UK 93 - USC	n: UK leads I: USC lead UK leads 4 ak: UK has gin of Vict 65, 2/21/9	s 20-6 ls 16-9 -0 s won one cory:+28,	5. Carolina 11/10/07 11/25/12	87-72 a-Upstate 74-59 100-34	W(A) 2-0 W(H) W(H)
*3/2/74 2/29/75 12/13/77 2/16/78 12/6/78 2/3/79 3/1/79	47-59 53-49 47-45 102-64 79-58 86-68 82-72 82-59	W(N) W(A) W(H) W(A) W(A) W(H) W(N)	1/1/09 Northeast 12/29/97 11/17/11	76-39 81-47	2-0 W(N) W(H)	12/2/82 12/28/87 12/3/88 Oklahoma 3/30/10 11/28/14	98-85 77-80 a 68-88 92-88	W(H) L(A) 1-1 L(N) WOT(N)	1/22/06 2/16/06 1/14/07 2/8/07 2/7/08! 2/1/09 2/4/10 1/27/11	81-75 65-61 65-67 69-61 59-54 60-69 80-66 74-68	W(A) W(H) LOT(H) W(A) W(H) L(A) W(H) W(A)	at Lexingtor at Columbia at Neutral: I Overall Stre Largest Mar UK 93 - USC Largest Mar	n: UK leads I: USC lead UK leads 4 ak: UK has gin of Vict 65, 2/21/9 gin of Def	s 20-6 ls 16-9 -0 s won one cory:+28, 99 (H)	5. Carolina 11/10/07 11/25/12 South Dak	87-72 a-Upstate 74-59 100-34 cota State	W(A) 2-0 W(H) W(H) 0-1
*3/2/74 2/29/75 12/13/77 2/16/78 12/6/78 2/3/79 3/1/79 12/10/80	47-59 53-49 47-45 102-64 79-58 86-68 82-72 82-59 72-63	W(N) W(A) W(H) W(A) W(A) W(A) W(N) W(N)	1/1/09 Northeast 12/29/97 11/17/11 Northeast 12/29/90	76-39 81-47 t Louisia 73-66	2-0 W(N) W(H) na 1-0 W(A)	12/2/82 12/28/87 12/3/88 Oklahoma 3/30/10 11/28/14	98-85 77-80 a 68-88 92-88	W(H) L(A) 1-1 L(N) WOT(N) 0-1	1/22/06 2/16/06 1/14/07 2/8/07 2/7/08! 2/1/09 2/4/10 1/27/11 2/2/12	81-75 65-61 65-67 69-61 59-54 60-69 80-66 74-68 82-41	W(A) W(H) LOT(H) W(A) W(H) L(A) W(H) W(A) W(A)	at Lexington at Columbia at Neutral: I Overall Stre Largest Mar UK 93 - USC Largest Mar USC 97 - UK	n: UK leads I: USC lead UK leads 4 ak: UK has gin of Vict 65, 2/21/9 gin of Defi	s 20-6 ls 16-9 -0 s won one sory:+28, 99 (H) eat: -46,	5. Carolina 11/10/07 11/25/12	87-72 a-Upstate 74-59 100-34	W(A) 2-0 W(H) W(H)
*3/2/74 2/29/75 12/13/77 2/16/78 12/6/78 2/3/79 3/1/79 12/10/80 1/31/80	47-59 53-49 47-45 102-64 79-58 86-68 82-72 82-59 72-63 95-59	W(N) W(A) W(H) W(A) W(A) W(H) W(N) W(N) W(A)	1/1/09 Northeast 12/29/97 11/17/11 Northeast 12/29/90 Northern	76-39 81-47 8 Louisian 73-66	2-0 W(N) W(H) ma 1-0 W(A)	12/2/82 12/28/87 12/3/88 Oklahoma 3/30/10 11/28/14	98-85 77-80 a 68-88 92-88	W(H) L(A) 1-1 L(N) WOT(N)	1/22/06 2/16/06 1/14/07 2/8/07 2/7/08! 2/1/09 2/4/10 1/27/11 2/2/12 2/28/13	81-75 65-61 65-67 69-61 59-54 60-69 80-66 74-68 82-41 90-65	W(A) W(H) LOT(H) W(A) W(H) L(A) W(H) W(A) W(H) W(A)	at Lexington at Columbia at Neutral: I Overall Stre Largest Mar UK 93 - USC Largest Mar USC 97 - UK 1/10/79	n: UK leads i: USC lead UK leads 4 ak: UK has gin of Vict 65, 2/21/9 gin of Defi 51, 2/27/0 41-66	s 20-6 ls 16-9 -0 s won one sory:+28, 99 (H) eat: -46, 03 (A) L(H)	5. Carolina 11/10/07 11/25/12 South Dak 11/26/04	87-72 a-Upstate 74-59 100-34 xota State 55-57	W(A) 2-0 W(H) W(H) 0-1 L(N)
*3/2/74 2/29/75 12/13/77 2/16/78 12/6/78 2/3/79 3/1/79 12/10/80 1/31/80 2/25/80	47-59 53-49 47-45 102-64 79-58 86-68 82-72 82-59 72-63 95-59 76-67	W(N) W(A) W(H) W(A) W(H) W(N) W(N) W(H) W(A)	1/1/09 Northeast 12/29/97 11/17/11 Northeast 12/29/90 Northern 1/14/75	76-39 81-47 t Louisian 73-66 Kentuck 68-56	2-0 W(N) W(H) ma 1-0 W(A) y 11-4 W(H)	12/2/82 12/28/87 12/3/88 Oklahoma 3/30/10 11/28/14 Oklahoma 12/19/92	98-85 77-80 68-88 92-88 a State 57-61	W(H) L(A) 1-1 L(N) WOT(N) 0-1 L(N)	1/22/06 2/16/06 1/14/07 2/8/07 2/7/08! 2/1/09 2/4/10 1/27/11 2/2/12 2/28/13 2/13/14	81-75 65-61 65-67 69-61 59-54 60-69 80-66 74-68 82-41 90-65 108-78	W(A) W(H) LOT(H) W(A) W(H) L(A) W(H) W(A) W(H) W(A) W(H) W(A)	at Lexington at Columbia at Neutral: I Overall Stre Largest Mar UK 93 - USC Largest Mar USC 97 - UK 1/10/79 1/3/80	n: UK leads a: USC lead UK leads 4 ak: UK has gin of Vict 65, 2/21/9 gin of Def 51, 2/27/0 41-66 61-84	s 20-6 ls 16-9 -0 s won one sory:+28, 99 (H) eat: -46, 03 (A) L(H) L(A)	5. Carolina 11/10/07 11/25/12 South Dak 11/26/04	87-72 a-Upstate 74-59 100-34 sota State 55-57	W(A) 2-0 W(H) W(H) 0-1 L(N)
*3/2/74 2/29/75 12/13/77 2/16/78 12/6/78 2/3/79 3/1/79 12/10/80 1/31/80 2/25/80 1/3/81	47-59 53-49 47-45 102-64 79-58 86-68 82-72 82-59 72-63 95-59 76-67 81-54	W(N) W(A) W(H) W(A) W(H) W(N) W(N) W(H) W(N) W(H) W(H)	1/1/09 Northeast 12/29/97 11/17/11 Northeast 12/29/90 Northern 1/14/75 12/16/75	76-39 81-47 t Louisial 73-66 Kentuck 68-56 55-56	2-0 W(N) W(H) na 1-0 W(A) y 11-4 W(H) L(A)	12/2/82 12/28/87 12/3/88 Oklahoma 3/30/10 11/28/14 Oklahoma 12/19/92	98-85 77-80 a 68-88 92-88 a State 57-61	W(H) L(A) 1-1 L(N) WOT(N) 0-1 L(N)	1/22/06 2/16/06 1/14/07 2/8/07 2/7/08! 2/1/09 2/4/10 1/27/11 2/2/12 2/28/13 2/13/14 1/4/15	81-75 65-61 65-67 69-61 59-54 60-69 80-66 74-68 82-41 90-65 108-78 64-58	W(A) W(H) LOT(H) W(A) W(H) L(A) W(H) W(A) W(H) W(A) W(H) W(A) W(H) W(H)	at Lexingtor at Columbia at Neutral: I Overall Stre Largest Mar UK 93 - USC Largest Mar USC 97 - UK 1/10/79 1/3/80 1/24/81	n: UK leads I: USC lead UK leads 4 ak: UK has igin of Vict 65, 2/21/9 igin of Def 51, 2/27/0 41-66 61-84 70-65	20-6 20-6 20-6 20-7 20-0	5. Carolina 11/10/07 11/25/12 South Dak 11/26/04 South Floa 1/14/83	87-72 a-Upstate 74-59 100-34 cota State 55-57 rida 93-65	2-0 W(H) W(H) 0-1 L(N)
*3/2/74 2/29/75 12/13/77 2/16/78 12/6/78 2/3/79 3/1/79 12/10/80 1/31/80 2/25/80 1/3/81 12/4/92	47-59 53-49 47-45 102-64 79-58 86-68 82-72 82-59 72-63 95-59 76-67	W(N) W(A) W(H) W(A) W(H) W(N) W(N) W(H) W(N) W(H) W(N) W(H)	1/1/09 Northeast 12/29/97 11/17/11 Northeast 12/29/90 Northern 1/14/75 12/16/75 11/29/76	76-39 81-47 t Louisiai 73-66 Kentuck 68-56 55-56 60-58	2-0 W(N) W(H) ma 1-0 W(A) y 11-4 W(H) L(A) W(A)	12/2/82 12/28/87 12/3/88 Oklahoma 3/30/10 11/28/14 Oklahoma 12/19/92 Old Domii 3/11/78	98-85 77-80 a 68-88 92-88 a State 57-61 nion 66-82	W(H) L(A) 1-1 L(N) WOT(N) 0-1 L(N) 3-8 L(A)	1/22/06 2/16/06 1/14/07 2/8/07 2/7/08! 2/1/09 2/4/10 1/27/11 2/2/12 2/28/13 2/13/14	81-75 65-61 65-67 69-61 59-54 60-69 80-66 74-68 82-41 90-65 108-78	W(A) W(H) LOT(H) W(A) W(H) L(A) W(H) W(A) W(H) W(A) W(H) W(A)	at Lexingtor at Columbia at Neutral: I Overall Stre Largest Mar UK 93 - USC Largest Mar USC 97 - UK 1/10/79 1/3/80 1/24/81 3/14/81	n: UK leads 1: USC lead UK leads 4 ak: UK has gin of Vict 65, 2/21/9 gin of Def 51, 2/27/0 41-66 61-84 70-65 87-69	is 20-6 is 16-9 -0 is won one is wory:+28, 99 (H) eat: -46, 03 (A) L(H) L(A) WOT(H)	5. Carolina 11/10/07 11/25/12 South Dak 11/26/04	87-72 a-Upstate 74-59 100-34 cota State 55-57 rida 93-65	W(A) 2-0 W(H) W(H) 0-1 L(N)
*3/2/74 2/29/75 12/13/77 2/16/78 12/6/78 2/3/79 3/1/79 12/10/80 1/31/80 2/25/80 1/3/81	47-59 53-49 47-45 102-64 79-58 86-68 82-72 82-59 72-63 95-59 76-67 81-54 89-55	W(N) W(A) W(H) W(A) W(H) W(N) W(N) W(H) W(N) W(H) W(H)	1/1/09 Northeast 12/29/97 11/17/11 Northeast 12/29/90 Northern 1/14/75 12/16/75	76-39 81-47 t Louisial 73-66 Kentuck 68-56 55-56	2-0 W(N) W(H) na 1-0 W(A) y 11-4 W(H) L(A)	12/2/82 12/28/87 12/3/88 Oklahoma 3/30/10 11/28/14 Oklahoma 12/19/92	98-85 77-80 a 68-88 92-88 a State 57-61	W(H) L(A) 1-1 L(N) WOT(N) 0-1 L(N) 3-8 L(A) L(H)	1/22/06 2/16/06 1/14/07 2/8/07 2/7/08! 2/1/09 2/4/10 1/27/11 2/2/12 2/28/13 2/13/14 1/4/15	81-75 65-61 65-67 69-61 59-54 60-69 80-66 74-68 82-41 90-65 108-78 64-58	W(A) W(H) LOT(H) W(A) W(H) L(A) W(H) W(A) W(H) W(A) W(H) W(A) W(H) W(H)	at Lexingtor at Columbia at Neutral: I Overall Stre Largest Mar UK 93 - USC Largest Mar USC 97 - UK 1/10/79 1/3/80 1/24/81	n: UK leads I: USC lead UK leads 4 ak: UK has igin of Vict 65, 2/21/9 igin of Def 51, 2/27/0 41-66 61-84 70-65	20-6 20-6 20-6 20-7 20-0	5. Carolina 11/10/07 11/25/12 South Dak 11/26/04 South Floa 1/14/83	87-72 a-Upstate 74-59 100-34 cota State 55-57 rida 93-65	2-0 W(H) W(H) 0-1 L(N)
*3/2/74 2/29/75 12/13/77 2/16/78 12/6/78 2/3/79 3/1/79 12/10/80 1/31/80 2/25/80 1/3/81 12/4/92 2/23/94	47-59 53-49 47-45 102-64 79-58 86-68 82-72 82-59 72-63 95-59 76-67 81-54 89-55 74-67	W(N) W(A) W(H) W(A) W(H) W(N) W(A) W(H) W(A) W(H) W(H) W(A)	1/1/09 Northeast 12/29/97 11/17/11 Northeast 12/29/90 Northern 1/14/75 12/16/75 11/29/76 11/29/77	76-39 81-47 t Louisiai 73-66 Kentuck 68-56 55-56 60-58 83-65	2-0 W(N) W(H) ma 1-0 W(A) y 11-4 W(H) L(A) W(A) W(A)	12/2/82 12/28/87 12/3/88 Oklahoma 3/30/10 11/28/14 Oklahoma 12/19/92 Old Domin 3/11/78 1/28/79	98-85 77-80 a 68-88 92-88 a State 57-61 nion 66-82 65-81	W(H) L(A) 1-1 L(N) WOT(N) 0-1 L(N) 3-8 L(A)	1/22/06 2/16/06 1/14/07 2/8/07 2/7/08! 2/1/09 2/4/10 1/27/11 2/2/12 2/28/13 2/13/14 1/4/15 2/23/15	81-75 65-61 65-67 69-61 59-54 60-69 80-66 74-68 82-41 90-65 108-78 64-58	W(A) W(H) LOT(H) W(A) W(H) L(A) W(H) W(A) W(H) W(A) W(H) W(A) W(H) W(A)	at Lexingtor at Columbia at Neutral: I Overall Stre Largest Mar UK 93 - USC Largest Mar USC 97 - UK 1/10/79 1/3/80 1/24/81 3/14/81 2/13/82	n: UK leads 1: USC lead UK leads 4 ak: UK has 165, 2/21/9 166, 2/27/0 41-66 61-84 70-65 87-69 81-91	20-6 is 16-9 is 16-9 is won one cory:+28, 29 (H) eat: -46, 23 (A) L(H) L(A) WOT(H) W(N) L(A)	5. Carolina 11/10/07 11/25/12 South Dak 11/26/04 South Flor 1/14/83 11/29/14	87-72 a-Upstate 74-59 100-34 cota State 55-57 rida 93-65	W(A) 2-0 W(H) W(H) 0-1 L(N) 2-0 W(H) W(N)
*3/2/74 2/29/75 12/13/77 2/16/78 12/6/78 2/3/79 3/1/79 12/10/80 1/31/80 2/25/80 1/3/81 12/4/92 2/23/94	47-59 53-49 47-45 102-64 79-58 86-68 82-72 82-59 72-63 95-59 76-67 81-54 89-55 74-67	W(N) W(A) W(H) W(A) W(H) W(N) W(A) W(H) W(A) W(H) W(H) W(A)	1/1/09 Northeast 12/29/97 11/17/11 Northeast 12/29/90 Northern 1/14/75 12/16/75 11/29/76 11/29/77 2/14/77!	76-39 81-47 t Louisiai 73-66 Kentuck 68-56 55-56 60-58 83-65 83-89	2-0 W(N) W(H) ma 1-0 W(A) y 11-4 W(H) L(A) W(A) W(A) L(H)	12/2/82 12/28/87 12/3/88 Oklahoma 3/30/10 11/28/14 Oklahoma 12/19/92 Old Domin 3/11/78 1/28/79 1/20/82	98-85 77-80 a 68-88 92-88 a State 57-61 nion 66-82 65-81 68-91	W(H) L(A) 1-1 L(N) WOT(N) 0-1 L(N) 3-8 L(A) L(H) L(A)	1/22/06 2/16/06 1/14/07 2/8/07 2/7/08! 2/1/09 2/4/10 1/27/11 2/2/12 2/28/13 2/13/14 1/4/15 2/23/15	81-75 65-61 65-67 69-61 59-54 60-69 80-66 74-68 82-41 90-65 108-78 64-58 59-67	W(A) W(H) LOT(H) W(A) W(H) L(A) W(H) W(A) W(H) W(A) W(H) W(A) W(H) W(A) W(H) U(A) W(H) W(H) U(A)	at Lexingtor at Columbia at Neutral: I Overall Stre Largest Mar UK 93 - USC Largest Mar USC 97 - UK 1/10/79 1/3/80 1/24/81 3/14/81 2/13/82 3/18/82	n: UK leads 1: USC lead UK leads 4 ak: UK has 1: UK has	20-6 is 16-9 is 16-9 is won one cory:+28, 29 (H) eat: -46, 23 (A) L(H) L(A) WOT(H) W(N) L(A) W(N)	5. Carolina 11/10/07 11/25/12 South Dak 11/26/04 South Flor 1/14/83 11/29/14 Southern	87-72 a-Upstate 74-59 100-34 sota State 55-57 rida 93-65 61-57	2-0 W(H) W(H) L(N) 2-0 W(H) W(N)
*3/2/74 2/29/75 12/13/77 2/16/78 12/6/78 2/3/79 3/1/79 12/10/80 1/31/80 2/25/80 1/3/81 12/4/92 2/23/94 11/26/10	47-59 53-49 47-45 102-64 79-58 86-68 82-72 82-59 72-63 95-59 76-67 81-54 89-55 74-67	W(N) W(A) W(H) W(A) W(H) W(N) W(N) W(H) W(A) W(H) W(A) W(H) W(A) W(H)	1/1/09 Northeast 12/29/97 11/17/11 Northeast 12/29/90 Northern 1/14/75 12/16/75 11/29/76 11/29/77 2/14/77! 12/19/78	76-39 81-47 t Louisiai 73-66 Kentuck 68-56 55-56 60-58 83-65 83-89 53-71	2-0 W(N) W(H) na 1-0 W(A) y 11-4 W(A) W(A) W(A) U(A) U(A)	12/2/82 12/28/87 12/3/88 Oklahoma 3/30/10 11/28/14 Oklahoma 12/19/92 Old Domin 3/11/78 1/28/79 1/20/82 2/5/83	98-85 77-80 68-88 92-88 a State 57-61 nion 66-82 65-81 68-91 80-66	W(H) L(A) 1-1 L(N) WOT(N) 0-1 L(N) 3-8 L(A) L(H) L(A) W(H)	1/22/06 2/16/06 1/14/07 2/8/07 2/7/08! 2/1/09 2/4/10 1/27/11 2/2/12 2/28/13 2/13/14 1/4/15 2/23/15	81-75 65-61 65-67 69-61 59-54 60-69 80-66 74-68 82-41 90-65 108-78 64-58 59-67	W(A) W(H) LOT(H) W(A) W(H) L(A) W(H) W(A) W(H) W(A) W(H) W(A) W(H) W(A) W(H) U(A) W(H) W(H) U(A)	at Lexingtor at Columbia at Neutral: I Overall Stre Largest Mar UK 93 - USC Largest Mar USC 97 - UK 1/10/79 1/3/80 1/24/81 3/14/81 2/13/82 3/18/82 12/10/83	n: UK leads i: USC leads dak: UK has gin of Vict 65, 2/21/9 gin of Def 51, 2/27/0 41-66 61-84 70-65 87-69 81-91 73-69	20-6 is 16-9 is 16-9 is 16-9 is 16-9 is 16-9 is won one cory:+28, 29 (H) eat: -46, 23 (A) L(H) L(A) WOT(H) W(N) L(A) W(N) W(A)	5. Carolina 11/10/07 11/25/12 South Dak 11/26/04 South Flor 1/14/83 11/29/14 Southern	87-72 a-Upstate 74-59 100-34 sota State 55-57 rida 93-65 61-57	2-0 W(H) W(H) L(N) 2-0 W(H) W(N)
*3/2/74 2/29/75 12/13/77 2/16/78 12/6/78 2/3/79 3/1/79 12/10/80 1/31/80 2/25/80 1/3/81 12/4/92 2/23/94 11/26/10	47-59 53-49 47-45 102-64 79-58 86-68 82-72 82-59 72-63 95-59 76-67 81-54 89-55 74-67 91-59	W(N) W(A) W(H) W(A) W(H) W(N) W(N) W(H) W(N) W(H) W(N) W(H) W(N) W(H) W(N)	1/1/09 Northeast 12/29/97 11/17/11 Northeast 12/29/90 Northern 1/14/75 12/16/75 11/29/76 11/29/77 2/14/77! 12/19/78 2/11/78	76-39 81-47 t Louisiai 73-66 Kentuck 68-56 55-56 60-58 83-65 83-89 53-71 79-72	2-0 W(N) W(H) na 1-0 W(A) y 11-4 W(A) W(A) W(A) U(A) U(A) U(A) U(A) U(A) U(A) U(A) U	12/2/82 12/28/87 12/3/88 Oklahoma 3/30/10 11/28/14 Oklahoma 12/19/92 Old Domii 3/11/78 1/28/79 1/20/82 2/5/83 12/29/84	98-85 77-80 68-88 92-88 a State 57-61 nion 66-82 65-81 68-91 80-66 59-66	W(H) L(A) 1-1 L(N) WOT(N) 0-1 L(N) 3-8 L(A) L(H) L(A) W(H) L(N)	1/22/06 2/16/06 1/14/07 2/8/07 2/7/08! 2/1/09 2/4/10 1/27/11 2/2/12 2/28/13 2/13/14 1/4/15 2/23/15 Oregon 3/12/80	81-75 65-61 65-67 69-61 59-54 60-69 80-66 74-68 82-41 90-65 108-78 64-58 59-67	W(A) W(H) LOT(H) W(A) W(H) L(A) W(H) W(A) W(H) W(A) W(H) W(A) W(H) U(A) W(H) L(A)	at Lexingtor at Columbia at Neutral: 1 Overall Stre Largest Mar UK 93 - USC Largest Mar USC 97 - UK 1/10/79 1/3/80 1/24/81 3/14/81 2/13/82 3/18/82 12/10/83 2/2/83	n: UK leads i: USC lead UK leads 4 ak: UK has gin of Vict 65, 2/21/s gin of Def 51, 2/27/c 41-66 61-84 70-65 87-69 81-91 73-69 77-69	20-6 is 16-9 -0 is won one cory:+28, e9 (H) leat: -46, e1 (H) L(A) WOT(H) W(N) L(A) W(N) W(A) W(H)	5. Carolina 11/10/07 11/25/12 South Dal 11/26/04 South Flor 1/14/83 11/29/14 Southern 12/21/06	87-72 a-Upstate 74-59 100-34 sota State 55-57 rida 93-65 61-57	2-0 W(H) W(H) 0-1 L(N) 2-0 W(H) W(N)
*3/2/74 2/29/75 12/13/77 2/16/78 12/6/78 2/3/79 3/1/79 12/10/80 1/31/80 2/25/80 1/3/81 12/4/92 2/23/94 11/26/10	47-59 53-49 47-45 102-64 79-58 86-68 82-72 82-59 72-63 95-59 76-67 81-54 89-55 74-67 91-59	W(N) W(A) W(H) W(A) W(H) W(N) W(N) W(H) W(N) W(H) W(N) W(H) W(N) W(H) W(N)	Northeast 12/29/97 11/17/11 Northeast 12/29/90 Northern 1/14/75 12/16/75 11/29/76 11/29/77 2/14/77! 12/19/78 2/11/78 1/30/79	76-39 81-47 t Louisiai 73-66 Kentuck 68-56 55-56 60-58 83-65 83-89 53-71 79-72 72-71	2-0 W(N) W(H)	12/2/82 12/28/87 12/3/88 Oklahoma 3/30/10 11/28/14 Oklahoma 12/19/92 Old Domii 3/11/78 1/28/79 1/20/82 2/5/83 12/29/84 1/28/84	98-85 77-80 68-88 92-88 a State 57-61 nion 66-82 65-81 68-91 80-66 59-66 72-81	W(H) L(A) 1-1 L(N) WOT(N) 0-1 L(N) 3-8 L(A) L(H) L(A) W(H) L(N) L(N)	1/22/06 2/16/06 1/14/07 2/8/07 2/7/08! 2/1/09 2/4/10 1/27/11 2/2/12 2/28/13 2/13/14 1/4/15 2/23/15 Oregon 3/12/80	81-75 65-61 65-67 69-61 59-54 60-69 80-66 74-68 82-41 90-65 108-78 64-58 59-67	W(A) W(H) LOT(H) W(A) W(H) L(A) W(H) W(A) W(H) W(A) W(H) U(A) W(H) U(A) W(H) L(A) 1-0	at Lexingtor at Columbia at Neutral: 1 Overall Stre Largest Mar UK 93 - USC 1/10/79 1/3/80 1/24/81 3/14/81 2/13/82 3/18/82 12/10/83 2/2/83 12/1/84	n: UK leads i: USC lead UK leads 4 ak: UK has gin of Vict 65, 2/21/s gin of Def 51, 2/27/c 41-66 61-84 70-65 87-69 81-91 73-69 77-69 89-77 75-63	20-6 is 16-9 -0 is won one cory:+28, 29 (H) eat: -46, 23 (A)	5. Carolina 11/10/07 11/25/12 South Dal 11/26/04 South Flor 1/14/83 11/29/14 Southern 12/21/06 Southern	87-72 a-Upstate 74-59 100-34 sota State 55-57 rida 93-65 61-57 70-44 Illinois	2-0 W(H) W(H) 0-1 L(N) 2-0 W(H) W(N) 1-0 W(H)
*3/2/74 2/29/75 12/13/77 2/16/78 12/6/78 2/3/79 3/1/79 12/10/80 1/31/80 2/25/80 1/3/81 12/4/92 2/23/94 11/26/10 Navy 3/24/13	47-59 53-49 47-45 102-64 79-58 86-68 82-72 82-59 72-63 95-59 76-67 81-54 89-55 74-67 91-59	W(N) W(A) W(H) W(A) W(H) W(N) W(N) W(H) W(N) W(H) W(N) W(H) W(N) W(N) W(N)	Northeast 12/29/97 11/17/11 Northeast 12/29/90 Northern 1/14/75 12/16/75 11/29/76 11/29/77 2/14/77! 12/19/78 2/11/78 1/30/79 3/2/79	76-39 81-47 t Louisiai 73-66 Kentuck 68-56 55-56 60-58 83-65 83-89 53-71 79-72 72-71 69-71	2-0 W(N) W(H) W(A) W(A) W(A) U(H) U(H) W(A) U(H) W(A) U(H) W(A) U(N) W(A) U(N) W(A) U(N) U(N) W(A) U	12/2/82 12/28/87 12/3/88 Oklahoma 3/30/10 11/28/14 Oklahoma 12/19/92 Old Domin 3/11/78 1/28/79 1/20/82 2/5/83 12/29/84 1/28/84 1/13/85	98-85 77-80 68-88 92-88 a State 57-61 nion 66-82 65-81 68-91 80-66 59-66 72-81 63-64	W(H) L(A) 1-1 L(N) WOT(N) 0-1 L(N) 3-8 L(A) L(H) L(A) W(H) L(N) L(A) L(H) L(A)	1/22/06 2/16/06 1/14/07 2/8/07 2/7/08! 2/1/09 2/4/10 1/27/11 2/2/12 2/28/13 2/13/14 1/4/15 2/23/15 Oregon 3/12/80	81-75 65-61 65-67 69-61 59-54 60-69 80-66 74-68 82-41 90-65 108-78 64-58 59-67	W(A) W(H) LOT(H) W(A) W(H) L(A) W(H) W(A) W(H) W(A) W(H) U(A) W(H) U(A) W(H) L(A) 1-0	at Lexingtor at Columbia at Neutral: 1 Overall Stre Largest Mar UK 93 - USC 1/10/79 1/3/80 1/24/81 3/14/81 2/13/82 3/18/82 12/10/83 2/2/83 12/1/84 12/3/91	n: UK leads i: USC lead UK leads 4 ak: UK has gin of Vict 65, 2/21/s gin of Def 51, 2/27/c 41-66 61-84 70-65 87-69 81-91 73-69 77-69 89-77 75-63 75-63	20-6 is 16-9 -0 is won one cory:+28, e9 (H) eat: -46, e9 (M) WOT(H) W(N) L(A) W(N) W(A) W(H) W(H) W(H) W(H) W(H)	5. Carolina 11/10/07 11/25/12 South Dal 11/26/04 South Flor 1/14/83 11/29/14 Southern 12/21/06 Southern 1/16/82	87-72 a-Upstate 74-59 100-34 sota State 55-57 rida 93-65 61-57 70-44 Illinois 74-56	2-0 W(H) W(H) 0-1 L(N) 2-0 W(H) W(N) 1-0 W(H) 4-0 W(H)
*3/2/74 2/29/75 12/13/77 2/16/78 12/6/78 2/3/79 3/1/79 12/10/80 1/31/80 2/25/80 1/3/81 12/4/92 2/23/94 11/26/10 Navy 3/24/13	47-59 53-49 47-45 102-64 79-58 86-68 82-72 82-59 72-63 95-59 76-67 81-54 89-55 74-67 91-59	W(N) W(A) W(H) W(A) W(H) W(N) W(N) W(H) W(N) W(H) W(N) W(H) W(N) W(N) 1-0 W(N)	1/1/09 Northeast 12/29/97 11/17/11 Northeast 12/29/90 Northern 1/14/75 12/16/75 11/29/76 11/29/77 2/14/77! 12/19/78 2/11/78 1/30/79 3/2/79 1/9/80	76-39 81-47 t Louisiar 73-66 Kentuck 68-56 55-56 60-58 83-65 83-89 53-71 79-72 72-71 69-71 79-63	W(N) W(H)	12/2/82 12/28/87 12/3/88 Oklahoma 3/30/10 11/28/14 Oklahoma 12/19/92 Old Domin 3/11/78 1/28/79 1/20/82 2/5/83 12/29/84 1/13/85 1/10/86	98-85 77-80 68-88 92-88 a State 57-61 nion 66-82 65-81 68-91 80-66 59-66 72-81 63-64 69-74	W(H) L(A) 1-1 L(N) WOT(N) 0-1 L(N) 3-8 L(A) L(H) L(A) W(H) L(N) L(A) L(H) L(A) L(H) L(A) L(H) L(A)	1/22/06 2/16/06 1/14/07 2/8/07 2/7/08! 2/1/09 2/4/10 1/27/11 2/2/12 2/28/13 2/13/14 1/4/15 2/23/15 Oregon 3/12/80 Oregon St 11/25/04	81-75 65-61 65-67 69-61 59-54 60-69 80-66 74-68 82-41 90-65 108-78 64-58 59-67	W(A) W(H) LOT(H) W(A) W(H) L(A) W(H) W(A) W(H) W(A) W(H) L(A) W(H) W(A) W(H) L(A) 1-0 W(N)	at Lexingtor at Columbia at Neutral: 1 Overall Stre Largest Mar UK 93 - USC 1/10/79 1/3/80 1/24/81 3/14/81 2/13/82 3/18/82 12/10/83 2/2/83 12/1/84 12/3/91 12/9/92 1/8/94 3/4/94	n: UK leads i: USC lead UK leads 4 ak: UK has gin of Vict 65, 2/21/s gin of Def 51, 2/27/c 41-66 61-84 70-65 87-69 81-91 73-69 77-69 89-77 75-63 75-63 76-55	20-6 is 16-9 -0 is won one cory:+28, e9 (H) eat: -46, e9 (H) L(A) WOT(H) W(N) L(A) W(N) W(A) W(H) W(H) W(H) W(H) W(H) W(H) W(H) W(H	5. Carolina 11/10/07 11/25/12 South Dal 11/26/04 South Flou 1/14/83 11/29/14 Southern 12/21/06 Southern 1/16/82 12/4/85	87-72 a-Upstate 74-59 100-34 sota State 55-57 rida 93-65 61-57 70-44 Illinois 74-56 66-62	2-0 W(H) W(H) 0-1 L(N) 2-0 W(H) W(N) 1-0 W(H) W(H) W(H)
*3/2/74 2/29/75 12/13/77 2/16/78 12/6/78 2/3/79 3/1/79 12/10/80 1/31/80 2/25/80 1/3/81 12/4/92 2/23/94 11/26/10 Navy 3/24/13 National G	47-59 53-49 47-45 102-64 79-58 86-68 82-72 82-59 72-63 95-59 76-67 81-54 89-55 74-67 91-59	W(N) W(A) W(H) W(A) W(H) W(N) W(N) W(H) W(N) W(H) W(N) W(H) W(N) 1-0 W(N)	1/1/09 Northeast 12/29/97 11/17/11 Northeast 12/29/90 Northern 1/14/75 12/16/75 11/29/76 11/29/77 2/14/77! 12/19/78 2/11/78 1/30/79 3/2/79 1/9/80 2/12/80 1/6/81 2/10/81	76-39 81-47 t Louisial 73-66 Kentuck 68-56 55-56 60-58 83-65 83-89 53-71 79-72 72-71 69-71 79-63 62-61 82-69 88-75	2-0 W(N) W(H) W(A) W(A) L(H) W(A) L(N) W(A) W(A) L(N) W(A) W	12/2/82 12/28/87 12/3/88 Oklahoma 3/30/10 11/28/14 Oklahoma 12/19/92 Old Domin 3/11/78 1/28/79 1/20/82 2/5/83 12/29/84 1/13/85 1/10/86 1/23/87	98-85 77-80 68-88 92-88 a State 57-61 nion 66-82 65-81 68-91 80-66 59-66 72-81 63-64 69-74 85-70	W(H) L(A) 1-1 L(N) WOT(N) 0-1 L(N) 3-8 L(A) L(H) L(A) W(H) L(N) L(A) L(H) L(A) W(H) L(A) W(H) L(A)	1/22/06 2/16/06 1/14/07 2/8/07 2/7/08! 2/1/09 2/4/10 1/27/11 2/2/12 2/28/13 2/13/14 1/4/15 2/23/15 Oregon St 11/25/04 Pacific 11/29/02	81-75 65-61 65-67 69-61 59-54 60-69 80-66 74-68 82-41 90-65 108-78 64-58 59-67 81-86	W(A) W(H) LOT(H) W(A) W(H) L(A) W(H) W(A) W(H) W(A) W(H) W(A) W(H) U(A) W(H) L(A) 1-0 W(N)	at Lexingtor at Columbia at Neutral: 'Overall Stre Largest Mar UK 93 - USC 1/10/79 1/3/80 1/24/81 3/14/81 2/13/82 3/18/82 12/10/83 2/2/83 12/1/84 12/3/91 12/9/92 1/8/94 3/4/94 1/7/95	n: UK leads n: USC lead UK leads 4 ak: UK has gin of Vict 65, 2/21/s gin of Def 51, 2/27/c 41-66 61-84 70-65 87-69 81-91 73-69 77-69 89-77 75-63 75-63 76-55 82-63 83-80 85-67	20-6 is 16-9 -0 is won one cory:+28, e99 (H) eat: -46, e93 (A) L(H) L(A) WOT(H) W(N) L(A) W(H) W(H) W(H) W(H) W(H) W(H) W(H) W(H	5. Carolini 11/10/07 11/25/12 South Dal 11/26/04 South Floi 1/14/83 11/29/14 Southern 12/21/06 Southern 1/16/82 12/4/85 11/25/02 11/25/06	87-72 a-Upstate 74-59 100-34 sota State 55-57 rida 93-65 61-57 70-44 Illinois 74-56 66-62 79-53 78-59	2-0 W(H) W(H) 0-1 L(N) 2-0 W(H) W(N) 1-0 W(H) W(H) W(H) W(H) W(H) W(H)
*3/2/74 2/29/75 12/13/77 2/16/78 12/6/78 2/3/79 3/1/79 12/10/80 1/31/80 2/25/80 1/3/81 12/4/92 2/23/94 11/26/10 Navy 3/24/13 National (2/9/82 2/22/83 12/11/84	47-59 53-49 47-45 102-64 79-58 86-68 82-72 82-59 72-63 95-59 76-67 81-54 89-55 74-67 91-59	W(N) W(A) W(H) W(A) W(H) W(A) W(H) W(N) W(H) W(H) W(H) W(H) W(N) 1-0 W(N) 3-0 W(H) W(A)	1/1/09 Northeast 12/29/97 11/17/11 Northeast 12/29/90 Northern 1/14/75 12/16/75 11/29/76 11/29/77 2/14/77! 12/19/78 2/11/78 1/30/79 3/2/79 1/9/80 2/12/80 1/6/81 2/10/81 11/26/90	76-39 81-47 t Louisiau 73-66 Kentuck 68-56 55-56 60-58 83-65 83-89 53-71 79-72 72-71 69-71 79-63 62-61 82-69 88-75 97-79	2-0 W(N) W(H) W(A) W(A) L(H) W(A) W(A) L(N) W(A) W	12/2/82 12/28/87 12/3/88 Oklahoma 3/30/10 11/28/14 Oklahoma 12/19/92 Old Domin 3/11/78 1/28/79 1/20/82 2/5/83 12/29/84 1/13/85 1/10/86 1/23/87 11/18/06	98-85 77-80 68-88 92-88 a State 57-61 nion 66-82 65-81 68-91 80-66 59-66 72-81 63-64 69-74 85-70 69-55	W(H) L(A) 1-1 L(N) WOT(N) 0-1 L(N) 3-8 L(A) L(H) L(A) W(H) L(A) W(H) L(A) W(H) L(A) W(H) L(A) W(H) U(A)	1/22/06 2/16/06 1/14/07 2/8/07 2/7/08! 2/1/09 2/4/10 1/27/11 2/2/12 2/28/13 2/13/14 1/4/15 2/23/15 Oregon 3/12/80 Oregon St 11/25/04 Pacific 11/29/02	81-75 65-61 65-67 69-61 59-54 60-69 80-66 74-68 82-41 90-65 108-78 64-58 59-67 81-86	W(A) W(H) LOT(H) W(A) W(H) L(A) W(H) W(A) W(H) W(A) W(H) W(A) W(H) W(H) L(A) 1-0 W(N) 1-0 W(N)	at Lexingtor at Columbia at Neutral: 10 Overall Stre Largest Mar UK 93 - USC 1/10/79 1/3/80 1/24/81 3/14/81 2/13/82 3/18/82 12/10/83 2/2/83 12/1/84 12/3/91 12/9/92 1/8/94 3/4/94 1/7/95 1/24/96	n: UK leads n: USC lead UK leads 4 ak: UK has gin of Vict 65, 2/21/s gin of Def 51, 2/27/c 41-66 61-84 70-65 87-69 81-91 73-69 77-69 89-77 75-63 75-63 76-55 82-63 83-80 85-67 53-66	20-6 is 16-9 -0 is won one cory:+28, e99 (H) eat: -46, e93 (A) L(H) L(A) WOT(H) W(N) L(A) W(H) W(H) W(H) W(H) W(H) W(H) W(H) W(H	5. Carolinia 11/10/07 11/25/12 South Dala 11/26/04 South Flou 1/14/83 11/29/14 Southern 12/21/06 Southern 1/16/82 12/4/85 11/25/02 11/25/06 Southern	87-72 a-Upstate 74-59 100-34 sota State 55-57 rida 93-65 61-57 70-44 Illinois 74-56 66-62 79-53 78-59 Mississipp	2-0 W(H) W(H) 0-1 L(N) 2-0 W(H) W(N) 1-0 W(H) W(H) W(H) W(H) W(H) W(N)
*3/2/74 2/29/75 12/13/77 2/16/78 12/6/78 2/3/79 3/1/79 12/10/80 1/31/80 2/25/80 1/3/81 12/4/92 2/23/94 11/26/10 Navy 3/24/13 National (2/9/82 2/22/83 12/11/84 Nebraska	47-59 53-49 47-45 102-64 79-58 86-68 82-72 82-59 72-63 95-59 76-67 81-54 89-55 74-67 91-59 61-41 College 94-65 109-46 83-46	W(N) W(A) W(H) W(A) W(H) W(N) W(A) W(H) W(A) W(H) W(A) W(H) W(N) 1-0 W(N) 3-0 W(H) W(H) W(A)	1/1/09 Northeast 12/29/97 11/17/11 Northeast 12/29/90 Northern 1/14/75 12/16/75 11/29/76 11/29/77 2/14/77! 12/19/78 2/11/78 1/30/79 3/2/79 1/9/80 2/12/80 1/6/81 2/10/81	76-39 81-47 t Louisial 73-66 Kentuck 68-56 55-56 60-58 83-65 83-89 53-71 79-72 72-71 69-71 79-63 62-61 82-69 88-75	2-0 W(N) W(H) W(A) W(A) L(H) W(A) L(N) W(A) W(A) L(N) W(A) W	12/2/82 12/28/87 12/3/88 Oklahoma 3/30/10 11/28/14 Oklahoma 12/19/92 Old Domin 3/11/78 1/28/79 1/20/82 2/5/83 12/29/84 1/13/85 1/10/86 1/23/87 11/18/06	98-85 77-80 68-88 92-88 a State 57-61 nion 66-82 65-81 68-91 80-66 59-66 72-81 63-64 69-74 85-70 69-55	W(H) L(A) 1-1 L(N) WOT(N) 0-1 L(N) 3-8 L(A) L(H) L(A) W(H) L(A) W(H) L(A) W(H) L(A) W(H) L(A) W(H) U(A)	1/22/06 2/16/06 1/14/07 2/8/07 2/7/08! 2/1/09 2/4/10 1/27/11 2/2/12 2/28/13 2/13/14 1/4/15 2/23/15 Oregon 3/12/80 Oregon St 11/25/04 Pacific 11/29/02	81-75 65-61 65-67 69-61 59-54 60-69 80-66 74-68 82-41 90-65 108-78 64-58 59-67 81-86	W(A) W(H) LOT(H) W(A) W(H) L(A) W(H) W(A) W(H) W(A) W(H) W(A) W(H) W(N) 1-0 W(N) 2-0 W(A)	at Lexingtor at Columbia at Neutral: 10 Overall Stre Largest Mar UK 93 - USC 1/10/79 1/3/80 1/24/81 3/14/81 2/13/82 3/18/82 12/10/83 2/2/83 12/1/84 12/3/91 12/9/92 1/8/94 3/4/94 1/7/95 1/24/96 2/24/96	n: UK leads n: USC lead UK leads 4 ak: UK has gin of Vict 65, 2/21/s gin of Def 51, 2/27/c 41-66 61-84 70-65 87-69 81-91 73-69 77-69 89-77 75-63 75-63 76-55 82-63 83-80 85-67 53-66 65-76	20-6 is 16-9 -0 is won one cory:+28, 29 (H) eat: -46, 23 (A)	5. Carolinia 11/10/07 11/25/12 South Dala 11/26/04 South Flou 1/14/83 11/29/14 Southern 12/21/06 Southern 1/16/82 12/4/85 11/25/02 11/25/06 Southern 12/28/01	87-72 a-Upstate 74-59 100-34 sota State 55-57 rida 93-65 61-57 70-44 Illinois 74-56 66-62 79-53 78-59 Mississipp 59-44	2-0 W(H) W(H) 0-1 L(N) 2-0 W(H) W(N) 1-0 W(H) W(H) W(H) W(H) W(H) W(N) 3-0 W(N)
*3/2/74 2/29/75 12/13/77 2/16/78 12/6/78 2/3/79 3/1/79 12/10/80 1/31/80 2/25/80 1/3/81 12/4/92 2/23/94 11/26/10 Navy 3/24/13 National (2/9/82 2/22/83 12/11/84 Nebraska 1/4/84	47-59 53-49 47-45 102-64 79-58 86-68 82-72 82-59 72-63 95-59 76-67 81-54 89-55 74-67 91-59 61-41 College 94-65 109-46 83-46	W(N) W(A) W(H) W(A) W(H) W(N) W(A) W(H) W(A) W(H) W(A) W(H) W(N) 1-0 W(N) 3-0 W(H) W(H) W(A) W(H) W(A) W(H) W(A)	1/1/09 Northeast 12/29/97 11/17/11 Northeast 12/29/90 Northern 1/14/75 12/16/75 11/29/76 11/29/77 2/14/77! 12/19/78 2/11/78 1/30/79 3/2/79 1/9/80 2/12/80 1/6/81 2/10/81 11/26/90 12/3/14	76-39 81-47 t Louisiau 73-66 Kentuck 68-56 55-56 60-58 83-65 83-89 53-71 79-72 72-71 69-71 79-63 62-61 82-69 88-75 97-79 82-64	V(N) W(H) W(A) V(A)	12/2/82 12/28/87 12/3/88 Oklahoma 3/30/10 11/28/14 Oklahoma 12/19/92 Old Domin 3/11/78 1/28/79 1/20/82 2/5/83 12/29/84 1/13/85 1/10/86 1/23/87 11/18/06	98-85 77-80 68-88 92-88 a State 57-61 nion 66-82 65-81 68-91 80-66 59-66 72-81 63-64 69-74 85-70 69-55	W(H) L(A) 1-1 L(N) WOT(N) 0-1 L(N) 3-8 L(A) L(H) L(A) W(H) L(A) W(H) L(A) W(H) L(A) W(H) L(A) W(H) U(A)	1/22/06 2/16/06 1/14/07 2/8/07 2/7/08! 2/1/09 2/4/10 1/27/11 2/2/12 2/28/13 2/13/14 1/4/15 2/23/15 Oregon 3/12/80 Oregon St 11/25/04 Pacific 11/29/02	81-75 65-61 65-67 69-61 59-54 60-69 80-66 74-68 82-41 90-65 108-78 64-58 59-67 81-86	W(A) W(H) LOT(H) W(A) W(H) L(A) W(H) W(A) W(H) W(A) W(H) W(A) W(H) W(H) L(A) 1-0 W(N) 1-0 W(N)	at Lexingtor at Columbia at Neutral: 10 Overall Stre Largest Mar UK 93 - USC 1/10/79 1/3/80 1/24/81 3/14/81 2/13/82 3/18/82 12/10/83 2/2/83 12/1/84 12/3/91 12/9/92 1/8/94 3/4/94 1/7/95 1/24/96 2/24/96 1/29/97	n: UK leads n: USC lead UK leads 4 ak: UK has gin of Vict 65, 2/21/s gin of Def 51, 2/27/ 41-66 61-84 70-65 87-69 81-91 73-69 77-69 89-77 75-63 75-63 76-55 82-63 83-80 85-67 53-66 65-76 59-68	20-6 is 16-9 -0 is won one cory:+28, 29 (H) eat: -46, 23 (A) L(H) L(A) WOT(H) W(N) L(A) W(H) W(H) W(A) W(H) W(A) W(H) L(A) L(A) L(A) L(A) L(A)	5. Carolinia 11/10/07 11/25/12 South Dala 11/26/04 South Flou 1/14/83 11/29/14 Southern 12/21/06 Southern 1/16/82 12/4/85 11/25/02 11/25/06 Southern 12/28/01 11/27/10	87-72 a-Upstate 74-59 100-34 sota State 55-57 rida 93-65 61-57 70-44 Illinois 74-56 66-62 79-53 78-59 Mississipp 59-44 79-60	2-0 W(H) W(H) 0-1 L(N) 2-0 W(H) W(N) 1-0 W(H) W(H) W(H) W(H) W(H) W(N) 0i 3-0 W(N) W(A)
*3/2/74 2/29/75 12/13/77 2/16/78 12/6/78 2/3/79 3/1/79 12/10/80 1/31/80 2/25/80 1/3/81 12/4/92 2/23/94 11/26/10 Navy 3/24/13 National (2/9/82 2/22/83 12/11/84 Nebraska 1/4/84 11/29/97	47-59 53-49 47-45 102-64 79-58 86-68 82-72 82-59 72-63 95-59 76-67 81-54 89-55 74-67 91-59 61-41 College 94-65 109-46 83-46	W(N) W(A) W(H) W(A) W(H) W(N) W(A) W(H) W(A) W(H) W(A) W(H) W(N) 1-0 W(N) 3-0 W(H) W(H) W(A) W(H) W(A) W(H) W(A)	1/1/09 Northeast 12/29/97 11/17/11 Northeast 12/29/90 Northern 1/14/75 12/16/75 11/29/76 11/29/77 2/14/77! 12/19/78 2/11/78 1/30/79 3/2/79 1/9/80 2/12/80 1/6/81 2/10/81 11/26/90 12/3/14 Northwest	76-39 81-47 t Louisial 73-66 Kentuck 68-56 55-56 60-58 83-65 83-89 53-71 79-72 72-71 69-71 79-63 62-61 82-69 88-75 97-79 82-64	2-0 W(N) W(H) W(A) W(A) L(H) W(A) W	12/2/82 12/28/87 12/3/88 Oklahoma 3/30/10 11/28/14 Oklahoma 12/19/92 Old Domin 3/11/78 1/28/79 1/20/82 2/5/83 12/29/84 1/13/85 1/10/86 1/23/87 11/18/06	98-85 77-80 68-88 92-88 a State 57-61 nion 66-82 65-81 68-91 80-66 59-66 72-81 63-64 69-74 85-70 69-55	W(H) L(A) 1-1 L(N) WOT(N) 0-1 L(N) 3-8 L(A) L(H) L(A) W(H) L(A) W(H) L(A) W(H) L(A) W(H) L(A) W(H) U(A)	1/22/06 2/16/06 1/14/07 2/8/07 2/7/08! 2/1/09 2/4/10 1/27/11 2/2/12 2/28/13 2/13/14 1/4/15 2/23/15 Oregon 3/12/80 Oregon St 11/25/04 Pacific 11/29/02 Pepperdir 1/2/91 12/18/12	81-75 65-61 65-67 69-61 59-54 60-69 80-66 74-68 82-41 90-65 108-78 64-58 59-67 81-86 2ate 73-70	W(A) W(H) LOT(H) W(A) W(H) L(A) W(H) W(A) W(H) W(A) W(H) W(A) W(H) W(N) 1-0 W(N) 2-0 W(A) W(A)	at Lexingtor at Columbia at Neutral: 10 Overall Stre Largest Mar UK 93 - USC 1/10/79 1/3/80 1/24/81 3/14/81 2/13/82 3/18/82 12/10/83 2/2/83 12/1/84 12/3/91 12/9/92 1/8/94 3/4/94 1/7/95 1/24/96 2/24/96 1/29/97 2/22/97	n: UK leads n: USC lead UK leads 4 ak: UK has gin of Vict 65, 2/21/s gin of Def 51, 2/27/ 41-66 61-84 70-65 87-69 81-91 73-69 77-69 89-77 75-63 76-55 82-63 83-80 85-67 53-66 65-76 59-68 76-52	20-6 is 16-9 -0 is won one cory:+28, 29 (H) eat: -46, 23 (A) L(H) L(A) WOT(H) W(N) L(A) W(H) W(A) W(H) W(A) W(H) L(A) W(N) W(A) W(H) L(A) L(A) L(A) L(A) L(A) W(H) L(A) L(A) W(H) L(A) L(A) W(H) L(A) L(A) W(H) M(H) L(A) W(H) L(A) W(H) L(A) W(H) L(A) W(H) L(A) W(H) M(H) L(A) W(H) M(H) M(H) M(H) M(H) M(H) M(H) M(H) M	5. Carolinia 11/10/07 11/25/12 South Dala 11/26/04 South Flou 1/14/83 11/29/14 Southern 12/21/06 Southern 1/16/82 12/4/85 11/25/02 11/25/06 Southern 12/28/01	87-72 a-Upstate 74-59 100-34 sota State 55-57 rida 93-65 61-57 70-44 Illinois 74-56 66-62 79-53 78-59 Mississipp 59-44	2-0 W(H) W(H) 0-1 L(N) 2-0 W(H) W(N) 1-0 W(H) W(H) W(H) W(H) W(H) W(N) 3-0 W(N)
*3/2/74 2/29/75 12/13/77 2/16/78 12/6/78 2/3/79 3/1/79 12/10/80 1/31/80 2/25/80 1/3/81 12/4/92 2/23/94 11/26/10 Navy 3/24/13 National (2/9/82 2/22/83 12/11/84 Nebraska 1/4/84 11/29/97 3/13/99	47-59 53-49 47-45 102-64 79-58 86-68 82-72 82-59 72-63 95-59 76-67 81-54 89-55 74-67 91-59 61-41 College 94-65 109-46 83-46 86-90 59-68 98-92	W(N) W(A) W(H) W(A) W(H) W(N) W(A) W(H) W(A) W(H) W(A) W(H) W(N) 1-0 W(N) 3-0 W(H) W(A) W(H) W(A) W(H) W(A) W(H) W(A) W(H) W(A) W(N)	1/1/09 Northeast 12/29/97 11/17/11 Northeast 12/29/90 Northern 1/14/75 12/16/75 11/29/76 11/29/77 2/14/77! 12/19/78 2/11/78 1/30/79 3/2/79 1/9/80 2/12/80 1/6/81 2/10/81 11/26/90 12/3/14 Northwest 12/2/95	76-39 81-47 t Louisial 73-66 Kentuck 68-56 55-56 60-58 83-65 83-89 53-71 79-72 72-71 69-71 79-63 62-61 82-69 88-75 97-79 82-64	2-0 W(N) W(H) W(A) W(A) L(H) W(A) W	12/2/82 12/28/87 12/3/88 Oklahoma 3/30/10 11/28/14 Oklahoma 12/19/92 Old Domin 3/11/78 1/28/79 1/20/82 2/5/83 12/29/84 1/13/85 1/10/86 1/23/87 11/18/06	98-85 77-80 68-88 92-88 a State 57-61 nion 66-82 65-81 68-91 80-66 59-66 72-81 63-64 69-74 85-70 69-55	W(H) L(A) 1-1 L(N) WOT(N) 0-1 L(N) 3-8 L(A) L(H) L(A) W(H) L(A) W(H) L(A) W(H) L(A) W(H) L(A) W(H) U(A)	1/22/06 2/16/06 1/14/07 2/8/07 2/7/08! 2/1/09 2/4/10 1/27/11 2/2/12 2/28/13 2/13/14 1/4/15 2/23/15 Oregon 3/12/80 Oregon St 11/25/04 Pacific 11/29/02 Pepperdir 1/2/91 12/18/12 Pittsburgt	81-75 65-61 65-67 69-61 59-54 60-69 80-66 74-68 82-41 90-65 108-78 64-58 59-67 81-86 tate 73-70	W(A) W(H) LOT(H) W(A) W(H) L(A) W(H) W(A) W(H) W(A) W(H) W(H) L(A) 1-0 W(N) 2-0 W(A) W(A)	at Lexingtor at Columbia at Neutral: 10 Overall Stre Largest Mar UK 93 - USC 1/10/79 1/3/80 1/24/81 3/14/81 2/13/82 3/18/82 12/10/83 2/2/83 12/1/84 12/3/91 12/9/92 1/8/94 3/4/94 1/7/95 1/24/96 2/24/96 1/29/97 2/28/98	n: UK leads n: USC lead UK leads 4 ak: UK has gin of Vict 65, 2/21/s gin of Def 51, 2/27/ 41-66 61-84 70-65 87-69 81-91 73-69 77-69 89-77 75-63 75-63 76-55 82-63 83-80 85-67 53-66 65-76 59-68 76-52 87-73	20-6 is 16-9 -0 is won one cory:+28, e99 (H) eat: -46, e93 (A) L(H) L(A) WOT(H) W(N) U(A) W(H) W(A) W(H) W(A) W(H) U(A) W(H) U(A) W(H) U(A) U(A) U(A) U(A) U(A) U(A) U(A) U(A	5. Carolinia 11/10/07 11/25/12 South Dala 11/26/04 South Flou 1/14/83 11/29/14 Southern 12/21/06 Southern 1/16/82 12/4/85 11/25/02 11/25/06 Southern 12/28/01 11/27/10 11/19/11	87-72 a-Upstate 74-59 100-34 sota State 55-57 rida 93-65 61-57 70-44 Illinois 74-56 66-62 79-53 78-59 Mississipp 59-44 79-60 88-7	2-0 W(H) W(H) 0-1 L(N) 2-0 W(H) W(N) 1-0 W(H) W(H) W(H) W(H) W(N) 0 3-0 W(N) W(A) W(H)
*3/2/74 2/29/75 12/13/77 2/16/78 12/6/78 2/3/79 3/1/79 12/10/80 1/31/80 2/25/80 1/3/81 12/4/92 2/23/94 11/26/10 Navy 3/24/13 National (2/9/82 2/22/83 12/11/84 Nebraska 1/4/84 11/29/97	47-59 53-49 47-45 102-64 79-58 86-68 82-72 82-59 72-63 95-59 76-67 81-54 89-55 74-67 91-59 61-41 College 94-65 109-46 83-46	W(N) W(A) W(H) W(A) W(H) W(N) W(A) W(H) W(A) W(H) W(A) W(H) W(N) 1-0 W(N) 3-0 W(H) W(H) W(A) W(H) W(A) W(H) W(A)	1/1/09 Northeast 12/29/97 11/17/11 Northeast 12/29/90 Northern 1/14/75 12/16/75 11/29/76 11/29/77 2/14/77! 12/19/78 2/11/78 1/30/79 3/2/79 1/9/80 2/12/80 1/6/81 2/10/81 11/26/90 12/3/14 Northwes 12/2/95 11/23/03	76-39 81-47 t Louisial 73-66 Kentuck 68-56 55-56 60-58 83-65 83-89 53-71 79-72 72-71 69-71 79-63 62-61 82-69 88-75 97-79 82-64 ttern 42-78 67-60	2-0 W(N) W(H) W(A) W(A) U(H) W(A) W	12/2/82 12/28/87 12/3/88 Oklahoma 3/30/10 11/28/14 Oklahoma 12/19/92 Old Domin 3/11/78 1/28/79 1/20/82 2/5/83 12/29/84 1/13/85 1/10/86 1/23/87 11/18/06	98-85 77-80 68-88 92-88 a State 57-61 nion 66-82 65-81 68-91 80-66 59-66 72-81 63-64 69-74 85-70 69-55	W(H) L(A) 1-1 L(N) WOT(N) 0-1 L(N) 3-8 L(A) L(H) L(A) W(H) L(A) W(H) L(A) W(H) L(A) W(H) L(A) W(H) U(A)	1/22/06 2/16/06 1/14/07 2/8/07 2/7/08! 2/1/09 2/4/10 1/27/11 2/2/12 2/28/13 2/13/14 1/4/15 2/23/15 Oregon 3/12/80 Oregon St 11/25/04 Pacific 11/29/02 Pepperdir 1/2/91 12/18/12	81-75 65-61 65-67 69-61 59-54 60-69 80-66 74-68 82-41 90-65 108-78 64-58 59-67 81-86 2ate 73-70	W(A) W(H) LOT(H) W(A) W(H) L(A) W(H) W(A) W(H) W(A) W(H) W(A) W(H) W(N) 1-0 W(N) 2-0 W(A) W(A)	at Lexingtor at Columbia at Neutral: 1 Overall Stre Largest Mar UK 93 - USC Largest Mar USC 97 - UK 1/10/79 1/3/80 1/24/81 3/14/81 2/13/82 3/18/82 12/10/83 2/2/83 12/1/84 12/3/91 12/9/92 1/8/94 3/4/94 1/7/95 1/24/96 2/24/96 1/29/97 2/28/98 2/21/98	n: UK leads n: USC lead UK leads 4 ak: UK has gin of Vict 65, 2/21/s gin of Def 51, 2/27/ 41-66 61-84 70-65 87-69 81-91 73-69 77-69 89-77 75-63 76-55 82-63 83-80 85-67 53-66 65-76 59-68 76-52 87-73 65-67	20-6 is 16-9 -0 is won one cory:+28, e99 (H) eat: -46, e93 (A) L(H) L(A) WOT(H) W(N) L(A) W(H) W(H) W(A) W(H) L(A) W(H) L(A) W(H) L(A) L(A) L(A) L(A) L(A) L(A) L(A) L(A	S. Carolini 11/10/07 11/25/12 South Dal 11/26/04 South Floi 1/14/83 11/29/14 Southern 12/21/06 Southern 1/16/82 12/4/85 11/25/02 11/25/06 Southern 12/28/01 11/27/10 11/19/11 Southern	87-72 a-Upstate 74-59 100-34 sota State 55-57 rida 93-65 61-57 70-44 Illinois 74-56 66-62 79-53 78-59 Mississipp 59-44 79-60 88-7 Utah	2-0 W(H) W(H) 0-1 L(N) 2-0 W(H) W(N) 1-0 W(H) W(H) W(H) W(H) W(N) 0i 3-0 W(N) W(A) W(H) T-0
*3/2/74 2/29/75 12/13/77 2/16/78 12/6/78 2/3/79 3/1/79 12/10/80 1/31/80 2/25/80 1/3/81 12/4/92 2/23/94 11/26/10 Navy 3/24/13 National 0 2/9/82 2/22/83 12/11/84 Nebraska 1/4/84 11/29/97 3/13/99 3/28/10	47-59 53-49 47-45 102-64 79-58 86-68 82-72 82-59 72-63 95-59 76-67 81-54 89-55 74-67 91-59 College 94-65 109-46 83-46 86-90 59-68 98-92 76-67	W(N) W(A) W(A) W(A) W(A) W(A) W(A) W(A) W(A	1/1/09 Northeast 12/29/97 11/17/11 Northeast 12/29/90 Northern 1/14/75 12/16/75 11/29/76 11/29/77 2/14/77! 12/19/78 2/11/78 1/30/79 3/2/79 1/9/80 2/12/80 1/6/81 2/10/81 11/26/90 12/3/14 Northwest 12/2/95	76-39 81-47 t Louisial 73-66 Kentuck 68-56 55-56 60-58 83-65 83-89 53-71 79-72 72-71 69-71 79-63 62-61 82-69 88-75 97-79 82-64	2-0 W(N) W(H) W(A) W(A) L(H) W(A) W	12/2/82 12/28/87 12/3/88 Oklahoma 3/30/10 11/28/14 Oklahoma 12/19/92 Old Domin 3/11/78 1/28/79 1/20/82 2/5/83 12/29/84 1/13/85 1/10/86 1/23/87 11/18/06	98-85 77-80 68-88 92-88 a State 57-61 nion 66-82 65-81 68-91 80-66 59-66 72-81 63-64 69-74 85-70 69-55	W(H) L(A) 1-1 L(N) WOT(N) 0-1 L(N) 3-8 L(A) L(H) L(A) W(H) L(A) W(H) L(A) W(H) L(A) W(H) L(A) W(H) U(A)	1/22/06 2/16/06 1/14/07 2/8/07 2/7/08! 2/1/09 2/4/10 1/27/11 2/2/12 2/28/13 2/13/14 1/4/15 2/23/15 Oregon 3/12/80 Oregon St 11/25/04 Pacific 11/29/02 Pepperdir 1/2/91 12/18/12 Pittsburgt	81-75 65-61 65-67 69-61 59-54 60-69 80-66 74-68 82-41 90-65 108-78 64-58 59-67 81-86 tate 73-70	W(A) W(H) LOT(H) W(A) W(H) L(A) W(H) W(A) W(H) W(A) W(H) W(H) L(A) 1-0 W(N) 2-0 W(A) W(A)	at Lexingtor at Columbia at Neutral: 1 Overall Stre Largest Mar UK 93 - USC Largest Mar USC 97 - UK 1/10/79 1/3/80 1/24/81 3/14/81 2/13/82 12/10/83 2/2/83 12/1/84 12/3/91 12/9/92 1/8/94 3/4/94 1/7/95 1/24/96 2/24/96 1/29/97 2/22/97 2/8/98 2/11/99	n: UK leads i: USC lead UK leads 4 ak: UK has gin of Vict 65, 2/21/9 gin of Def 51, 2/27/0 41-66 61-84 70-65 87-69 81-91 73-69 89-77 75-63 75-63 76-55 82-63 83-80 85-67 53-66 65-76 59-68 76-52 87-73 65-67 78-76	20-6 is 16-9 -0 is won one cory:+28, e99 (H) eat: -46, e93 (A) L(H) L(A) WOT(H) W(N) U(A) W(H) W(A) W(H) W(A) W(H) U(A) W(H) U(A) W(H) U(A) U(A) U(A) U(A) U(A) U(A) U(A) U(A	5. Carolinia 11/10/07 11/25/12 South Dala 11/26/04 South Flou 1/14/83 11/29/14 Southern 12/21/06 Southern 1/16/82 12/4/85 11/25/02 11/25/06 Southern 12/28/01 11/27/10 11/19/11	87-72 a-Upstate 74-59 100-34 sota State 55-57 rida 93-65 61-57 70-44 Illinois 74-56 66-62 79-53 78-59 Mississipp 59-44 79-60 88-7	2-0 W(H) W(H) 0-1 L(N) 2-0 W(H) W(N) 1-0 W(H) W(H) W(H) W(H) W(N) 0 3-0 W(N) W(A) W(H)
*3/2/74 2/29/75 12/13/77 2/16/78 12/6/78 2/3/79 3/1/79 12/10/80 1/31/80 2/25/80 1/3/81 12/4/92 2/23/94 11/26/10 Navy 3/24/13 National (2/9/82 2/22/83 12/11/84 Nebraska 1/4/84 11/29/97 3/13/99	47-59 53-49 47-45 102-64 79-58 86-68 82-72 82-59 72-63 95-59 76-67 81-54 89-55 74-67 91-59 College 94-65 109-46 83-46 86-90 59-68 98-92 76-67 Omaha	W(N) W(A) W(H) W(A) W(H) W(N) W(A) W(H) W(A) W(H) W(A) W(H) W(N) 1-0 W(N) 3-0 W(H) W(A) W(H) W(A) W(H) W(A) W(H) W(A) W(H) W(A) W(N)	1/1/09 Northeast 12/29/97 11/17/11 Northeast 12/29/90 Northern 1/14/75 12/16/75 11/29/76 11/29/77 2/14/77! 12/19/78 2/11/78 1/30/79 3/2/79 1/9/80 2/12/80 1/6/81 2/10/81 11/26/90 12/3/14 Northwes 12/2/95 11/23/03	76-39 81-47 t Louisial 73-66 Kentuck 68-56 55-56 60-58 83-65 83-89 53-71 79-72 72-71 69-71 79-63 62-61 82-69 88-75 97-79 82-64 ttern 42-78 67-60	2-0 W(N) W(H) W(A) W(A) U(H) W(A) W	12/2/82 12/28/87 12/3/88 Oklahoma 3/30/10 11/28/14 Oklahoma 12/19/92 Old Domin 3/11/78 1/28/79 1/20/82 2/5/83 12/29/84 1/13/85 1/10/86 1/23/87 11/18/06	98-85 77-80 68-88 92-88 a State 57-61 nion 66-82 65-81 68-91 80-66 59-66 72-81 63-64 69-74 85-70 69-55	W(H) L(A) 1-1 L(N) WOT(N) 0-1 L(N) 3-8 L(A) L(H) L(A) W(H) L(A) W(H) L(A) W(H) L(A) W(H) L(A) W(H) U(A)	1/22/06 2/16/06 1/14/07 2/8/07 2/7/08! 2/1/09 2/4/10 1/27/11 2/2/12 2/28/13 2/13/14 1/4/15 2/23/15 Oregon 3/12/80 Oregon St 11/25/04 Pacific 11/29/02 Pepperdir 1/2/91 12/18/12 Pittsburgt	81-75 65-61 65-67 69-61 59-54 60-69 80-66 74-68 82-41 90-65 108-78 64-58 59-67 81-86 tate 73-70	W(A) W(H) LOT(H) W(A) W(H) L(A) W(H) W(A) W(H) W(A) W(H) W(H) L(A) 1-0 W(N) 2-0 W(A) W(A)	at Lexingtor at Columbia at Neutral: 1 Overall Stre Largest Mar UK 93 - USC Largest Mar USC 97 - UK 1/10/79 1/3/80 1/24/81 3/14/81 2/13/82 3/18/82 12/10/83 2/2/83 12/1/84 12/3/91 12/9/92 1/8/94 3/4/94 1/7/95 1/24/96 2/24/96 1/29/97 2/28/98 2/21/98	n: UK leads i: USC lead UK leads 4 ak: UK has gin of Vict 65, 2/21/9 gin of Def 51, 2/27/0 41-66 61-84 70-65 87-69 81-91 73-69 77-69 77-63 75-63 76-55 82-63 85-67 53-66 65-76 59-68 76-52 87-73 65-67 78-76 93-65	20-6 is 16-9 -0 is won one cory:+28, e99 (H) eat: -46, e93 (A) L(H) L(A) WOT(H) W(N) L(A) W(H) W(H) W(A) W(H) L(A) W(H) L(A) W(H) L(A) L(A) L(A) L(A) L(A) L(A) L(A) L(A	S. Carolini 11/10/07 11/25/12 South Dal 11/26/04 South Floi 1/14/83 11/29/14 Southern 12/21/06 Southern 1/16/82 12/4/85 11/25/02 11/25/06 Southern 12/28/01 11/27/10 11/19/11 Southern	87-72 a-Upstate 74-59 100-34 sota State 55-57 rida 93-65 61-57 70-44 Illinois 74-56 66-62 79-53 78-59 Mississipp 59-44 79-60 88-7 Utah	2-0 W(H) W(H) 0-1 L(N) 2-0 W(H) W(N) 1-0 W(H) W(H) W(H) W(H) W(N) 0i 3-0 W(N) W(A) W(H) T-0





	uri St.	1-1	2/19/95	41-67	L(A)	2/21/78	81-72	W(H)	1/5/85	58-57	W(A)	11/30/02	56-88	L(A)	1/7/08	67-57	W(H)
12/22/96	64-58	W(H)	3/4/95	62-74	L(N)	1/9/82	72-55	W(A)	2/20/85	73-78	L(H)						
11/21/97	54-74	L(A)	1/14/96	45-60	L(H)	1/10/83	102-67	W(H)	2/5/86	79-70	W(A)	Washingto		1-0	Wright Sta		1-0
Cnalding		1-0	1/12/97 1/18/98	61-84 65-93	L(A)	2/6/85 1/2/86	87-75 65-69	W(H) LOT(A)	1/21/87 1/28/88	74-71 68-83	W(H)	11/10/06	80-51	W(H)	3/22/14	106-60	W(H)
Spalding *1971	37-30		1/17/99	60-98	L(H) L(A)	12/7/87	78-69	W(H)	3/4/88	75-67	L(A) W(N)	Western K	entucky	15-14	Xavier		1-6
13/1	37 30	•••	1/23/2000	65-71	L(H)	2/7/89	68-88	L(A)	1/6/89	74-68	W(H)	*1922-23	19-27	L(A)	12/31/99	67-68	L(H)
Stetson		2-0	1/30/2000	48-77	L(A)	12/7/10	77-53	W(H)	1/7/90	70-79	L(A)	*2/7/24	18-8	W(H)	12/6/2000	62-80	L(A)
12/20/89	93-58	W(A)	1/21/01	38-110	L(H)	', '		. ,	1/20/91	80-63	W(H)	*1973-74	72-44	W(N)	12/10/03	60-75	L(H)
11/22/05	84-38	W(H)	1/27/01	39-83	L(A)	Texas		0-2	2/12/92	67-93	L(A)	1974-75	77-56	W(H)	12/28/04	67-75	L(A)
			2/24/02	64-89	L(A)	3/17/78	60-75	L(N)	2/23/93	52-65	L(H)	1/16/76	39-74	L(A)	3/24/05	67-62	W(H)
St. John's		2-1	3/2/03	69-84	L(H)	11/24/07	60-72	L(N)	3/6/93	61-68	L(N)	3/4/76	69-71	L(H)	1/1/08	46-51	L(H)
12/6/91	83-77	W(N)	1/29/04	72-81	L(H)				1/12/94	56-83	L(A)	2/11/77	76-66	W(H)	12/2/08	44-67	L(A)
12/29/91	64-73	L(H)	1/23/05	49-67	L(A)	Texas A&	М	3-2	3/5/94	67-72	L(N)	3/4/77	63-71	L(H)			
11/26/94	67-54	W(H)	1/26/06 !	66-63	W(H)	at Lexington	n: Series tie	d 1-1	1/26/95	53-82	L(H)	1/30/78	82-84	L(A)	Yale		1-0
			2/11/07	62-84	L(A)	at College S			1/11/96	53-58	L(A)	2/8/78	73-52	W(H)	11/28/08	87-82	W(N)
Syracuse		3-0	1/17/08	40-65	L(H)	at neutral:			1/8/97	54-65	L(H)	3/5/78	61-49	W(H)			
3/18/81	87-63	W(H)	2/3/08	51-79	L(A)	Overall stre	ak: TAMU l	nas	1/7/98	54-64	L(A)	1/24/79	66-67	L(H)	Note: Varsi	•	begin
12/21/95	83-63	W(N)	1/8/09	64-69	L(A)	won one			1/7/99	70-69	W(H)	2/21/79		WOT(A)	in 1974-75	season	
3/24/14	64-59	W(H)	2/19/09	66-56 65-81	W(H)	Largest Mai	_	-	1/13/2000 1/11/01	55-60 61-91	LOT(A)	1/14/80 2/23/80	99-43 82-64	W(H)	* Danotos	names ala	ıed
Temple		1-1	2/25/10 3/7/10	62-70	L(A) L(N)	UK 83 - TAN Largest Mai			1/11/01	54-71	L(H) L(A)	1/13/81	82-64 77-70	W(A) W(A)	* Denotes of before 197		
11/17/01	64-55	W(H)	2/7/11	67-73	L(H)	TAMU 81 - I	-		2/21/02	57-73	L(H)	2/16/81	95-72	W(H)	games play		
12/13/03	82-86	LOT(A)	3/6/11	65-90	L(N)	1/10/13	65-62	W(H)	1/19/03	50-84	L(A)	12/11/87	56-80	L(A)	games play	ca iii nupp	, , ciiu
,,		(1/12/12	61-60	W(H)	2/18/13	70-66	W(A)	2/9/03	63-85	L(H)	1/24/89	75-79	L(H)			
Tennesse	e	10-53	2/13/12	54-91	L(A)	3/10/13	67-75	L(N)	1/08/04	57-65	L(A)	12/11/91	67-66	W(A)			
at Lexington	n: UT leads	22-7	3/3/13	78-65	W(H)	2/23/14	83-74	W(A)	3/4/04	41-60	L(N)	1/19/93	62-60	W(H)			
at Knoxville	: UT leads	22-3	2/16/14	75-71	W(A)	2/19/15	69-81	L(H)	1/27/05	67-73	L(H)	12/10/93	77-82	LOT(A)			
at Neutral S	ites: UT le	ads 9-0	3/9/14	70-71	L(N)				2/23/06	55-72	L(A)	12/11/94	48-64	L(H)			
Overall Stre	ak: UT has	won four	1/29/15	72-73	L(H)	Texas-Par	n America	n 1-0	2/1/07	62-63	L(H)	12/5/95	61-81	L(A)			
Largest Mai	rgin of Vict	ory: +14,	2/15/15	58-72	L(A)	1/2/07	77-45	W(H)	2/14/08	49-66	L(A)	1/14/97	79-73	W(H)			
UK 96 - UT 8	82, 1/24/86	6 (H)	3/7/15	64-75	L(H)				2/8/09	62-72	L(H)	12/8/97	66-64	WOT(A)			
Largest Mai	rgin of Def	eat: -72,				Toledo		2-1	1/10/10	63-53	W(H)	12/1/99	75-48	W(H)			
UT 110 - UK			UT-Chatta		9-0	3/24/90	85-76	W(N)	2/14/10	55-68	L(A)	12/8/01	79-84	L(A)			
1/23/76	67-70	L(A)	2/24/75	67-59	W(n/a)	11/25/95	88-76	W(H)	1/23/11	78-68	W(H)	12/7/02	83-88	L(H)			
11/13/76	53-107	L(A)	1/21/77	75-58	W(N)	12/7/96	54-80	L(A)	2/20/11	80-71	W(A)	12/22/03	76-63	W(A)			
1/7/77 1/28/78	57-82 90-92	L(H) L2OT(H)	11/30/81 1/22/81	82-51 88-64	W(H) W(H)	Union Col	llogo	1.0	3/5/11 2/20/12	69-56 70-61	W(N)	11/30/07 ! 12/4/08	74-78 57-66	LOT(H)			
2/25/78	66-99	L(A)	3/20/05	91-54	W(H)	3/5/75	80-66	1-0 W	2/20/12	75-53	W(H) W(A)	12/4/06	37-00	L(A)			
3/10/78	60-76	L(N)	3/18/06	69-59	W(N)	3/3/73	00 00	• • • • • • • • • • • • • • • • • • • •	3/8/13	76-65	W(N)	Western N	/lichigan	2-0			
1/20/79	66-64	W(H)	3/19/09	81-76	WOT(H)	UCLA		1-4	3/2/14	65-63	W(H)	12/22/85	84-60	W(H)			
2/17/79	51-89	L(A)	11/22/09	65-55	W(H)	1/6/78	72-97	L(A)	2/8/15	82-68	W(A)	11/23/96	61-44	W(A)			
2/2/80	83-91	LOT(H)	12/11/10	79-64	W(A)	12/21/81	83-72	W(H)	3/5/15	67-61	W(N)			. ,			
2/6/81	65-81	L(A)				12/28/94	65-74	L(A)				West Virgi	inia AAU	1-0			
3/13/81	49-58	L(N)	UT-Martin	ı	5-0	11/29/98	54-64	L(N)	Villanova		1-0	12/13/75	50-40	W(H)			
1/28/82	76-81	L(A)	1/22/77	63-56	W(N)	3/15/99	63-87	L(A)	12/30/96	63-54	W(A)						
2/18/82	61-65	L(H)	11/22/98	90-60	W(A)							West Virgi	inia	2-1			
2/28/82	80-74	W(H)	12/28/99	93-55	W(H)	Valdosta		1-0	Virginia Co	ommony	vealth	11/25/84	70-63	W(H)			
2/9/83	85-95	L(H)	12/22/09	87-47	W(H)	11/27/83	89-69	W(H)	1-1			12/12/92	73-63	W(N)			
2/27/83	81-69	W(A)	12/30/10	68-47	W(H)			ac c=	1/31/01	57-67	L(H)	3/28/05	75-80	L2OT(H)			
1/25/84	63-75	L(H)	T	Ct- ·		Vanderbil		22-27	12/16/01	66-61	W(A)	14/2-1 *·					
2/12/84 1/23/85	65-67	L(A)	Tennessee 1/15/87		5-0 W(H)	at Lexington at Nashville			Virgini	sch.	4.4	Wichita St 11/29/91		2-0 W(H)			
2/13/85	76-72 66-77	WOT(A) L(H)	1/15/87	91-65 88-70	W(A)	at Nashville			Virginia Te 2/29/88	80-79	1-1 W(H)	12/20/98	79-58 58-51	W(H) W(A)			
1/24/86	96-82	W(H)	12/22/05	105-45	W(H)	Overall Stre			2/19/89	66-75	L(A)	12/20/38	36-31	VV(A)			
1/11/87	64-76	L(A)	12/22/03	87-75	W(H)	Largest Mai			2/13/03	00 75	L(A)	William &	Marv	1-0			
2/18/88	75-99	L(H)	3/20/15	97-52	W(H)	UK 84 - VU			Wagner		1-0	12/4/07	75-44	W(H)			
3/5/88	66-100	L(N)	, .,		47	Largest Mai			11/10/13	96-57	W(A)		•	1/			
1/21/89	57-101	L(A)	Tennessee	Tech	8-6	VU 84 - UK				-	` ,	Winthrop		1-0			
	60-76	L(H)	12/6/7	571-79		1/10/81	84-61	W(H)	Wake Fore	est	1-1	1/3/2000	94-39	W(H)			
1/22/90	70-80	L(A)	1/22/75	Forfeit		1/26/82	86-76	W(A)	12/30/04 !		W(H)						
		1.711	3/5/75	68-84	L(n/a)	1/23/83	106-85	W(A)	12/31/05	77-82	L(A)	Wisconsin		0-2			
1/22/90 1/12/91 2/8/92	52-77	L(H)	3/3/73														
1/12/91		L(H) L(N)	12/4/76	72-70	W(H)	2/12/83	80-71	W(H)				3/22/07	61-67	L(A)			
1/12/91 2/8/92	52-77				W(H) L(A)	2/12/83 1/22/84	80-71 74-77	W(H) L(A)				3/22/07 3/22/09	61-67 45-49	L(A)			



KENTUCKY IN THE NATIONAL RANKINGS

Kentucky Week-By-Week In The Associated Press Poll

Year	PS	1	2	3	4	5	6	7	8	9	10	11	12	13	14	15	16	17	18	19	20	Final	#
76-77			19	17	18	19	19	19															1-2
77-78		19	19				T20																1-4
78-79																							1-3
79-80						18	18		18	17	17	15	15	15	13	11	13	14				14	1-2
80-81		17	17	14	15	14	14	14	11	9	7	10	10	9	10	10	10	11	11			12	2-2
81-82		13	12	13	16	16	16	14	10	8	8	11	11	14	17	13	14	14	13			13	4-6
82-83		8	7	7	5	5	5	5	7	7	7	7	4	7	8	6	11	11				12	5-3
83-84						20																	2-8
84-85				14	14	13	13	13	13	12	15	17	19	19									2-3
85-86																							3-3
86-87																							1-7
87-88																							0-6
88-89																							0-5
89-90								25															0-5
90-91																							0-5
91-92																							2-7
92-93								24	25		25												3-4
93-94																							0-8
94-95																							1-7
95-96																							1-9
96-97																							1-7
97-98																							2-4
98-99																							3-6
99-00																							1-8
00-01																							0-10
01-02																							0-8
02-03																							0-8
03-04																							0-7
04-05																							1-5
05-06													21										2-5
06-07		21	20	24																			0-7
07-08	rv	rv																					3-9
08-09																							1-6
09-10					rv	rv	rv	rv	rv	rv	rv	rv		20	17	16	16	19	19	19		19	5-5
10-11	9	9	9	9	8	14	13	11	11	10	19	19	17	16	15	19	20	16	17	17		17	1-5
11-12	17	17	17	14	12	10	8	8	6	11	9	6	6	6	7	7	13	10	12	12		12	6-3
12-13	6	6	6	9	9	7	7	7	7	6	6	5	5	8	10	9	T8	10	7	7	7	7	8-5
13-14	7	7	7	7	7	5	5	5	6	6	9	10	9	13	15	18	15	12	12	10	10	10	6-5
14-15	11	11	13	9	13	8	8	12	11	19	19	14	10	11	10	11	13	12	11			11	6-6

Note: The poll was launched at the Philadelphia Inquirer with the start of the 1976-77 season. In 1989-90, the poll increased from 20 to 25 teams. Release dates and the number of weekly rankings per season varied from year-to-year. *Dates do not include preseason rankings; PS - Preseason rankings (started in 1962); # - Record vs. Ranked Opponents; rv - receiving votes

UK FINISHES IN NATIONAL RANKINGS - AP POLL

Uľ	FINISHE		N NATIU	NAL	. RANKIN	45	- AP PUI						
2. 3. 4. 5.	O Old Dominion Tennessee Louisiana Tech South Carolina Stephen F. Austin Maryland	15. 16. 17. 18. 19.	Stephen F. Austin Illinois State Texas Jackson State Minnesota Oregon State Clemson	7. 8. 9. 10. 11.	Long Beach State Maryland Penn State Georgia Tennessee Arizona State Kentucky	21. 22. 23. 24.	Oklahoma State LSU UCLA Georgia Michigan State Hartford	2. 3. 4. 5.	Baylor Stanford Connecticut Notre Dame Maryland Duke	10. 11. 12. 13. 14.	Texas A&M Tennessee UCLA Maryland North Carolina Georgia Delaware	19. 20. 21. 22. 23.	Gonzaga lowa Michigan State Oklahoma State Middle Tennessee DePaul California
7.	Texas				Ole Miss	2011			Delaware		Louisville	25.	Southern California
8. 9. 10. 11. 12. 13. 14. 15. 16. 17. 18. 19. 20. 1981 1. 2.	Rutgers Long Beach State North Carolina State Kansas Cheyney Kansas State Kentucky Northwestern Mercer Oregon Central Missouri San Francisco Brigham Young Louisiana Tech Tennessee	2. 3. 4. 5. 6. 7. 8. 9. 10. 11. 12. 13. 14.	Louisiana Tech Cheyney Maryland Tennessee Texas Southern California Old Dominion Rutgers Long Beach State Penn State Villanova N.C. State Kentucky Kansas State South Carolina Drake	14. 15. 16. 17. 18. 19. 20. 2010 1. 2. 3. 4. 5. 6. 7.	Auburn Missouri N.C. State Kansas State North Carolina Oregon State LSU Connecticut Stanford Tennessee Nebraska Xavier Duke Notre Dame Ohio State	2. 3. 4. 5. 6. 7. 8. 9. 10. 11. 11. 12. 13. 14. 15.	Connecticut Stanford Baylor Tennessee Xavier Duke Texas A&M UCLA Notre Dame DePaul Miami (Fla.) Michigan State Green Bay North Carolina Florida State Maryland Kentucky	9. 10. 11. 12. 13. 14. 15. 16. 17. 19. 20. 21. 22. 23.	Miami (FL) Tennessee Green Bay Penn State Kentucky Purdue St. John's Georgia Tech Ohio State Nebraska Georgetown Louisville Georgia St. Bonaventure Texas A&M Rutgers Princeton	18. 19. 20. 21. 22. 23. 24. 25. 2014 1. 2. 3. 4. 5.	South Carolina Dayton Colorado Green Bay Purdue Syracuse Iowa State Nebraska Florida State Connecticut Notre Dame Tennessee Louisville Baylor Stanford	2015 1. 2. 3. 4. 5. 6. 7. 8. 9. 10. 11. 12. 13. 14.	Connecticut Notre Dame South Carolina Maryland Baylor Tennessee Florida State Louisville Arizona State Oregon State Kentucky Mississippi State Princeton Stanford North Carolina
	Old Dominion Southern California		Memphis Arizona State		Texas A&M West Virginia		Ohio State Marist	25.	South Carolina		West Virginia South Carolina		Duke Chattanooga
5. 6. 7. 8. 9. 10. 11. 12.	Cheyney Long Beach State UCLA Maryland Rutgers Kansas Kentucky Oregon N.C. State	19. 20. 1983 1. 2. 3. 4.	Oregon Missouri	11. 12. 13. 14. 15. 16. 17.	Florida State Oklahoma Georgetown Baylor St. John's Iowa State Texas Gonzaga Kentucky	20. 21. 22. 23. 24.	Gonzaga Oklahoma Georgetown Georgia Tech Marquette Iowa	2. 3. 4. 5. 6. 7 .	Baylor Notre Dame Connecticut Stanford Duke California Kentucky Penn State	9. 10. 11. 12. 13. 14. 15.	North Carolina North Carolina North Carolina Nebraska Penn State Texas A&M N.C. State Purdue	18. 19. 20. 21. 22. 23.	George Washington Florida Gulf Coast Texas A&M Northwestern Ohio State California South Florida



KENTUCKY IN THE NATIONAL RANKINGS

Kentucky Week-By-Week In The Coaches Poll

Year	PS	2	3	4	5	6	7	8	9	10	11	12	13	14	15	16	17	18	19	Final
84-85		N/A	14	16	19	16	25	23												
85-86				21	20	21	23	22	23	T23	24	24	23	23						
86-87				25	20															
87-88																				
88-89																				
89-90								25												
90-91																				
91-92																				
92-93							23	23	23	23										
93-94																				
94-95																				
95-96																				
96-97																				
97-98																				
98-99																				
99-00																				
00-01																				
01-02																				
02-03																				
03-04																				
04-05																				
05-06												23								
06-07	16	24	24																	
07-08																				
08-09																				
09-10											25	23	18	16	16	14	18	16	15	T9
10-11	10	10	9	9	14	13	11	11	10	19	19	18	18	18	19	20	16	16	22	22
11-12	15	13	11	10	10	7	8	6	9	8	6	6	5	7	8	10	9	11	11	8
12-13	7	7	8	8	6	6	6	6	6	5	4	7	8	7	7	10	7	7	7	8
13-14	8	8	7	7	6	6	6	6	6	10	12	8	12	13	18	15	15	13	11	11
14-15	10	9	10	13	8	8	13	11	11	11	14	10	12	10	10	15	11	11	11	16

UK FINISHES IN THE COACHES POLL

2010	
- 4	C

- Connecticut 2 Stanford
- Oklahoma
 Baylor
- 5. Xavier
- 7. Nebraska
- Tennessee Florida State
- Kentucky 11. Notre Dame
- 13. Iowa State
- 14. Texas A&M
- 16. West Virginia
- 17 Georgetown
- 19. Georgia
- 20. San Diego State 21. Mississippi State 22. Oklahoma State
- 23. UCLA
- 24. Vanderbilt
- 25. LSU Texas

- 1. Texas A&M
- Connecticut
- 4. Stanford
- 5. Baylor 6. Tennessee
- 7 Duke
- Gonzaga
 Green Bay
- 10. DePaul
- 12. North Carolina 13. UCLA
- 14. Georgetown 15. Oklahoma
- 16. Miami (FL)
- 17. Ohio State 18. Michigan State 19. Louisville
- 20. Florida State 21. Marist
- 22. Kentucky
- 23. Maryland 24. Georgia 25. Marquette

- Baylor
 Notre Notre Dame
- Stanford
- Connecticut
- 5. Maryland 6. Duke
- 7. Tennessee
- 8. Kentucky 9. Penn State
- 10. Georgia Tech
- 11 Miami (FI)
- Texas A&M
- 13. Green Bay 14. Delaware

- 16. Louisville 17. Georgetown 18. Purdue
- 19. Gonzaga
- 20. Georgia 21. South Carolina 21. South Card 22. Ohio State
- 23. St. Bonaventure
- 25. Kansas

- Connecticut Notre Dame
- 4. Baylor
- 5. California
- Duke Stanford
- 8. Kentucky
- 9. Tennessee 10. Georgia

- 11. Maryland 12. Penn State
- 13. Delaware
- 14. Texas A&M
- 15. UCLA
- 16. Dayton
- South Carolina 18. Nebraska 19. North Carolina
- 20. Purdue
- 21. LSU 22. Iowa State 23 Oklahoma
- 24. Green Bay 25. Kansas

- Connecticut
 - Notre Dame

- Stanford Maryland
- Louisville
- Baylor North Carolina

- Tennessee South Carolina
- 10. Texas A&M
- 11. Kentucky
- 13. Duke
- 14. Penn State
- 15. Oklahoma State
- 16. DePaul
- 17. Nebraska
- 18. BYU 19. Purdue
- 20. California
- 21. N.C. State 22. Gonzaga
- 23. Michigan State

25. Oregon State

- Connecticut (32)
- Notre Dame
- South Carolina
- Tennessee
- Baylor Florida State
- Louisville
- Arizona State
 Oregon State
- 11. Kentucky 12. North Carolina 13. Princeton
- 14. Mississippi State
- 15. Iowa 16. Duke 17. Stanford
- 18. Chattanooga 19. George Washington 20. Texas A&M
- 21. Florida Gulf Coast 22. Rutgers 23. Ohio State
- 24 Seton Hall 25. South Florida

FINAL POST-TOURNAMENT POLLS

Note: Beginning with the 1985-86 season, the USA Today/ESPN poll has selected its Top 25 teams after the NCAA championship game. USA Today's voting panel consists of 40 coaches representing a geographical mix of the nation and representing each of the nine Women's Basketball Coaches Association's districts. In 1993, USA Today joined with Cable News Network (CNN) to compile the poll. In 1998, ESPN

- 2010
- 1. UConn
- 2. Stanford
- 3. Oklahoma
- 4. Baylor
- 6. Duke 7. Nebraska
- 8. Tennessee 9. Florida St.
- Kentucky
- 14. Texas A&M 15. Ohio St.
- 17. Georgetown
- 18. St. John's
- 22. Oklahoma State
- 23 LICLA 24. Vanderbilt
- 25. LSU 25 Texass
- 2011 1 Texas A&M
- 4. Stanford 5. Baylor 6. Tennessee
- 7. Duke 8. Gonzaga
- 12. North Carolina

- 13 LICLA
- 15. Oklahoma
- 19. Louisville
- 11. Notre Dame
- 12. Gonzaga 13. Iowa St.
- 16. West Virginia
- 19. Georgia
- 20. San Diego State 21. Mississippi State.

- 2. Notre Dame 3. UConn
- 9. Green Bay 10. DePaul

- 14. Georgetown
- 16. Miami (FL)
- 20. Florida State
- 22. Kentucky 23. Maryland
- 1. Baylor 2. Notre Dame
- 5. Maryland 6. Duke
- 7. Tennessee 8. Kentucky 9 Penn St
- 11. Miami (FL) 12 Texas A&M 13. Green Bay
- 16. Louisville 17. Georgetown 18. Purdue
- 23. St. Bonaventure 24. DePaul

replaced CNN as USA Today's partner in compiling the poll.

2. Notre Dame

3. Louisville

5. California

7. Stanford

8. Kentucky

9. Tennessee

11. Maryland

12. Penn State

13. Delaware

15. UCLA

16. Dayton

20. Purdue

22. Iowa State

23 Oklahoma

24. Green Bay

25. Kansas

21. LSU

14. Texas A&M

South Carolina 18. Nebraska

19. North Carolina

10. Georgia

4. Baylor

6. Duke

- 2013 1. UConn

- 17. Ohio State 18. Michigan State
- 21. Marist
- 24. Georgia 25. Marquette
- 2012
- 3. Stanford 4. UConn
- 10. Georgia Tech
- 14. Delaware 15 St John's (NY)
- 19. Gonzaga 20. Georgia
- 3. Stanford
- 21. South Carolina 22. Ohio State
- 2014 1. Connecticut 2 Notre Dame
- 4. Maryland 5. Louisville 6. Baylor 7. North Carolina
- 8. Tennessee 9. South Carolina 10. Texas A&M 11. Kentucky

- 14 Penn St 15. Oklahoma St. 16. DePaul
- 17. Nebraska 18. Brigham Young 19. Purdue
- 20. California
- 21. North Carolina St. 22. Gonzaga 23. Michigan State

24. LSU

- 25. Oregon State 1. Connecticut
- 2. Notre Dame 3. South Carolina
- Marvland 5. Baylor 6. Tennessee 7. Florida State
- 8. Arizona State 9. North Carolina 10. Louisville

11. Iowa

- 13. Oregon State 14. Stanford
- 15. Princeton 16. Kentucky 17. Dayton 18. Mississippi State
- 20. Ohio State 21. Florida Gulf Coast 22. Texas 23. Rutgers

19. Gonzaga

24 South Florida 25. George Washington

13. Duke



RECORDS VS. RANKED OPPONENTS

UK'S UPSETS AGAINST
HIGHER-RANKED TEAMS

Date	Opponent	UK	Орр.	Site	Score	Pt. Diff.
12/4/76	Tenn.Tech	NR	4	н	72-70	2
1/15/78	Immaculata	NR	17	н	74-64	10
1/20/79	Tennessee	NR	4	н	66-64	2
1/15/80	Rutgers	NR	7	н	97-78	19
1/3/82	Georgia	14	11	Н	62-59	3
2/28/82	Tennessee	13	11	Н	80-74	6
3/18/82	So. Carolina	14	12	N	73-69	4
2/5/83	ODU	7	6	Н	80-66	14
12/2/83	Ohio State	NR	16	A	73-68	5
1/29/85	Georgia	17	5	Н	61-57	4
2/2/86	Auburn	NR	11	Α	91-90 (
1/21/87	Vanderbilt	NR	11	Н	74-71	3
12/11/91	Western Ky.	NR	8	A	67-66	1
3/7/92	Alabama	NR	17	N	95-87	8
12/5/92	Connecticut	NR	21	Н	75-54	21
12/31/92	Kansas	NR	25	н.	71-61	10
1/19/93	Western Ky.	NR	17	Н	62-60	2
1/19/95	Florida	NR	16	Н	63-55	8
1/4/95	Arkansas	NR	22	Н	69-65	4
					79-73	
1/14/97	Western Ky.	NR	18	Н		6 OT) 2
12/8/97	Western Ky.	NR	14	A	66-64 (- /
12/14/97	Auburn	NR	16	H	68-67	1
2/7/99	Georgia	NR	8	Н	80-76	4
2/26/99	LSU	NR	17	N	81-71	10
1/24/99	Alabama	NR	18	Н	76-72	4
1/6/00	Auburn	NR	5	H	71-69	2
1/13/05	Georgia	NR	18	Н	71-63	8
1/26/06	Tennessee	NR	1	Н	66-63	3
3/3/06	Florida	NR	23	N	88-70	18
1/20/08	Auburn	NR	18	Н	62-55	7
1/31/08	Georgia	NR	14	Α	47-44	3
3/7/08	Georgia	NR	21	N	57-50	7
2/19/09	Tennessee	NR	13	Н	66-56	10
1/10/10	Vanderbilt	NR	17	Н	63-53	10
1/28/10	LSU	NR	18	Α	71-62	9
3/28/10	Nebraska	19	4	N	76-67	9
12/4/11	Louisville	12	10	Н	74-54	10
12/8/11	Duke	10	6	Н	72-65	7
1/12/12	Tennessee	8	6	Н	61-60	1
3/19/12	Green Bay	12	10	N	65-62	3
12/2/12	Louisville	9	7	Α	48-47	1
3/3/13	Tennessee	10	8	Н	78-65	13
12/1/13	Louisville	7	3	Н	69-64	5
2/16/14	Tennessee	18	8	Α	75-71	4
3/8/14	So. Carolina	12	5	N	68-58	10
11/17/14	Baylor	11	8	Н	74-64	10
12/7/14	Louisville	13	7	Α	77-68	9
3/1/15	So. Carolina	13	2	Н	67-56	11
3/6/15	Miss. State	12	11	N	76-67	9

KENTUCKY VS. ALL OPPONENTS WHEN OPPONENTS ARE RANKED

#1 (1-17)							
Date	Opponent	UK	Opp.	Site	W/L	Score	Pt. Diff.
2/25/78	Tennessee	NR	1	Α	L	66-69	3
3/10/78	Tennessee	NR	1	Н	L	60-76	16
1/28/79	ODU	NR	1	Н	L	65-81	16
3/20/82	La. Tech	14	1	Α	L	60-82	22
12/29/84	ODU	13	1	N	L	59-66	7
1/13/85	ODU	12	1	Н	L	63-64	1
2/25/89	Auburn	NR	1	N	L	70-89	19
2/6/93	Tennessee	NR	1	Α	L	61-85	24
2/20/94	Tennessee	NR	1	Н	L	89-95 (O	T) 6
2/13/96	Georgia	NR	1	Α	L	55-75	20
1/18/98	Tennessee	NR	1	Н	L	65-93	28
1/17/99	Tennessee	NR	1	Α	L	60-98	38
11/24/99	Connecticut	NR	1	Α	L	62-68	6
1/29/04	Tennessee	NR	1	Н	L	72-81	9
2/17/05	LSU	NR	1	Α	L	58-81	23
1/26/06	Tennessee	NR	1	Н	W	66-63	3
11/13/12	Baylor	6	1	Α	L	51-85	34
1/11/15	So. Carolina	10	1	Α	L	60-68	8
#2 (1-16)							
Date	Opponent	UK	Орр.	Site	W/L	Score	Pt. Diff.
2/23/86	Georgia	NR	2	Α	L	67-113	46

NKI	ED C	1) [7) N	FN	T
		, .		•			•
1/11/87	Tennessee	NR	2	Н	L	64-76	12
2/3/87	Auburn	NR	2	Н	L	53-72	19
1/4/88 1/21/89	La. Tech Tennessee	NR NR	2	A A	L L	63-95 57-101	32 44
3/8/92	Tennessee	NR	2	N	L	80-94	14
2/19/95	Tennessee	NR	2	A	Ĺ	41-67	26
3/4/95	Tennessee	NR	2	N	L	62-74	12
1/11/96	Vanderbilt	NR	2	Α	L	53-58	5
1/23/00	Tennessee	NR	2	Н	L	65-71	6
3/3/00 1/21/01	Georgia Tennessee	NR NR	2	N H	L	45-63 38-110	18 72
1/16/03	LSU	NR	2	A	L	39-82	43
1/17/08	Tennessee	NR	2	Н	L	40-65	25
2/3/08	Tennessee	NR	2	Α	L	51-79	28
12/22/13	Duke	5	2	Н	L	61-69	8
3/1/15	So. Carolina	13	2	Н	W	67-56	11
#3 (1-18)							
#3 (1-10) Date	Opponent	UK	Орр.	Site	W/L	Score Pt	Diff.
1/28/78	Tennessee	NR	3	Н	Ĺ	90-92 (OT)	2
1/11/81	Rutgers	14	3	Α	L	67-69 (OT)	2
1/7/84	Georgia	NR	3	Н	L	68-69	1
2/14/88	Auburn	NR	3	A	L	57-93	36
2/18/88 3/5/88	Tennessee Tennessee	NR NR	3	H N	L L	75-99 66-100	24 44
1/22/90	Tennessee	NR	3	Н	L	60-76	16
3/7/93	Vanderbilt	NR	3	N	L	61-68	7
2/17/00	Georgia	NR	3	Н	L	69-73	4
1/27/01	Tennessee	NR	3	Α	L	39-83	44
3/2/03	Tennessee	NR	3	Н	L	69-84	15
12/18/05	LSU LSU	NR	3	H	L	36-66 52-79	30 27
3/4/06 2/11/07	Tennessee	NR NR	3	N A	L	62-84	22
1/4/11	Duke	10	3	A	Ĺ	48-54	6
12/18/11	Notre Dame	8	3	Α	L	83-92	9
3/27/12	UConn	12	3	N	L	65-80	15
4/1/13	UConn	7	3	N	L	53-83	30
12/1/13	Louisville	7	3	Н	W	69-64	5
#4 (3-14)							
Date	Opponent	UK	Орр.	Site	W/L	Score Pt	Diff.
Date 12/4/76	Tenn. Tech	NR	4	Н	W	72-70	2
Date 12/4/76 1/20/79	Tenn. Tech Tennessee	NR NR	4	H H	W	72-70 66-64	2
Date 12/4/76 1/20/79 2/5/84	Tenn. Tech Tennessee Georgia	NR NR NR	4 4 4	H H A	W W L	72-70 66-64 61-87	2 2 26
Date 12/4/76 1/20/79 2/5/84 2/3/90	Tenn. Tech Tennessee Georgia Georgia	NR NR NR NR	4 4 4 4	H H A	W W L	72-70 66-64 61-87 75-78	2 2 26 3
Date 12/4/76 1/20/79 2/5/84	Tenn. Tech Tennessee Georgia	NR NR NR	4 4 4	H H A	W W L	72-70 66-64 61-87	2 2 26
Date 12/4/76 1/20/79 2/5/84 2/3/90 1/12/91	Tenn. Tech Tennessee Georgia Georgia Tennessee	NR NR NR NR	4 4 4 4 4	H H A A	W W L L	72-70 66-64 61-87 75-78 70-80	2 2 26 3 10
Date 12/4/76 1/20/79 2/5/84 2/3/90 1/12/91 2/3/91 2/8/92 1/14/96	Tenn. Tech Tennessee Georgia Georgia Tennessee Georgia Tennessee Tennessee	NR NR NR NR NR NR	4 4 4 4 4 4 4	H A A A H H	W W L L L	72-70 66-64 61-87 75-78 70-80 71-87 52-77 45-60	2 2 26 3 10 16 25 15
Date 12/4/76 1/20/79 2/5/84 2/3/90 1/12/91 2/3/91 2/8/92 1/14/96 1/22/97	Tenn. Tech Tennessee Georgia Georgia Tennessee Georgia Tennessee Tennessee Tennessee Alabama	NR NR NR NR NR NR NR	4 4 4 4 4 4 4	H A A A H H	W U L L L L	72-70 66-64 61-87 75-78 70-80 71-87 52-77 45-60 62-78	2 2 26 3 10 16 25 15
Date 12/4/76 1/20/79 2/5/84 2/3/90 1/12/91 2/3/91 2/8/92 1/14/96 1/22/97 1/30/00	Tenn. Tech Tennessee Georgia Georgia Tennessee Georgia Tennessee Tennessee Alabama Tennessee	NR NR NR NR NR NR NR NR	4 4 4 4 4 4 4 4	H A A A H H N	W W L L L L L L L L L	72-70 66-64 61-87 75-78 70-80 71-87 52-77 45-60 62-78 48-77	2 2 26 3 10 16 25 15 16 29
Date 12/4/76 1/20/79 2/5/84 2/3/90 1/12/91 2/3/91 2/8/92 1/14/96 1/22/97 1/30/00 2/24/02	Tenn. Tech Tennessee Georgia Georgia Tennessee Georgia Tennessee Tennessee Alabama Tennessee Tennessee	NR NR NR NR NR NR NR NR NR	4 4 4 4 4 4 4 4 4	H A A A H H N A	W W L L L L L L L L L L L L L L L L L L	72-70 66-64 61-87 75-78 70-80 71-87 52-77 45-60 62-78 48-77 64-89	2 2 26 3 10 16 25 15 16 29 25
Date 12/4/76 1/20/79 2/5/84 2/3/90 1/12/91 2/3/91 2/8/92 1/14/96 1/22/97 1/30/00	Tenn. Tech Tennessee Georgia Georgia Tennessee Georgia Tennessee Tennessee Alabama Tennessee	NR NR NR NR NR NR NR NR	4 4 4 4 4 4 4 4	H A A A H H N	W W L L L L L L L L L	72-70 66-64 61-87 75-78 70-80 71-87 52-77 45-60 62-78 48-77	2 2 26 3 10 16 25 15 16 29
Date 12/4/76 1/20/79 2/5/84 2/3/90 1/12/91 2/8/92 1/14/96 1/22/97 1/30/00 2/24/02 2/25/10	Tenn. Tech Tennessee Georgia Georgia Tennessee Georgia Tennessee Tennessee Alabama Tennessee Tennessee Tennessee Tennessee	NR NR NR NR NR NR NR NR NR	4 4 4 4 4 4 4 4 4	H A A A H H N A A	W U L L L L L L L L L L L L L L L L L L	72-70 66-64 61-87 75-78 70-80 71-87 52-77 45-60 62-78 48-77 64-89 65-81	2 2 26 3 10 16 25 15 16 29 25 16
Date 12/4/76 1/20/79 2/5/84 2/3/90 1/12/91 2/3/91 2/8/92 1/14/96 1/22/97 1/30/00 2/24/02 2/25/10 3/28/10 2/7/11	Tenn. Tech Tennessee Georgia Georgia Tennessee Georgia Tennessee Tennessee Alabama Tennessee Tennessee Tennessee Tennessee Nebraska Tennessee	NR NR NR NR NR NR NR NR 16 19	4 4 4 4 4 4 4 4 4 4 4 4	H H A A H H N A A N N N	W W L L L L L L W L	72-70 66-64 61-87 75-78 70-80 70-80 70-87 52-77 45-60 62-78 48-77 64-89 65-81 62-70 76-67 67-73	2 2 26 3 10 16 25 15 16 29 25 16 8 9
Date 12/4/76 1/20/79 2/5/84 2/3/90 1/12/91 2/3/91 2/8/92 1/14/96 1/22/97 1/30/00 2/24/02 2/25/10 3/7/10 3/28/10 2/7/11 3/6/11	Tenn. Tech Tennessee Georgia Georgia Tennessee Georgia Tennessee Alabama Tennessee Tennessee Tennessee Tennessee Tennessee Tennessee Tennessee Tennessee	NR NR NR NR NR NR NR NR 16 19 15	4 4 4 4 4 4 4 4 4 4 4 4 4	H H A A A H H N A A A N N H N	W W L L L L L W L L	72-70 66-64 61-87 75-78 70-80 71-87 52-77 45-60 62-78 64-89 65-81 62-70 66-67 67-73 65-90	2 2 26 3 10 16 25 15 16 29 25 16 8 9 6 25
Date 12/4/76 1/20/79 2/5/84 2/3/90 1/12/91 2/3/91 2/8/92 1/14/96 1/22/97 1/30/00 2/24/02 2/25/10 3/28/10 2/7/11	Tenn. Tech Tennessee Georgia Georgia Tennessee Georgia Tennessee Tennessee Alabama Tennessee Tennessee Tennessee Tennessee Nebraska Tennessee	NR NR NR NR NR NR NR NR 16 19	4 4 4 4 4 4 4 4 4 4 4 4	H H A A H H N A A N N N	W W L L L L L L W L	72-70 66-64 61-87 75-78 70-80 70-80 70-87 52-77 45-60 62-78 48-77 64-89 65-81 62-70 76-67 67-73	2 2 26 3 10 16 25 15 16 29 25 16 8 9
Date 12/4/76 1/20/79 2/5/84 2/3/90 1/12/91 2/3/91 2/8/92 1/14/96 1/22/97 1/30/00 2/24/02 2/25/10 3/7/10 3/28/10 2/7/11 3/6/11	Tenn. Tech Tennessee Georgia Georgia Tennessee Georgia Tennessee Alabama Tennessee Tennessee Tennessee Tennessee Tennessee Tennessee Tennessee Tennessee	NR NR NR NR NR NR NR NR 16 19 15	4 4 4 4 4 4 4 4 4 4 4 4 4	H H A A A H H N A A A N N H N	W W L L L L L W L L	72-70 66-64 61-87 75-78 70-80 71-87 52-77 45-60 62-78 64-89 65-81 62-70 66-67 67-73 65-90	2 2 26 3 10 16 25 15 16 29 25 16 8 9 6 25
Date 12/4/76 1/20/79 2/5/84 2/3/90 1/12/91 2/3/91 2/8/92 1/14/96 1/22/97 1/30/00 2/24/02 2/25/10 3/7/10 3/28/10 2/7/11 3/6/11 2/20/14 #5 (3-7) Date	Tenn. Tech Tennessee Georgia Tennessee Georgia Tennessee Tennessee Alabama Tennessee Tennessee Tennessee Tennessee Tennessee Tennessee Tennessee Tennessee Tennessee Okbraska Tennessee Tennessee So. Carolina	NR NR NR NR NR NR NR 16 19 15 16 16	4 4 4 4 4 4 4 4 4 4 4 4 4 4 4 4 4 4 4	H H A A H H N A A N N H N H N Site	W W L L L L L L L L L L L L L L L L L L	72-70 66-64 61-87 70-80 71-87 52-77 45-60 62-78 48-77 64-89 65-81 62-70 67-73 65-90 58-81	2 2 26 3 10 16 25 15 16 29 25 16 8 9 6 25 23
Date 12/4/76 1/20/79 2/5/84 2/3/90 1/12/91 2/3/91 2/3/91 1/14/96 1/22/97 1/30/00 2/24/02 2/25/10 3/7/10 3/28/10 2/7/11 3/6/11 2/20/14 #5 (3-7) Date 1/29/85	Tenn. Tech Tennessee Georgia Georgia Tennessee Georgia Tennessee Tennessee Alabama Tennessee Tennessee Tennessee Tennessee Tennessee Tennessee Tennessee Tennessee Oberaska Tennessee	NR NR NR NR NR NR NR NR 16 19 15 16 16 16	4 4 4 4 4 4 4 4 4 4 4 4 4 7 7 8 9 9 9 9 9 9 9 9 9 9 9 9 9 9 9 9 9	H H A A A H H N A A N N N H H N H H H H	W W L L L L L L L L L L L L L L L L L L	72-70 66-64 61-87 75-78 70-80 71-87 52-77 45-60 62-78 48-77 64-89 65-81 62-70 76-67 67-73 65-90 58-81	2 2 26 3 10 16 25 15 16 29 25 16 8 9 6 25 23
Date 12/4/76 1/20/79 2/5/84 2/3/90 1/12/91 2/3/91 2/8/92 1/14/96 1/22/97 1/30/00 2/24/02 2/25/10 3/7/10 3/28/10 2/7/11 3/6/11 2/20/14 #5 (3-7) Date 1/29/85 1/3/87	Tenn. Tech Tennessee Georgia Georgia Tennessee Georgia Tennessee Tennessee Alabama Tennessee Tennessee Tennessee Tennessee Tennessee Tennessee Tennessee Oberaska Tennessee	NR NR NR NR NR NR NR NR 16 19 15 16 16 16	4 4 4 4 4 4 4 4 4 4 4 4 4 5 5 5	H H A A A H H N A A N N H N H H N H H N H H N H H H H	W W L L L L L L L L L L L L L L L L L L	72-70 66-64 61-87 75-78 70-80 71-87 52-77 64-80 62-78 48-77 64-89 65-81 62-70 76-67 67-73 65-90 58-81 Score Pt 61-57 63-64	2 2 2 26 3 10 16 25 15 16 29 25 16 8 9 6 25 23 Diff. 4 1
Date 12/4/76 1/20/79 2/5/84 2/3/90 1/12/91 2/3/91 2/8/92 1/14/96 1/22/97 1/30/00 2/24/02 2/25/10 3/7/10 3/28/10 2/7/11 3/6/11 2/20/14 #5 (3-7) Date 1/29/85 1/3/87 3/5/87	Tenn. Tech Tennessee Georgia Georgia Tennessee Georgia Tennessee Alabama Tennessee Alabama Tennessee Tennessee Tennessee Tennessee Tennessee Obraska Tennessee	NR NR NR NR NR NR NR NR 16 19 15 16 16 16	4 4 4 4 4 4 4 4 4 4 4 4 4 4 5 5 5 5 5	H H A A A H H H N A A A N N H N H N H N	W W L L L L L L L L L L L L L L L L L L	72-70 66-64 61-87 75-78 70-80 71-87 52-77 45-60 62-78 48-77 64-89 65-81 62-70 76-67 67-73 65-90 58-81 Score Pt 61-57 63-64 64-67	2 2 2 2 6 3 10 16 25 15 16 29 25 16 8 9 6 25 23 Diff. 4 1 3
Date 12/4/76 1/20/79 2/5/84 2/3/90 1/12/91 2/3/91 2/8/92 1/14/96 1/22/97 1/30/00 2/24/02 2/25/10 3/7/10 3/28/10 2/7/11 3/6/11 2/20/14 #5 (3-7) Date 1/29/85 1/3/87	Tenn. Tech Tennessee Georgia Georgia Tennessee Georgia Tennessee Tennessee Alabama Tennessee Tennessee Tennessee Tennessee Tennessee Tennessee Tennessee Oberaska Tennessee	NR NR NR NR NR NR NR NR 16 19 15 16 16 16	4 4 4 4 4 4 4 4 4 4 4 4 4 5 5 5	H H A A A H H N A A N N H N H H N H H N H H N H H H H	W W L L L L L L L L L L L L L L L L L L	72-70 66-64 61-87 75-78 70-80 71-87 52-77 64-80 62-78 48-77 64-89 65-81 62-70 76-67 67-73 65-90 58-81 Score Pt 61-57 63-64	2 2 2 26 3 10 16 25 15 16 29 25 16 8 9 6 25 23 Diff. 4 1
Date 12/4/76 1/20/79 2/5/84 2/3/90 1/12/91 2/3/91 2/8/92 1/14/96 1/22/97 1/30/00 2/24/02 2/25/10 3/7/10 3/28/10 2/7/11 3/6/11 2/20/14 #5 (3-7) Date 1/29/85 1/3/87 2/4/89	Tenn. Tech Tennessee Georgia Tennessee Georgia Tennessee Tennessee Alabama Tennessee Tennessee Tennessee Tennessee Tennessee Nebraska Tennessee Tennessee Nebraska Tennessee Ten	NR NR NR NR NR NR NR NR 16 19 15 16 16 17 NR NR NR NR NR NR NR NR NR NR NR NR NR	4 4 4 4 4 4 4 4 4 4 5 5 5 5 5 5 5 5	H H A A A H H H N A A A N N H N H N H H N H H H H	W W L L L L L L L L L L L L L L L L L L	72-70 66-64 61-87 75-78 70-80 71-87 52-77 45-60 62-78 48-77 64-89 65-81 67-73 65-90 58-81 Score Pt 61-57 63-64 64-67 72-90	2 2 2 26 3 10 16 25 15 16 8 9 6 25 23 23 LDiff_ 4 1 3 18
Date 12/4/76 1/20/79 2/5/84 2/3/90 1/12/91 2/3/91 2/3/91 1/14/96 1/22/97 1/30/00 2/24/02 2/25/10 3/7/10 3/28/10 2/7/11 3/6/11 2/20/14 #5 (3-7) Date 1/29/85 1/3/87 3/5/87 2/4/89 2/23/93	Tenn. Tech Tennessee Georgia Georgia Tennessee Georgia Tennessee Tennessee Alabama Tennessee Tennessee Tennessee Tennessee Tennessee Tennessee Tennessee Tennessee Oberaska Tennessee Tenn	NR NR NR NR NR NR NR NR 16 19 15 16 16 17 NR NR NR NR NR NR NR NR NR NR NR NR NR	4 4 4 4 4 4 4 4 4 4 4 5 5 5 5 5 5 5 5 5	H H A A A H H N A A A N N H N H N H H H H	W W L L L L L L L L L L L L L L L L L L	72-70 66-64 61-87 75-78 70-80 71-87 52-77 45-60 62-78 48-77 64-89 65-81 62-70 76-67 67-73 665-90 58-81 Score Pt 61-57 63-64 64-67 72-90 52-65	2 2 2 2 3 10 16 25 15 16 29 25 16 8 9 6 25 23 2
Date 12/4/76 1/20/79 2/5/84 2/3/90 1/12/91 2/3/91 1/4/96 1/22/97 1/30/00 2/24/02 2/25/10 3/7/10 3/28/10 2/7/11 3/6/11 2/20/14 #5 (3-7) Date 1/29/85 1/3/87 2/4/89 2/23/93 1/6/00 2/15/01 3/8/14	Tenn. Tech Tennessee Georgia Georgia Tennessee Georgia Tennessee Tennessee Alabama Tennessee Tennessee Tennessee Tennessee Tennessee Nebraska Tennessee Tennessee Nebraska Tennessee Oc. Carolina Opponent Georgia La. Tech Georgia Georgia Vanderbilt Auburn Georgia So. Carolina	NR NR NR NR NR NR NR NR NR 16 19 15 16 16 17 NR NR NR NR NR NR NR NR NR NR NR NR NR	4 4 4 4 4 4 4 4 4 4 4 4 4 4 4 4 4 4 4	H H A A H H H N A A A N N H H N H N H N	W W L L L L L L L L L L L L L L L L L L	72-70 66-64 61-87 70-80 71-87 52-77 45-60 62-78 48-77 64-89 65-81 62-70 76-67 67-73 65-90 58-81 Score Pt 64-67 72-90 52-65 71-69 71-69 68-58	2 2 2 2 3 3 10 16 25 15 16 29 25 16 8 9 6 25 23 2
Date 12/4/76 1/20/79 2/5/84 2/3/90 1/12/91 2/3/91 2/3/91 1/4/96 1/22/97 1/30/00 2/24/02 2/25/10 3/7/10 3/28/10 2/7/11 3/6/11 2/20/14 #5 (3-7) Date 1/29/85 1/3/87 3/5/87 2/4/89 2/23/93 1/6/00 2/15/01 3/8/14 3/29/14	Tenn. Tech Tennessee Georgia Georgia Tennessee Georgia Tennessee Tennessee Alabama Tennessee Ten	NR NR NR NR NR NR NR NR 16 19 19 15 16 16 17 NR NR NR NR NR 17 NR NR 17 NR NR 17 NR NR 18 19 19 19 19 19 19 19 19 19 19 19 19 19	4 4 4 4 4 4 4 4 4 4 4 4 4 4 4 4 4 4 4	H H A A H H N A A A N N H N H N N N H N N N N	W W L L L L W L L L L W L L L L W L L L L L W L L L L L W L L L W L L L W L L L W L L L L W L L L L W L L L W L L L W L L L W L W L L W L L W L W L L W L	72-70 66-64 61-87 75-78 70-80 71-87 52-77 45-60 62-78 48-77 64-89 65-81 62-70 76-67 67-73 65-90 58-81 Score Pt 61-57 63-64 64-67 72-90 52-65 71-69 58-91 58-91	2 2 2 2 2 3 3 10 16 25 15 16 29 25 16 8 9 6 25 23 2 3 2 2 3 3 18 13 2 3 3 10 18
Date 12/4/76 1/20/79 2/5/84 2/3/90 1/12/91 2/3/91 1/4/96 1/22/97 1/30/00 2/24/02 2/25/10 3/7/10 3/28/10 2/7/11 3/6/11 2/20/14 #5 (3-7) Date 1/29/85 1/3/87 2/4/89 2/23/93 1/6/00 2/15/01 3/8/14	Tenn. Tech Tennessee Georgia Georgia Tennessee Georgia Tennessee Tennessee Alabama Tennessee Tennessee Tennessee Tennessee Tennessee Nebraska Tennessee Tennessee Nebraska Tennessee Oc. Carolina Opponent Georgia La. Tech Georgia Georgia Vanderbilt Auburn Georgia So. Carolina	NR NR NR NR NR NR NR NR NR 16 19 15 16 16 17 NR NR NR NR NR NR NR NR NR NR NR NR NR	4 4 4 4 4 4 4 4 4 4 4 4 4 4 4 4 4 4 4	H H A A H H H N A A A N N H H N H N H N	W W L L L L L L L L L L L L L L L L L L	72-70 66-64 61-87 70-80 71-87 52-77 45-60 62-78 48-77 64-89 65-81 62-70 76-67 67-73 65-90 58-81 Score Pt 64-67 72-90 52-65 71-69 71-69 68-58	2 2 2 2 3 3 10 16 25 15 16 29 25 16 8 9 6 25 23 2
Date 12/4/76 1/20/79 2/5/84 2/3/90 1/12/91 2/3/91 2/3/91 1/4/96 1/22/97 1/30/00 2/24/02 2/25/10 3/7/10 3/28/10 2/7/11 3/6/11 2/20/14 #5 (3-7) Date 1/29/85 1/3/87 3/5/87 2/4/89 2/23/93 1/6/00 2/15/01 3/8/14 3/29/14	Tenn. Tech Tennessee Georgia Georgia Tennessee Georgia Tennessee Tennessee Alabama Tennessee Ten	NR NR NR NR NR NR NR NR 16 19 19 15 16 16 17 NR NR NR NR NR 17 NR NR 17 NR NR 17 NR 17 18 19 19 19 19 10 10 10 10 10 10 10 10 10 10 10 10 10	4 4 4 4 4 4 4 4 4 4 4 4 4 4 4 4 4 4 4	H H A A A H H N A A A N N H H H H H H N N N H N N N N	W W L L W L L W L L W L L W L L L W L L L W L L L L W L L L L W L L L L W L L L L W L L L L L W L L L L L W L L L W L L L L W L L L W L L L L W L L L W L L L W L L L L W L L L L W L L L L W L L L L W L L L L W L L L L W L L L L W L L L L W L L L L W L L L L W L L L L W L L L L W L L L W L L L L W L L L L W L L L L W L L L L W L L L L W L L L L W L L L W L L L L W L L L L W L L L L W L L L L W L L L W L L L W L L L W L L L W L L L W L L L W L L L W L L W L L L W L L W L L L W L L L W L L W L L W L L W L L W L L W L L W L L W L L W L L W L L W L W L L W L W L L W L W L L W L W L L W L W L L W L W L W L L W L	72-70 66-64 61-87 75-78 70-80 71-87 52-77 45-60 62-78 48-77 64-89 65-81 62-70 76-67 67-73 65-90 58-81 Score Pt 61-57 63-64 64-67 72-90 52-65 71-69 58-91 58-91	2 2 2 2 2 3 3 10 16 25 15 16 29 25 16 8 9 6 25 23 2 3 2 2 3 3 18 13 2 3 3 10 18
Date 12/4/76 1/20/79 2/5/84 2/3/90 1/12/91 2/3/91 2/3/91 1/4/96 1/22/97 1/30/00 2/24/02 2/25/10 3/7/10 3/28/10 2/7/11 3/6/11 2/20/14 #5 (3-7) Date 1/29/85 1/3/87 3/5/87 2/4/89 2/23/93 1/6/00 2/15/01 3/8/14 3/29/14 3/7/15	Tenn. Tech Tennessee Georgia Georgia Tennessee Georgia Tennessee Tennessee Alabama Tennessee	NR NR NR NR NR NR NR NR 16 19 19 15 16 16 16 17 NR NR NR NR NR 17 19 19 19 19 11 10 11 10 11 10 11 10 10 10 10 10 10	A 4 4 4 4 4 4 4 4 4 4 4 4 4 5 5 5 5 5 5	H H A A A H H N A A N N H H H N N N H Site	W W L L L L W L L L L W L L L L W L L L L L W L L L L L W L L L L L W L L L L L W L L L L L W L L L L L W L L L L W L L L W L L L W L L L W L L L W L L L W L L L W L L L W L L L W L L L W L L W L L W L L W L L W L L W L L W L L W L L W L L W L L W L L W L L W L W L L W L W L L W L W L L W L W L L W L W L L W L W L L W L W L W L L W	72-70 66-64 61-87 75-78 70-80 71-87 52-77 64-89 65-81 62-70 76-67 67-73 665-90 58-81 Score Pt 61-57 63-64 64-67 72-90 52-65 71-69 58-91 64-75	2 2 2 2 2 3 3 10 16 25 15 16 8 9 6 25 23 2 3 2 2 3 2 2 3 3 18 13 2 2 33 10 18 11 2 Diff.
Date 12/4/76 1/20/79 2/5/84 2/3/90 1/12/91 2/3/91 2/3/91 1/14/96 1/22/97 1/30/00 2/24/02 2/25/10 3/7/10 3/28/10 2/7/11 3/6/11 2/20/14 #5 (3-7) Date 1/29/85 1/3/87 3/5/87 2/4/89 2/23/93 1/6/00 2/15/01 3/8/14 3/29/14 3/7/15 #6 (3-17) Date 1/22/77	Tenn. Tech Tennessee Georgia Georgia Tennessee Georgia Tennessee Tennessee Alabama Tennessee Tennessee Tennessee Tennessee Tennessee Tennessee Tennessee Obponent Georgia La. Tech Georgia La. Tech Georgia Vanderbilt Auburn Georgia So. Carolina Baylor Tennessee	NR NR NR NR NR NR NR NR 16 19 19 15 16 16 16 17 NR NR NR NR 17 19 12 10 12 10 12	4 4 4 4 4 4 4 4 4 4 4 4 4 4 4 4 4 4 4	H H A A A H H N A A N N H H N N N N H Site A	W W L L L L L L L L L L L L L L L L L L	72-70 66-64 61-87 75-78 70-80 71-87 52-77 64-89 65-81 62-70 76-67 67-73 65-90 58-81 Score Pt 61-57 72-90 64-75 8-91 64-75 8-92	2 2 2 2 2 3 3 10 16 25 15 16 29 25 16 8 9 6 25 23 23 2 2 3 2 2 2 3 18 13 2 2 33 10 18 11 2 2 3 18 11 2
Date 12/4/76 1/20/79 2/5/84 2/3/90 1/12/91 2/3/91 2/8/92 1/14/96 1/22/97 1/30/00 2/24/02 2/25/10 3/7/10 3/28/10 2/7/11 3/6/11 2/20/14 #5 (3-7) Date 1/29/85 1/3/87 3/5/87 2/4/89 2/23/93 1/6/00 2/15/01 3/8/14 3/29/14 3/7/15 #6 (3-17) Date 1/22/77 2/17/79	Tenn. Tech Tennessee Georgia Georgia Tennessee Georgia Tennessee Fennessee Alabama Tennessee	NR NR NR NR NR NR NR 16 19 15 16 16 16 17 NR	4 4 4 4 4 4 4 4 4 4 4 4 4 4 4 4 4 6 5 5 5 5	H H A A A H H N A A A N N H N N H N Site H A N N N A A A A A A A A A A A A A A A	W W L L L L L L L L L L L L L L L L L L	72-70 66-64 61-87 75-78 70-80 71-87 52-77 64-89 62-78 48-77 64-89 65-81 65-81 65-70 67-73 65-90 58-81 Score Pt 61-57 63-64 64-67 72-90 58-91 68-58 72-90 64-75 Score Pt 69-92 51-89	2 2 2 2 2 3 3 10 16 25 15 16 29 25 16 8 9 6 25 23 23 2 2 2 2 3 2 2 2 3 2 2 2 3 2 2 2 3 2 2 2 3 2 2 2 3 2
Date 12/4/76 1/20/79 2/5/84 2/3/90 1/12/91 2/3/91 2/3/91 1/14/96 1/22/97 1/30/00 2/24/02 2/25/10 3/7/10 3/28/10 2/7/11 3/6/11 2/20/14 #5 (3-7) Date 1/29/85 1/3/87 3/5/87 2/4/89 2/23/93 1/6/00 2/15/01 3/8/14 3/29/14 3/7/15 #6 (3-17) Date 1/22/77	Tenn. Tech Tennessee Georgia Georgia Tennessee Georgia Tennessee Tennessee Alabama Tennessee Tennessee Tennessee Tennessee Tennessee Tennessee Tennessee Obponent Georgia La. Tech Georgia La. Tech Georgia Vanderbilt Auburn Georgia So. Carolina Baylor Tennessee	NR NR NR NR NR NR NR NR 16 19 19 15 16 16 16 17 NR NR NR NR 17 19 12 10 12 10 12	4 4 4 4 4 4 4 4 4 4 4 4 4 4 4 4 4 4 4	H H A A A H H N A A N N H H N N N N H Site A	W W L L L L L L L L L L L L L L L L L L	72-70 66-64 61-87 75-78 70-80 71-87 52-77 64-89 65-81 62-70 76-67 67-73 65-90 58-81 Score Pt 61-57 72-90 64-75 8-91 64-75 8-92	2 2 2 2 2 3 3 10 16 25 15 16 29 25 16 8 9 6 25 23 23 2 2 3 2 2 2 3 18 13 2 2 33 10 18 11 2 2 3 18 11 2
Date 12/4/76 1/20/79 2/5/84 2/3/90 1/12/91 2/3/91 1/4/96 1/22/97 1/30/00 2/24/02 2/25/10 3/7/10 3/28/10 2/7/11 3/6/11 2/20/14 #5 (3-7) Date 1/29/85 1/3/87 2/4/89 2/23/93 1/6/00 2/15/01 3/8/14 3/29/14 3/7/15 #6 (3-17) Date 1/22/77 2/17/79 2/2/80	Tenn. Tech Tennessee Georgia Georgia Tennessee Georgia Tennessee Tennessee Alabama Tennessee	NR NR NR NR NR NR NR 16 16 16 16 UK 17 NR	4 4 4 4 4 4 4 4 4 4 4 4 4 4 4 4 6 5 5 5 5	H H A A A H H H N A A A N N H N N H N C Site A H H A A A A A A A A A A A A A A A A	W W L L W L L L W L L L L W L L L L L L	72-70 66-64 61-87 75-78 70-80 71-87 52-77 45-60 62-78 48-77 64-89 65-81 62-70 76-67 67-73 65-90 58-81 Score Pt 64-67 72-90 52-65 71-69 58-91 68-58 72-90 64-75 Score Pt 68-92 51-89 83-91 (OT)	2 2 2 2 2 3 3 10 16 25 15 16 29 25 16 8 9 6 25 3 3 18 13 12 33 10 18 11 1
Date 12/4/76 1/20/79 2/5/84 2/3/90 1/12/91 2/3/92 1/14/96 1/22/97 1/30/00 2/24/02 2/25/10 3/7/10 3/28/10 2/7/11 3/6/11 2/20/14 #5 (3-7) Date 1/29/85 1/3/87 2/4/89 2/23/93 1/6/00 2/15/01 3/8/14 3/29/14 3/7/15 #6 (3-17) Date 1/22/77 2/17/79 2/2/80 2/5/83 2/9/83 2/12/84	Tenn. Tech Tennessee Georgia Georgia Tennessee Georgia Tennessee Fennessee Alabama Tennessee	NR NR NR NR NR NR NR 19 19 15 16 16 16 UK 17 NR NR NR NR 12 10 12 UK 17 7 4 NR	4 4 4 4 4 4 4 4 4 4 4 4 4 4 4 4 4 4 4	H H A A A H H N A A A N N H N N N H H A N N N H H A N N N N	W W L L L L L L L L L L L L L L L L L L	72-70 66-64 61-87 75-78 70-80 71-87 52-77 64-89 62-78 48-77 64-89 65-81 65-70 67-73 65-90 58-81 Score Pt 61-57 63-64 64-67 72-90 63-64 64-67 72-90 68-58 64-75 Score Pt 69-92 51-89 83-91 (OT) 80-66 88-95 65-67	2 2 2 2 2 3 3 10 16 25 15 16 29 25 16 8 9 6 25 23 23 2 2 3 2 2 3 2 2 3 2 2 3 3 2 2 3 3 2 2 3 3 3 10 18 11 2 2 3 3 3 8 8 11 1 2 2 3 3 8 8 14 10 2 2
Date 12/4/76 1/20/79 2/5/84 2/3/90 1/12/91 2/3/91 2/3/91 1/14/96 1/22/97 1/30/00 2/24/02 2/25/10 3/7/10 3/28/10 2/7/11 3/6/11 2/20/14 #5 (3-7) Date 1/29/85 1/3/87 3/5/87 2/4/89 2/23/93 1/6/00 2/15/01 3/8/14 3/29/14 3/7/15 #6 (3-17) Date 1/22/77 2/17/79 2/2/80 2/5/83 2/9/83	Tenn. Tech Tennessee Georgia Georgia Tennessee Georgia Tennessee Tennessee Alabama Tennessee Tennessee Tennessee Tennessee Tennessee Tennessee Tennessee Obponent Georgia La. Tech Georgia La. Tech Georgia Vanderbilt Auburn Georgia So. Carolina Baylor Tennessee Opponent Tenn. Tech Tennessee Tennessee Opponent Tenn. Tech Tennessee	NR NR NR NR NR NR 16 19 15 16 16 16 UK 17 NR NR NR NR NR NR 12 10 12 UK 19 NR 17 7 4	4 4 4 4 4 4 4 4 4 4 4 4 4 4 4 4 4 4 4	H H A A A H H N A A N N H H N N N H H H H	W W L L L L W L L L L L W L L L L W L L L L W L L L L W L L L L W L L L L L W L L L L L W L	72-70 66-64 61-87 75-78 70-80 71-87 52-77 64-89 65-81 62-70 76-67 67-73 65-90 58-81 Score Pt 61-57 63-64 64-67 72-90 52-65 71-69 58-91 64-75 Score Pt 69-92 51-89 83-91 (OT) 83-91 (OT)	2 2 2 2 2 3 3 10 16 25 15 16 29 25 16 8 9 6 25 23 23 2 2 3 2 2 2 3 3 18 13 2 33 10 18 11 2 2 3 38 8 11 10 2 2 3 38 8 8 14 10

1/12/94	Vanderbilt	NR	6	Α	L	56-83	27
2/8/97	Georgia	NR	6	Н	L	62-80	18
1/7/98	Vanderbilt	NR	6	Α	i	54-64	10
					-		
12/1/00	Purdue	NR	6	Н	L	67-87	20
2/21/02	Vanderbilt	NR	6	Н	L	57-73	16
2/21/08	LSU	NR	6	Α	L	48-52	4
12/8/11	Duke	10	6	Н	W	72-65	7
1/12/12	Tennessee	8	6	Н	W	61-60	1
3/9/14	Tennessee	12	6	N	L	70-71	1
1/29/15	Tennessee	10	6	Н	L	72-73	1
2/15/15	Tennessee	10	6	Α	Ĺ	58-72	14
2/13/13	Territessee	10	U	А	-	30-72	14
#= (2 =)							
#7 (3-5)	_		_			_	
Date	Opponent	UK	Орр.	Site	W/L	Score	Pt. Diff.
1/15/80	Rutgers	NR	7	Н	W	97-78	19
1/20/82	ODU	8	7	Α	L	68-91	23
1/30/91	Auburn	NR	7	Н	L	65-72	7
1/23/05	Tennessee	NR	7	Α	L	49-67	18
1/6/07	Ohio State	NR	7	Α	L	51-53	2
3/8/08	LSU	NR	7	N	L	49-66	17
12/2/12	Louisville	9	7	Α	W	48-47	1
12/7/14	Louisville	13	7	A	W	77-68	9
12///14	Louisville	13	,	^	**	77-00	,
#0 (C 2)							
#8 (6-3) Date	Opponent	UK	0	Site	W/L	Score	Pt. Diff.
2/27/83	Tennessee	6	8	A	W	81-69	12
12/11/91	Western Ky.	NR	8	Α	W	67-66	1
1/8/97	Vanderbilt	NR	8	Н	L	54-65	11
2/7/99	Georgia	NR	8	Н	W	80-76	4
1/10/02	Vanderbilt	NR	8	Α	L	54-71	17
1/18/07	LSU	NR	8	Α	L	58-76	18
3/3/13	Tennessee	10	8	Н	W	78-65	13
2/16/14	Tennessee	18	8	A	W	75-71	4
11/17/14	Baylor	11	8	Ĥ	W	74-64	10
11/1//14	Dayloi	11	0	- 11	**	74-04	10
#9 (1-9)							
Date	Opponent	UK	Орр.	Site	W/L	Score	Pt. Diff.
12/4/81	N.C. State	12	9	A	L	67-77	10
3/3/84	LSU	NR	9	N	L	81-91	10
1/17/87	LSU	NR	9	Α	L	73-83	10
11/23/91	Iowa	NR	9	Н	L	74-68	6
1/16/93	Auburn	NR	9	Н	L	49-52	3
1/26/95	Vanderbilt	NR	9	Н	L	53-82	29
1/12/97	Tennessee	NR	9	Α	L	61-84	23
1/12/97		NR NR	9 9	A H	L L	61-84 73-74	23 1
1/12/97 2/10/02	So. Carolina	NR	9	Н	L	73-74	1
1/12/97 2/10/02 1/27/08	So. Carolina LSU	NR NR	9	H H	L L	73-74 46-72	1 26
1/12/97 2/10/02	So. Carolina	NR	9	Н	L	73-74	1 26
1/12/97 2/10/02 1/27/08 12/6/13	So. Carolina LSU	NR NR	9	H H	L L	73-74 46-72	1 26
1/12/97 2/10/02 1/27/08	So. Carolina LSU Baylor	NR NR	9 9	H H	L L W	73-74 46-72 133-130	1 26
1/12/97 2/10/02 1/27/08 12/6/13 #10 (4-6) Date	So. Carolina LSU Baylor	NR NR 5	9 9 9 Opp.	H H N	L L W	73-74 46-72 133-130 Score	1 26 0 (40T) 3
1/12/97 2/10/02 1/27/08 12/6/13 #10 (4-6) Date 1/31/82	So. Carolina LSU Baylor Opponent Memphis St.	NR NR 5	9 9 9 Opp.	H H N Site	L U W	73-74 46-72 133-130 Score 69-70	1 26 0 (40T) 3
1/12/97 2/10/02 1/27/08 12/6/13 #10 (4-6) Date 1/31/82 1/30/83	So. Carolina LSU Baylor Opponent Memphis St. Georgia	NR NR 5 UK 11 7	9 9 9 Opp. 10	H H N Site	L W W/L L W	73-74 46-72 133-130 Score 69-70 66-59	1 26 0 (40T) 3 Pt. Diff. 1 7
1/12/97 2/10/02 1/27/08 12/6/13 #10 (4-6) Date 1/31/82 1/30/83 3/1/86	So. Carolina LSU Baylor Opponent Memphis St. Georgia LSU	NR NR 5 UK 11 7 NR	9 9 9 Opp. 10 10	H H N Site H H	L W W/L L W	73-74 46-72 133-130 Score 69-70 66-59 66-77	1 26 0 (4OT) 3 Pt. Diff. 1 7 11
1/12/97 2/10/02 1/27/08 12/6/13 #10 (4-6) Date 1/31/82 1/30/83 3/1/86 2/12/92	So. Carolina LSU Baylor Opponent Memphis St. Georgia LSU Vanderbilt	NR NR 5 UK 11 7 NR NR	9 9 9 9 Opp. 10 10 10	H H N Site H H N A	L W W/L L W L	73-74 46-72 133-130 Score 69-70 66-59 66-77 67-93	1 26 0 (40T) 3 Pt. Diff. 1 7 11 26
1/12/97 2/10/02 1/27/08 12/6/13 #10 (4-6) Date 1/31/82 1/30/83 3/1/86 2/12/92 2/13/97	So. Carolina LSU Baylor Opponent Memphis St. Georgia LSU Vanderbilt Florida	NR NR 5 UK 11 7 NR NR NR	9 9 9 9 Opp. 10 10 10	H H N Site H H N A	L W W/L L W L L	73-74 46-72 133-130 Score 69-70 66-59 66-77 67-93 53-77	1 26 0 (40T) 3 Pt. Diff. 1 7 11 26 24
1/12/97 2/10/02 1/27/08 12/6/13 #10 (4-6) Date 1/31/82 1/30/83 3/1/86 2/12/92	So. Carolina LSU Baylor Opponent Memphis St. Georgia LSU Vanderbilt	NR NR 5 UK 11 7 NR NR	9 9 9 9 Opp. 10 10 10	H H N Site H H N A	L W W/L L W L	73-74 46-72 133-130 Score 69-70 66-59 66-77 67-93	1 26 26 (4OT) 3 Pt. Diff. 1 7 11 26
1/12/97 2/10/02 1/27/08 12/6/13 #10 (4-6) Date 1/31/82 1/30/83 3/1/86 2/12/92 2/13/97	So. Carolina LSU Baylor Opponent Memphis St. Georgia LSU Vanderbilt Florida	NR NR 5 UK 11 7 NR NR NR	9 9 9 9 Opp. 10 10 10	H H N Site H H N A	L W W/L L W L L	73-74 46-72 133-130 Score 69-70 66-59 66-77 67-93 53-77	1 26 0 (40T) 3 Pt. Diff. 1 7 11 26 24
1/12/97 2/10/02 1/27/08 12/6/13 #10 (4-6) Date 1/31/82 1/30/83 3/1/86 2/12/92 2/13/97 3/2/07	So. Carolina LSU Baylor Opponent Memphis St. Georgia LSU Vanderbilt Florida Georgia	NR NR 5 UK 11 7 NR NR NR NR	9 9 9 9 10 10 10 10 10	H H N Site H H N A H	L W W/L L W L L	73-74 46-72 133-130 Score 69-70 66-59 66-77 67-93 53-77 40-72	1 26 24 32
1/12/97 2/10/02 1/27/08 12/6/13 #10 (4-6) Date 1/31/82 1/30/83 3/1/86 2/12/92 2/13/97 3/2/07 12/4/11	So. Carolina LSU Baylor Opponent Memphis St. Georgia LSU Vanderbilt Florida Georgia Louisville	NR NR 5 UK 11 7 NR NR NR NR NR	9 9 9 10 10 10 10 10 10	H H N Site H H N A H N	L W W/L L U L U	73-74 46-72 133-130 Score 69-70 66-59 66-77 67-93 53-77 40-72 74-54	1 26 0 (4OT) 3 Pt. Diff. 1 7 11 26 24 32 10
1/12/97 2/10/02 1/27/08 12/6/13 #10 (4-6) Date 1/31/82 1/30/83 3/1/86 2/12/92 2/13/97 3/2/07 12/4/11 3/19/12	So. Carolina LSU Baylor Opponent Memphis St. Georgia LSU Vanderbilt Florida Georgia Louisville Green Bay	NR NR 5 UK 11 7 NR NR NR NR 12 12	9 9 9 10 10 10 10 10 10 10	H H N Site H H N A H N H N	L W/L L W L L L W	73-74 46-72 133-130 Score 69-70 66-59 66-77 67-93 53-77 40-72 74-54 65-62	1 26 0 (40T) 3
1/12/97 2/10/02 1/27/08 12/6/13 #10 (4-6) Date 1/31/82 1/30/83 3/1/86 2/12/92 2/13/97 3/2/07 12/4/11 3/19/12 2/18/13	So. Carolina LSU Baylor Opponent Memphis St. Georgia LSU Vanderbilt Florida Georgia Louisville Green Bay Texas A&M	NR NR 5 11 7 NR NR NR NR 12 12	9 9 9 10 10 10 10 10 10 10 10	H H N Site H H N A H N H N	L W/L L W L L U	73-74 46-72 133-130 Score 69-70 66-59 66-77 67-93 53-77 40-72 74-54 65-62 70-66	1 26 (40T) 3 Pt. Diff. 1 7 11 26 24 32 10 3 4
1/12/97 2/10/02 1/27/08 12/6/13 #10 (4-6) Date 1/31/82 1/30/83 3/1/86 2/12/92 2/13/97 3/2/07 12/4/11 3/19/12 2/18/13 1/9/14 #11 (6-9)	So. Carolina LSU Baylor Opponent Memphis St. Georgia LSU Vanderbilt Florida Georgia Louisville Green Bay Texas A&M So. Carolina	NR NR 5 11 7 NR NR NR 12 12 9	9 9 9 10 10 10 10 10 10 10 10	H H N Site H H N A H N A A	L L W/L L L L W W	73-74 46-72 133-136 5core 69-70 66-59 66-77 67-93 53-77 40-72 74-54 65-62 70-66 59-68	1 26 (40T) 3 3 Pt. Diff. 1 7 11 26 24 32 10 3 4 9
1/12/97 2/10/02 1/27/08 12/6/13 #10 (4-6) Date 1/31/82 1/30/83 3/1/86 2/12/92 2/13/97 3/2/07 12/4/11 3/19/12 2/18/13 1/9/14	So. Carolina LSU Baylor Opponent Memphis St. Georgia LSU Vanderbilt Florida Georgia Louisville Green Bay Texas A&M	NR NR 5 11 7 NR NR NR NR 12 12 9	9 9 9 10 10 10 10 10 10 10 10	H H N Site H H N A H N H N	L W/L L W L L U	73-74 46-72 133-130 Score 69-70 66-59 66-77 67-93 53-77 40-72 74-54 65-62 70-66	1 26 (40T) 3 Pt. Diff. 1 7 11 26 24 32 10 3 4
1/12/97 2/10/02 1/27/08 12/6/13 #10 (4-6) Date 1/31/82 1/30/83 3/1/86 2/12/92 2/13/97 3/2/07 12/4/11 3/19/12 2/18/13 1/9/14 #11 (6-9)	So. Carolina LSU Baylor Opponent Memphis St. Georgia LSU Vanderbilt Florida Georgia Louisville Green Bay Texas A&M So. Carolina	NR NR 5 11 7 NR NR NR 12 12 9	9 9 9 9 10 10 10 10 10 10 10 10	H H N Site H H N A H N A A	L L W/L L L L W W	73-74 46-72 133-136 5core 69-70 66-59 66-77 67-93 53-77 40-72 74-54 65-62 70-66 59-68	1 26 (40T) 3 3 Pt. Diff. 1 7 11 26 24 32 10 3 4 9
1/12/97 2/10/02 1/27/08 12/6/13 #10 (4-6) Pate 1/31/82 1/30/83 3/1/86 2/12/92 2/13/97 3/2/07 12/4/11 3/19/12 2/18/13 1/9/14 #11 (6-9) Date	So. Carolina LSU Baylor Opponent Memphis St. Georgia LSU Vanderbilt Florida Georgia Louisville Green Bay Texas A&M So. Carolina Opponent	NR NR 5 11 7 NR NR NR 12 12 9 9	9 9 9 9 10 10 10 10 10 10 10 10 10 10 10 10 10	H H N Site H H N A H N H N A A	L L W/L L L L W W W L	73-74 46-72 133-130 Score 69-70 66-59 66-77 67-93 53-77 40-72 74-54 65-62 70-66 59-68	1 26 (40T) 3 Pt. Diff. 1 7 11 26 24 32 10 3 4 9
1/12/97 2/10/02 1/27/08 12/6/13 #10 (4-6) Date 1/31/82 1/30/83 3/1/86 2/12/92 2/13/97 3/2/07 12/4/11 3/19/12 2/18/13 1/9/14 #11 (6-9) Date 12/5/77 1/3/80	So. Carolina LSU Baylor Opponent Memphis St. Georgia LSU Vanderbilt Florida Georgia Louisville Green Bay Texas A&M So. Carolina Opponent Tenn. Tech So. Carolina	NR NR 5 11 7 NR NR NR 12 12 9 9	9 9 9 10 10 10 10 10 10 10 10 10 10 10 10 10	H H N Site H H N A A H N N A A A A	L W W/L L W L L L W W W L	73-74 46-72 133-130 Score 69-70 66-59 66-77 67-93 53-77 40-72 74-54 65-62 70-66 59-68	1 26 (40T) 3 Pt. Diff. 1 7 11 26 24 32 10 3 4 9 Pt. Diff. 20
1/12/97 2/10/02 1/27/08 12/6/13 #10 (4-6) Date 1/31/82 1/30/83 3/1/86 2/12/92 2/13/97 12/4/11 3/19/12 2/18/13 1/9/14 #11 (6-9) Date 12/5/77 1/3/80 2/6/81	So. Carolina LSU Baylor Opponent Memphis St. Georgia LSU Vanderbilt Florida Georgia Louisville Green Bay Texas A&M So. Carolina Opponent Tenn. Tech So. Carolina Tennessee	NR NR 5 11 7 NR NR NR 12 12 9 9	9 9 9 9 10 10 10 10 10 10 10 10 10 10 10 10 10	H H N N Site H H N N A A A A Site A A A A	L L W	73-74 46-72 133-130 Score 69-70 66-59 66-79 53-77 40-72 74-54 65-62 70-66 59-68 Score 69-89 61-84 65-81	1 26 24 32 10 27 Diff. 26 24 32 20 23 16
1/12/97 2/10/02 1/27/08 12/6/13 #10 (4-6) Pate 1/31/82 1/30/83 3/1/86 2/12/92 2/13/97 3/2/07 12/4/11 3/19/12 2/18/13 1/9/14 #11 (6-9) Pate 12/5/77 1/3/80 2/6/81 1/3/82	So. Carolina LSU Baylor Opponent Memphis St. Georgia LSU Vanderbilt Florida Georgia Louisville Green Bay Texas A&M So. Carolina Opponent Tenn. Tech So. Carolina Tennessee Georgia	NR NR 5 11 7 NR NR NR 12 12 9 9 18 10 14	9 9 9 9 10 10 10 10 10 10 10 10 10 10 10 10 11 11	HHHNN Site HHNN AAHNN AAA AAHH	L L W L L L L L L L	73-74 46-72 133-13(1 26 (40T) 3 3 P. Pt. Diff. 1 7 11 26 24 32 10 3 4 9 Pt. Diff. 20 23 16 3
1/12/97 2/10/02 1/27/08 12/6/13 #10 (4-6) Date 1/31/82 1/30/83 3/1/86 2/12/92 2/13/97 3/2/07 12/4/11 3/19/14 #11 (6-9) Date 12/5/77 1/3/80 2/6/81 1/3/82 2/28/82	So. Carolina LSU Baylor Opponent Memphis St. Georgia LSU Vanderbilt Florida Georgia Louisville Green Bay Texas A&M So. Carolina Opponent Tenn. Tech So. Carolina Tennessee Georgia Tennessee	NR NR 5 11 7 NR NR NR 12 12 9 9 UK 19 18 10 14 13	9 9 9 9 10 10 10 10 10 10 10 10 10 10 10 11 11	H H N N Site H N A A A A A A H H H	L W W L L W W L L L	73-74 46-72 133-13() Score 69-70 66-59 66-59 66-59 40-72 70-66 59-68 Score 69-89 61-84 62-81 62-81 62-81 62-81 80-74	1 26 (40T) 3 3 Pr. Diff. 1 7 11 26 24 32 10 3 4 9 Pr. Diff. 20 23 16 3 6
1/12/97 2/10/02 1/27/08 12/6/13 #10 (4-6) Pate 1/31/82 1/30/83 3/1/86 2/12/92 2/13/97 3/2/07 12/4/11 3/19/12 2/18/13 1/9/14 #11 (6-9) Pate 12/5/77 1/3/80 2/6/81 1/3/82 2/2/8/82	So. Carolina LSU Baylor Opponent Memphis St. Georgia LSU Vanderbilt Florida Georgia Louisville Green Bay Texas A&M So. Carolina Opponent Tenn. Tech So. Carolina Tennessee Georgia Tennessee Tennessee	NR NR 5 11 7 NR NR NR NR 12 12 9 9 UK 19 18 10 14 13 NR	9 9 9 9 10 10 10 10 10 10 10 10 10 10 11 11 11	H H N N Site H N N A A H N A A A A A H H H H	L W W L L W W L L L	73-74 46-72 133-13(Score 69-70 66-59 66-77 67-93 53-77 74-54 65-62 70-66 59-68 Score 69-89 61-84 62-59 62-81 62-81 63-75	1 26 24 11 26 24 32 10 3 4 9 Pt. Diff. 20 23 16 3 6 12
1/12/97 2/10/02 1/27/08 12/6/13 #10 (4-6) Date 1/31/82 1/30/83 3/1/86 2/12/92 2/13/97 12/4/11 3/19/12 2/18/13 1/9/14 #11 (6-9) Date 12/5/77 1/3/80 2/6/81 1/3/82 2/28/82 1/25/84 1/24/86	So. Carolina LSU Baylor Opponent Memphis St. Georgia LSU Vanderbilt Florida Georgia Louisville Green Bay Texas A&M So. Carolina Opponent Tenn. Tech So. Carolina Tennessee Georgia Tennessee Tennessee Tennessee	NR NR 5 11 7 NR NR NR NR 12 12 9 9 18 10 14 13 NR NR NR NR NR	9 9 9 9 10 10 10 10 10 10 10 10 11 11 11 11 11	H H N N Site H H N N A A A A A A H H H H H	W/L L W W L L W W L L L W W W L L L W W W U W W W W	73-74 46-72 133-13(Score 69-70 66-59 66-77 67-93 53-77 74-54 65-62 70-66 59-68 Score 61-84 65-81 62-59 68-79 80-74 96-82	1 26 24 32 10 23 16 3 6 6 12 14
1/12/97 2/10/02 1/27/08 12/6/13 #10 (4-6) Pate 1/31/82 1/30/83 3/1/86 2/12/92 2/13/97 3/2/07 12/4/11 3/19/12 2/18/13 1/9/14 #11 (6-9) Pate 12/5/77 1/3/80 2/6/81 1/3/82 2/28/82 1/25/84 1/24/86 2/2/86	So. Carolina LSU Baylor Opponent Memphis St. Georgia LSU Vanderbilt Florida Georgia Louisville Green Bay Texas A&M So. Carolina Opponent Tenn. Tech So. Carolina Tennessee Georgia Tennessee Tennessee Auburn	NR NR 5 5 UK 11 7 NR NR NR NR 12 12 9 9 18 10 14 13 NR NR NR NR NR NR NR NR NR	9 9 9 10 10 10 10 10 10 10 10 10 10 10 11 11	H H N N Site H H N N A A A A A H H H H A A	W/L U W U U U U U U U U U U U	73-74 46-72 133-13(Score 69-70 67-93 53-77 40-72 70-66 59-68 Score 69-89 61-84 62-59 80-74 63-75 80-74 63-75 90-82 91-90 ()	1 26 26 (40T) 3 3 Pt. Diff. 1 7 11 26 24 32 10 3 4 9 Pt. Diff. 20 23 16 3 6 12 14 2 0T) 1
1/12/97 2/10/02 1/27/08 12/6/13 #10 (4-6) Date 1/31/82 1/30/83 3/1/86 2/12/92 2/13/97 3/2/07 12/4/11 3/19/14 #11 (6-9) Date 12/5/77 1/3/80 2/6/81 1/3/82 2/28/82 1/25/84 1/24/86 2/2/86 1/21/87	So. Carolina LSU Baylor Opponent Memphis St. Georgia LSU Vanderbilt Florida Georgia Louisville Green Bay Texas A&M So. Carolina Opponent Tenn. Tech So. Carolina Tennessee Georgia Tennessee Tennessee Auburn Vanderbilt	NR NR 5 11 7 NR NR NR NR 12 12 9 9 18 10 14 13 NR NR NR NR NR	9 9 9 9 10 10 10 10 10 10 10 10 11 11 11 11 11	H H N N Site H H N N A A A A A H H H H H A A H	L W W L L W W L L L	73-74 46-72 133-13(Score 69-70 66-59 66-59 40-72 74-54 65-62 70-66 59-68 Score 69-89 61-84 62-59 80-74 63-75 96-82 91-90 74-71	1 26 (40T) 3 3 P. P. Diff. 1 7 11 26 24 32 10 3 4 9 P. Diff. 20 23 16 13 6 12 14 2 0T) 1 1 3
1/12/97 2/10/02 1/27/08 12/6/13 #10 (4-6) Pate 1/31/82 1/30/83 3/1/86 2/12/92 2/13/97 3/2/07 12/4/11 3/19/12 2/18/13 1/9/14 #11 (6-9) Pate 12/5/77 1/3/80 2/6/81 1/3/82 2/28/82 1/25/84 1/24/86 2/2/86	So. Carolina LSU Baylor Opponent Memphis St. Georgia LSU Vanderbilt Florida Georgia Louisville Green Bay Texas A&M So. Carolina Opponent Tenn. Tech So. Carolina Tennessee Georgia Tennessee Tennessee Auburn	NR NR 5 5 UK 11 7 NR NR NR NR 12 12 9 9 18 10 14 13 NR NR NR NR NR NR NR NR NR	9 9 9 10 10 10 10 10 10 10 10 10 10 10 11 11	H H N N Site H H N N A A A A A H H H H A A	W/L U W U U U U U U U U U U U	73-74 46-72 133-13(Score 69-70 67-93 53-77 40-72 70-66 59-68 Score 69-89 61-84 62-59 80-74 63-75 80-74 63-75 90-82 91-90 ()	1 26 26 (40T) 3 3 Pt. Diff. 1 7 11 26 24 32 10 3 4 9 Pt. Diff. 20 23 16 3 6 12 14 2 0T) 1
1/12/97 2/10/02 1/27/08 12/6/13 #10 (4-6) Date 1/31/82 1/30/83 3/1/86 2/12/92 2/13/97 3/2/07 12/4/11 3/19/14 #11 (6-9) Date 12/5/77 1/3/80 2/6/81 1/3/82 2/28/82 1/25/84 1/24/86 2/2/86 1/21/87	So. Carolina LSU Baylor Opponent Memphis St. Georgia LSU Vanderbilt Florida Georgia Louisville Green Bay Texas A&M So. Carolina Opponent Tenn. Tech So. Carolina Tennessee Georgia Tennessee Tennessee Auburn Vanderbilt	NR NR 5 11 7 NR NR NR 12 12 9 9 18 10 14 13 NR	9 9 9 9 10 10 10 10 10 10 10 10 11 11 11 11 11	H H N N Site H H N N A A A A A H H H H H A A H	L W W L L W W L L L	73-74 46-72 133-13(Score 69-70 66-59 66-59 40-72 74-54 65-62 70-66 59-68 Score 69-89 61-84 62-59 80-74 63-75 96-82 91-90 74-71	1 26 (40T) 3 3 P. P. Diff. 1 7 11 26 24 32 10 3 4 9 P. Diff. 20 23 16 13 6 12 14 2 0T) 1 1 3
1/12/97 2/10/02 1/27/08 12/6/13 #10 (4-6) Date 1/31/82 1/30/83 3/1/86 2/12/92 2/13/97 3/2/07 12/4/11 3/19/12 2/18/13 1/9/14 #11 (6-9) Date 12/5/77 1/3/80 2/6/81 1/3/82 2/2/8/82 1/25/84 1/24/86 2/2/86 1/21/87 12/11/87	So. Carolina LSU Baylor Opponent Memphis St. Georgia LSU Vanderbilt Florida Georgia Louisville Green Bay Texas A&M So. Carolina Opponent Tenn. Tech So. Carolina Tennessee Georgia Tennessee Tennessee Tennessee Tennessee	NR NR 5 11 7 NR NR NR 12 12 9 9 18 10 14 13 NR	9 9 9 9 10 10 10 10 10 10 10 10 10 11 11 11 11	H H N N Site H H N A A A A A A H H H A A H A A	L W W L L W W L L W W	73-74 46-72 133-13(3) Score 69-70 66-59 66-77 67-93 53-77 74-54 65-62 70-66 59-68 Score 69-89 61-84 62-59 61-84 62-59 91-90 () 74-54 63-75 96-82 91-90 ()	1 26 24 2 OT) 3 3 4 9 2 T 16 3 6 12 14 2 OT) 1 3 3 24
1/12/97 2/10/02 1/27/08 12/6/13 #10 (4-6) Date 1/31/82 1/30/83 3/1/86 2/12/92 2/13/97 3/2/07 12/4/11 3/19/12 2/18/13 1/9/14 #11 (6-9) Date 12/5/77 1/3/80 2/6/81 1/3/82 2/28/82 1/25/84 1/24/86 2/2/86 1/21/87 12/11/87 2/24/90 1/22/95	So. Carolina LSU Baylor Opponent Memphis St. Georgia LSU Vanderbilt Florida Georgia Louisville Green Bay Texas A&M So. Carolina Opponent Tenn. Tech So. Carolina Tennessee Georgia Tennessee Tennessee Auburn Vanderbilt Western Ky. Auburn Georgia	NR NR 5 11 7 NR NR NR 12 12 9 9 18 10 14 13 NR NR NR NR NR NR NR NR NR NR NR NR NR	9 9 9 9 9 10 10 10 10 10 10 10 10 10 11 11 11 11	H H N N Site H H N N A A A A A A H H H A A A	L W W L L W W L L W W	73-74 46-72 133-13(1 26 (40T) 3 3 Pt. Diff. 1 7 11 26 24 32 10 3 4 9 Pt. Diff. 20 23 16 3 6 12 14 2 OT) 1 3 24 8 11
1/12/97 2/10/02 1/27/08 12/6/13 #10 (4-6) Date 1/31/82 1/30/83 3/1/86 2/12/92 2/13/97 3/2/07 12/4/11 3/19/14 #11 (6-9) Date 12/5/77 1/3/80 2/6/81 1/3/82 2/28/82 1/24/86 1/21/87 12/11/87 2/24/90 1/22/95 2/15/07	So. Carolina LSU Baylor Opponent Memphis St. Georgia LSU Vanderbilt Florida Georgia Louisville Green Bay Texas A&M So. Carolina Opponent Tenn. Tech So. Carolina Tennessee Georgia Tennessee Tennessee Auburn Vanderbilt Western Ky. Auburn Georgia Georgia Georgia	NR NR 5 UK 11 7 NR NR NR NR 12 12 9 9 18 10 14 13 NR	9 9 9 9 10 10 10 10 10 10 10 10 11 11 11 11 11	H H N N Site H H N A A A A H H A A H A A H H	W/L L W W L L W W L L W W L L	73-74 46-72 133-13(0 Score 69-70 66-59 66-59 66-77 67-93 53-77 40-72 70-66 59-68 Score 69-89 61-84 62-59 80-74 63-75 63-75 91-90 (7 74-71 56-80 65-76 65-76 87-82 (6)	1 26 (40T) 3 3 P. Diff. 1 7 11 26 24 32 10 3 4 9 P. Diff. 20 23 16 3 6 12 12 14 2 OT) 1 3 24 8 11 10 T) 10
1/12/97 2/10/02 1/27/08 12/6/13 #10 (4-6) Date 1/31/82 1/30/83 3/1/86 2/12/92 2/13/97 3/2/07 12/4/11 3/19/12 2/18/13 1/9/14 #11 (6-9) Date 12/5/77 1/3/80 2/6/81 1/3/82 2/2/8/82 1/25/84 1/24/86 2/2/86 1/21/87 12/11/87 2/24/90 1/22/95 2/15/07 2/13/12	So. Carolina LSU Baylor Opponent Memphis St. Georgia LSU Vanderbilt Florida Georgia Louisville Green Bay Texas A&M So. Carolina Opponent Tenn. Tech So. Carolina Tennessee Georgia Tennessee Tennessee Auburn Vanderbilt Western Ky. Auburn Georgia	NR NR 5 11 7 NR NR NR 12 12 9 9 18 10 14 13 NR	9 9 9 9 10 10 10 10 10 10 10 10 10 11 11 11 11	H H N N Site H H N A A A A H H H A A H H H H A A H H H H	W/L U W U U U U U U U W W U U	73-74 46-72 133-13(1 26 (40T) 3 3 Pt. Diff. 1 7 11 26 24 32 10 3 4 9 Pt. Diff. 20 23 16 3 6 12 14 2 OT) 1 3 24 8 11
1/12/97 2/10/02 1/27/08 12/6/13 #10 (4-6) Date 1/31/82 1/30/83 3/1/86 2/12/92 2/13/97 3/2/07 12/4/11 3/19/14 #11 (6-9) Date 12/5/77 1/3/80 2/6/81 1/3/82 2/28/82 1/24/86 1/21/87 12/11/87 2/24/90 1/22/95 2/15/07	So. Carolina LSU Baylor Opponent Memphis St. Georgia LSU Vanderbilt Florida Georgia Louisville Green Bay Texas A&M So. Carolina Opponent Tenn. Tech So. Carolina Tennessee Georgia Tennessee Tennessee Tennessee Tennessee Auburn Vanderbilt Western Ky. Auburn Georgia Georgia Tennessee	NR NR 5 11 7 NR NR NR 12 12 9 9 UK 13 NR	9 9 9 9 9 10 10 10 10 10 10 10 10 10 11 11 11 11	H H N N Site H H N A A A A A H H A A A H H A A A H H A A A H H A A A H H A A A H H A A A H H A A A B A A A A	L W W L L W W L L W W	73-74 46-72 133-13(3) Score 69-70 66-59 66-77 67-93 53-77 74-54 65-62 70-66 59-68 Score 69-89 61-84 62-59 91-90 (1 73-74-74 63-75 96-82 91-90 (6 60-68 57-68 60-68 57-68 60-68 57-68 67-68 67-89 67-82	Pt. Diff. 1 7 7 11 26 24 32 10 3 4 9 9 Pt. Diff. 20 23 16 3 6 12 14 2 0T) 1 3 24 8 11 0T) 1 3 7
1/12/97 2/10/02 1/27/08 12/6/13 #10 (4-6) Date 1/31/82 1/30/83 3/1/86 2/12/92 2/13/97 12/4/11 3/19/12 2/18/13 1/9/14 #11 (6-9) Date 12/5/77 1/3/80 2/6/81 1/3/82 2/28/82 1/24/86 2/2/86 1/21/87 12/11/87 2/24/90 1/22/95 2/15/07 2/13/12 3/6/15	So. Carolina LSU Baylor Opponent Memphis St. Georgia LSU Vanderbilt Florida Georgia Louisville Green Bay Texas A&M So. Carolina Opponent Tenn. Tech So. Carolina Tennessee Georgia Tennessee Tennessee Tennessee Tennessee Auburn Vanderbilt Western Ky. Auburn Georgia Georgia Tennessee	NR NR 5 11 7 NR NR NR 12 12 9 9 UK 13 NR	9 9 9 9 9 10 10 10 10 10 10 10 10 10 11 11 11 11	H H N N Site H H N A A A A A H H A A A H H A A A H H A A A H H A A A H H A A A H H A A A H H A A A B A A A A	L W W L L W W L L W W	73-74 46-72 133-13(3) Score 69-70 66-59 66-77 67-93 53-77 74-54 65-62 70-66 59-68 Score 69-89 61-84 62-59 91-90 (1 73-74-74 63-75 96-82 91-90 (6 60-68 57-68 60-68 57-68 60-68 57-68 67-68 67-89 67-82	Pt. Diff. 1 7 7 11 26 24 32 10 3 4 9 9 Pt. Diff. 20 23 16 3 6 12 14 2 0T) 1 3 24 8 11 0T) 1 3 7
1/12/97 2/10/02 1/27/08 12/6/13 #10 (4-6) Date 1/31/82 1/30/83 3/1/86 2/12/92 2/13/97 3/2/07 12/4/11 3/19/12 2/18/13 1/9/14 #11 (6-9) Date 12/5/77 1/3/80 2/6/81 1/3/82 2/2/8/82 1/25/84 1/24/86 2/2/86 1/21/87 12/11/87 2/24/90 1/22/95 2/15/07 2/13/12	So. Carolina LSU Baylor Opponent Memphis St. Georgia LSU Vanderbilt Florida Georgia Louisville Green Bay Texas A&M So. Carolina Opponent Tenn. Tech So. Carolina Tennessee Georgia Tennessee Tennessee Auburn Vanderbilt Western Ky. Auburn Georgia Georgia Tennessee Miss. State	NR NR 5 11 7 NR NR NR 12 12 9 9 UK 13 NR	9 9 9 9 10 10 10 10 10 10 10 10 10 11 11 11 11	H H N N Site H H N A A A A A H H A A A H H A A A H H A A A H H A A A H H A A A H H A A A H H A A A B A A A A	L W W L L W W L L W W	73-74 46-72 133-13(Score 69-70 67-93 53-77 40-72 74-54 65-62 70-66 59-68 Score 69-89 61-84 62-59 80-74 63-75 63-75 63-75 63-75 63-75 63-75 63-75 63-75 63-75 63-75 63-75 63-76 74-71 63-75 63-68 74-71 63-75 63-76 74-71 63-76 74-71 63-76 63	Pt. Diff. 1 7 7 11 26 24 32 10 3 4 9 9 Pt. Diff. 20 23 16 3 6 12 14 2 0T) 1 3 24 8 11 0T) 1 3 7
1/12/97 2/10/02 1/27/08 12/6/13 #10 (4-6) Date 1/31/82 1/30/83 3/1/86 2/12/92 2/13/97 3/2/07 12/4/11 3/19/14 #11 (6-9) Date 12/5/77 1/3/80 2/6/81 1/3/82 2/28/82 1/25/84 1/24/86 2/2/86 1/21/87 12/11/87 2/24/90 1/12/95 2/15/07 2/13/12 3/6/15	So. Carolina LSU Baylor Opponent Memphis St. Georgia LSU Vanderbilt Florida Georgia Louisville Green Bay Texas A&M So. Carolina Opponent Tenn. Tech So. Carolina Tennessee Georgia Tennessee Tennessee Tennessee Tennessee Auburn Vanderbilt Western Ky. Auburn Georgia Georgia Tennessee	NR NR 5 11 7 NR NR NR 12 12 9 9 9 18 10 14 13 NR NR NR NR NR NR NR NR NR NR NR NR NR	9 9 9 9 10 10 10 10 10 10 10 10 11 11 11 11 11	H H N Site H H N A A A A A A H H A A A H H A A N	W/L U W U U U W W U U U W W U U	73-74 46-72 133-13(Score 69-70 66-59 66-59 66-77 67-93 53-77 40-72 74-54 65-62 70-66 59-68 Score 69-89 61-84 62-59 80-74 63-75 63-75 74-71 56-80 60-78 74-71 56-80 57-68 72-82 (54-91 76-67	1 26 (40T) 3 3 Pt. Diff. 1
1/12/97 2/10/02 1/27/08 12/6/13 #10 (4-6) Date 1/31/82 1/30/83 3/1/86 2/12/92 2/13/97 3/2/07 12/4/11 3/19/12 2/18/13 1/9/14 #11 (6-9) Date 12/5/77 1/3/80 2/6/81 1/3/82 2/28/82 1/25/84 1/24/86 2/2/86 1/21/87 12/11/87 2/24/90 1/22/95 2/15/07 2/13/12 3/6/15 #12 (3-10) Date 3/18/82	So. Carolina LSU Baylor Opponent Memphis St. Georgia LSU Vanderbilt Florida Georgia Louisville Green Bay Texas A&M So. Carolina Opponent Tenn. Tech So. Carolina Tennessee Georgia Tennessee Tennessee Tennessee Auburn Vanderbilt Western Ky. Auburn Georgia Georgia Tennessee Miss. State Opponent So. Carolina So. Carolina Tennessee Auburn Vanderbilt Carolina Tennessee Auburn So. Carolina Tennessee Miss. State	NR NR 5 11 7 NR NR NR NR 12 12 9 9 18 NR	9 9 9 9 9 10 10 10 10 10 10 10 10 10 11 11 11 11	H H N N A A H H A A A H H A A N Site	W/L U W W U L U U W W U L U W W U U U W W W W W W W	73-74 46-72 133-13(Score 69-70 66-59 66-77 67-93 53-77 74-54 65-62 70-66 59-68 Score 91-90 (7 74-75 67 67 67 67 67 67 67 67 67 67 67 67 67	1 26 24 32 10 3 4 9 Pt. Diff. 20 23 16 3 6 12 14 2 OT) 1 3 24 8 11 OT) 1 0 37 9
1/12/97 2/10/02 1/27/08 12/6/13 #10 (4-6) Date 1/31/82 1/30/83 3/1/86 2/12/92 2/13/97 3/2/07 12/4/11 3/19/12 2/18/13 1/9/14 #11 (6-9) Date 12/5/77 1/3/80 2/6/81 1/3/82 2/2/8/82 1/24/86 2/2/86 1/21/87 12/11/87 2/24/90 1/22/95 2/15/07 2/13/12 3/6/15 #12 (3-10) Date	So. Carolina LSU Baylor Opponent Memphis St. Georgia LSU Vanderbilt Florida Georgia Louisville Green Bay Texas A&M So. Carolina Opponent Tenn. Tech So. Carolina Tennessee Georgia Tennessee Tennessee Tennessee Auburn Vanderbilt Western Ky. Auburn Georgia Georgia Tennessee Miss. State	NR NR 5 UK 11 7 NR NR NR 12 12 9 9 UK 19 18 10 14 13 NR	9 9 9 9 9 10 10 10 10 10 10 10 10 10 10 11 11 11	H H N N Site H H N N A A A A H H H A A A H H H A A N N Site N	W/L L W W L L L W W L L L W W	73-74 46-72 133-13(Score 69-70 66-59 66-77 67-93 53-77 74-54 65-62 70-66 59-68 Score 69-89 61-84 62-59 91-90 (1 75-68 60-68 57-68 67-68 67-68 57-68 67-68 57-68 67-66 57-68 57-68 67-66 57-68 57-68 57-68 57-68 57-68	1 26 26 27 21 26 27 27 27 27 27 27 27 27 27 27 27 27 27

2/27/87

12/31/93

Georgia

75-80 (OT)



RECORDS VS. RANKED OPPONENTS

1/28/86	LSU	NR	12	Н	L	63-76	13	1/6/91	LSU	NR	17	Α	L	74-78	4	1/15/12	So. Carolina	9	24	Α	W	66-58	8
3/2/91	LSU	NR	12	N	L	79-96	17	3/7/92	Alabama	NR	17	N	W	95-87	8								
12/14/91	GWash	NR	12	Α	L	62-71	9	1/19/93	Western Ky.	NR	17	Н	W	62-60	2	#25 (1-3)							
1/4/98	Florida	NR	12	Α	L	58-100	42	12/11/94	Western Ky.	NR	17	Н	L	48-64	16	Date	Opponent	UK	Орр.	Site	W/L	Score	Pt. Diff.
11/29/98	UCLA	NR	12	N	L	54-64	10	2/26/99	LSU	NR	17	N	W	81-71	10	12/31/92	Kansas	NR	25	Н	W	71-61	10
12/18/99	Purdue	NR	12	N	L	40-48	8	1/19/03	Vanderbilt	NR	17	Α	L	50-84	34	2/19/02	Cincinnati	NR	25	Α	L	57-73	16
1/18/01	LSU	NR	12	Α	L	64-87	23	11/27/04	Rutgers	NR	17	N	L	60-75	15	2/14/08	Vanderbilt	NR	25	Α	ī	49-66	17
1/11/04	Georgia	NR	12	Н	Ĺ	53-74	21	1/31/08	Georgia	NR	17	Α	w	47-44	3	1/6/11	Arkansas	10	25	Α	Ĺ	67-78	11
3/30/10	Oklahoma	19	12	N	Ĺ	68-88	20	1/10/10	Vanderbilt	NR	17	Н	W	63-53	10	1/0/11	Arkarisas	10	23	^	-	07 70	- 11
11/21/10	Notre Dame	9	12	н	w	81-76	5	1,10,10	Variacibile	1411	1,		•••	05 55	10	TIK VS AT	L OPPONEI	UTC.	WHE	NIIK	IS RA	NKED	
3/9/13		7	12	N	W	60-38	22	#18 (5-6)								#4 (0-1)	LOITONE	•13	*****		15 117	ITINED	
3/3/13	Georgia	,	12	IN	vv	00-36	22		0	1112	0	Cit.	W/L	C	Dt Diff		0			C14 -		C	Dt D:#
"" (Date	Opponent		Opp.	Site			Pt. Diff.	Date	Opponent		Opp.	Site		Score	Pt. Diff.
#13 (4-9)			_					12/14/86	Illinois	NR	18	H	L	76-78	2	2/9/83	Tennessee	4	6	Н	L	85-95	10
Date	Opponent		Opp.	Site	W/L	Score P		1/20/96	Alabama	NR	18	Α	L	51-66	15								
1/24/81	So. Carolina	9	13	Н	W	70-65 (OT)	5	1/14/97	Western Ky.	NR	18	Н	W	79-73	6	#5 (7-1)							
2/18/82	Tennessee	14	13	Н	L	61-65	4	1/24/99	Alabama	NR	18	Н	W	76-72	4	Date	Opponent		Opp.	Site	W/L	Score	
2/16/83	Rutgers	7	13	Α	W	89-80	9	1/11/01	Vanderbilt	NR	18	Н	L	61-91	30	1/17/13	Miss. State	5	NR	Н	W	100-47	53
12/12/86	Ohio State	NR	13	Н	L	71-76	5	2/9/03	Vanderbilt	NR	18	Н	L	63-85	22	1/20/13	Auburn	5	NR	Н	W	97-53	44
2/7/88	Georgia	NR	13	Α	L	70-86	16	1/13/05	Georgia	NR	18	Н	W	71-63	8	1/24/13	So. Carolina	5	18	Α	W	50-55	5
3/5/94	Vanderbilt	NR	13	N	L	67-72	5	2/6/05	Georgia	NR	18	Α	L	64-68	4	1/27/13	LSU	5	NR	Н	W	73-60	13
1/25/97	Arkansas	NR	13	Α	L	55-88	33	1/28/10	LSU	NR	18	Α	W	71-62	9	12/6/13	Baylor	5	9	N	W	133-13	0 4OT 3
2/13/03	Arkansas	NR	13	Н	L	60-70	10	1/24/13	So. Carolina	5	18	Α	L	50-55	5	12/12/13	DePaul	5	NR	Α	W	96-85	11
11/25/03	UNC	NR	13	Н	L	59-75	16	3/26/13	Dayton	7	18	N	W	84-70	14	12/15/13	East Tenn.	5	NR	н	W	73-56	17
2/19/09	Tennessee	NR	13	Н	W	66-56	10									12/22/13	Duke	5	2	L	Н	61-69	8
2/3/13	Georgia	8	13	Н	L	71-75	4	#19 (1-11)															
12/21/14	Duke	8	13	Α	L	68-89	21	Date	Opponent	UK	Орр.	Site	W/L	Score	Pt. Diff.	#6 (10-3)							
2/12/15	Miss. State	10	13	Н	W	92-90 (2OT		2/13/82	So. Carolina	14	19	Α	L	81-91	10	Date	Opponent	UK	Орр.	Site	W/L	Score	Pt. Diff.
-,,							, -	12/31/91	Connecticut	NR	19	A	Ĺ	81-53	28	2/27/83	Tennessee	6	8 8	A	W	81-69	12
#14 (5-13)								2/11/95	Alabama	NR	19	Н	i	62-68	6	3/3/83	Auburn	6	14	N	L	70-85	15
#14 (3-13) Date	Onnonont	UK	Opp.	Site	W/L	Score P	Diff	2/4/99	Auburn	NR	19	н	-	67-68	1								15 5
	Opponent N.C. State		14	Н									- 1			1/19/12	Georgia	6	15	Α	W	69-64	
3/10/81	N.C. State	10			W	75-74 (OT)	1	12/6/00	Xavier	NR	19	A	L	62-80	18	11/10/12	Delaware St.	6	NR	Н	W	90-50	40
2/18/83	Auburn	7	14	Н	W	77-55	22	1/13/02	Auburn	NR	19	Н	L	66-70	4	11/13/12	Baylor	6	1	Α	L	51-85	34
3/3/83	Auburn	6	14	N	L	70-85	15	2/3/02	Georgia	NR	19	H	L	50-76	26	11/17/12	High Pt.	6	NR	Н	W	80-46	34
12/30/85	Ohio State	NR	14	Α	W	70-66	4	2/5/04	Auburn	NR	19	Н	L	54-71	17	1/3/13	Florida	6	NR	Н	W	76-69	7
12/21/93	Ohio State	NR	14	Н	L	81-94	13	2/29/04	Georgia	NR	19	Α	L	62-73	11	1/6/13	Alabama	6	NR	Α	W	87-70	17
12/30/95	N.C. State	NR	14	N	L	62-66	4	12/3/06	Louisville	24	19	Α	L	75-83	8	1/10/13	Texas A&M	6	20	Н	W	65-62	3
11/29/97	Nebraska	NR	14	Α	L	59-68	9	2/11/10	Georgia	17	19	Н	W	64-48	16	1/13/13	Missouri	6	NR	Α	W	69-43	26
12/8/97	Western Ky.	NR	14	Α	W	66-64 (OT)	2	3/10/13	Texas A&M	7	19	N	L	67-75	8	12/29/13	Grambling	6	NR	Н	W	109-46	63
1/28/98	Florida	NR	14	Н	L	63-70	7									1/2/14	Alabama	6	NR	Α	W	85-63	22
2/27/99	Georgia	NR	14	Н	L	62-68	6	#20 (3-8)								1/5/14	Florida	6	NR	Н	L	73-83	10
1/20/00	LSU	NR	14	Н	L	59-66	7	Date	Opponent	UK	Орр.	Site	W/L	Score	Pt. Diff.								
1/7/01	Florida	NR	14	Н	L	48-85	37	1/17/84	Rutgers	NR	20	Н	W	74-45	29	#7 (24-3)							
			14	Α	L	59-81	22	1/22/84	Vanderbilt	NR	20	Α	L	74-77	3		0		Орр.	Site	W/L	Score	Pt. Diff.
2/14/02		NK																					
2/14/02 1/18/04	Florida LSU	NR NR		н	L	69-70							ī			Date 1/30/83	Opponent						7
1/18/04	LSU	NR	14	Η Δ	L	69-70 57-91	1	2/14/89	LSU	NR	20	Α	Ĺ	72-86	14	1/30/83	Georgia	7	10	Н	W	66-59	7
1/18/04 2/2/06	LSU Georgia	NR 21	14 14	Α	L	57-91	1 34	2/14/89 1/7/90	LSU Vanderbilt	NR NR	20 20	A A	L	72-86 70-79	14 9	1/30/83 2/5/83	Georgia ODU	7 7	10 6	H H	W W	66-59 80-66	14
1/18/04 2/2/06 11/14/07	LSU Georgia GWash.	NR 21 NR	14 14 14	A A	L L	57-91 65-76	1 34 11	2/14/89 1/7/90 12/10/93	LSU Vanderbilt Western Ky.	NR NR NR	20 20 20	A A A	L	72-86 70-79 77-82 (14 9 OT) 5	1/30/83 2/5/83 2/16/83	Georgia ODU Rutgers	7 7 7	10 6 13	H H A	W W W	66-59 80-66 89-80	14 9
1/18/04 2/2/06 11/14/07 3/21/11	LSU Georgia GWash. UNC	NR 21 NR 17	14 14 14 14	A A N	L L L	57-91 65-76 74-86	1 34 11 12	2/14/89 1/7/90 12/10/93 2/13/94	LSU Vanderbilt Western Ky. Alabama	NR NR NR	20 20 20 20	A A A	-	72-86 70-79 77-82 (82-96	14 9 OT) 5 14	1/30/83 2/5/83 2/16/83 2/18/83	Georgia ODU Rutgers Auburn	7 7 7 7	10 6 13 14	H H A H	W W W	66-59 80-66 89-80 77-55	14 9 22
1/18/04 2/2/06 11/14/07	LSU Georgia GWash.	NR 21 NR	14 14 14	A A	L L	57-91 65-76	1 34 11	2/14/89 1/7/90 12/10/93 2/13/94 1/3/99	LSU Vanderbilt Western Ky. Alabama Florida	NR NR NR NR	20 20 20 20 20 20	A A A H	L L	72-86 70-79 77-82 (82-96 63-77	14 9 OT) 5 14 14	1/30/83 2/5/83 2/16/83 2/18/83 2/13/12	Georgia ODU Rutgers Auburn Tennessee	7 7 7 7	10 6 13 14 11	H H A H	W W W W	66-59 80-66 89-80 77-55 54-91	14 9 22 37
1/18/04 2/2/06 11/14/07 3/21/11 2/2/14	LSU Georgia GWash. UNC	NR 21 NR 17	14 14 14 14	A A N	L L L	57-91 65-76 74-86	1 34 11 12	2/14/89 1/7/90 12/10/93 2/13/94 1/3/99 2/27/00	LSU Vanderbilt Western Ky. Alabama Florida Miss. State	NR NR NR NR NR	20 20 20 20 20 20 20	A A A H	L	72-86 70-79 77-82 (82-96 63-77 46-63	14 9 OT) 5 14 14 17	1/30/83 2/5/83 2/16/83 2/18/83 2/13/12 2/20/12	Georgia ODU Rutgers Auburn Tennessee Vanderbilt	7 7 7 7 7	10 6 13 14 11 NR	H A H A	W W W W L	66-59 80-66 89-80 77-55 54-91 70-61	14 9 22 37 9
1/18/04 2/2/06 11/14/07 3/21/11 2/2/14 #15 (4-4)	LSU Georgia GWash. UNC LSU	NR 21 NR 17 13	14 14 14 14 14	A A N H	L L W	57-91 65-76 74-86 63-56	1 34 11 12 7	2/14/89 1/7/90 12/10/93 2/13/94 1/3/99 2/27/00 1/4/01	LSU Vanderbilt Western Ky. Alabama Florida Miss. State Auburn	NR NR NR NR NR NR	20 20 20 20 20 20 20 20	A A A H H	L L L	72-86 70-79 77-82 (82-96 63-77 46-63 40-73	14 9 OT) 5 14 14 17 33	1/30/83 2/5/83 2/16/83 2/18/83 2/13/12 2/20/12 12/7/12	Georgia ODU Rutgers Auburn Tennessee Vanderbilt DePaul	7 7 7 7 7 7	10 6 13 14 11 NR NR	H A H A H	W W W W L	66-59 80-66 89-80 77-55 54-91 70-61 96-64	14 9 22 37 9 32
1/18/04 2/2/06 11/14/07 3/21/11 2/2/14 #15 (4-4) Date	LSU Georgia GWash. UNC LSU	NR 21 NR 17 13	14 14 14 14 14 0	A A N H	L L W	57-91 65-76 74-86 63-56	1 34 11 12 7	2/14/89 1/7/90 12/10/93 2/13/94 1/3/99 2/27/00 1/4/01 1/20/08	LSU Vanderbilt Western Ky. Alabama Florida Miss. State Auburn Auburn	NR NR NR NR NR NR	20 20 20 20 20 20 20 20 20	A A A H H	L L L L	72-86 70-79 77-82 (82-96 63-77 46-63 40-73 62-55	14 9 OT) 5 14 14 17 33 7	1/30/83 2/5/83 2/16/83 2/18/83 2/13/12 2/20/12	Georgia ODU Rutgers Auburn Tennessee Vanderbilt DePaul	7 7 7 7 7	10 6 13 14 11 NR	H A H A	W W W W L	66-59 80-66 89-80 77-55 54-91 70-61	14 9 22 37 9 32 22
1/18/04 2/2/06 11/14/07 3/21/11 2/2/14 #15 (4-4) Date 2/6/82	LSU Georgia GWash. UNC LSU	NR 21 NR 17 13	14 14 14 14 14	A A N H	L L W	57-91 65-76 74-86 63-56	1 34 11 12 7	2/14/89 1/7/90 12/10/93 2/13/94 1/3/99 2/27/00 1/4/01	LSU Vanderbilt Western Ky. Alabama Florida Miss. State Auburn	NR NR NR NR NR NR	20 20 20 20 20 20 20 20	A A A H H	L L L	72-86 70-79 77-82 (82-96 63-77 46-63 40-73	14 9 OT) 5 14 14 17 33	1/30/83 2/5/83 2/16/83 2/18/83 2/13/12 2/20/12 12/7/12	Georgia ODU Rutgers Auburn Tennessee Vanderbilt DePaul	7 7 7 7 7 7	10 6 13 14 11 NR NR	H A H A H	W W W W L	66-59 80-66 89-80 77-55 54-91 70-61 96-64	14 9 22 37 9 32
1/18/04 2/2/06 11/14/07 3/21/11 2/2/14 #15 (4-4) Date	LSU Georgia GWash. UNC LSU	NR 21 NR 17 13	14 14 14 14 14 0	A A N H	L L W	57-91 65-76 74-86 63-56	1 34 11 12 7	2/14/89 1/7/90 12/10/93 2/13/94 1/3/99 2/27/00 1/4/01 1/20/08	LSU Vanderbilt Western Ky. Alabama Florida Miss. State Auburn Auburn	NR NR NR NR NR NR	20 20 20 20 20 20 20 20 20	A A A H H	L L L L	72-86 70-79 77-82 (82-96 63-77 46-63 40-73 62-55	14 9 OT) 5 14 14 17 33 7	1/30/83 2/5/83 2/16/83 2/18/83 2/13/12 2/20/12 12/7/12 12/9/12	Georgia ODU Rutgers Auburn Tennessee Vanderbilt DePaul Middle Tenn.	7 7 7 7 7 7 7	10 6 13 14 11 NR NR NR	H A H A H H	W W W W L W	66-59 80-66 89-80 77-55 54-91 70-61 96-64 68-46	14 9 22 37 9 32 22
1/18/04 2/2/06 11/14/07 3/21/11 2/2/14 #15 (4-4) Date 2/6/82	LSU Georgia GWash. UNC LSU Opponent Georgia	NR 21 NR 17 13	14 14 14 14 14 14 Opp.	A A N H	L L W	57-91 65-76 74-86 63-56 Score P	1 34 11 12 7	2/14/89 1/7/90 12/10/93 2/13/94 1/3/99 2/27/00 1/4/01 1/20/08	LSU Vanderbilt Western Ky. Alabama Florida Miss. State Auburn Auburn	NR NR NR NR NR NR	20 20 20 20 20 20 20 20 20	A A A H H	L L L L	72-86 70-79 77-82 (82-96 63-77 46-63 40-73 62-55	14 9 OT) 5 14 14 17 33 7	1/30/83 2/5/83 2/16/83 2/18/83 2/13/12 2/20/12 12/7/12 12/9/12 12/18/12	Georgia ODU Rutgers Auburn Tennessee Vanderbilt DePaul Middle Tenn. Pepperdine	7 7 7 7 7 7 7 7	10 6 13 14 11 NR NR NR	H A H A H H A	W W W W L W W	66-59 80-66 89-80 77-55 54-91 70-61 96-64 68-46 80-62	14 9 22 37 9 32 22
1/18/04 2/2/06 11/14/07 3/21/11 2/2/14 #15 (4-4) Date 2/6/82 2/28/84	LSU Georgia GWash. UNC LSU Opponent Georgia Auburn	NR 21 NR 17 13 UK 11 NR	14 14 14 14 14 Opp. 15 15	A A N H	L L W W	57-91 65-76 74-86 63-56 Score P 77-76 63-83	1 34 11 12 7 2. Diff. 1 20	2/14/89 1/7/90 12/10/93 2/13/94 1/3/99 2/27/00 1/4/01 1/20/08 1/10/13	LSU Vanderbilt Western Ky. Alabama Florida Miss. State Auburn Auburn	NR NR NR NR NR NR NR	20 20 20 20 20 20 20 20 20	A A A H H	L L L L W	72-86 70-79 77-82 (82-96 63-77 46-63 40-73 62-55 65-62	14 9 OT) 5 14 14 17 33 7	1/30/83 2/5/83 2/16/83 2/18/83 2/13/12 2/20/12 12/7/12 12/9/12 12/18/12 12/21/12	Georgia ODU Rutgers Auburn Tennessee Vanderbilt DePaul Middle Tenn. Pepperdine UCSB	7 7 7 7 7 7 7 7	10 6 13 14 11 NR NR NR NR	H H A H H H A	W W W W L W W	66-59 80-66 89-80 77-55 54-91 70-61 96-64 68-46 80-62 66-38	14 9 22 37 9 32 22 18
1/18/04 2/2/06 11/14/07 3/21/11 2/2/14 #15 (4-4) Date 2/6/82 2/28/84 11/27/84	LSU Georgia GWash. UNC LSU Opponent Georgia Auburn Ohio State	NR 21 NR 17 13 UK 11 NR NR	14 14 14 14 14 15 15	A A N H Site A A H	L L W W L W	57-91 65-76 74-86 63-56 Score P 77-76 63-83 74-61	1 34 11 12 7 2. Diff. 1 20 13	2/14/89 1/7/90 12/10/93 2/13/94 1/3/99 2/27/00 1/4/01 1/20/08 1/10/13	LSU Vanderbilt Western Ky. Alabama Florida Miss. State Auburn Auburn Texas A&M	NR NR NR NR NR NR NR	20 20 20 20 20 20 20 20 20 20	A A A H H A H	L L L W W	72-86 70-79 77-82 (82-96 63-77 46-63 40-73 62-55 65-62	14 9 OT) 5 14 14 17 33 7	1/30/83 2/5/83 2/16/83 2/18/83 2/13/12 2/20/12 12/7/12 12/9/12 12/18/12 12/21/12 12/28/12	Georgia ODU Rutgers Auburn Tennessee Vanderbilt DePaul Middle Tenn. Pepperdine UCSB Alcorn St.	7 7 7 7 7 7 7 7 7	10 6 13 14 11 NR NR NR NR NR	H H A H A H H A A	W W W W L W W W	66-59 80-66 89-80 77-55 54-91 70-61 96-64 68-46 80-62 66-38 90-23	14 9 22 37 9 32 22 18 28 67
1/18/04 2/2/06 11/14/07 3/21/11 2/2/14 #15 (4-4) Date 2/6/82 2/28/84 11/27/84 3/14/99	LSU Georgia GWash. UNC LSU Opponent Georgia Auburn Ohio State UCLA	NR 21 NR 17 13 UK 11 NR NR NR	14 14 14 14 14 Opp. 15 15 15	A A N H Site A A H N	L L W W/L W L W	57-91 65-76 74-86 63-56 Score P 77-76 63-83 74-61 63-87	1 34 11 12 7 2. Diff. 1 20 13 24	2/14/89 1/7/90 12/10/93 2/13/94 1/3/99 2/27/00 1/4/01 1/20/08 1/10/13 #21 (2-1) Date	LSU Vanderbilt Western Ky. Alabama Florida Miss. State Auburn Auburn Texas A&M	NR NR NR NR NR NR NR	20 20 20 20 20 20 20 20 20 20	A A A H H A H	L L L W W	72-86 70-79 77-82 (82-96 63-77 46-63 40-73 62-55 65-62	14 9 OT) 5 14 14 17 33 7 3	1/30/83 2/5/83 2/16/83 2/18/83 2/13/12 2/20/12 12/7/12 12/9/12 12/18/12 12/21/12 12/28/12 12/30/12 3/8/13	Georgia ODU Rutgers Auburn Tennessee Vanderbilt DePaul Middle Tenn. Pepperdine UCSB Alcorn St. Marsit Vanderbilt	7 7 7 7 7 7 7 7 7	10 6 13 14 11 NR NR NR NR NR	H H A H H H A A	W W W W L W W W	66-59 80-66 89-80 77-55 54-91 70-61 96-64 68-46 80-62 66-38 90-23 78-56	14 9 22 37 9 32 22 18 28 67 22
1/18/04 2/2/06 11/14/07 3/21/11 2/2/14 #15 (4-4) Date 2/6/82 2/28/84 11/27/84 3/14/99 2/1/07	LSU Georgia GWash. UNC LSU Opponent Georgia Auburn Ohio State UCLA Vanderbilt	NR 21 NR 17 13 UK 11 NR NR NR NR	14 14 14 14 14 15 15 15 15 15	A A N H Site A A H N H	L L W W/L W L W	57-91 65-76 74-86 63-56 Score P: 77-76 63-83 74-61 63-87 62-63	1 34 11 12 7 2. Diff. 1 20 13 24	2/14/89 1/7/90 12/10/93 2/13/94 1/3/99 2/27/00 1/4/01 1/20/08 1/10/13 #21 (2-1) Date 12/5/92	LSU Vanderbilt Western Ky. Alabama Florida Miss. State Auburn Auburn Texas A&M Opponent Connecticut Texas	NR NR NR NR NR NR OR NR	20 20 20 20 20 20 20 20 20 20 20	A A A H H A H	L L L W W	72-86 70-79 77-82 (82-96 63-77 46-63 40-73 62-55 65-62 Score 75-54	14 9 OT) 5 14 14 17 33 7 3	1/30/83 2/5/83 2/16/83 2/18/83 2/13/12 2/20/12 12/7/12 12/9/12 12/18/12 12/21/12 12/28/12 12/30/12 3/8/13 3/9/13	Georgia ODU Rutgers Auburn Tennessee Vanderbilt DePaul Middle Tenn. Pepperdine UCSB Alcorn St. Marsit Vanderbilt Georgia	7 7 7 7 7 7 7 7 7 7	10 6 13 14 11 NR NR NR NR NR NR NR NR	H H A H H A A H H N N	W W W W L W W W	66-59 80-66 89-80 77-55 54-91 70-61 96-64 68-46 80-62 66-38 90-23 78-56 76-65 60-38	14 9 22 37 9 32 22 18 28 67 22
1/18/04 2/2/06 11/14/07 3/21/11 2/2/14 #15 (4-4) Date 2/6/82 2/28/84 11/27/84 3/14/99 2/1/07 1/19/12	LSU Georgia GWash. UNC LSU Opponent Georgia Auburn Ohio State UCLA Vanderbilt Georgia	NR 21 NR 17 13 UK 11 NR NR NR NR NR NR 6	14 14 14 14 14 15 15 15 15 15 15	A A N H Site A A H N H A	L L W W/L W L W L W	57-91 65-76 74-86 63-56 Score P: 77-76 63-83 74-61 63-87 62-63 69-64 69-62	1 34 11 12 7 2. Diff. 1 20 13 24 1 5	2/14/89 1/7/90 12/10/93 2/13/94 1/3/99 2/27/00 1/4/01 1/20/08 1/10/13 #21 (2-1) Date 12/5/92 11/24/07	LSU Vanderbilt Western Ky. Alabama Florida Miss. State Auburn Auburn Texas A&M	NR NR NR NR NR NR NR NR NR	20 20 20 20 20 20 20 20 20 20 20	A A A H H H H H H H A	L L L W W	72-86 70-79 77-82 (82-96 63-77 46-63 40-73 62-55 65-62 Score 75-54 60-72	14 9 OT) 5 14 14 17 33 7 3 Pt. Diff. 21 12	1/30/83 2/5/83 2/16/83 2/13/12 2/20/12 12/7/12 12/9/12 12/18/12 12/21/12 12/28/12 12/30/12 3/8/13 3/9/13 3/10/13	Georgia ODU Rutgers Auburn Tennessee Vanderbilt DePaul Middle Tenn. Pepperdine UCSB Alcorn St. Marsit Vanderbilt Georgia Texas A&M	7 7 7 7 7 7 7 7 7 7 7	10 6 13 14 11 NR NR NR NR NR NR NR NR NR 12	H H A H H A A H H N N	W W W W L W W W W W W	66-59 80-66 89-80 77-55 54-91 70-61 96-64 68-46 80-62 66-38 90-23 78-56 76-65 60-38 67-75	14 9 22 37 9 32 22 18 28 67 22 11 22 8
1/18/04 2/2/06 11/14/07 3/21/11 2/2/14 #15 (4-4) Date 2/6/82 2/28/84 11/27/84 3/14/99 2/1/07 1/19/12 3/30/13	LSU Georgia GWash. UNC LSU Opponent Georgia Auburn Ohio State UCLA Vanderbilt Georgia Delaware	NR 21 NR 17 13 UK 11 NR NR NR NR NR 7	14 14 14 14 14 15 15 15 15 15 15 15	A A N H Site A A H N H N N N	L L W/L W L W L W	57-91 65-76 74-86 63-56 Score P: 77-76 63-83 74-61 63-87 62-63 69-64	1 34 11 12 7 2. Diff. 1 20 13 24 1 5 7	2/14/89 1/7/90 12/10/93 2/13/94 1/3/99 2/27/00 1/4/01 1/20/08 1/10/13 #21 (2-1) Date 12/5/92 11/24/07 2/1/15	LSU Vanderbilt Western Ky. Alabama Florida Miss. State Auburn Auburn Texas A&M Opponent Connecticut Texas	NR NR NR NR NR NR NR NR NR	20 20 20 20 20 20 20 20 20 20 20	A A A H H H H H H H A	L L L W W	72-86 70-79 77-82 (82-96 63-77 46-63 40-73 62-55 65-62 Score 75-54 60-72	14 9 OT) 5 14 14 17 33 7 3 Pt. Diff. 21 12	1/30/83 2/5/83 2/16/83 2/18/83 2/13/12 2/20/12 12/7/12 12/9/12 12/18/12 12/28/12 12/30/12 3/8/13 3/9/13 3/24/13	Georgia ODU Rutgers Auburn Tennessee Vanderbilt DePaul Middle Tenn. Pepperdine UCSB Alcorn St. Marsit Vanderbilt Georgia Texas A&M Navy	7 7 7 7 7 7 7 7 7 7 7 7	10 6 13 14 11 NR NR NR NR NR NR NR NR NR NR	H H A H H A A H H N N N N	W W W W L W W W W W W W	66-59 80-66 89-80 77-55 54-91 70-61 96-64 68-46 80-62 66-38 90-23 78-56 76-65 60-38 67-75 61-41	14 9 22 37 9 32 22 18 28 67 22 11 22 8
1/18/04 2/2/06 11/14/07 3/21/11 2/2/14 #15 (4-4) Date 2/6/82 2/28/84 11/27/84 3/14/99 2/1/07 1/19/12 3/30/13 2/19/15	LSU Georgia GWash. UNC LSU Opponent Georgia Auburn Ohio State UCLA Vanderbilt Georgia Delaware	NR 21 NR 17 13 UK 11 NR NR NR NR NR 7	14 14 14 14 14 15 15 15 15 15 15 15	A A N H Site A A H N H N N N	L L W/L W L W L W	57-91 65-76 74-86 63-56 Score P: 77-76 63-83 74-61 63-87 62-63 69-64 69-62	1 34 11 12 7 2. Diff. 1 20 13 24 1 5 7	2/14/89 1/7/90 12/10/93 2/13/94 1/3/99 2/27/00 1/4/01 1/20/08 1/10/13 #21 (2-1) Date 12/5/92 11/24/07 2/1/15	LSU Vanderbilt Western Ky. Alabama Florida Miss. State Auburn Auburn Texas A&M Opponent Connecticut Texas Georgia	NR NR NR NR NR NR NR NR NR NR 10	20 20 20 20 20 20 20 20 20 21 21 21	A A A H H A H H H	L L L W W	72-86 70-79 77-82 (82-96 63-77 46-63 40-73 62-55 65-62 Score 75-54 60-72 8-72	14 9 0T) 5 14 14 17 33 7 3 	1/30/83 2/5/83 2/16/83 2/13/12 2/20/12 12/9/12 12/9/12 12/18/12 12/18/12 12/28/12 12/30/12 3/8/13 3/10/13 3/24/13 3/26/13	Georgia ODU Rutgers Auburn Tennessee Vanderbilt DePaul Middle Tenn. Pepperdine UCSB Alcorn St. Marsit Vanderbilt Georgia Texas A&M Navy Dayton	7 7 7 7 7 7 7 7 7 7 7 7 7	10 6 13 14 11 NR NR NR NR NR NR NR NR NR NR NR NR NR	H H A H H A A H N N N	W W W W W W W W W W W W W W W W W W W	66-59 80-66 89-80 77-55 54-91 70-61 96-64 68-46 80-62 66-38 90-23 78-56 76-65 60-38 67-75 61-41 84-70	14 9 22 37 9 32 22 22 28 67 22 11 22 8 20
1/18/04 2/2/06 11/14/07 3/21/11 2/2/14 #15 (4-4) Date 2/6/82 2/28/84 11/27/84 3/14/99 2/1/07 1/19/12 3/30/13 2/19/15	LSU Georgia GWash. UNC LSU Opponent Georgia Auburn Ohio State UCLA Vanderbilt Georgia Delaware Texas A&M	NR 21 NR 17 13 UK 11 NR NR NR NR 17 11 11	14 14 14 14 14 15 15 15 15 15 15 15 15	A A N H Site A A H N H A N H A N H	L L W/L W L W L W	57-91 65-76 74-86 63-56 Score P 77-76 63-83 74-61 63-87 62-63 69-64 69-62 69-81	1 34 11 12 7 20 13 24 1 5 7	2/14/89 1/7/90 12/10/93 2/13/94 1/3/99 2/27/00 1/4/01 1/20/08 1/10/13 #21 (2-1) Date 12/5/92 11/24/07 2/1/15	LSU Vanderbilt Western Ky. Alabama Florida Miss. State Auburn Auburn Texas A&M Opponent Connecticut Texas Georgia	NR NR NR NR NR NR NR NR 10	20 20 20 20 20 20 20 20 20 20 21 21 21 21	A A A H H A H H H Site	L L L W W W/L W	72-86 70-79 77-82 (82-96 63-77 46-63 40-73 62-55 65-62 Score 75-54 60-72 8-72	14 9 0T) 5 14 14 17 33 7 3 Pt. Diff.	1/30/83 2/5/83 2/16/83 2/18/83 2/13/12 2/20/12 12/7/12 12/9/12 12/18/12 12/21/12 12/28/12 12/28/12 12/30/12 3/8/13 3/10/13 3/24/13 3/26/13 3/30/13	Georgia ODU Rutgers Auburn Tennessee Vanderbilt DePaul Middle Tenn. Pepperdine UCSB Alcorn St. Marsit Vanderbilt Georgia Texas A&M Navy Dayton Delaware	7 7 7 7 7 7 7 7 7 7 7 7 7 7	10 6 13 14 11 NR NR NR NR NR NR NR 12 19 NR 18	H H A H H A A H N N N N	W W W W W W W W W W W W W W W W W W W	66-59 80-66 89-80 77-55 54-91 70-61 96-64 68-46 80-62 66-38 90-23 78-56 76-65 60-38 67-75 61-41 84-70 69-62	14 9 22 37 9 32 22 18 28 67 22 11 22 8 20 14
1/18/04 2/2/06 11/14/07 3/21/11 2/2/14 #15 (4-4) Date 2/6/82 2/28/84 11/27/84 3/14/99 2/1/07 1/19/12 3/30/13 2/19/15 #16 (4-10) Date	LSU Georgia GWash. UNC LSU Opponent Georgia Auburn Ohio State UCLA Vanderbilt Georgia Delaware Texas A&M	NR 21 NR 17 13 UK 11 NR NR NR NR 11 11 UK UK UK UK	14 14 14 14 14 15 15 15 15 15 15 15 15 15	A A N H Site A A H N H A N H Site	L L W W L W W L W L W L L	57-91 65-76 74-86 63-56 Score P: 77-76 63-83 74-61 63-87 62-63 69-64 69-62 69-62 69-81	1 34 11 12 7	2/14/89 1/7/90 12/10/93 2/13/94 1/3/99 2/27/00 1/4/01 1/20/08 1/10/13 #21 (2-1) Date 12/5/92 11/24/07 2/1/15 #22 (1-2) Date 2/4/95	LSU Vanderbilt Western Ky. Alabama Florida Miss. State Auburn Auburn Texas A&M Opponent Connecticut Texas Georgia Opponent Arkansas	NR NR NR NR NR NR NR 10	20 20 20 20 20 20 20 20 20 20 21 21 21 21 21	A A A H H A H H Site A	L L L W W W/L W L W	72-86 70-79 77-82 (82-96 63-77 46-63 40-73 62-55 65-62 Score 75-54 60-72 8-72	14 9 0T) 5 14 14 17 33 7 3 Pt. Diff. 21 12 12 12 12	1/30/83 2/5/83 2/16/83 2/18/83 2/13/12 2/20/12 12/7/12 12/9/12 12/18/12 12/21/12 12/28/12 12/30/12 3/8/13 3/10/13 3/26/13 3/30/13 4/1/13	Georgia ODU Rutgers Auburn Tennessee Vanderbilt DePaul Middle Tenn. Pepperdine UCSB Alcorn St. Marsit Vanderbilt Georgia Texas A&M Navy Dayton Delaware UConn	7 7 7 7 7 7 7 7 7 7 7 7 7 7 7 7 7	10 6 13 14 11 NR 12 19 NR 18 15 1	H	W W W W W W W W W W W W W W L L W W W L L W	66-59 80-66 89-80 77-55 54-91 70-61 96-64 68-46 80-62 66-38 90-23 78-56 76-65 60-38 67-75 61-41 84-70 69-62 53-83	14 9 22 37 9 32 22 18 28 67 22 21 11 22 8 20 14 8
1/18/04 2/2/06 11/14/07 3/21/11 2/2/14 #15 (4-4) Date 2/6/82 2/28/84 11/27/84 3/14/99 2/1/07 1/19/12 3/30/13 2/19/15 #16 (4-10) Date 12/7/76	LSU Georgia GWash. UNC LSU Opponent Georgia Auburn Ohio State UCLA Vanderbilt Georgia Delaware Texas A&M Opponent Tennessee	NR 21 NR 17 13 UK 11 NR NR NR NR 11 11 NR NR NR 11 11 NR NR NR 11 11 NR NR 11 11 UK 18	14 14 14 14 14 15 15 15 15 15 15 15 15 15 15 15	A A N H Site A A H N N H A N H H H H H H H H H H H H	W/L W U L W W L L W W L L W W L L W W L L W W L L W W L L W W L L W W L W M L W M L W M L W M L W M L W M L W M L W M L W M L W M M M M	57-91 65-76 74-86 63-56 Score P: 77-76 63-83 74-61 63-87 62-63 69-64 69-62 69-81	1 34 11 12 7	2/14/89 1/7/90 12/10/93 2/13/94 1/3/99 2/27/00 1/4/01 1/20/08 1/10/13 #21 (2-1) Date 12/5/92 11/24/07 2/1/15 #22 (1-2) Date 2/4/95 1/28/96	LSU Vanderbilt Western Ky. Alabama Florida Miss. State Auburn Auburn Texas A&M Opponent Connecticut Texas Georgia Opponent Arkansas Arkansas	NR NR NR NR NR NR O NR NR 10	20 20 20 20 20 20 20 20 20 20 21 21 21 21 21	A A A H H A H H Site H A H H A H H	L L L W W W/L W L W W/L L W	72-86 70-79 77-82 (82-96 63-77 46-63 40-73 62-55 65-62 Score 75-54 60-72 8-72 Score 56-62 69-65	14 9 0T) 5 14 14 17 33 7 3 Pt. Diff. 21 12 12 Pt. Diff. 6 4	1/30/83 2/5/83 2/16/83 2/18/83 2/13/12 2/20/12 12/7/12 12/9/12 12/8/12 12/28/12 12/30/12 3/8/13 3/10/13 3/24/13 3/26/13 3/30/13 4/1/13 11/8/13	Georgia ODU Rutgers Auburn Tennessee Vanderbilt DePaul Middle Tenn. Pepperdine UCSB Alcorn St. Marsit Vanderbilt Georgia Texas A&M Navy Dayton Delaware UConn Marist	7 7 7 7 7 7 7 7 7 7 7 7 7 7 7 7 7 7 7	10 6 13 14 11 NR	H H A H H A H N N N N N N N N N N N N N	W W W W W W W W W W W W W W W W W W W	66-59 80-66 89-80 77-55 54-91 70-61 96-64 68-46 80-62 66-38 90-23 78-56 76-65 60-38 67-75 61-41 84-70 69-62 53-83 75-61	14 9 22 37 9 32 22 18 28 67 22 11 22 8 20 14 8 30
1/18/04 2/2/06 11/14/07 3/21/11 2/2/14 #15 (4-4) Date 2/6/82 2/28/84 11/27/84 3/14/99 2/1/07 1/19/12 3/30/13 2/19/15 #16 (4-10) Date 12/7/76 11/18/78	LSU Georgia GWash. UNC LSU Opponent Georgia Auburn Ohio State UCLA Vanderbilt Georgia Delaware Texas A&M Opponent Tennessee Miss. U./W	NR 21 NR 17 13 UK 11 NR NR NR 11 NR NR NR NR 11 NR NR NR 11 NR NR NR 11 NR NR NR NR 11 NR	14 14 14 14 14 15 15 15 15 15 15 15 15 15 15 16 16	A A N H H Site A A A H N N H A A N H H H M N H H M N H H M N H M M M M M	L L W W L W U L U U U U U U U U	57-91 65-76 74-86 63-56 Score P 77-76 63-83 74-61 63-87 62-63 69-62 69-62 69-81	1 34 11 12 7 7Diff. 1 20 13 24 1 5 7 12Diff. 25 5	2/14/89 1/7/90 12/10/93 2/13/94 1/3/99 2/27/00 1/4/01 1/20/08 1/10/13 #21 (2-1) Date 12/5/92 11/24/07 2/1/15 #22 (1-2) Date 2/4/95	LSU Vanderbilt Western Ky. Alabama Florida Miss. State Auburn Auburn Texas A&M Opponent Connecticut Texas Georgia Opponent Arkansas	NR NR NR NR NR NR NR 10	20 20 20 20 20 20 20 20 20 20 21 21 21 21 21	A A A H H A H H Site A	L L L W W W/L W L W	72-86 70-79 77-82 (82-96 63-77 46-63 40-73 62-55 65-62 Score 75-54 60-72 8-72	14 9 0T) 5 14 14 17 33 7 3 Pt. Diff. 21 12 12 12 12	1/30/83 2/5/83 2/16/83 2/13/12 2/20/12 12/9/12 12/9/12 12/18/12 12/18/12 12/28/12 12/30/12 3/8/13 3/9/13 3/26/13 3/30/13 4/1/13 11/8/13 11/10/13	Georgia ODU Rutgers Auburn Tennessee Vanderbilt DePaul Middle Tenn. Pepperdine UCSB Alcorn St. Marsit Vanderbilt Georgia Texas A&M Navy Dayton Delaware UConn Marist Wagner	7 7 7 7 7 7 7 7 7 7 7 7 7 7 7 7 7 7 7	10 6 13 14 11 NR	H H A H H H A A H H N N N N N N N A	W W W W W W W W W W W W W W W W W W W	66-59 80-66 89-80 77-55 54-91 96-64 68-46 80-62 66-38 90-23 78-56 60-38 67-75 61-41 84-70 69-62 53-83 75-61 96-57	14 9 22 37 9 32 22 18 28 67 22 11 22 8 8 20 14 8 30
1/18/04 2/2/06 11/14/07 3/21/11 2/2/14 #15 (4-4) Date 2/6/82 2/28/84 11/27/84 3/14/99 2/1/07 1/19/12 3/30/13 2/19/15 #16 (4-10) Date 12/7/76 11/18/78 12/2/83	LSU Georgia GWash. UNC LSU Opponent Georgia Auburn Ohio State UCLA Vanderbilt Georgia Delaware Texas A&M Opponent Tennessee Miss. U./W Ohio State	NR 21 NR 17 13 UK 11 NR NR NR 11 NR NR NR NR 11 NR	14 14 14 14 14 15 15 15 15 15 15 15 15 15 15 15 15 15	A A N H Site A A H N H A N H H A N H A N H A N A N H A N A N	L L W W L W W L L W L L	57-91 65-76 74-86 63-56 Score P 77-76 63-83 74-61 63-87 69-64 69-62 69-81 Score P 5-7-82 76-81 (OT) 73-68	1 34 11 12 7	2/14/89 1/7/90 12/10/93 2/13/94 1/3/99 2/27/00 1/4/01 1/20/08 1/10/13 #21 (2-1) Date 12/5/92 11/24/07 2/1/15 #22 (1-2) Date 2/4/95 1/28/96 2/10/96	LSU Vanderbilt Western Ky. Alabama Florida Miss. State Auburn Auburn Texas A&M Opponent Connecticut Texas Georgia Opponent Arkansas Arkansas	NR NR NR NR NR NR O NR NR 10	20 20 20 20 20 20 20 20 20 20 21 21 21 21 21	A A A H H A H H Site H A H H A H H	L L L W W W/L W L W W/L L W	72-86 70-79 77-82 (82-96 63-77 46-63 40-73 62-55 65-62 Score 75-54 60-72 8-72 Score 56-62 69-65	14 9 0T) 5 14 14 17 33 7 3 Pt. Diff. 21 12 12 Pt. Diff. 6 4	1/30/83 2/5/83 2/16/83 2/18/83 2/13/12 2/20/12 12/7/12 12/9/12 12/21/12 12/21/12 12/28/12 12/30/12 3/8/13 3/9/13 3/10/13 3/24/13 3/26/13 3/30/13 4/1/13 11/8/13 11/10/13 11/13/13	Georgia ODU Rutgers Auburn Tennessee Vanderbilt DePaul Middle Tenn. Pepperdine UCSB Alcorn St. Marsit Vanderbilt Georgia Texas A&M Navy Dayton Delaware UConn Marist Wagner Ga. Southern	7 7 7 7 7 7 7 7 7 7 7 7 7 7 7 7 7 7 7	10 6 13 14 11 NR NR NR NR NR NR NR 12 19 NR 18 15 1 NR	H H A H H A A H N N N N N N N N N N N N	W W W W W W W W W W W W W W W W W W W	66-59 80-66 89-80 77-55 54-91 70-61 96-64 68-46 80-62 378-56 76-65 60-38 90-23 78-56 60-38 67-75 61-41 84-70 69-62 53-83 75-61 103-38	14 9 22 37 9 32 22 18 8 28 67 22 11 12 22 8 20 14 8 30 14 39 65
1/18/04 2/2/06 11/14/07 3/21/11 2/2/14 #15 (4-4) Date 2/6/82 2/28/84 11/27/84 3/14/99 2/1/07 1/19/12 3/30/13 2/19/15 #16 (4-10) Date 12/7/76 11/18/78 12/2/83	LSU Georgia GWash. UNC LSU Opponent Georgia Auburn Ohio State UCLA Vanderbilt Georgia Delaware Texas A&M Opponent Tennessee Miss. U./W Ohio State Alabama	NR 21 NR 17 13 UK 11 NR NR NR 11 1 UK 18 NR NR NR NR NR NR NR NR 120	14 14 14 14 14 15 15 15 15 15 15 15 15 15 16 16 16	A A N H Site A A H N H A N H H A N H H H A H H H H H	L L W W L W L W U L W L U W L L W U L	57-91 65-76 74-86 63-56 Score P: 77-76 63-83 74-61 63-87 62-63 69-64 69-62 69-62 69-81 Score P: 57-82 76-81 (OT) 73-68 49-78	1 34 11 12 7 12 13 14 15 7 12 15 Diff. 25 5 5 29	2/14/89 1/7/90 12/10/93 2/13/94 1/3/99 2/27/00 1/4/01 1/20/08 1/10/13 #21 (2-1) Date 12/5/92 11/24/07 2/1/15 #22 (1-2) Date 2/4/95 1/28/96 2/10/96	LSU Vanderbilt Western Ky. Alabama Florida Miss. State Auburn Auburn Texas A&M Opponent Connecticut Texas Georgia Opponent Arkansas Arkansas Auburn	NR NR NR NR NR NR NR 10	20 20 20 20 20 20 20 20 20 20 21 21 21 21 21 22 22 22	A A A H H A H H A H A H A H A H A H A H	L L L W W L W L W L L	72-86 70-79 77-82 (82-96 63-77 46-63 40-73 62-55 65-62 Score 75-54 60-72 8-72 Score 69-65 46-88	14 9 OT) 5 14 14 17 33 7 3 Pt. Diff. 21 12 12 12 12 4 4 42	1/30/83 2/5/83 2/16/83 2/18/83 2/13/12 2/20/12 12/7/12 12/9/12 12/18/12 12/21/12 12/21/12 12/21/12 12/23/12 3/9/13 3/10/13 3/26/13 3/30/13 4/1/13 11/8/13 11/10/13 11/13/13 11/17/13	Georgia ODU Rutgers Auburn Tennessee Vanderbilt DePaul Middle Tenn. Pepperdine UCSB Alcorn St. Marsit Georgia Texas A&M Navy Dayton Delaware UConn Marist Wagner Ga. Southern Central Mich	7 7 7 7 7 7 7 7 7 7 7 7 7 7 7 7 7 7 7 7	10 6 13 14 11 NR	H H A H H H A A H H N N N N N N N N H H H H	W W W W W W W W W W W W W W W W W W W	66-59 80-66 89-80 77-55 54-91 70-61 96-64 68-46 80-62 60-23 78-56 76-65 60-38 67-75 61-41 84-70 69-62 53-83 75-61 70-61 90-62	14 9 22 37 9 32 22 18 8 67 22 11 22 8 20 14 8 30 14 39 65 5
1/18/04 2/2/06 11/14/07 3/21/11 2/2/14 #15 (4-4) Date 2/6/82 2/28/84 11/27/84 3/14/99 2/1/07 1/19/12 3/30/13 2/19/15 #16 (4-10) Date 12/7/76 11/18/78 12/2/83 12/20/83 1/11/90	LSU Georgia GWash. UNC LSU Opponent Georgia Auburn Ohio State UCLA Vanderbilt Georgia Delaware Texas A&M Opponent Tennessee Miss. U./W Ohio State Alabama LSU	NR 21 NR 17 13 UK 11 NR NR NR NR 11 1 NR NR NR NR 0 7 11 UK 18 NR	14 14 14 14 14 15 15 15 15 15 15 15 16 16 16 16 16	A A N H H Site A A A H N N H H H N N H H H H H H H H H	L L W W L L W L L W L L	57-91 65-76 74-86 63-56 Score P: 77-76 63-83 74-61 63-87 62-63 69-64 69-62 69-81 Score P: 57-82 76-81 (OT) 73-68 79-80 (OT)	1 34 11 12 7	2/14/89 1/7/90 12/10/93 2/13/94 1/3/99 2/27/00 1/4/01 1/20/08 1/10/13 #21 (2-1) Date 12/5/92 11/24/07 2/1/15 #22 (1-2) Date 2/4/95 1/28/96 2/10/96	Vanderbilt Western Ky. Alabama Florida Miss. State Auburn Auburn Texas A&M Opponent Connecticut Texas Georgia Opponent Arkansas Arkansas Auburn	NR NR NR NR NR NR NR 10	20 20 20 20 20 20 20 20 20 21 21 21 21 22 22 22 22	A A A H H A H H A H A H A H A H A H A H	L L W W L W W	72-86 70-79 77-82 (63-77 46-63 40-73 62-55 65-62 Score 72 8-72 Score 56-62 Score 56-62 Score 56-62	14 9 OT) 5 14 14 17 33 7 3 Pt. Diff. 21 12 12 12 12 Pt. Diff. 6 4 42	1/30/83 2/5/83 2/16/83 2/18/83 2/13/12 2/20/12 12/7/12 12/9/12 12/9/12 12/18/12 12/21/12 12/30/12 3/8/13 3/9/13 3/24/13 3/24/13 3/24/13 11/8/13 11/10/13 11/13/13 11/13/13 11/13/13	Georgia ODU Rutgers Auburn Tennessee Vanderbilt DePaul Middle Tenn. Pepperdine UCSB Alcorn St. Marsit Vanderbilt Georgia Texas A&M Navy Dayton Delaware UConn Marist Wagner Ga. Southern Central Mich Lipscomb	7 7 7 7 7 7 7 7 7 7 7 7 7 7 7 7 7 7 7	10 6 13 14 11 NR NR NR NR NR NR 12 19 NR 18 15 1 NR NR NR NR NR NR NR NR NR NR NR NR NR	H H A H H H A A H H N N N N N N N N H H H H	W W W W W W W W W W W W W W W W W W W	66-59 80-66 89-80 77-55 54-91 70-61 96-64 68-46 68-46 68-38 90-23 78-56 60-38 67-75 61-41 84-70 66-57 53-83 75-61 96-57 416-49	14 9 22 37 9 32 22 18 28 67 22 11 22 8 20 14 8 30 14 39 65 22
1/18/04 2/2/06 11/14/07 3/21/11 2/2/14 #15 (4-4) Date 2/6/82 2/28/84 11/27/84 3/14/99 2/1/07 1/19/12 3/30/13 2/19/15 #16 (4-10) Date 12/7/76 11/18/78 12/2/83 12/20/83 1/11/90 1/4/95	LSU Georgia GWash. UNC LSU Opponent Georgia Auburn Ohio State UCLA Vanderbilt Georgia Delaware Texas A&M Opponent Tennessee Miss. U./W Ohio State Alabama LSU Florida	NR 21 NR 17 13 UK 11 NR	14 14 14 14 14 15 15 15 15 15 15 15 15 15 16 16 16 16 16 16	A A N H Site A A A H A N H A N H H N A A H H H H H	L L W W L W L L W L L	57-91 65-76 74-86 63-56 Score P: 77-76 63-83 74-61 63-87 62-63 69-64 69-62 69-81 Score P: 57-82 73-68 49-78 79-80 (OT) 63-55	1 34 11 12 7 7 12 15 5 5 5 29 1 8	2/14/89 1/7/90 12/10/93 2/13/94 1/3/99 2/27/00 1/4/01 1/20/08 1/10/13 #21 (2-1) Date 12/5/92 11/24/07 2/1/15 #22 (1-2) Date 2/4/95 1/28/96 2/10/96	LSU Vanderbilt Western Ky. Alabama Florida Miss. State Auburn Texas A&M Opponent Connecticut Texas Georgia Opponent Arkansas Arkansas Auburn Opponent Auburn	NR NR NR NR NR NR NR 10	20 20 20 20 20 20 20 20 20 21 21 21 21 21 22 22 22 22 23	A A A H H A H H Site A H A A A A A A A A A A A A A A A A A	W/L W W W L W W L W L	72-86 70-79 77-82 (86-93-77 46-63 40-73 62-55 65-62 Score 76-54 69-65 46-88 Score 61-75	14 9 OT) 5 14 14 17 33 7 3 Pt. Diff 6 4 42 Pt. Diff 6 4 42	1/30/83 2/5/83 2/16/83 2/16/83 2/13/12 2/20/12 12/7/12 12/9/12 12/18/12 12/28/12 12/28/12 12/30/12 3/8/13 3/10/13 3/26/13 3/30/13 4/1/13 11/10/13 11/13/13 11/17/13 11/21/13	Georgia ODU Rutgers Auburn Tennessee Vanderbilt DePaul Middle Tenn. Pepperdine UCSB Alcorn St. Marsit Vanderbilt Georgia Texas A&M Navy Dayton Delaware UConn Marist Wagner Ga. Southern Central Mich	7 7 7 7 7 7 7 7 7 7 7 7 7 7 7 7 7 7 7 7	10 6 13 14 11 NR NR NR NR NR NR 12 19 NR 18 15 1 NR NR NR NR NR NR NR NR NR NR NR NR NR	H H A H H H A A H H N N N N N N N N H H H H	W W W W W W W W W W W W W W W W W W W	66-59 80-66 89-80 77-55 54-91 70-61 96-64 68-46 68-46 60-38 90-23 78-56 76-65 60-63 84-70 69-62 53-83 75-61 96-57 103-38 75-61 96-74 116-49 84-72	14 9 22 37 9 32 22 18 28 67 22 11 22 8 30 14 8 39 65 22 67
1/18/04 2/2/06 11/14/07 3/21/11 2/2/14 #15 (4-4) Date 2/6/82 2/28/84 11/27/84 3/30/13 2/19/15 #16 (4-10) Date 12/7/76 11/18/78 12/2/83 12/20/83 1/11/95 12/29/95	LSU Georgia GWash. UNC LSU Opponent Georgia Auburn Ohio State UCLA Vanderbilt Georgia Delaware Texas A&M Opponent Tennessee Miss. U./W Ohio State Alabama LSU Florida Duke	NR 21 NR 17 13 UK 11 NR NR NR NR 11 1 UK 18 NR	14 14 14 14 14 15 15 15 15 15 15 15 15 16 16 16 16 16 16 16	A A N H H A A N H H H H H N N	L L W W L W L L W L L	57-91 65-76 74-86 63-56 Score P 77-76 63-83 74-61 63-87 69-64 69-62 69-81 Score P 77-82 76-81 (OT) 73-68 49-78 79-80 (OT) 63-55 54-73	1 34 11 12 7 7 12 13 14 15 5 7 12 15 5 5 5 29 1 8 19	2/14/89 1/7/90 12/10/93 2/13/94 1/3/99 2/27/00 1/4/01 1/20/08 1/10/13 #21 (2-1) Date 1/5/92 11/24/07 2/1/15 #22 (1-2) Date 2/4/95 1/28/96 2/10/96	LSU Vanderbilt Western Ky. Alabama Florida Miss. State Auburn Texas A&M Opponent Connecticut Texas Georgia Opponent Arkansas Arkansas Auburn Opponent Auburn Arkansas	NR NR NR NR NR NR NR 10	20 20 20 20 20 20 20 20 20 21 21 21 21 21 22 22 22 22 23	A A A A H H A H H A H A H A H A H A N	W/L W W W/L W L W L U	72-86 70-79 77-82 (77-82 (82-96 63-77 46-63 40-73 65-62 Score 75-54 60-72 8-72 Score 69-65 46-88 Score 61-75 60-71	14 9 9 OT) 5 14 14 17 33 7 3 Pt. Diff. 6 4 42 Pt. Diff. 14 11	1/30/83 2/5/83 2/16/83 2/13/12 2/20/12 12/7/12 12/9/12 12/18/12 12/21/12 12/28/12 12/38/13 3/9/13 3/9/13 3/10/13 3/24/13 3/26/13 3/30/13 4/1/13 11/8/13 11/17/13 11/17/13 11/17/13 11/21/13 11/27/13	Georgia ODU Rutgers Auburn Tennessee Vanderbilt DePaul Middle Tenn. Pepperdine UCSB Alcorn St. Marsit Vanderbilt Georgia Texas A&M Navy Dayton Delaware UConn Marist Wagner Ga. Southern Central Mich Lipscomb MTSU Bradley	7 7 7 7 7 7 7 7 7 7 7 7 7 7 7 7 7 7 7 7	10 6 13 14 11 11 NR NR NR NR NR NR 12 19 NR 18 15 1 NR NR NR NR NR NR NR NR NR NR NR NR NR	H H A H H H H N N N N N N N N N N N N H	W W W W W W W W W W W W W W W W W W W	66-59 80-66 89-80 77-55 54-91 70-61 96-64 80-62 66-38 90-23 67-75 60-65 60-38 67-75 69-62 53-83 76-61 96-62 10-33 96-74 116-49 116-49 116-49 116-49 116-49 116-49 116-49 116-49	14 9 22 37 9 32 22 18 8 28 67 22 11 12 22 8 20 14 8 30 14 39 65 22 67 21 40 40 40 40 40 40 40 40 40 40 40 40 40
1/18/04 2/2/06 11/14/07 3/21/11 2/2/14 #15 (4-4) Date 2/6/82 2/28/84 11/27/84 3/14/99 2/1/07 1/19/12 3/30/13 2/19/15 #16 (4-10) Date 12/7/76 11/18/78 12/20/83 1/11/90 1/4/95 12/29/95 3/1/96	LSU Georgia GWash. UNC LSU Opponent Georgia Auburn Ohio State UCLA Vanderbilt Georgia Delaware Texas A&M Opponent Tennessee Miss. U,/W Ohio State Alabama LSU Florida Duke Auburn	NR 21 NR 17 13 UK 11 NR NR NR 11 1	14 14 14 14 14 15 15 15 15 15 15 15 15 16 16 16 16 16 16 16 16	A A N H A A H H H H H H N N N	W/L W L L W W L L W W L L W W L L W W L L W W W L L W W W L L W	57-91 65-76 74-86 63-56 Score P: 77-76 63-83 74-61 63-87 62-63 69-64 69-62 69-81 Score P: 57-82 76-81 (OT) 73-68 49-78 79-80 (OT) 63-55 54-73 43-58	1 34 11 12 7 12 13 14 15 15 15 15 15 15 15 15 15 15 15 15 15	2/14/89 1/7/90 12/10/93 2/13/94 1/3/99 2/27/00 1/4/01 1/20/08 1/10/13 #21 (2-1) Date 12/5/92 11/24/07 2/1/15 #22 (1-2) Date 2/4/95 1/28/96 2/10/96 #23 (2-5) Date 1/29/94 2/28/97 1/27/05	LSU Vanderbilt Western Ky. Alabama Florida Miss. State Auburn Auburn Texas A&M Opponent Connecticut Texas Georgia Opponent Arkansas Arkansas Auburn Opponent Auburn Opponent Avansas Avansas Auburn	NR O UK NR	20 20 20 20 20 20 20 20 20 21 21 21 21 21 22 22 22 22 22 23 33 23	A A A H H A H H A H A H A H A H H A H H A H H A H H A H H A H	L L L W W L W L W L L	72-86 70-79 77-82 (63-77 46-63 40-73 62-55 65-62 Score 75-54 60-72 8-72 Score 61-75 60-71 67-73	14 9 0T) 5 14 14 17 33 7 3 Pt. Diff. 6 4 42 Pt. Diff. 14 11 6	1/30/83 2/5/83 2/16/83 2/16/83 2/13/12 2/20/12 12/7/12 12/9/12 12/18/12 12/28/12 12/28/12 12/30/12 3/8/13 3/10/13 3/26/13 3/30/13 4/1/13 11/10/13 11/13/13 11/17/13 11/21/13	Georgia ODU Rutgers Auburn Tennessee Vanderbilt DePaul Middle Tenn. Pepperdine UCSB Alcorn St. Marsit Vanderbilt Georgia Texas A&M Navy Dayton Delaware UConn Marist Wagner Ga. Southern Central Mich	7 7 7 7 7 7 7 7 7 7 7 7 7 7 7 7 7 7 7 7	10 6 13 14 11 NR NR NR NR NR NR 12 19 NR 18 15 1 NR NR NR NR NR NR NR NR NR NR NR NR NR	H H A H H H A A H H N N N N N N N N H H H H	W W W W W W W W W W W W W W W W W W W	66-59 80-66 89-80 77-55 54-91 70-61 96-64 68-46 68-46 60-38 90-23 78-56 76-65 60-63 84-70 69-62 53-83 75-61 96-57 103-38 75-61 96-74 116-49 84-72	14 9 22 37 9 32 22 18 28 8 67 22 11 22 8 30 14 8 39 65 22 27
1/18/04 2/2/06 11/14/07 3/21/11 2/2/14 #15 (4-4) Date 2/6/82 2/28/84 11/27/84 3/14/99 2/1/07 1/19/12 3/30/13 2/19/15 #16 (4-10) Date 12/7/76 11/18/78 12/20/83 1/11/90 1/4/95 12/29/95 3/1/96 12/14/97	LSU Georgia GWash. UNC LSU Opponent Georgia Auburn Ohio State UCLA Vanderbilt Georgia Delaware Texas A&M Opponent Tennessee Miss. U./W Ohio State Alabama LSU Florida Duke Auburn Auburn	NR 21 NR 17 13 UK 11 NR NR NR NR 6 7 11 UK 18 NR	14 14 14 14 14 15 15 15 15 15 15 15 15 16 16 16 16 16 16 16 16 16 16	A A N H Site A A H H A N H H H H H H H H H N N H H H H	W/L W L L W W L L W W L L W W L L W W L L W W L L W W L L W W L L W W L L W W L L W W L L W W L L W W L L W W L L W W L L W W L L W W L L W W L L W W L L W W M L W W M L W W M L W W M L W M M M M	57-91 65-76 74-86 63-56 Score P: 77-76 63-83 74-61 63-87 62-63 69-64 69-62 69-81 Score P: 57-82 76-81 (OT) 79-80 (OT) 63-55 54-73 43-58 68-67	1 34 11 12 7	2/14/89 1/7/90 12/10/93 2/13/94 1/3/99 2/27/00 1/4/01 1/20/08 1/10/13 #21 (2-1) Date 12/5/92 11/24/07 2/1/15 #22 (1-2) Date 2/4/95 1/28/96 2/10/96 #23 (2-5) Date 1/29/94 2/28/97 1/27/05 2/2/3/06	LSU Vanderbilt Western Ky. Alabama Florida Miss. State Auburn Auburn Texas A&M Opponent Connecticut Texas Georgia Opponent Arkansas Arkansas Auburn Auburn Auburn Opponent Arkansas Auburn	NR NR NR NR NR NR NR NR NR 10 UK NR	20 20 20 20 20 20 20 20 20 21 21 21 21 22 22 22 22 23 23 23 23 23	A A A A H H A H H Site A H A H A H A H A H A A A A A A A A A	L L L L W W L W L W L L	72-86 70-79 77-82 (63-77 46-63 40-73 62-55 65-62 Score 56-62 Score 61-75 60-71 67-73 55-72	14 9 0T) 5 14 14 17 33 7 3 Pt. Diff. 6 4 42 Pt. Diff. 14 11 12 12 12	1/30/83 2/5/83 2/16/83 2/16/83 2/13/12 2/20/12 12/7/12 12/9/12 12/9/12 12/21/12 12/28/12 12/30/12 3/8/13 3/9/13 3/10/13 3/26/13 3/30/13 4/1/13 11/8/13 11/10/13 11/13/13 11/21/13 11/24/13 11/24/13 11/27/13	Georgia ODU Rutgers Auburn Tennessee Vanderbilt DePaul Middle Tenn. Pepperdine UCSB Alcorn St. Marsit Vanderbilt Georgia Texas A&M Navy Dayton Delaware UConn Marist Wagner Ga. Southern Central Mich Lipscomb MTSU Bradley	7 7 7 7 7 7 7 7 7 7 7 7 7 7 7 7 7 7 7 7	10 6 13 14 11 11 NR NR NR NR NR NR 12 19 NR 18 15 1 NR NR NR NR NR NR NR NR NR NR NR NR NR	H H A H H H H N N N N N N N N N N N N H	W W W W W W W W W W W W W W W W W W W	66-59 80-66 89-80 77-55 54-91 70-61 96-64 80-62 66-38 90-23 67-75 60-65 60-38 67-75 69-62 53-83 76-61 96-62 10-33 96-74 116-49 116-49 116-49 116-49 116-49 116-49 116-49 116-49	14 9 22 37 9 32 22 18 8 28 67 22 11 12 22 8 20 14 8 30 14 39 65 22 67 21 40 40 40 40 40 40 40 40 40 40 40 40 40
1/18/04 2/2/06 11/14/07 3/21/11 2/2/14 #15 (4-4) Date 2/6/82 2/28/84 11/27/84 3/14/99 2/1/07 1/19/12 3/30/13 2/19/15 #16 (4-10) Date 12/7/76 11/18/78 12/2/83 12/20/83 1/11/90 1/4/95 12/29/95 3/1/96 12/14/97 3/1/01	LSU Georgia GWash. UNC LSU Opponent Georgia Auburn Ohio State UCLA Vanderbilt Georgia Delaware Texas A&M Opponent Tennessee Miss. U./W Ohio State Alabama LSU Florida Duke Auburn Auburn LSU	NR 21 NR 17 13 UK 11 NR NR NR NR 6 7 11 UK 18 NR	14 14 14 14 15 15 15 15 15 15 15 15 16 16 16 16 16 16 16 16	A A N H H N A A H H H N N N N N N N N N	W/L W L W U W L W L W L W L W L W L W L W L W L W L W L W L W L W L W L W L W L W L L	57-91 65-76 74-86 63-56 Score P: 77-76 63-83 74-61 63-87 62-63 69-64 69-62 69-81 Score P: 57-82 76-81 (OT) 73-68 49-78 79-80 (OT) 63-55 54-73 43-58 68-67 57-72	1 34 11 12 7 7 12 15 5 5 29 1 8 19 15 1 15	2/14/89 1/7/90 12/10/93 2/13/94 1/3/99 2/27/00 1/4/01 1/20/08 1/10/13 #21 (2-1) Date 12/5/92 11/24/07 2/1/15 #22 (1-2) Date 2/4/95 1/28/96 2/10/96 #23 (2-5) Date 1/29/94 2/28/97 1/27/05 2/23/06 3/3/06	LSU Vanderbilt Western Ky. Alabama Florida Miss. State Auburn Auburn Texas A&M Opponent Connecticut Texas Georgia Opponent Arkansas Auburn Auburn Arkansas Vanderbilt Florida	NR N	20 20 20 20 20 20 20 20 20 20 21 21 21 21 22 22 22 22 22 23 23 23 23 23 23 23	A A A A H H H A H H H A A H H A A H H A A H H A A H H A A H H A	L L L W W W W L W L L	72-86 70-79 77-82 (77-82 (82-96 63-77 46-63 40-73 40-73 8-72 Score 75-54 60-72 8-72 Score 61-75 60-71 67-73 88-70	14 9 9 OT) 5 14 14 17 33 7 3 Pt. Diff. 6 4 42 Pt. Diff. 14 11 6 17 18	1/30/83 2/5/83 2/16/83 2/16/83 2/13/12 2/20/12 12/7/12 12/9/12 12/18/12 12/28/12 12/28/12 12/30/12 3/8/13 3/10/13 3/26/13 3/30/13 4/1/13 11/10/13 11/13/13 11/17/13 11/24/13 11/27/13 11/27/13 11/27/13 11/27/13 11/21/13	Georgia ODU Rutgers Auburn Tennessee Vanderbilt DePaul Middle Tenn. Pepperdine UCSB Alcorn St. Marsit Vanderbilt Georgia Texas A&M Navy Dayton Delaware UConn Marist Wagner Ga. Southern Central Mich Lipscomb MTSU Bradley Louisville	7 7 7 7 7 7 7 7 7 7 7 7 7 7 7 7 7 7 7 7	10 6 13 14 11 NR NR NR NR NR NR 12 19 NR 15 1 NR NR NR NR NR NR NR NR NR NR NR NR NR	H H A H H H N N N N N N N N N H H H H H	W W W W W W W W W W W W W W W W W W W	66-59 80-66 89-80 77-55 54-91 70-61 96-64 80-62 66-38 90-23 78-56 60-38 67-75 61-41 84-70 69-62 53-83 75-61 96-57 103-38 96-74 116-49 84-72 117-77 69-64	14 9 22 37 9 32 22 18 28 67 22 11 22 8 20 14 8 30 14 39 65 22 27 14 8 8 30 14 30 14 30 14 50 14 50 50 50 50 50 50 50 50 50 50 50 50 50
1/18/04 2/2/06 11/14/07 3/21/11 2/2/14 #15 (4-4) Date 2/6/82 2/28/84 11/27/84 3/30/13 2/19/15 #16 (4-10) Date 12/7/76 11/18/78 12/2/83 12/20/83 1/11/90 1/4/95 12/29/95 3/1/96 12/14/97 3/1/01 2/2/03	LSU Georgia GWash. UNC LSU Opponent Georgia Auburn Ohio State UCLA Vanderbilt Georgia Delaware Texas A&M Opponent Tennessee Miss. U./W Ohio State Alabama LSU Florida Duke Auburn Auburn LSU So. Carolina	NR 21 NR 17 13 UK 11 NR	14 14 14 14 15 15 15 15 15 15 15 15 16 16 16 16 16 16 16 16 16 16	A A N H H Site A A A H H A A N H H H H H H N N N H H H N N H H H N N N H H H N N N H H H N N N H H N N N H H H N N N H H H N N N H H H N N N H H H N N N H H H N N N H H H N N N H H H N N N H H H N N N H H N N N H H N N N H H M N N N H H M N N N H H M N N N H H M N N N H H M N N N H M N N N H M N N N N	L L W L L W L L W L L	57-91 65-76 74-86 63-56 Score P 77-76 63-83 74-61 63-87 69-64 69-62 69-81 Score P 77-8 79-80 (OT) 63-55 54-73 43-58 68-67 57-72 46-49	1 34 11 12 7 7 12 13 14 15 5 5 5 29 1 1 8 19 15 1 15 3	2/14/89 1/7/90 12/10/93 2/13/94 1/3/99 2/27/00 1/4/01 1/20/08 1/10/13 #21 (2-1) Date 12/5/92 11/24/07 2/1/15 #22 (1-2) Date 2/4/95 1/28/96 2/10/96 #23 (2-5) Date 1/29/94 2/28/97 1/27/05 2/23/06 3/3/06 12/28/07	LSU Vanderbilt Western Ky. Alabama Florida Miss. State Auburn Auburn Texas A&M Opponent Connecticut Texas Georgia Opponent Arkansas Arkansas Auburn Opponent Auburn Arkansas Vanderbilt Vanderbilt Florida ODU	NR N	20 20 20 20 20 20 20 20 20 20 21 21 21 21 21 22 22 22 22 22 23 23 23 23 23 23 23 23	A A A H H A H H A H A H A H A H A H A H		72-86 70-79 77-82 (77-82 (82-96 63-77 46-63 40-73 65-62 Score 75-54 60-72 8-72 Score 61-75 60-71 67-73 55-72 88-77 71-62	Pt. Diff. 6 4 42 Pt. Diff. 6 4 42 Pt. Diff. 6 4 7 11 6 17 18 9	1/30/83 2/5/83 2/16/83 2/16/83 2/13/12 2/20/12 12/7/12 12/9/12 12/18/12 12/21/12 12/28/12 12/30/12 3/8/13 3/9/13 3/10/13 3/26/13 3/30/13 4/1/13 11/8/13 11/17/13 11/17/13 11/21/13 11/27/13 11/27/13 12/1/13 #8 (5-5) Date	Georgia ODU Rutgers Auburn Tennessee Vanderbilt DePaul Middle Tenn. Pepperdine UCSB Alcorn St. Marsit Vanderbilt Georgia Texas A&M Navy Dayton Delaware UConn Marist Wagner Ga. Southern Central Mich Lipscomb MTSU Bradley Louisville	7 7 7 7 7 7 7 7 7 7 7 7 7 7 7 7 7 7 7	10 6 13 14 11 NR NR NR NR NR NR NR 12 19 NR 18 15 1 NR NR NR NR NR NR NR NR NR NR NR NR NR	H H A H H H N N N N N N N N H H H H H H	W W W W W W W W W W W W W W W W W W W	66-59 80-66 89-80 77-55 54-91 70-61 96-64 80-62 66-38 90-23 78-56 60-38 67-75 69-62 53-83 75-61 103-38 96-74 117-77 69-64	14 9 22 37 9 32 22 18 8 28 67 22 11 11 22 8 20 14 8 30 14 39 65 22 67 7 12
1/18/04 2/2/06 11/14/07 3/21/11 2/2/14 #15 (4-4) Date 2/6/82 2/28/84 11/27/84 3/14/99 2/1/07 1/19/12 3/30/13 2/19/15 #16 (4-10) Date 12/7/68 11/18/78 12/20/83 1/11/90 1/4/95 12/29/95 3/1/96 12/14/97 3/1/01 2/2/03 2/16/03	LSU Georgia GWash. UNC LSU Opponent Georgia Auburn Ohio State UCLA Vanderbilt Georgia Delaware Texas A&M Opponent Tennessee Miss. U,/W Ohio State Alabama LSU Florida Duke Auburn Auburn LSU So. Carolina Miss. State	NR 21 NR 11 13 UK 11 NR	14 14 14 14 15 15 15 15 15 15 15 15 16 16 16 16 16 16 16 16 16 16 16	A A N H H Site H N N H H H H N N H H N N H H A N N H H N N N H H N N N H A N N H N N N H A N N N H A A N N N N	L L W L L W L L W L L	57-91 65-76 74-86 63-56 Score P: 77-76 63-83 74-61 63-87 62-63 69-64 69-62 69-64 69-62 69-81 Score P: 57-82 76-81 (OT) 73-68 49-78 79-80 (OT) 63-55 54-73 43-58 68-67 57-72 46-49 46-96	1 34 11 12 7	2/14/89 1/7/90 12/10/93 2/13/94 1/3/99 2/27/00 1/4/01 1/20/08 1/10/13 #21 (2-1) Date 12/5/92 11/24/07 2/1/15 #22 (1-2) Date 2/4/95 1/28/96 2/10/96 #23 (2-5) Date 1/29/94 2/28/97 1/27/05 2/23/06 3/3/06	LSU Vanderbilt Western Ky. Alabama Florida Miss. State Auburn Auburn Texas A&M Opponent Connecticut Texas Georgia Opponent Arkansas Auburn Auburn Arkansas Vanderbilt Florida	NR N	20 20 20 20 20 20 20 20 20 20 21 21 21 21 22 22 22 22 22 23 23 23 23 23 23 23	A A A A H H H A H H H A A H H A A H H A A H H A A H H A A H H A	L L L W W W W L W L L	72-86 70-79 77-82 (77-82 (82-96 63-77 46-63 40-73 40-73 8-72 Score 75-54 60-72 8-72 Score 61-75 60-71 67-73 88-70	14 9 9 OT) 5 14 14 17 33 7 3 Pt. Diff. 6 4 42 Pt. Diff. 14 11 6 17 18	1/30/83 2/5/83 2/16/83 2/16/83 2/13/12 2/20/12 12/7/12 12/9/12 12/9/12 12/9/12 12/9/12 12/9/13 3/9/13 3/10/13 3/24/13 3/30/13 4/1/13 11/17/13 11/12/13 11/21/13 11/21/13 11/21/13 11/21/13 11/21/13 11/21/13 11/21/13 11/21/13	Georgia ODU Rutgers Auburn Tennessee Vanderbilt DePaul Middle Tenn. Pepperdine UCSB Alcorn St. Marsit Vanderbilt Georgia Texas A&M Navy Dayton Delaware UConn Marist Wagner Ga. Southern Central Mich Lipscomb MTSU Bradley Louisville	7 7 7 7 7 7 7 7 7 7 7 7 7 7 7 7 7 7 7	10 6 13 14 11 NR NR NR NR NR NR NR 12 19 NR 15 1 NR NR NR NR NR NR NR NR NR NR NR NR NR	H H A H H H N N N N N N N N N H H H H H	W W W W W W W W W W W W W W W W W W W	66-59 80-66 89-80 77-55 54-91 70-61 96-64 80-62 66-38 90-23 78-56 60-38 67-75 61-41 84-70 69-62 53-83 75-61 96-57 103-38 96-74 116-49 84-72 117-77 69-64	14 9 22 37 9 32 22 18 67 22 11 122 8 20 14 8 30 14 39 65 22 67 12 40 5
1/18/04 2/2/06 11/14/07 3/21/11 2/2/14 #15 (4-4) Date 2/6/82 2/28/84 11/27/84 3/14/99 2/1/07 1/19/12 3/30/13 2/19/15 #16 (4-10) Date 12/7/76 11/18/78 12/2/83 1/11/90 1/4/95 12/12/9/5 3/1/96 12/14/97 3/1/01 2/2/03 2/16/03 2/27/03	LSU Georgia GWash. UNC LSU Opponent Georgia Auburn Ohio State UCLA Vanderbilt Georgia Delaware Texas A&M Opponent Tennessee Miss. U./W Ohio State Alabama LSU Florida Duke Auburn Auburn LSU So. Carolina Miss. State So. Carolina	NR 21 NR 17 13 UK 11 NR	14 14 14 14 15 15 15 15 15 15 15 15 16 16 16 16 16 16 16 16 16 16	A A N H Site A A H N N H H N N A H H N N N H A A A A	L L W L L W L L W L L	57-91 65-76 74-86 63-56 Score P: 77-76 63-83 74-61 63-87 62-63 69-64 69-62 69-81 Score P: 57-82 76-81 (OT) 73-98 49-78 79-80 (OT) 63-55 54-73 43-58 68-67 57-72 46-49 46-96 51-97	1 34 11 12 7	2/14/89 1/7/90 12/10/93 2/13/94 1/3/99 2/27/00 1/4/01 1/20/08 1/10/13 #21 (2-1) Date 12/5/92 11/24/07 2/1/15 #22 (1-2) Date 2/4/95 1/28/96 2/10/96 #23 (2-5) Date 1/29/94 2/28/97 1/27/05 2/23/06 3/3/06 12/28/07 3/7/08	LSU Vanderbilt Western Ky. Alabama Florida Miss. State Auburn Auburn Texas A&M Opponent Connecticut Texas Georgia Opponent Arkansas Arkansas Auburn Opponent Auburn Arkansas Vanderbilt Vanderbilt Florida ODU	NR N	20 20 20 20 20 20 20 20 20 20 21 21 21 21 21 22 22 22 22 22 23 23 23 23 23 23 23 23	A A A H H A H H A H A H A H A H A H A H		72-86 70-79 77-82 (77-82 (82-96 63-77 46-63 40-73 65-62 Score 75-54 60-72 8-72 Score 61-75 60-71 67-73 55-72 88-77 71-62	Pt. Diff. 6 4 42 Pt. Diff. 6 4 42 Pt. Diff. 6 4 7 11 6 17 18 9	1/30/83 2/5/83 2/16/83 2/16/83 2/13/12 2/20/12 12/7/12 12/9/12 12/18/12 12/21/12 12/28/12 12/30/12 3/8/13 3/9/13 3/10/13 3/26/13 3/30/13 4/1/13 11/8/13 11/17/13 11/17/13 11/21/13 11/27/13 11/27/13 12/1/13 #8 (5-5) Date	Georgia ODU Rutgers Auburn Tennessee Vanderbilt DePaul Middle Tenn. Pepperdine UCSB Alcorn St. Marsit Vanderbilt Georgia Texas A&M Navy Dayton Delaware UConn Marist Wagner Ga. Southern Central Mich Lipscomb MTSU Bradley Louisville	7 7 7 7 7 7 7 7 7 7 7 7 7 7 7 7 7 7 7	10 6 13 14 11 NR NR NR NR NR NR NR 12 19 NR 18 15 1 NR NR NR NR NR NR NR NR NR NR NR NR NR	H H A H H H N N N N N N N N H H H H H H	W W W W W W W W W W W W W W W W W W W	66-59 80-66 89-80 77-55 54-91 70-61 96-64 80-62 66-38 90-23 78-56 60-38 67-75 69-62 53-83 75-61 103-38 96-74 117-77 69-64	14 9 22 37 9 32 22 18 8 67 22 11 11 22 8 20 14 8 30 14 39 65 22 67 7 12
1/18/04 2/2/06 11/14/07 3/21/11 2/2/14 #15 (4-4) Date 2/6/82 2/28/84 11/27/84 3/14/99 2/1/07 1/19/12 3/30/13 2/19/15 #16 (4-10) Date 12/7/76 11/18/78 12/2/83 12/20/83 1/11/90 1/4/95 12/29/95 3/1/96 12/14/97 3/1/01 2/2/03 2/16/03 3/20/06	LSU Georgia GWash. UNC LSU Opponent Georgia Auburn Ohio State UCLA Vanderbilt Georgia Delaware Texas A&M Opponent Tennessee Miss. U,/W Ohio State Alabama LSU Florida Duke Auburn Auburn LSU So. Carolina Miss. State	NR 21 NR 11 13 UK 11 NR	14 14 14 14 15 15 15 15 15 15 15 15 16 16 16 16 16 16 16 16 16 16 16	A A N H H Site H N N H H H H N N H H N N H H A N N H H N N N H H N N N H A N N H N N N H A N N N H A A N N N N	L L W L L W L L W L L	57-91 65-76 74-86 63-56 Score P: 77-76 63-83 74-61 63-87 62-63 69-64 69-62 69-64 69-62 69-81 Score P: 57-82 76-81 (OT) 73-68 49-78 79-80 (OT) 63-55 54-73 43-58 68-67 57-72 46-49 46-96	1 34 11 12 7	2/14/89 1/7/90 12/10/93 2/13/94 1/3/99 2/27/00 1/4/01 1/20/08 1/10/13 #21 (2-1) Date 12/5/92 11/24/07 2/1/15 #22 (1-2) Date 2/4/95 1/28/96 2/10/96 #23 (2-5) Date 1/29/94 2/28/97 1/27/05 2/23/06 3/3/06 12/28/07	LSU Vanderbilt Western Ky. Alabama Florida Miss. State Auburn Auburn Texas A&M Opponent Connecticut Texas Georgia Opponent Arkansas Arkansas Auburn Opponent Auburn Arkansas Vanderbilt Vanderbilt Florida ODU	NR N	20 20 20 20 20 20 20 20 20 20 21 21 21 21 21 22 22 22 22 22 23 23 23 23 23 23 23 23	A A A H H A H H A H A H A H A H A H A H		72-86 70-79 77-82 (77-82 (82-96 63-77 46-63 40-73 65-62 Score 75-54 60-72 8-72 Score 61-75 60-71 67-73 55-72 88-77 71-62	Pt. Diff. 6 4 42 Pt. Diff. 6 4 42 Pt. Diff. 6 4 7 11 6 17 18 9	1/30/83 2/5/83 2/16/83 2/16/83 2/13/12 2/20/12 12/7/12 12/9/12 12/9/12 12/9/12 12/9/12 12/9/13 3/9/13 3/10/13 3/24/13 3/30/13 4/1/13 11/17/13 11/12/13 11/21/13 11/21/13 11/21/13 11/21/13 11/21/13 11/21/13 11/21/13 11/21/13	Georgia ODU Rutgers Auburn Tennessee Vanderbilt DePaul Middle Tenn. Pepperdine UCSB Alcorn St. Marsit Vanderbilt Georgia Texas A&M Navy Dayton Delaware UConn Marist Wagner Ga. Southern Central Mich Lipscomb MTSU Bradley Louisville	7 7 7 7 7 7 7 7 7 7 7 7 7 7 7 7 7 7 7	10 6 13 14 11 NR NR NR NR NR NR NR 12 19 NR 15 1 NR NR NR NR NR NR NR NR NR NR NR NR NR	H H A H H H H N N N N N N N N H H H H H	W W W W W W W W W W W W W W W W W W W	66-59 80-66 89-80 77-55 54-91 70-61 96-64 80-62 66-38 90-23 77-65 61-41 69-62 53-83 75-61 116-49 96-57 103-38 96-74 117-77 69-64	14 9 22 37 9 32 22 18 67 22 11 12 22 8 20 14 8 30 14 39 55 22 67 12 40 5
1/18/04 2/2/06 11/14/07 3/21/11 2/2/14 #15 (4-4) Date 2/6/82 2/28/84 11/27/84 3/14/99 2/1/07 1/19/12 3/30/13 2/19/15 #16 (4-10) Date 12/7/76 11/18/78 12/2/83 1/11/90 1/4/95 12/12/9/5 3/1/96 12/14/97 3/1/01 2/2/03 2/16/03 2/27/03	LSU Georgia GWash. UNC LSU Opponent Georgia Auburn Ohio State UCLA Vanderbilt Georgia Delaware Texas A&M Opponent Tennessee Miss. U./W Ohio State Alabama LSU Florida Duke Auburn Auburn LSU So. Carolina Miss. State So. Carolina	NR 21 NR 17 13 UK 11 NR	14 14 14 14 15 15 15 15 15 15 15 15 16 16 16 16 16 16 16 16 16 16 16 16	A A N H Site A A H N N H H N N A H H N N N H A A A A	L L W L L W L L W L L	57-91 65-76 74-86 63-56 Score P: 77-76 63-83 74-61 63-87 62-63 69-64 69-62 69-81 Score P: 57-82 76-81 (OT) 73-98 49-78 79-80 (OT) 63-55 54-73 43-58 68-67 57-72 46-49 46-96 51-97	1 34 11 12 7	2/14/89 1/7/90 12/10/93 2/13/94 1/3/99 2/27/00 1/4/01 1/20/08 1/10/13 #21 (2-1) Date 12/5/92 11/24/07 2/1/15 #22 (1-2) Date 2/4/95 1/28/96 2/10/96 #23 (2-5) Date 1/29/94 2/28/97 1/27/05 2/23/06 3/3/06 12/28/07 3/7/08	LSU Vanderbilt Western Ky. Alabama Florida Miss. State Auburn Auburn Texas A&M Opponent Connecticut Texas Georgia Opponent Arkansas Arkansas Auburn Opponent Auburn Arkansas Vanderbilt Vanderbilt Florida ODU	NR NR NR NR NR NR NR NR 10 UK NR	20 20 20 20 20 20 20 20 20 20 21 21 21 21 21 22 22 22 22 22 23 23 23 23 23 23 23 23	A A A A H H A A H H A A H H A A H H A A H H A A H H A A H H A A M A A M A A M A A M A A M A M	W/L W W W/L W L W L W L W U U W U W W U W	72-86 70-79 77-82 (77-82 (63-77 46-63 40-73 40-73 62-55 65-62 Score 75-54 60-72 8-72 Score 61-75 60-71 67-73 88-70 71-62 57-50	Pt. Diff. 6 4 42 Pt. Diff. 6 4 42 Pt. Diff. 6 4 7 11 6 17 18 9	1/30/83 2/5/83 2/16/83 2/16/83 2/13/12 2/20/12 12/7/12 12/9/12 12/9/12 12/21/12 12/21/12 12/28/12 12/30/12 3/8/13 3/9/13 3/10/13 3/26/13 3/30/13 4/1/13 11/8/13 11/10/13 11/17/13 11/21/13 11/21/13 11/21/13 11/21/13 #8 (5-5) Date 1/20/82 2/20/83	Georgia ODU Rutgers Auburn Tennessee Vanderbilt DePaul Middle Tenn. Pepperdine UCSB Alcorn St. Marsit Georgia Texas A&M Navy Dayton Delaware UConn Marist Wagner Ga. Southern Central Mich Lipscomb MTSU Bradley Louisville Opponent ODU Georgia	7 7 7 7 7 7 7 7 7 7 7 7 7 7 7 7 7 7 7	10 6 13 14 11 NR NR NR NR NR NR NR 12 19 NR 15 1 NR NR NR NR NR NR NR NR NR NR NR NR NR	H H A H H H A A H H H H H H N N N N N N	W W W W W W W W W W W W W W W W W W W	66-59 80-66 89-80 77-55 54-91 70-61 96-64 80-62 66-38 90-23 78-56 60-38 67-75 61-41 96-62 53-83 75-61 96-57 4116-49 84-72 69-64 84-72 69-64 84-72 69-64 84-72 69-64 84-72 69-64 84-72 69-64 84-72 69-64 84-72 69-64	14 9 22 37 9 32 22 18 67 22 11 22 8 20 14 30 14 39 65 22 67 12 40 5
1/18/04 2/2/06 11/14/07 3/21/11 2/2/14 #15 (4-4) Date 2/6/82 2/28/84 11/27/84 3/14/99 2/1/07 1/19/12 3/30/13 2/19/15 #16 (4-10) Date 12/7/76 11/18/78 12/2/83 12/20/83 1/11/90 1/4/95 12/29/95 3/1/96 12/14/97 3/1/01 2/2/03 2/16/03 3/20/06	LSU Georgia GWash. UNC LSU Opponent Georgia Auburn Ohio State UCLA Vanderbilt Georgia Delaware Texas A&M Opponent Tennessee Miss. U./W Ohio State Alabama LSU Florida Duke Auburn Auburn LSU So. Carolina Miss. State So. Carolina Miss. State So. Carolina Michigan St	NR 21 NR 17 13 13 UK 11 NR	14 14 14 14 15 15 15 15 15 15 15 15 16 16 16 16 16 16 16 16 16 16 16 16 16	A A N H Site A A H N N H H N N N H H N N N H A A N N N N	L L W L L W L L L W L L	57-91 65-76 74-86 63-87 77-76 63-83 74-61 63-87 62-63 69-64 69-62 69-81 Score P: 57-82 76-81 (OT) 73-68 79-80 (OT) 63-55 54-73 43-58 63-67 57-72 46-49 46-96 51-97 63-67	1 34 11 12 7 7 12 15 5 5 5 29 1 8 19 15 3 50 46 4	2/14/89 1/7/90 12/10/93 2/13/94 1/3/99 2/27/00 1/4/01 1/20/08 1/10/13 #21 (2-1) Date 12/5/92 11/24/07 2/1/15 #22 (1-2) Date 2/4/95 1/28/96 2/10/96 #23 (2-5) Date 1/29/94 2/28/97 1/27/05 2/23/06 3/3/06 12/28/07 3/7/08	LSU Vanderbilt Western Ky. Alabama Florida Miss. State Auburn Auburn Texas A&M Opponent Connecticut Texas Georgia Opponent Arkansas Auburn Auburn Arkansas Vanderbilt Vanderbilt Florida ODU Georgia	NR NR NR NR NR NR NR NR 10 UK NR	20 20 20 20 20 20 20 20 20 21 21 21 21 22 22 22 22 23 23 23 23 23 23 23 23 23	A A A A H H A A H H A A H H A A H H A A H H A A H H A A H H A A M A A M A A M A A M A A M A M	W/L W W W/L W L W L W L W U U W U W W U W	72-86 70-79 77-82 (77-82 (63-77 46-63 40-73 40-73 62-55 65-62 Score 75-54 60-72 8-72 Score 61-75 60-71 67-73 88-70 71-62 57-50	14 9 9 OT) 5 14 14 17 33 7 3 Pt. Diff 6 4 42 Pt. Diff 10 11 11 11 11 11 11 11 11 11 11 11 11	1/30/83 2/5/83 2/16/83 2/16/83 2/13/12 2/20/12 12/7/12 12/9/12 12/18/12 12/28/12 12/28/12 12/30/13 3/10/13 3/26/13 3/30/13 4/1/13 11/10/13 11/13/13 11/21/13	Georgia ODU Rutgers Auburn Tennessee Vanderbilt DePaul Middle Tenn. Pepperdine UCSB Alcorn St. Marsit Vanderbilt Georgia Texas A&M Navy Dayton Delaware UConn Marist Wagner Ga. Southern Central Mich Lipscomb MTSU Bradley Louisville Opponent ODU Georgia Murray State	7 7 7 7 7 7 7 7 7 7 7 7 7 7 7 7 7 7 7	10 6 13 14 11 NR NR NR NR NR NR NR 12 19 NR 18 15 1 NR	H H A H H A A H N N N N N N N N N N N N	W W W W W W W W W W W W W W W W W W W	66-59 80-66 89-80 77-55 54-91 70-61 96-64 80-62 66-38 90-23 67-75 60-65 60-38 67-75 103-38 96-74 117-77 69-64 Score 68-91 81-99 91-59	14 9 22 37 9 32 22 18 28 67 22 11 22 8 20 14 8 30 14 39 65 22 67 12 40 5
1/18/04 2/2/06 11/14/07 3/21/11 2/2/14 #15 (4-4) Date 2/6/82 2/28/84 11/27/84 3/14/99 2/1/07 1/19/12 3/30/13 2/19/15 #16 (4-10) Date 12/7/76 11/18/78 12/2/83 12/20/83 1/11/90 1/4/95 12/29/95 3/1/96 12/14/97 3/1/01 2/2/03 2/16/03 2/27/03 3/20/06 2/14/13	LSU Georgia GWash. UNC LSU Opponent Georgia Auburn Ohio State UCLA Vanderbilt Georgia Delaware Texas A&M Opponent Tennessee Miss. U./W Ohio State Alabama LSU Florida Duke Auburn Auburn LSU So. Carolina Miss. State So. Carolina Michigan St So. Carolina	NR 21 NR 17 13 UK 11 NR	14 14 14 14 15 15 15 15 15 15 15 15 16 16 16 16 16 16 16 16 16 16 16 16 16	A A N H H A A N H H A A A N H A A N H A A N H A A N H A A N H A A N H A A N H A A N H A A N H H A A A N H H A A N H H A A N H H A A N H H A A N H H A A N H H A A N H H A A N H H A A N H H A A N H H A A N H H A A N H H A A N H H A A N H H A A N H H A A N H H A A N H H A A N H H A A N H H A A A N H H A A N H H A A N H H A A N H H A A N H H A A N H H A A N H H A A N H A A N H H A A N H A	L L W W L L L L L L	57-91 65-76 74-86 63-56 Score P 77-76 63-83 74-61 63-87 69-64 69-62 69-81 Score P 57-82 79-80 (OT) 63-55 54-73 43-58 68-67 57-72 46-49 46-96 63-67 78-74	1 34 11 12 7 7 12 13 15 15 15 15 15 15 15 15 15 15 15 15 15	2/14/89 1/7/90 12/10/93 2/13/94 1/3/99 2/27/00 1/4/01 1/20/08 1/10/13 #21 (2-1) Date 12/5/92 11/24/07 2/1/15 #22 (1-2) Date 2/4/95 1/28/96 2/10/96 #23 (2-5) Date 1/29/94 2/28/97 1/27/05 2/23/06 3/3/06 12/28/07 3/7/08	LSU Vanderbilt Western Ky. Alabama Florida Miss. State Auburn Auburn Texas A&M Opponent Connecticut Texas Georgia Opponent Arkansas Arkansas Auburn Opponent Auburn Copponent Auburn Opponent Auburn Opponent Auburn Opponent Auburn Arkansas Vanderbilt Vanderbilt Florida ODU Georgia	NR NR NR NR NR NR NR NR 10 UK NR	20 20 20 20 20 20 20 20 21 21 21 21 22 22 22 22 23 23 23 23 23 23 23 23 23	A A A H H A H H A H A H A H A H A H A H		72-86 70-79 77-82 (77-82 (82-96 63-77 46-63 40-73 65-62 565-62 Score 75-54 60-72 8-72 Score 61-75 60-71 67-73 58-72 71-62 57-50 Score	Pt. Diff. 14 17 33 7 3 Pt. Diff. 6 4 42 Pt. Diff. 16 11 6 17 18 9 7	1/30/83 2/5/83 2/16/83 2/16/83 2/13/12 2/20/12 12/7/12 12/9/12 12/18/12 12/21/12 12/28/12 12/30/12 3/8/13 3/9/13 3/10/13 3/26/13 3/30/13 4/1/13 11/8/13 11/13/13 11/17/13 11/21/13 11/21/13 11/27/13 12/1/13 #8 (5-5) Date 1/20/82 2/20/83 11/26/10 11/27/10	Georgia ODU Rutgers Auburn Tennessee Vanderbilt DePaul Middle Tenn. Pepperdine UCSB Alcorn St. Marsit Vanderbilt Georgia Texas A&M Navy Dayton Delaware UConn Marist Wagner Ga. Southern Central Mich Lipscomb MTSU Bradley Louisville ODU Georgia Murray State SMU	7 7 7 7 7 7 7 7 7 7 7 7 7 7 7 7 7 7 7	10 6 13 14 11 NR NR NR NR NR NR NR 12 19 NR	H H A H H A H H N N N N N N H H H A A H H H A A H H A A H H A A H H A	W W W W W W W W W W W W W W W W W W W	66-59 80-66 89-80 77-55 54-91 70-61 96-64 80-62 66-38 90-23 78-56 60-38 67-75 69-62 53-83 96-74 17-77 69-64 84-72 117-77 69-64 81-99 79-60	14 9 22 37 9 32 22 18 8 28 67 22 11 12 8 20 14 8 30 14 39 65 22 67 7 22 40 5
1/18/04 2/2/06 11/14/07 3/21/11 2/2/14 #15 (4-4) Date 2/6/82 2/28/84 11/27/84 3/14/99 2/1/07 1/19/12 3/30/13 2/19/15 #16 (4-10) Date 12/7/76 11/18/78 12/2/83 12/20/83 1/11/90 1/4/95 12/29/95 3/1/96 12/14/97 3/1/01 2/2/03 2/16/03 2/27/03 3/20/06 2/14/13	LSU Georgia GWash. UNC LSU Opponent Georgia Auburn Ohio State UCLA Vanderbilt Georgia Delaware Texas A&M Opponent Tennessee Miss. U./W Ohio State Alabama LSU Florida Duke Auburn Auburn LSU So. Carolina Miss. State So. Carolina Michigan St So. Carolina	NR 21 NR 17 13 UK 11 NR	14 14 14 14 15 15 15 15 15 15 15 15 16 16 16 16 16 16 16 16 16 16 16 16 16	A A N H H A A N H H A A A N H A A N H A A N H A A N H A A N H A A N H A A N H A A N H A A N H H A A A N H H A A N H H A A N H H A A N H H A A N H H A A N H H A A N H H A A N H H A A N H H A A N H H A A N H H A A N H H A A N H H A A N H H A A N H H A A N H H A A N H H A A N H H A A N H H A A A N H H A A N H H A A N H H A A N H H A A N H H A A N H H A A N H H A A N H A A N H H A A N H A	L L W W L L L L L L	57-91 65-76 74-86 63-56 Score P 77-76 63-83 74-61 63-87 69-64 69-62 69-81 Score P 57-82 79-80 (OT) 63-55 54-73 43-58 68-67 57-72 46-49 46-96 63-67 78-74	1 34 11 12 7 7 12 13 15 15 15 15 15 15 15 15 15 15 15 15 15	2/14/89 1/7/90 12/10/93 2/13/94 1/3/99 2/27/00 1/4/01 1/20/08 1/10/13 #21 (2-1) Date 12/5/92 11/24/07 2/1/15 #22 (1-2) Date 2/4/95 1/28/96 2/10/96 #23 (2-5) Date 1/29/94 2/28/97 1/27/05 2/23/06 3/3/06 12/28/07 3/7/08	LSU Vanderbilt Western Ky. Alabama Florida Miss. State Auburn Texas A&M Opponent Connecticut Texas Georgia Opponent Arkansas Arkansas Auburn Arkansas Vanderbilt Vanderbilt Florida ODU Georgia	NR N	20 20 20 20 20 20 20 20 20 21 21 21 21 22 22 22 22 23 23 23 23 23 23 23 23 23	A A A A H H A A H H A A H A A H A A H A A H A A M A A Site A N N H A A N N H	W/L W W W/L W U W U W U W U U W U U U U U U U U U	72-86 70-79 77-82 (63-77 46-63 40-73 62-55 65-62 Score 75-54 60-72 8-72 Score 167-73 55-72 88-70 55-72 87-70 55-72 87-70 55-72 87-70 72-78	14 9 0T) 5 14 14 17 33 7 3 Pt. Diff. 6 4 42 Pt. Diff. 11 6 17 18 9 7	1/30/83 2/5/83 2/16/83 2/16/83 2/13/12 2/20/12 12/7/12 12/9/12 12/9/12 12/9/12 12/9/12 12/9/12 12/9/13 3/9/13 3/10/13 3/26/13 3/30/13 4/1/13 11/17/13 11/17/13 11/17/13 11/21/13 11/21/13 #8 (5-5) Date 1/20/82 2/20/83 11/26/10 11/27/10 12/18/11 1/12/12	Georgia ODU Rutgers Auburn Tennessee Vanderbilt DePaul Middle Tenn. Pepperdine UCSB Alcorn St. Marsit Vanderbilt Georgia Texas A&M Navy Dayton Delaware UConn Marist Wagner Ga. Southern Central Mich Lipscomb MTSU Bradley Louisville Opponent ODU Georgia Murray State SMU Notre Dame	7 7 7 7 7 7 7 7 7 7 7 7 7 7 7 7 7 7 7	10 6 13 14 11 NR NR NR NR NR NR NR NR 12 19 NR 18 15 1 NR	H H A H H H N N N N N N N N A H H H A A H H A A A A	W W W W W W W W W W W W W W W W W W W	66-59 80-66 89-80 77-55 54-91 70-61 96-64 80-62 66-38 90-23 76-65 60-38 67-75 61-41 69-62 53-83 75-61 116-49 117-77 69-64 Score 68-91 81-99 91-59 79-90 79-90 83-92	14 9 22 37 9 32 22 18 28 67 22 11 22 8 20 14 48 30 14 39 65 22 67 12 40 5
1/18/04 2/2/06 11/14/07 3/21/11 2/2/14 #15 (4-4) Date 2/6/82 2/28/84 11/27/84 3/14/99 2/1/07 1/19/12 3/30/13 2/19/15 #16 (4-10) Date 12/7/76 11/18/78 12/2/83 12/20/83 1/11/90 1/4/95 12/19/95 3/1/96 12/14/97 3/1/01 2/2/03 2/16/03 2/27/03 3/20/06 2/14/13 2/23/14	LSU Georgia GWash. UNC LSU Opponent Georgia Auburn Ohio State UCLA Vanderbilt Georgia Delaware Texas A&M Opponent Tennessee Miss. U./W Ohio State Alabama LSU Florida Duke Auburn Auburn LSU So. Carolina Miss. State So. Carolina Michigan St So. Carolina	NR 21 NR 17 13 UK 11 NR NR NR 6 7 11 UK 18 NR	14 14 14 14 15 15 15 15 15 15 15 15 16 16 16 16 16 16 16 16 16 16 16 16 16	A A N H Site A A H N N H N N N H A A N N H A A N N H A A A N N H A A A A	L L W W L L L L L L	57-91 65-76 74-86 63-56 Score P: 77-76 63-83 74-61 63-87 62-63 69-64 69-62 69-81 Score P: 57-82 76-81 (OT) 73-68 79-80 (OT) 63-55 54-73 43-58 68-67 57-72 46-49 46-96 51-97 63-67 78-74 83-74	1 34 11 12 7 7 12 15 5 5 5 29 1 8 19 15 3 500 46 4 4 9 9	2/14/89 1/7/90 12/10/93 2/13/94 1/3/99 2/27/00 1/4/01 1/20/08 1/10/13 #21 (2-1) Date 12/5/92 11/24/07 2/1/15 #22 (1-2) Date 2/4/95 1/28/96 2/10/96 #23 (2-5) Date 1/29/94 2/28/97 1/27/05 2/23/06 3/3/06 12/28/07 3/7/08 #24 (2-5) Date 2/1/92 12/5/95 11/28/01	LSU Vanderbilt Western Ky. Alabama Florida Miss. State Auburn Auburn Texas A&M Opponent Connecticut Texas Georgia Opponent Arkansas Arkansas Auburn Arkansas Vanderbilt Florida ODU Georgia Opponent Alabama Western Ky. UNC	NR N	20 20 20 20 20 20 20 20 20 21 21 21 21 22 22 22 23 23 23 23 23 23 23 23 23 23	A A A A H H H A H H H Site A A N H H A A N H H A A N H H A A N H A A N H A A N H A A N A A A A	W/L W W W W U U U U U U U U U U U U U U U	72-86 70-79 77-82 (77-82 (82-96 63-77 46-63 40-73 40-73 8-72 Score 75-54 60-72 8-72 Score 61-75 60-71 67-73 88-70 71-62 57-50 Score 61-81 64-102	14 9 OT) 5 14 14 17 33 7 3 Pt. Diff. 6 4 42 Pt. Diff. 11 6 17 18 9 7 Pt. Diff. 6 20 38	1/30/83 2/5/83 2/16/83 2/16/83 2/13/12 2/20/12 12/7/12 12/9/12 12/18/12 12/28/12 12/28/12 12/30/13 3/10/13 3/26/13 3/30/13 4/1/13 11/10/13 11/13/13 11/21/13	Georgia ODU Rutgers Auburn Tennessee Vanderbilt DePaul Middle Tenn. Pepperdine UCSB Alcorn St. Marsit Vanderbilt Georgia Texas A&M Navy Dayton Delaware UConn Marist Wagner Ga. Southern Central Mich Lipscomb MTSU Bradley Louisville OPU Georgia Murray State SMU Notre Dame Tennessee LSU	7 7 7 7 7 7 7 7 7 7 7 7 7 7 7 7 7 7 7	10 6 13 14 11 NR NR NR NR NR NR NR 12 19 NR 18 15 1 NR NR NR NR NR NR NR NR NR NR NR NR NR	H H A H H H N N N N N N N A A H H A A H H A A H H A A H H H A A H H H A A A N A A A H H A A A H A A A B A A A H B A A A B A A B B B B	W W W W W W W W W W W W W W W W W W W	66-59 80-66 89-80 77-55 54-91 70-61 96-64 80-62 66-38 90-23 67-75 60-65 60-38 67-75 103-38 96-74 117-77 69-64 Score 68-91 83-92 91-59 79-60 72-77	14 9 22 37 9 32 22 18 28 67 22 11 22 8 20 14 8 30 14 39 65 22 67 12 40 5
1/18/04 2/2/06 11/14/07 3/21/11 2/2/14 #15 (4-4) Date 2/6/82 2/28/84 11/27/84 3/14/99 2/1/07 1/19/12 3/30/13 2/19/15 #16 (4-10) Date 12/7/76 11/18/78 12/2/83 12/20/83 1/11/90 1/4/95 12/29/95 3/1/96 12/14/97 3/1/01 2/2/03 2/16/03 2/27/03 3/20/06 2/14/13 2/23/14 #17 (6-5) Date	Copponent Copponent	NR 21 NR 17 13 UK 11 NR	14 14 14 14 15 15 15 15 15 15 15 15 16 16 16 16 16 16 16 16 16 16 16 16 16	A A N H A A N H A A N N H A A Site	L L W L L W L L L W L L	57-91 65-76 74-86 63-56 Score P 77-76 63-83 74-61 63-87 69-64 69-62 69-81 Score P 57-82 76-81 (OT) 73-68 49-78 79-80 (OT) 63-55 54-73 43-58 68-67 57-72 46-49 46-96 51-97 63-67 78-74 83-74	1 34 11 12 7 7 12 13 15 5 5 19 15 1 15 3 50 46 4 4 9 15 15 15 15 15 15 15 15 15 15 15 15 15	2/14/89 1/7/90 12/10/93 2/13/94 1/3/99 2/27/00 1/4/01 1/20/08 1/10/13 #21 (2-1) Date 12/5/92 11/24/07 2/1/15 #22 (1-2) Date 2/4/95 1/28/96 2/10/96 #23 (2-5) Date 1/29/94 2/28/97 1/27/05 2/23/06 3/3/06 12/28/07 3/7/08 #24 (2-5) Date 2/1/92 11/5/95 11/28/01 11/26/03	LSU Vanderbilt Western Ky. Alabama Florida Miss. State Auburn Auburn Texas A&M Opponent Connecticut Texas Georgia Opponent Arkansas Arkansas Auburn Opponent Auburn Arkansas Vanderbilt Vanderbilt Vanderbilt Florida ODU Georgia Opponent Alabama Western Ky. UNC Georgia	NR NR NR NR NR NR NR 10 UK NR	20 20 20 20 20 20 20 20 20 21 21 21 21 21 22 22 22 22 22 22 22 22	A A A A H H A A H H A A H H A A H H A A H H A A H H A A N H A A A A		72-86 70-79 77-82 (77-82 (82-96 63-77 46-63 40-73 62-55 65-62 Score 75-54 60-72 8-72 Score 61-75 60-71 67-73 55-72 71-62 57-50 Score 72-78 61-81 61-81 64-102 59-71	Pt. Diff. 14 17 33 7 3 Pt. Diff. 6 4 42 Pt. Diff. 6 17 18 9 7 Pt. Diff. 6 20 38 13	1/30/83 2/5/83 2/16/83 2/16/83 2/13/12 2/20/12 12/7/12 12/9/12 12/18/12 12/28/12 12/28/12 12/30/13 3/9/13 3/10/13 3/26/13 3/30/13 4/1/13 11/10/13 11/13/13 11/21/13 11/21/13 11/27/13 11/27/13 12/1/13 #8 (5-5) Date 1/20/82 2/20/83 11/26/10 11/27/10 12/18/11 1/12/12 12/12/12	Georgia ODU Rutgers Auburn Tennessee Vanderbilt DePaul Middle Tenn. Pepperdine UCSB Alcorn St. Marsit Vanderbilt Georgia Texas A&M Navy Dayton Delaware UConn Marist Wagner Ga. Southern Central Mich Lipscomb MTSU Bradley Louisville Opponent ODU Georgia Murray State SMU Notre Dame Tennessee LSU Middle Tenn.	7 7 7 7 7 7 7 7 7 7 7 7 7 7 7 7 7 7 7	10 6 13 14 11 NR NR NR NR NR NR 12 19 NR	H H A H H H N N N N N N N N N N N N N N	W W W W W W W W W W W W W W W W W W W	66-59 80-66 89-80 77-55 54-91 70-61 96-64 80-62 66-38 90-23 78-56 60-38 67-75 69-62 53-83 96-74 103-38 96-74 117-77 69-64 81-99 79-60 83-92 61-60 83-92 61-60 83-92 61-60 72-77 78-62	14 9 22 37 9 32 22 18 8 28 67 22 11 11 22 8 30 14 39 65 22 67 12 40 5 Pt. Diff. 23 18 38 39 19 9 1 5 16
1/18/04 2/2/06 11/14/07 3/21/11 2/2/14 #15 (4-4) Date 2/6/82 2/28/84 11/27/84 3/14/99 2/1/07 1/19/12 3/30/13 2/19/15 #16 (4-10) Date 12/7/76 11/18/78 12/2/83 12/20/83 1/11/90 12/14/97 3/10/10 2/2/03 2/16/03 2/27/03 3/20/06 2/14/13 2/23/14 #17 (6-5) Date 1/15/78	LSU Georgia GWash. UNC LSU Opponent Georgia Auburn Ohio State UCLA Vanderbilt Georgia Delaware Texas A&M Opponent Tennessee Miss. U./W Ohio State Alabama LSU Florida Duke Auburn Auburn LSU So. Carolina Miss. State So. Carolina Michigan St So. Carolina Texas A&M	NR 21 NR 17 13 13 UK 11 NR	14 14 14 14 15 15 15 15 15 15 15 15 16 16 16 16 16 16 16 16 16 16 16 16 16	A A N H H A A N H H A A N H H A A N H H A A N	W/I	57-91 65-76 74-86 63-56 Score P: 77-76 63-83 74-61 63-87 74-61 63-87 69-62 69-64 69-62 69-81 Score P: 57-82 76-81 (OT) 73-68 49-78 79-80 (OT) 63-55 54-73 43-58 68-67 79-80 63-67 78-74 83-74	1 34 11 12 7 7 12 15 5 5 5 29 1 8 19 15 1 15 3 50 46 4 9 9 15 Diff. 1 10 10 10 10 10 10 10 10 10 10 10 10 1	2/14/89 1/7/90 12/10/93 2/13/94 1/3/99 2/27/00 1/4/01 1/20/08 1/10/13 #21 (2-1) Date 12/5/92 11/24/07 2/1/15 #22 (1-2) Date 2/4/95 1/28/96 2/10/96 #23 (2-5) Date 1/29/94 2/28/97 1/27/05 2/23/06 3/3/06 12/28/07 3/7/08 #24 (2-5) Date 2/1/92 12/5/95 11/28/01 1/26/03 2/8/04	LSU Vanderbilt Western Ky. Alabama Florida Miss. State Auburn Texas A&M Opponent Connecticut Texas Georgia Opponent Arkansas Arkansas Auburn Arkansas Vanderbilt Vanderbilt Florida ODU Georgia Opponent Alabama Western Ky. UNC Georgia Florida	NR NR NR NR NR NR NR 10 UK NR	20 20 20 20 20 20 20 20 20 21 21 21 21 21 22 22 22 22 23 23 23 23 23 23 23 23 23	A A A A H H A A H H A A H A A A A A A A		72-86 70-79 77-82 (77-82 (82-96 63-77 46-63 40-73 62-55 65-62 8-72 8-72 Score 69-65 46-88 Score 75-72 88-70 88-70 97-73 87-76 61-75 60-71 67-73 55-72 88-70 61-81 64-102 57-50	14 9 9 OT) 5 14 14 17 33 7 3 Pt. Diff. 6 4 42 Pt. Diff. 11 6 17 18 9 7 Pt. Diff. 6 20 38 13 20	1/30/83 2/5/83 2/16/83 2/16/83 2/13/12 2/20/12 12/7/12 12/9/12 12/18/12 12/21/12 12/28/12 12/38/13 3/9/13 3/9/13 3/10/13 3/24/13 3/26/13 3/30/13 4/1/13 11/17/13 11/17/13 11/21/13 11/21/13 11/27/13 12/1/13 #8 (5-5) Date 1/20/82 2/20/83 11/26/10 11/27/10 12/18/11 1/11/12 2/24/13 12/12/14	Georgia ODU Rutgers Auburn Tennessee Vanderbilt DePaul Middle Tenn. Pepperdine UCSB Alcorn St. Marsit Vanderbilt Georgia Texas A&M Navy Dayton Delaware UConn Marist Wagner Ga. Southern Central Mich Lipscomb MTSU Bradley Louisville Opponent ODU Georgia Murray State SMU Notre Dame Tennessee LSU Middle Tenn. Belmont	7 7 7 7 7 7 7 7 7 7 7 7 7 7 7 7 7 7 7	10 6 13 14 11 NR NR NR NR NR NR NR 12 19 NR 15 1 NR	H H A H H H H H H H H H H H H H H H H H	W W W W W W W W W W W W W W W W W W W	66-59 80-66 89-80 77-55 54-91 70-61 96-64 80-62 66-38 90-23 76-65 60-38 67-75 69-62 53-83 76-57 103-38 96-74 116-49 117-77 69-64 Score 68-91 81-99 91-59 79-60 83-92 61-60 77-77 77-76	14 9 22 37 9 32 22 18 28 67 22 11 22 8 20 14 4 8 30 14 39 65 22 67 12 40 5 Pt. Diff. 23 18 32 19 9 1 5 16 16
1/18/04 2/2/06 11/14/07 3/21/11 2/2/14 #15 (4-4) Date 2/6/82 2/28/84 11/27/84 3/14/99 2/1/07 1/19/12 3/30/13 2/19/15 #16 (4-10) Date 12/7/76 11/18/78 12/2/83 12/20/83 1/11/90 1/4/95 12/29/95 3/1/96 12/14/97 3/1/01 2/2/03 2/16/03 2/27/03 3/20/06 2/14/13 2/23/14 #17 (6-5) Date	Copponent Copponent	NR 21 NR 17 13 UK 11 NR	14 14 14 14 15 15 15 15 15 15 15 15 16 16 16 16 16 16 16 16 16 16 16 16 16	A A N H A A N H A A N N H A A Site	W/L W W W U W U U U U U U U U	57-91 65-76 74-86 63-56 Score P 77-76 63-83 74-61 63-87 69-64 69-62 69-81 Score P 57-82 76-81 (OT) 73-68 49-78 79-80 (OT) 63-55 54-73 43-58 68-67 57-72 46-49 46-96 51-97 63-67 78-74 83-74	1 34 11 12 7 7 12 13 15 5 5 19 15 1 15 3 50 46 4 4 9 15 15 15 15 15 15 15 15 15 15 15 15 15	2/14/89 1/7/90 12/10/93 2/13/94 1/3/99 2/27/00 1/4/01 1/20/08 1/10/13 #21 (2-1) Date 12/5/92 11/24/07 2/1/15 #22 (1-2) Date 2/4/95 1/28/96 2/10/96 #23 (2-5) Date 1/29/94 2/28/97 1/27/05 2/23/06 3/3/06 12/28/07 3/7/08 #24 (2-5) Date 2/1/92 11/5/95 11/28/01 11/26/03	LSU Vanderbilt Western Ky. Alabama Florida Miss. State Auburn Auburn Texas A&M Opponent Connecticut Texas Georgia Opponent Arkansas Arkansas Auburn Opponent Auburn Arkansas Vanderbilt Vanderbilt Vanderbilt Florida ODU Georgia Opponent Alabama Western Ky. UNC Georgia	NR NR NR NR NR NR NR 10 UK NR	20 20 20 20 20 20 20 20 20 21 21 21 21 21 22 22 22 22 22 22 22 22	A A A A H H A A H H A A H H A A H H A A H H A A H H A A N H A A A A		72-86 70-79 77-82 (77-82 (82-96 63-77 46-63 40-73 62-55 65-62 Score 75-54 60-72 8-72 Score 61-75 60-71 67-73 55-72 71-62 57-50 Score 72-78 61-81 61-81 64-102 59-71	Pt. Diff. 14 17 33 7 3 Pt. Diff. 6 4 42 Pt. Diff. 6 17 18 9 7 Pt. Diff. 6 20 38 13	1/30/83 2/5/83 2/16/83 2/16/83 2/13/12 2/20/12 12/7/12 12/9/12 12/18/12 12/28/12 12/28/12 12/30/13 3/9/13 3/10/13 3/26/13 3/30/13 4/1/13 11/10/13 11/13/13 11/21/13 11/21/13 11/27/13 11/27/13 12/1/13 #8 (5-5) Date 1/20/82 2/20/83 11/26/10 11/27/10 12/18/11 1/12/12 12/12/12	Georgia ODU Rutgers Auburn Tennessee Vanderbilt DePaul Middle Tenn. Pepperdine UCSB Alcorn St. Marsit Vanderbilt Georgia Texas A&M Navy Dayton Delaware UConn Marist Wagner Ga. Southern Central Mich Lipscomb MTSU Bradley Louisville Opponent ODU Georgia Murray State SMU Notre Dame Tennessee LSU Middle Tenn.	7 7 7 7 7 7 7 7 7 7 7 7 7 7 7 7 7 7 7	10 6 13 14 11 NR NR NR NR NR NR 12 19 NR	H H A H H H N N N N N N N N N N N N N N	W W W W W W W W W W W W W W W W W W W	66-59 80-66 89-80 77-55 54-91 70-61 96-64 80-62 66-38 90-23 78-56 60-38 67-75 69-62 53-83 96-74 103-38 96-74 117-77 69-64 81-99 79-60 83-92 61-60 83-92 61-60 83-92 77-77 78-62	14 9 22 37 9 32 22 18 8 28 67 22 11 11 22 8 20 14 8 30 14 39 9 65 22 67 7 12 40 5



RECORDS VS. RANKED OPPONENTS

#9 (14-4) Date	Opponent	UK	Орр.	Site	W/L	Score Pt.	Diff.
1/24/81	So. Carolina	9	13	Н	W	70-65 (OT)	5
11/12/10	Morehead St.		Н	W	82-4		34
11/14/10	Miami (Ohio)	9	NR	Α	W	84-71	13
11/21/10	Notre Dame	9	12	Н	W	81-76	5
1/15/12	So. Carolina	9	24	Α	W	66-58	8
11/25/12	USC Upstate	9	NR	Н	W	100-34	66
11/28/12	Miami (Ohio)	9	NR	Н	W	92-53	39
12/2/12	Louisville	9	7	Α	W	48-47	1
2/3/13	Georgia	9	13	Н	Ĺ	71-75	4
2/14/13	So. Carolina	9	16	Н	W	78-74	4
2/18/13	Texas A&M	9	11	Α	W	70-66	4
1/9/14	So. Carolina	9	10	Α	L	59-68	9
1/12/14	Missouri	9	NR	Н	W	80-69	11
1/23/14	Alabama	9	NR	Н	Ĺ	55-57	2
1/26/14	Arkansas	9	NR	W	W	68-58	10
11/27/14	Illinois	9	NR	N	L	71-77	6
11/28/14	Oklahoma	9	NR	N	W	92-88 (OT)	4
11/29/14	So. Florida	9	NR	N	W	61-57	4
11,23,1.	50.1101144	,			•	010,	
#10 (13-9)							
Date	Opponent	UK	Орр.	Site	W/L	Score Pt.	Diff.
2/6/81	Tennessee	10	11	A	L VV/L	65-81	16
3/10/81	N.C. State	10	14	Н	W	75-74 (OT)	10
1/4/11	Duke	10	3	A	L	48-54	6
1/4/11 1/6/11	Arkansas	10	25	A	L	46-54 67-78	11
1/9/11	Georgia	10	NR	Н	L	59-61	2
1/9/11 12/8/11	Duke	10	6	Н	W	72-65	7
	Arkansas		NR	A	W		6
2/7/13	Vanderbilt	10 10	NR NR	A	W	80-74 (OT) 75-53	22
2/10/13		10	NR NR	A	W		25
2/28/13 3/3/13	Ole Miss Tennessee	10	NK 8	A H	W	90-65 78-65	13
				А	W		
1/19/14	Auburn	10	NR			73-71	2
3/22/14	Wright St.	10	NR	H	W	106-60	46
3/24/14	Syracuse	10	NR	H	W	64-59	5
3/29/14	Baylor	10	5	N	L	72-90	18
1/8/15	Auburn	10	NR	H	W	78-57	21
1/11/15	So. Carolina	10	1	Α	L	60-68	8
1/15/15	Florida	10	NR	H	W	62-56	6
1/18/15	LSU	10	NR	A	L	79-84	5
1/25/15	Tennessee	10	6	Н	L	72-73	1
2/1/15	Georgia	10	21	Н	W	80-72	8
2/12/15	Miss. State	10	13	Н	W	92-90 (2OT)	2
2/15/15	Tennessee	10	6	Α	L	58-72	14
#11 (10-4)							
#11 (10-4) Date	Opponent	UK	Орр.	Site	W/L	Score Pt.	Diff.
1/31/82	Memphis St.	11	10	Н	L	69-70	1
2/6/82	Georgia	11	15	A	W	77-76	1
2/0/82 12/21/10	Ark. Pine-Bluff	11	NR	Н	W	107-35	72
	Middle Tenn.	11	NR	Н	W		9
12/29/10		11		Н		81-72	
12/30/10	UT Martin		NR		W	68-47	21
11/14/14	App. State	11	NR	H	W	111-74	37
11/17/14	Baylor Alabama	11	8 ND	H	W	74-64 79 66	10
1/2/15		11	NR	Α	w	78-66	12
1/1/15		11	NID			64 50	_
	Ole Miss	11	NR	Н	W	64-58	
2/8/15	Ole Miss Vanderbilt	11	NR	Α	W W	82-68	14
2/8/15 2/19/15	Ole Miss Vanderbilt Texas A&M	11 11	NR 15	A H	W W L	82-68 69-81	14 12
2/8/15 2/19/15 2/23/15	Ole Miss Vanderbilt Texas A&M Ole Miss	11 11 11	NR 15 NR	A H A	W W L L	82-68 69-81 59-67	14 12 8
2/8/15 2/19/15 2/23/15 3/20/15	Ole Miss Vanderbilt Texas A&M Ole Miss Tennessee St.	11 11 11 11	NR 15 NR NR	A H A H	W W L L	82-68 69-81 59-67 97-52	14 12 8 45
2/8/15 2/19/15 2/23/15 3/20/15	Ole Miss Vanderbilt Texas A&M Ole Miss	11 11 11	NR 15 NR	A H A	W W L L	82-68 69-81 59-67	6 14 12 8 45
1/4/15 2/8/15 2/19/15 2/23/15 3/20/15 3/22/15	Ole Miss Vanderbilt Texas A&M Ole Miss Tennessee St.	11 11 11 11	NR 15 NR NR	A H A H	W W L L	82-68 69-81 59-67 97-52	14 12 8 45
2/8/15 2/19/15 2/23/15 3/20/15 3/22/15 #12 (10-5)	Ole Miss Vanderbilt Texas A&M Ole Miss Tennessee St. Dayton	11 11 11 11 11	NR 15 NR NR NR	A H A H	W L L W	82-68 69-81 59-67 97-52 94-99	14 12 8 45 5
2/8/15 2/19/15 2/23/15 3/20/15 3/22/15 #12 (10-5) Date	Ole Miss Vanderbilt Texas A&M Ole Miss Tennessee St. Dayton	11 11 11 11 11	NR 15 NR NR NR	A H A H H	W L L W L	82-68 69-81 59-67 97-52 94-99	14 12 8 45 5
2/8/15 2/19/15 2/23/15 3/20/15 3/22/15 #12 (10-5) Date	Ole Miss Vanderbilt Texas A&M Ole Miss Tennessee St. Dayton Opponent N.C. State	11 11 11 11 11 11	NR 15 NR NR NR	A H A H H	W	82-68 69-81 59-67 97-52 94-99 Score Pt. 67-77	14 12 8 45 5 Diff.
2/8/15 2/19/15 2/23/15 3/20/15 3/22/15 #12 (10-5) Date 12/4/81 1/13/85	Ole Miss Vanderbilt Texas A&M Ole Miss Tennessee St. Dayton Opponent N.C. State ODU	11 11 11 11 11 11	NR 15 NR NR NR P	A H A H H H	W U L U L U L L L L L L L L L L L L L L	82-68 69-81 59-67 97-52 94-99 Score Pt. 67-77 63-64	14 12 8 45 5 Diff. 10
2/8/15 2/19/15 2/23/15 3/20/15 3/22/15 #12 (10-5) Date 12/4/81 1/13/85 12/4/11	Ole Miss Vanderbilt Texas A&M Ole Miss Tennessee St. Dayton Opponent N.C. State ODU Louisville	11 11 11 11 11 11 12 12 12	NR 15 NR NR NR 10	A H H H H	W W L L L L L W L L L W W M M M M M M M	82-68 69-81 59-67 97-52 94-99 Score Pt. 67-77 63-64 74-54	14 12 8 45 5 Diff. 10 1
2/8/15 2/19/15 2/23/15 3/20/15 3/22/15 #12 (10-5) Date 12/4/81 1/13/85 12/4/11 3/19/12	Ole Miss Vanderbilt Texas A&M Ole Miss Tennessee St. Dayton Opponent N.C. State ODU Louisville Green Bay	11 11 11 11 11 12 12 12 12	NR 15 NR NR NR 10 10	A H H H H N	W W L L L L W W	82-68 69-81 59-67 97-52 94-99 Score Pt. 67-77 63-64 74-54 65-62	144 122 8 45 5 Diff. 10 1 10 3
2/8/15 2/19/15 2/23/15 3/20/15 3/22/15 #12 (10-5) Date 12/4/81 1/13/85 12/4/11 3/19/12 3/25/12	Ole Miss Vanderbilt Texas A&M Ole Miss Tennessee St. Dayton Opponent N.C. State ODU Louisville Green Bay Gonzaga	11 11 11 11 11 11 12 12 12 12 12	NR 15 NR NR NR 15 NR NR NR NR 10 NR 10 NR	A H H H H Site A H H N N	W W L L L W W W W	82-68 69-81 59-67 97-52 94-99 Score Pt. 67-77 63-64 74-54 65-62 79-62	144 122 8 45 5 Diff. 100 1 10 3 17
2/8/15 2/19/15 2/23/15 3/20/15 3/22/15 #12 (10-5) Date 12/4/81 1/13/85 12/4/11 3/19/12 3/25/12	Ole Miss Vanderbilt Texas A&M Ole Miss Tennessee St. Dayton Opponent N.C. State ODU Louisville Gonzaga UConn	11 11 11 11 11 11 12 12 12 12 12 12	NR 15 NR NR NR 10 10 10 NR 3	A H H H H N N N	W W L L W W W W L	82-68 69-81 59-67 97-52 94-99 Score Pt. 67-77 63-64 74-54 65-62 79-62 65-80	144 122 8 455 5 Diff. 10 1 10 3 17 15
2/8/15 2/19/15 2/23/15 3/20/15 3/20/15 3/22/15 mtz (10-5) Date 12/4/81 1/13/85 12/4/11 3/19/12 3/25/12	Ole Miss Vanderbilt Texas A&M Ole Miss Tennessee St. Dayton Opponent N.C. State ODU Louisville Green Bay Gonzaga UConn Miss. St.	11 11 11 11 11 11 12 12 12 12 12 12 12	NR 15 NR NR NR 10 10 10 NR 3 NR	A H H H N N N A	W W L W W W W W W W	82-68 69-81 59-67 97-52 94-99 Score Pt. 67-77 63-64 74-54 65-62 79-62 65-80 81-74 OT	144 122 8 45 5 Difff. 100 1 10 3 17 15 7
2/8/15 2/19/15 2/23/15 3/20/15 3/22/15 #12 (10-5) Date 1/13/85 12/4/11 3/19/12 3/25/12 3/25/12 3/25/14	Ole Miss Vanderbilt Texas A&M Ole Miss Tennessee St. Dayton Opponent N.C. State ODU Louisville Green Bay Gonzaga UConn Miss. St. Vanderbilt	11 11 11 11 11 11 12 12 12 12 12 12 12 1	NR 15 NR NR NR NR 10 10 NR 3 NR NR	A H H H Site A H N N N N A H	W W L W W W W W W	82-68 69-81 59-67 97-52 94-99 Score Pt. 67-77 63-64 74-54 65-62 79-62 65-80 81-74 OT 65-63	144 122 8 45 5 Difff. 10 1 10 3 17 15 7
2/8/15 2/19/15 2/23/15 3/20/15 3/20/15 3/22/15 3/22/15 3/22/15 12/4/81 1/13/85 12/4/11 3/19/12 3/25/12 3/28/12 2/27/14 3/2/14 3/2/14	Ole Miss Vanderbilt Texas A&M Ole Miss Tennessee St. Dayton Opponent N.C. State ODU Louisville Green Bay Gonzaga UConn Miss. St. Vanderbilt Florida	11 11 11 11 11 11 12 12 12 12 12 12 12 1	NR 15 NR NR NR NR 10 10 NR 3 NR NR NR NR	A H H H Site A H N N N A H N	W W L W W W W W	82-68 69-81 59-67 97-52 94-99 Score Pt. 67-77 63-64 74-54 65-62 79-62 65-80 81-74 OT 65-63 75-70	144 122 8 45 5 Diff. 10 1 10 3 17 15 7 2
2/8/15 2/19/15 2/23/15 3/20/15 3/20/15 3/22/15 3/22/15 3/22/15 12/4/81 1/13/85 12/4/11 3/19/12 3/25/12 3/28/12 2/27/14 3/2/14 3/2/14	Ole Miss Vanderbilt Texas A&M Ole Miss Tennessee St. Dayton Opponent N.C. State ODU Louisville Green Bay Gonzaga UConn Miss. St. Vanderbilt	11 11 11 11 11 11 12 12 12 12 12 12 12 1	NR 15 NR NR NR NR 10 10 NR 3 NR NR	A H H H Site A H N N N N A H	W W L W W W W W W	82-68 69-81 59-67 97-52 94-99 Score Pt. 67-77 63-64 74-54 65-62 79-62 65-80 81-74 OT 65-63	144 122 8 45 5 Diff. 10 1 10 3 17 15 7 2
2/8/15 2/19/15 2/23/15 3/20/15 3/22/15 #12 (10-5) Date 1/13/85 12/4/11 3/19/12 3/25/12 3/25/12 3/25/14	Ole Miss Vanderbilt Texas A&M Ole Miss Tennessee St. Dayton Opponent N.C. State ODU Louisville Green Bay Gonzaga UConn Miss. St. Vanderbilt Florida	11 11 11 11 11 11 12 12 12 12 12 12 12 1	NR 15 NR NR NR NR 10 10 NR 3 NR NR NR NR	A H H H Site A H N N N A H N	W W L W W W W W	82-68 69-81 59-67 97-52 94-99 Score Pt. 67-77 63-64 74-54 65-62 79-62 65-80 81-74 OT 65-63 75-70	14 12 8 45 5 Diff. 10
2/8/15 2/19/15 2/29/15 3/20/15 3/20/15 3/22/15 #12 (10-5) Date 12/4/81 1/13/85 12/4/11 3/19/12 3/25/12 3/28/12 2/27/14 3/2/14 3/7/14 3/8/14	Ole Miss Vanderbilt Texas A&M Ole Miss Tennessee St. Dayton Opponent N.C. State ODU Louisville Green Bay Gonzaga UConn Miss. St. Vanderbilt Florida So. Carolina	11 11 11 11 11 11 12 12 12 12 12 12 12 1	NR 15 NR NR NR NR 10 10 NR 3 NR NR NR NR NR S	A H H H N N N N N N N N N N N N N N N N	W W L L W W W W W W W W	82-68 69-81 59-67 97-52 94-99 Score Pt. 67-77 63-64 74-54 65-62 79-62 65-80 81-74 OT 65-63 75-70 68-58	144 122 8 455 5 Difff. 100 11 100 3 3 177 155 7 2 2 5
2/8/15 2/19/15 2/2/3/15 3/20/15 3/22/15 #12 (10-5) Date 12/4/81 1/13/85 12/4/11 3/19/12 3/25/14 3/2/14 3/2/14 3/2/14 3/8/14 3/8/14	Ole Miss Vanderbilt Texas A&M Ole Miss Tennessee St. Dayton Opponent N.C. State ODU Louisville Green Bay Gonzaga UConn Miss. St. Vanderbilt Florida So. Carolina Tennessee	11 11 11 11 11 11 12 12 12 12 12 12 12 1	NR 15 NR NR NR NR NR NR 10 10 NR 3 NR NR NR NR NR NR NR NR 6 6	A H A H H H H Site A H H N N N N A H H N N N N N N N N N N	W W L L W W W W W W W L L W W W L L W W W L L W W W L L W W W W L L W W W W L L W W W W L L W W W W L L W W W W L L W W W W L L W W W W L L W W W W L L W W W W L L W W W W L W W W L W W W L W W W W L W W W L W W W L W W W W L W W W L W W W W L W W W W L W W W W W L W W W W W L W W W W W L W W W W W L W W W W W L W	82-68 69-81 59-67 97-52 94-99 Score Pt. 67-77 63-64 74-54 65-62 79-62 65-80 81-74 OT 65-63 75-70 68-58 70-71	144 122 8 455 5 Diff. 100 3 17 15 7 2 5 100 1
2/8/15 2/19/15 2/23/15 3/22/15 3/22/15 3/22/15 #12 (10-5) Date 12/4/81 13/19/12 3/25/12 3/28/12 2/27/14 3/2/14 3/7/14 3/7/14 3/7/14 3/7/14 3/7/14	Ole Miss Vanderbilt Texas A&M Ole Miss Tennessee St. Dayton Opponent N.C. State ODU Louisville Green Bay Gonzaga UConn Miss. St. Vanderbilt Florida So. Carolina Tennessee Tennessee St.	11 11 11 11 11 11 12 12 12 12 12 12 12 1	NR 15 NR NR NR NR NR NR 9 1 100 NR 3 NR	A H A H H Site A H H N N N N N N N N N N N N H N N N N	W W L L W W W W W W W W L W W W L W W W L W W W W L W	82-68 69-81 59-67 97-52 94-99 Score Pt. 67-77 63-64 74-54 65-62 79-62 65-80 81-74 OT 65-63 75-70 68-58 70-71 87-75	144 122 8 45 5 Diff. 10 1 10 3 17 15 7 2 5 10 1 12

#13 (11-2)							
Date	Opponent	UK	Орр.	Site	W/L	Score	Pt. Diff.
2/28/82	Tennessee	13	11	Н	W	80-74	6
12/29/84	ODU	13	1	N	L	59-66	7
12/7/10	Tenn. Tech	13	NR	Н	W	77-53	24
12/11/10	Chattanooga	13	NR	Α	W	79-64	15
12/18/10	Ala. A&M	13	NR	Н	W	84-58	26
1/30/14	Georgia	13	NR	Α	L	56-58	2
2/2/14	LSU	13	14	Н	W	63-56	7
11/19/14	Morehead	13	NR	Н	W	91-62	29
11/22/14	Central Mich.	13	NR	Α	W	71-68	3
12/3/14	Northern Ky.	13	NR	Н	W	82-64	18
12/7/14	Louisville	13	7	Α	W	77-68	9
2/26/15	Arkansas	13	NR	Α	W	56-51	5
3/1/15	So. Carolina	13	2	Н	W	67-56	11
#14 (3-4)							
Date	Opponent	UK	Орр.	Site	W/L	Score	Pt. Diff.
1/3/82	Georgia	14	11	Н	W	62-59	3
2/13/82	So. Carolina	14	19	Α	L	81-91	10
2/18/82	Tennessee	14	13	Н	L	61-65	4
3/18/82	So. Carolina	14	12	N	W	73-69	4
3/20/82	La. Tech	14	1	Α	L	60-82	22
12/5/10	Louisville	14	NR	Α	L	52-78	26
1/25/15	Missouri	14	NR	Α	W	83-69	14
#15 (2-4)							
Date	Opponent	UK	Opp.	Site	W/L	Score	Pt. Diff.
2/7/11	Tennessee	15	4	Н	L	67-73	6
2/10/11	USC	15	NR	A	L	61-66	5
2/13/11	LSU	15	NR	H	W	49-47	2
2/9/14	Florida	15	NR	A	L	80-86	6
2/20/14	So. Carolina	15	4	Н	L	58-81	23
2/23/14	Texas A&M	15	16	Α	W	83-74	9
#16 (4-3)							
Date	Opponent	UK	Орр.	Site	W/L	Score	Pt. Diff.
2/21/10	USC	16	NR	Н	W	71-50	21
2/25/10	Tennessee	16	4	A	L	65-81	16
2/28/10	Auburn	16	NR	A	Ĺ	53-65	12
2/3/11	Auburn	16	NR	Н	W	69-38	31
3/4/11	LSU	16	NR	N	W	60-58	2
3/5/11	Vanderbilt	16	NR	N	W	69-56	13
3/6/11	Tennessee	16	4	N	L	65-90	25
#17 (5-3)							
Date	Opponent	UK	Opp.	Site	W/L		Pt. Diff.
2/2/80	Tennessee	17	6	Н	L	83-91 (
1/29/85	Georgia	17	5	Н	W	61-57	4
2/11/10	Georgia	17	19	Н	W	64-48	16
2/14/10	Vanderbilt	17	NR	Α	L	55-68	13
1/27/11	Ole Miss	17	NR	Α	W	74-68	6
1/30/11	Alabama	17	NR	Α	W	82-69	13
3/19/11	Hampton	17	NR	N	W	66-62	4
3/21/11	UNC	17	14	N	L	74-86	12
#18 (2-2)							
#16 (2-2) Date	Opponent	UK	Орр.	Site	W/L	Score	Pt. Diff.
12/7/76	Tennessee	18	16	Н	L	57-82	25
1/3/80	So. Carolina	18	11	A	Ĺ	61-84	23
2/13/14	Ole Miss	18	NR	Н	W	108-78	30
2/15/14	Tennessee	18	8	A	W	75-71	4
-,, - :							
#19 (10-5)							
Date	Opponent	UK	Орр.	Site	W/L	Score	Pt. Diff.
1/22/77	Tenn. Tech	19	6	Α	L	69-92	23
12/5/77	Tenn. Tech	19	11	Α	L	69-89	20
3/5/10	Auburn	19	NR	N	W	65-54	11
3/6/10	Miss. State	19	NR	N	W	76-65	11
3/7/10	Tennessee	19	4	N	L	62-70	8
3/20/10	Liberty	19	NR	N	W	83-77	6
3/22/10	Michigan St.	19	24	N	W	70-52	18
3/28/10	Nebraska	19	4	N	W	76-67	9
3/30/10	Oklahoma	19	12	N	L	68-88	20
1/13/11	USC	19	NR	Н	W	66-48	18
1/16/11	Miss. St.	19	NR	Н	W	72-60	12
1/20/11	Florida	19	NR	Α	W	59-58	1
1/23/11	Vanderbilt	19	NR	Н	W	78-68	10
2/17/11	Georgia	19	NR	Α	L	51-69	18
2/20/11							9
-,,	Vanderbilt	19	NR	Α	W	80-71	9
-,,	vanderbilt	19	NK	А	W	80-71	9
-,,	vanderbilt	19	NK	А	W	80-71	9

12/20/83 Alabama 20 16 H L 49-78 25 2/4/10 Ole Miss 20 NR H W 80-66 14 2/7/10 Arkansas 20 NR A W 71-57 1 2/2/2/11 Arkansas 20 NR A W 71-57 1 2/2/2/11 Auburn 20 NR A W 76-62 14 #21 (0-2) Date Opponent UK Opp. Site W/L Score Pt. Diff 2/2/5/06 Florida 21 NR H L 61-68 7 #24 (0-1) Date Opponent UK Opp. Site W/L Score Pt. Diff 12/3/06 Louisville 24 19 A L 75-83 8 UK ALL-TIME VS. ALL OPPONENTS WHO ARE RANKED A 2- Alabama 2- 2- 2- 2-	#20 (4-1)							
2/4/10	Date	Opponent	UK	Opp.	Site	W/L	Score	Pt. Diff.
2/7/10	12/20/83	Alabama	20	16	Н	L	49-78	29
2/24/11	2/4/10	Ole Miss	20	NR	Н	W	80-66	14
1/27/11	2/7/10	Arkansas	20	NR	Α	W	71-57	14
#21 (0-2) Date Opponent UK Opp. Site W/L Score Pt. Diff (2/2/06) Georgia 21 14 A L 57-91 32 2/5/06 Florida 21 NR H L 61-68 7 #24 (0-1) Date Opponent UK Opp. Site W/L Score Pt. Diff (2/3/06) Date Opponent UK Opp. Site W/L Score Pt. Diff (2/3/06) Date Opponent UK Opp. Site W/L Score Pt. Diff (2/3/06) Date Opponent UK Opp. Site W/L Score Pt. Diff (2/3/06) Date Opponent UK Opp. Site W/L Score Pt. Diff (2/3/06) Date Opponent UK Opp. Site W/L Score Pt. Diff (2/3/06) Date Opponent UK Opp. Site W/L Score Pt. Diff (2/3/06) Date Opponent UK Opp. Site W/L Score Pt. Diff (2/3/06) Date Opponent UK Opp. Site W/L Score Pt. Diff (2/3/06) Date Opponent UK Opp. Site W/L Score Pt. Diff (2/3/06) Date Opponent UK Opp. Site W/L Score Pt. Diff (2/3/06) Date Opponent UK Opp. Site W/L Score Pt. Diff (2/3/06) Date Opponent (2/3/06) Date Oppo	2/24/11	Arkansas	20	NR	Н	W	55-54	1
Date Opponent UK Opp. Site W/L Score Pt. Diff 2/2/06 Georgia 21 14 A L 57-91 33 2/5/06 Florida 21 NR H L 61-68 7 #24 (0-1) Date Opponent UK Opp. Site W/L Score Pt. Diff 12/3/06 Louisville 24 19 A L 75-83 \$8 UK ALL-TIME VS. ALL OPPONENTS WHO ARE RANKED	2/27/11	Auburn	20	NR	Α	W	76-62	14
Date Opponent UK Opp. Site W/L Score Pt. Diff 2/2/06 Georgia 21 14 A L 57-91 33 2/5/06 Florida 21 NR H L 61-68 7 #24 (0-1) Date Opponent UK Opp. Site W/L Score Pt. Diff 12/3/06 Louisville 24 19 A L 75-83 \$8 UK ALL-TIME VS. ALL OPPONENTS WHO ARE RANKED	#21 (0-2)							
2/2/06 Georgia 21		Oppopent	UK	Onn.	Site	w/ı	Score	Pt. Diff.
#24 (0-1) Date Opponent UK Opp. Site W/I Score Pt. Diff 12/3/06 Louisville 24 19 A L 75-83 \$ UK ALL-TIME VS. ALL OPPONENTS WHO ARE RANKED Alabama								34
Date Opponent UK Opp. Site W/L Score Pt. Diff 12/3/06 Louisville 24 19 A L 75-83 8 12/3/06 Louisville Lou	2/5/06							7
Date Opponent UK Opp. Site W/L Score Pt. Diff 12/3/06 Louisville 24 19 A L 75-83 8 12/3/06 Louisville Lou	#24 (0.1)							
12/3/06 Louisville 24 19 A L 75-83 8 UK ALL-TIME VS. ALL OPPONENTS WHO ARE RANKED Arkansas 1- Auburn 5-1 Baylor 2- Cincinnati 0- Connecticut 1- Dayton 1- Delaware 1- Duke 1- Florida 2- George Washington 0- Georgia 12-2 Green Bay 1- Illinois 0- Immaculata 1- Iowa 0- Kansas 1- LSU 3-2 Louisville 4- Memphis State 0- Michigan State 1- Miss. U for Women 0- Nebraska 1- North Garolina 0- Notre Dame 1- NC. State 1- Ohio State 3- Oklahoma 1- Olid Dominion 1- Purdue 0- Nott Carolina 6- Osub Carolina 6- South Carolina 6- <tr< td=""><td></td><td>0</td><td>1117</td><td>0</td><td>Cito</td><td>14//1</td><td>C</td><td>D4 D:66</td></tr<>		0	1117	0	Cito	14//1	C	D4 D:66
UK ALL-TIME VS. ALL OPPONENTS WHO ARE RANKED Alabama 2- Arkansas 1- Auburn 5-1 Baylor 2- Cincinnati 0- Connecticut 1- Dayton 1- Delaware 1- Duke 1- Florida 2- George Washington 0- Georgia 12-2 Green Bay. 1- Illlinois 0- Immaculata. 1- Iowa 0- Kansas 1- Louis and Tech 0- Louisiana Tech 0- Louis yulia 4- Memphis State. 0- Michigan State 1- Miss. U for Women 0- Nebraska. 1- Notro Dame 1- Notro Dame 1- Notro Dame 1- Not Dominion 1- Purdue <td< td=""><td></td><td>• •</td><td></td><td></td><td></td><td></td><td></td><td></td></td<>		• •						
Alabama 2- Arkansas 1- Auburn 5-1 Baylor 2- Cincinnati 0- Connecticut 1- Dayton 1- Delaware 1- Duke 1- Florida 2- George Washington 0- Georgia 12- Green Bay 1- Illinois 0- Immaculata 1- Iowa 0- Kansas 1- LSU 3-2 Louisiana Tech 0- Louisville 4- Memphis State 0- Michigan State 1- Miss. U for Women 0- Nebraska 1- North Carolina 0- Notre Dame 1- Notre Dame 1- Nolio State 3- Oklahoma 1- Olid Dominion 1- Purdue 0- Rutgers 3- South Carolina			L OP	PONI	ENTS			
Arkansas								2-6
Auburn 5-1- Baylor 2- Cincinnati 0- Connecticut 1- Dayton 1- Delaware 1- Delwe 1- Florida 2- George Washington 0- Georgia 12-2 Green Bay 1- Illinois 0- Immaculata 1- Iowa 0- Immaculata 1- Iowa 0- Mannaculata 1- Iowa 0- Immaculata 1- Iowa 0- Kansas 1- LSU 3-2 Louisiana Tech 0- Louisville 4- Memphis State 0- Michigan State 1- Mississippi State								
Baylor 2- Cincinnati 0- Connecticut 1- Dayton 1- Delaware 1- Duke 1- Florida 2- George Washington 0- George Bay. 1- Illilnois 0- Immaculata. 1- towa 0- Kansas 1- LSU 3-2 Louisiana Tech 0- Louisville 4- Memphis State 0- Michigan State 1- Miss. U for Women 0- Nebraska 1- North Carolina 0- Notre Dame 1- Nr. C. State 1- Ohio State 3- Oklahoma 1- Olid Dominion 1- Purdue 0- Ruters 3- South Carolina 6- Tennessee 9-4								
Cincinnati 0- Connecticut 1- Dayton 1- Delaware 1- Duke 1- Florida 2- George Washington 0- George Bay. 1- Illinois 0- Immaculata 1- Iowa 0- Kansas 1- LSU 3-2 Louisiana Tech 0- Louisville 4- Memphis State 0- Michigan State 1- Miss. U for Women 0- Nebraska 1- North Carolina 0- Notre Dame 1- N.C. State 1- Ohio State 3- Oklahoma 1- Olid Dominion 1- Purdue 0- Rutgers 3- South Carolina 6- Tennessee 9-4								
Connecticut 1- Dayton 1- Delaware 1- Duke 1- Florida 2- George Washington 0- Georgia 12-2 Green Bay. 1- Illlinois 0- Immaculata. 1- Iowa 0- Kasnas 1- LSU 3-2 Louisiana Tech 0- Louisville 4- Memphis State 0- Michigan State 1- Miss. U for Women 0- Nebraska 1- Notro Bome 1- Notre Dame 1- Not. State 1- Oklahoma 1- Old Dominion 1- Purdue 0- Rutgers 3- South Carolina 6- Tennessee 9-4								
Dayton 1- Delaware 1- Duke 1- Florida 2- George Washington 0- Georgia 12-2 Green Bay. 1- Illiniois 0- Immaculata 1- Iowa 0- Kansas 1- LSU 3-2 Louisiana Tech 0- Louisyille 4- Memphis State 0- Michigan State 1- Miss. U for Women 0- Nebraska 1- North Carolina 0- Notre Dame 1- N.C. State 1- Ohio State 3- Oklahoma 1- Old Dominion 1- Purdue 0- Rutgers 3- South Carolina 6- Tennessee 9-4								
Delaware 1- Duke 1 Florida 2- George Washington 0- Georgia 12-2 Green Bay. 1- Illinois 0- Inmaculata 1- lowa 0- Kansas 1- LSU 3-2 Louisiana Tech 0- Louisville 4- Memphis State 0- Michigan State 1- Miss. U for Women 0- Nebraska 1- North Carolina 0- Notre Dame 1- Not. State 1- Ohio State 1- Ohio State 1- Ohio State 1- Old Dominion 1- Purdue 0- Rutgers 3- South Carolina 6- Tennessee 9-4								
Duke 1- Florida 2- George Washington 0- Georgia 12-2 Green Bay. 1- Illinois 0- Immaculata 1- Iowa 0- Kansas 1- LSU 3-2 Louisiana Tech 0- Louisville 4- Memphis State 0- Michigan State 1- Miss. U for Women 0- Nebraska 1- North Carolina 0- Notre Dame 1- N.C. State 1- Ohio State 3- Oklahoma 1- Old Dominion 1- Purdue 0- Rutgers 3- South Carolina 6- Tennessee 9-4	•							
Florida								
George Washington 0- Georgia 12-2 Green Bay. 1- Illiniois 0- Immaculata 1- Iowa 0- Kansas 1- LSU 3-2 Louisiana Tech 0- Louisyille 4- Memphis State 0- Michigan State 1- Mississippi State 2- Miss. U for Women 0- Nebraska 1- North Carolina 0- Notre Dame 1- N.C. State 1- Ohio State. 3- Oklahoma 1- Old Dominion 1- Purdue 0- Rutgers 3- South Carolina 6- Tennessee 9-4								
Georgia 12-2 Green Bay 1- Illinois 0- Ilmandulata 1- Iowa 0- Kansas 1- LSU 3-2 Louisiana Tech 0- Louisyille 4- Memphis State. 0- Michigan State 1- Mississippi State 2- Miss. U for Women 0- Nebraska 1- North Carolina 0- Notre Dame 1- N.C. State 1- Ohio State 3- Oklahoma 1- Old Dominion 1- Purdue 0- Rutgers 3- South Carolina 6- Tennessee 9-4								
Green Bay. 1- Illinois 0 Immaculata. 1- lowa 0- Kansas. 1- LSU 3-2 Louisiana Tech 0- Louisville 4- Memphis State 0- Michigan State 1- Misssispipi State 2- Miss. U for Women 0- Nebraska 1- North Carolina 0- Notre Dame 1- N.C. State 1- Ohio State 3- Oklahoma 1- Old Dominion 1- Purdue 0- Rutgers 3- South Carolina 6- Tennessee 9-4								
Illinois 0- Immaculata. 1- Iowa 0- Kasnas 1- LSU 3-2 Louisiana Tech 0- Louisville 4- Memphis State 0- Michigan State 1- Mississippi State 2- Miss. U for Women 0- Nebraska 1- Notre Dame 1- N.C. State 1- Ohio State. 3- Oklahoma 1- Old Dominion 1- Purdue 0- Rutgers 3- South Carolina 6- Tennessee 9-4								
Immaculata. 1- lowa 0- Kansas 1- LSU 3-2 Louisiana Tech 0- Louisville 4- Memphis State 0- Michigan State 1- Mississippi State 2- Miss. U for Women 0- Nebraska 1- North Carolina 0- Notre Dame 1- N.C. State 1- Ohio State. 3- Oklahoma 1- Old Dominion 1- Purdue 0- Rutgers 3- South Carolina 6- Tennessee. 9-4	,							
lowa 0- Kansas 1- LSU 3-2 Louisiana Tech 0- Louisville 4- Memphis State 0- Michigan State 1- Mississippi State 2- Miss. U for Women 0- Nebraska 1- North Carolina 0- Notre Dame 1- N.C. State 1- Ohio State 3- Oklahoma 1- Old Dominion 1- Purdue 0- Rutgers 3- South Carolina 6- Tennessee 9-4								
Kansas 1- LSU 3-2 Louisiana Tech 0- Louisville 4- Memphis State 0- Michigan State 1- Mississippi State 2- Miss. U for Women 0- Nebraska 1- North Carolina 0- Notre Dame 1- N.C. State 1- Ohio State 3- Oklahoma 1- Old Dominion 1- Purdue 0- Rutgers 3- South Carolina 6- Tennessee 9-4								
LSU 3-2 Louisiana Tech 0- Louisville 4- Memphis State 0- Michigan State 1- Mississippi State 2- Miss. U for Women 0- Noberaska 1- North Carolina 0- Notre Dame 1- N.C. State 1- Ohio State 3- Oklahoma 1- Old Dominion 1- Purdue 0- Rutgers 3- South Carolina 6- Tennessee 9-4								
Louisiana Tech 0- Louisville 4- Memphis State. 0- Michigan State 1- Misssissippi State 2- Miss. U for Women 0- Nebraska 1- North Carolina 0- Notre Dame 1- N.C. State 1- Ohio State. 3- Oklahoma 1- Old Dominion 1- Purdue 0- Rutgers 3- South Carolina 6- Tennessee. 9-4								
Louisville 4- Memphis State 0- Michigan State 1- Mississippi State 2- Mississ U for Women 0- Nebraska 1- North Carolina 0- Notre Dame 1- N.C. State 1- Ohio State 3- Oklahoma 1- Old Dominion 1- Purdue 0- Rutgers 3- South Carolina 6- Tennessee 9-4								
Memphis State. 0- Michigan State 1- Mississippi State 2- Miss. U for Women 0- Nebraska 1- North Carolina 0- Notre Dame 1- N.C. State 1- Ohio State 3- Oklahoma 1- Old Dominion 1- Purdue 0- Rutgers 3- South Carolina 6- Tennessee 9-4								
Michigan State 1- Mississippi State 2- Miss. U for Women 0- Nebraska 1- North Carolina 0- Notre Dame 1- N.C. State 1- Ohio State. 3- Oklahoma 1- Old Dominion 1- Purdue 0- Rutgers 3- South Carolina 6- Tennessee. 9-4								
Mississippi State 2- Miss. U for Women 0- Nebraska 1- North Carolina 0- Notre Dame 1- N.C. State 1- Ohio State. 3- Oklahoma 1- Old Dominion 1- Purdue 0- Rutgers 3- South Carolina 6- Tennessee. 9-4								
Miss. U for Women 0- Nebraska 1- North Carolina 0- Notre Dame 1- N.C. State 1- Ohio State. 3- Oklahoma 1- Old Dominion 1- Purdue 0- Rutgers 3- South Carolina 6- Tennessee 9-4	-							
Nebraska 1- North Carolina 0- Notre Dame 1- N.C. State 1- Ohio State 3- Oklahoma 1- Old Dominion 1- Purdue 0- Rutgers 3- South Carolina 6- Tennessee 9-4								
North Carolina 0- Notre Dame 1- N.C. State 1- Ohio State. 3- Oklahoma 1- Old Dominion 1- Purdue 0- Rutgers 3- South Carolina 6- Tennessee. 9-4								
Notre Dame 1- N.C. State 1- Ohio State. 3- Oklahoma 1- Old Dominion 1- Purdue 0- Rutgers 3- South Carolina 6- Tennessee. 9-4								
N.C. State 1- Ohio State. 3- Oklahoma 1- Old Dominion 1- Purdue 0- Rutgers 3- South Carolina 6- Tennessee. 9-4								
Ohio State. 3- Oklahoma. 1- Old Dominion 1 Purdue 0- Rutgers. 3- South Carolina 6- Tennessee. 9-4								
Oklahoma 1- Old Dominion 1- Purdue 0- Rutgers 3- South Carolina 6- Tennessee 9-4								
Old Dominion 1- Purdue 0- Rutgers 3- South Carolina 6- Tennessee 9-4								
Purdue 0- Rutgers 3- South Carolina 6- Tennessee 9-4								
Rutgers 3- South Carolina 6- Tennessee 9-4								
South Carolina								
Tennessee	•							

OVERTIME GAMES VS. RANKED OPPONENTS Score 11/18/78 Miss. U. for Women NR 81-76 16 Ν 92-90 (2OT) 1/28/78 Tennessee NR 3 2/2/80 Tennessee 17 Н 91-83 1/11/81 Rutgers 14 69-67 1/24/81 So. Carolina 70-65 3/10/81 N.C. State 10 2/2/86 Auburn 91-90 (2 OT) 1/11/90 LSU 80-79 12/10/93 Western Ky. NR 20 82-77 12/31/93 North Carolina NR 80-75 2/20/94 Tennessee NR 95-89 12/8/97 Western Ky. W 66-64 2/15/07 Georgia NR 11 L 72-82 1/7/10 Georgia NR 60-61 12/6/13 Baylor 9 Ν W 133-130 (4OT) 2/12/15 Mississippi State 10 92-90 (2OT)



1976-77													_	_	POI								
		ш	0	C:t-	14//1	Score	Dr D:ff	1984-85		ш	0	C:t-	14//1	C	Dr D:ff	1992-93	-	ш	0	C:4-	14//1	Score	Dr D:46
Date .2/4/76	Opponent Tenn. Tech	NR	• • •	H	W	72-70	+2	11/27/94	Opponent Ohio State		<u>Орр.</u> 15	H	W	74-61	Pt. Diff. +13	Date 12/5/92	Opponent Connecticut			Н	W	75-54	+21
.2/7/76	Tennessee	18	16	Н	L	57-82	-25	12/29/84		13		N	L	59-66	+13 -7	1.1.	Kansas	NR		Н	W	71-61	+10
/22/77	Tenn. Tech	19	6	A	Ĺ	69-92	-23	1/13/85	ODU	12		Н	Ĺ	63-64	-1	1/16/93	Auburn	NR		Н	L	49-52	-3
1,22,77	Term. Teem	13	U	Α	-	03 32	23	1/29/85	Georgia	17		н	W	61-57	+4	1/19/93	Western Ky.	NR		Н	W	62-60	+2
1977-78	8 (1-4)							1. 1.	Georgia	NR		A	L	65-87	-22	2/6/93	Tennessee	NR		A	L	61-85	-24
Date	Opponent	UК	Onn.	Site	w/ı	Score	Pt. Diff.	2,17,03	GCOIBIU		Ü	**	-	03 07		2/23/93	Vanderbilt	NR		Н	L	52-65	-13
.2/5/77	Tenn. Tech	19	11	A	L	69-89	-20	1985-86	(3-3)							3/7/93	Vanderbilt	NR		N	Ĺ	61-68	-7
L/15/78	Immaculata			Н	W	74-64	+10	Date	Opponent	UK	Opp.	Site	W/L	Score	Pt. Diff.	3,7,33	vanaci biic				-	01 00	•
1/28/78	Tennessee	NR		Н	L	90-92 (0			Ohio State		14	А	W	70-66	+4	1993-94	(0-8)						
2/25/78	Tennessee	NR		Α	L	66-69	-3		Tennessee		11	Н	W	96-82	+14	Date	Opponent	UK	Орр.	Site	W/L	Score	Pt. Diff.
3/10/78	Tennessee	NR	1	Н	L	60-76	-16	1/28/86	LSU	NR	12	Н	L	63-76	-13	12/10/93	Western Ky.	NR		Α	L	77-82 (
								2/2/86	Auburn	NR	11	Α	W	91-90	(2 OT) +1	12/21/93	Ohio State	NR	14	Н	L	81-94	-13
1978-79	9 (1-3)							2/23/86	Georgia	NR	2	Α	L	67-113	-46		UNC	NR	6	N	L	75-80 (OT) -5
Date	Opponent	UK	Орр.	Site	W/L	Score	Pt. Diff.	3/1/86	LSU	NR	10	N	L	66-77	-11	1/12/94	Vanderbilt	NR	6	Α	L	56-83	-27
1/18/78	Miss. U./W	NR	16	N	L	76-81 (C	OT) -5									1/29/94	Auburn	NR	23	Α	L	61-75	-14
1/20/79	Tennessee	NR	4	Н	W	66-64	+2	1986-87	(1-7)							2/13/94	Alabama	NR	20	Α	L	82-96	-14
1/28/79	ODU	NR	1	Н	L	65-81	-16	Date	Opponent	_UK	Орр.	Site	W/L	Score	Pt. Diff.	2/20/94	Tennessee	NR	1	Н	L	89-95 (OT) -6
2/17/79	Tennessee	NR	6	Α	L	51-89	-38	12/12/86	Ohio State	NR	13	Н	L	71-76	-5	3/5/94	Vanderbilt	NR	13	N	L	67-72	-5
								12/14/86	Illinois	NR	18	Н	L	76-78	-2								
1979-80	0 (1-2)							1/3/87	La. Tech	NR	5	Н	L	63-64	-1	1994-95	(1-7)						
Date	Opponent	UK	Орр.	Site	W/L	Score	Pt. Diff.	1/11/87	Tennessee	NR	2	Н	L	64-76	-12	Date	Opponent	UK	Орр.	Site	W/L	Score	Pt. Diff.
1/3/80	So. Carolina	18	11	Α	L	61-84	-23	1/17/87	LSU	NR	9	Α	L	73-83	-10	12/11/94	Western Ky.	NR	17	Н	L	48-64	-16
1/15/80	Rutgers	NR	7	Н	W	97-78	+19	1/21/87	Vanderbilt	NR	11	Н	W	74-71	+3	1/4/95	Florida	NR	16	Н	W	63-55	+8
2/2/80	Tennessee	17	6	Н	L	83-91 (C	OT) -8	2/3/87	Auburn	NR	2	Н	L	53-72	-19	1/22/95	Georgia	NR	11	Н	L	57-68	-11
								2/27/87	Georgia	NR	6	Α	L	64-73	-9	1/26/95	Vanderbilt	NR	9	Н	L	53-82	-29
1980-8 1	1 (2-2)							3/5/87	Georgia	NR	5	N	L	64-67	-3	2/4/95	Arkansas	NR	22	Α	L	56-62	-6
Date	Opponent	UK	Орр.	Site	W/L	Score	Pt. Diff.									2/11/95	Alabama	NR	19	Н	L	62-68	-6
1/11/81	Rutgers	14	3	Α	L	67-69 (C	OT) -2	1987-88	(0-6)							2/19/95	Tennessee	NR	2	Α	L	41-67	-26
1/24/81	So. Carolina	9	13	Н	W	70-65 (C	OT) +5	Date	Opponent	_UK	Орр.	Site	W/L	Score	Pt. Diff.	3/4/95	Tennessee	NR	2	N	L	62-74	-12
2/6/81	Tennessee	10	11	Α	L	65-81	-16	12/11/87	Western Ky.	NR	11	Α	L	56-80	-24								
3/10/81	N.C. State	10	14	Н	W	75-74 (C	OT) +1	1/4/88	La. Tech	NR	2	Α	L	63-95	-32	1995-96	(1-9)						
								2/7/88	Georgia	NR	13	Α	L	70-86	-16	Date	Opponent			Site	W/L		Pt. Diff.
1981-82	2 (4-6)							2/14/88	Auburn	NR	3	Α	L	57-93	-36	12/5/95	Western Ky.	NR	24	Α	L	61-81	-20
Date	Opponent					Score		2/18/88	Tennessee	NR		Н	L	75-99	-24		Duke	NR		N	L	54-73	-19
12/4/81	N.C. State	12		Α	L	67-77	-10	3/5/88	Tennessee	NR	3	N	L	66-100	-44		N.C. State	NR		N	L	62-66	-4
1/3/82	Georgia		11	Н	W	62-59	+3		/a =\							1/11/96	Vanderbilt	NR		Α	L	53-58	-5
1/20/82	ODU	8	7	Α	L	68-91	-23	1988-89								1/14/96	Tennessee	NR		Н	L	45-60	-15
1/31/82	Memphis St.			Н	L	69-70	-1	Date	Opponent						Pt. Diff.	1/20/96	Alabama	NR		Α	L	51-66	-15
2/6/82	Georgia		15	Α	W	77-76	+1		Ohio State		17	Н	L	80-82	-2	1/28/96	Arkansas	NR		Н	W	69-65	+4
2/13/82	So. Carolina		19	A	L	81-91	-10		Tennessee	NR		A	L	57-101		2/10/96	Auburn	NR	22	Α	L	46-88	-42
2/18/82	Tennessee	14	13	Н	L	61-65	-4	2/4/89	Georgia	NR	5	Н	L	72-90	-18	2/13/96	Georgia						-20
																	-		1	A	L	55-75	
	Tennessee	13	11	Н	W	80-74	+6	2/14/89	LSU		20	Α	L	72-86	-14	3/1/96	Auburn	NR		A N	L	43-58	-15
3/18/82	Tennessee So. Carolina	14	12	N	W	73-69	+4		LSU Auburn	NR NR			L L		-14 -19	3/1/96	Auburn						-15
3/18/82	Tennessee		12					2/14/89 2/25/89	Auburn			Α	_	72-86		3/1/96 1996-97	Auburn (1-7)	NR	16	N	L	43-58	
2/28/82 3/18/82 3/20/82	Tennessee So. Carolina La. Tech	14	12	N	W	73-69	+4	2/14/89 2/25/89 1989-90	Auburn (0-5)	NR	1	A N	Ĺ	72-86 70-89	-19	3/1/96 1996-97 Date	Auburn (1-7) Opponent	NR UK	16 Opp.	N Site	L	43-58 Score	Pt. Diff.
3/18/82 3/20/82 1982-83	Tennessee So. Carolina La. Tech	14 14	12 1	N A	W L	73-69 60-82	+4 -22	2/14/89 2/25/89 1989-90 Date	Auburn (0-5) Opponent	NR UK	1 Opp.	A N Site	L W/L	72-86 70-89 Score	-19Pt. Diff	3/1/96 1996-97 Date 1/8/97	(1-7) Opponent Vanderbilt	NR UK NR	16 Opp. 8	N Site H	L W/L L	43-58 Score 54-65	Pt. Diff. -11
3/18/82 3/20/82 1982-83 Date	Tennessee So. Carolina La. Tech 3 (5-3) Opponent	14 14 UK	12 1 Opp.	N A Site	W L W/L	73-69 60-82 Score	+4 -22 Pt. Diff.	2/14/89 2/25/89 1989-90 Date 1/7/90	(0-5) Opponent Vanderbilt	NR UK NR	1 Орр. 20	A N Site	W/L L	72-86 70-89 Score 70-79	-19 Pt. Diff. -9	3/1/96 1996-97 Date 1/8/97 1/12/97	Auburn (1-7) Opponent Vanderbilt Tennessee	NR UK NR NR	16 Opp. 8 9	Site H A	L W/L L L	43-58 Score 54-65 61-84	Pt. Diff. -11 -23
3/18/82 3/20/82 1982-83 Date 1/30/83	Tennessee So. Carolina La. Tech 3 (5-3) Opponent Georgia	14 14 UK 7	12 1 Opp.	N A Site	W L W/L W	73-69 60-82 Score 66-59	+4 -22 Pt. Diff. +7	2/14/89 2/25/89 1989-90 Date 1/7/90 1/11/90	(0-5) Opponent Vanderbilt LSU	NR UK NR NR	1 Opp. 20 16	A N Site A H	W/L L L	72-86 70-89 Score 70-79 79-80	-19 Pt. Diff. -9 (OT) -1	3/1/96 1996-97 Date 1/8/97 1/12/97 1/14/97	(1-7) Opponent Vanderbilt Tennessee Western Ky.	NR UK NR NR NR	16 Opp. 8 9 18	Site H A H	W/L L L W	43-58 Score 54-65 61-84 79-73	Pt. Diff. -11 -23 +6
3/18/82 3/20/82 1982-83 Date 1/30/83 2/5/83	Tennessee So. Carolina La. Tech 3 (5-3) Opponent Georgia ODU	14 14 UK 7 7	12 1 Opp. 10 6	N A Site H H	W L W/L W W	73-69 60-82 Score 66-59 80-66	+4 -22 Pt. Diff. +7 +14	2/14/89 2/25/89 1989-90 Date 1/7/90 1/11/90 1/22/90	(0-5) Opponent Vanderbilt LSU Tennessee	NR UK NR NR NR	Opp. 20 16 3	A N Site A H	W/L L L L	72-86 70-89 Score 70-79 79-80 60-76	-19 Pt. Diff	3/1/96 1996-97 Date 1/8/97 1/12/97 1/14/97 1/22/97	Auburn (1-7) Opponent Vanderbilt Tennessee Western Ky. Alabama	NR NR NR NR NR	16 Opp. 8 9 18 4	Site H A H N	W/L L L W	Score 54-65 61-84 79-73 62-78	Pt. Diff. -11 -23 +6 -16
3/18/82 3/20/82 1982-83 Date 1/30/83 2/5/83 2/9/83	Tennessee So. Carolina La. Tech 3 (5-3) Opponent Georgia ODU Tennessee	14 14 UK 7 7 4	12 1 Opp. 10 6 6	N A Site H H	W L W/L W W L	73-69 60-82 Score 66-59 80-66 85-95	+4 -22 Pt. Diff. +7 +14 -10	2/14/89 2/25/89 1989-90 Date 1/7/90 1/11/90 1/22/90 2/3/90	(0-5) Opponent Vanderbilt LSU Tennessee Georgia	NR NR NR NR NR	1 Opp. 20 16 3 4	A N Site A H H	W/L L L L	72-86 70-89 Score 70-79 79-80 60-76 75-78	-19 Pt. Diff. -9 (OT) -1 -16 -3	3/1/96 1996-97 Date 1/8/97 1/12/97 1/14/97 1/22/97 1/25/97	Auburn (1-7) Opponent Vanderbilt Tennessee Western Ky. Alabama Arkansas	NR NR NR NR NR NR	0pp. 8 9 18 4 13	Site H A H N A	W/L L L W L	\$core 54-65 61-84 79-73 62-78 55-88	Pt. Diff11 -23 +6 -16 -33
3/18/82 3/20/82 1982-83 Date 1/30/83 2/5/83 2/9/83 2/16/83	Tennessee So. Carolina La. Tech 3 (5-3) Opponent Georgia ODU Tennessee Rutgers	14 14 7 7 4 7	12 1 Opp. 10 6 6 13	Site H H H	W L W/L W W L	73-69 60-82 Score 66-59 80-66 85-95 89-80	+4 -22 Pt. Diff. +7 +14 -10 +9	2/14/89 2/25/89 1989-90 Date 1/7/90 1/11/90 1/22/90	(0-5) Opponent Vanderbilt LSU Tennessee	NR NR NR NR NR	Opp. 20 16 3	A N Site A H	W/L L L L	72-86 70-89 Score 70-79 79-80 60-76	-19 Pt. Diff	3/1/96 1996-97 Date 1/8/97 1/12/97 1/14/97 1/22/97 1/25/97 2/8/97	Auburn (1-7) Opponent Vanderbilt Tennessee Western Ky. Alabama Arkansas Georgia	NR NR NR NR NR NR NR	0pp. 8 9 18 4 13 6	Site H A H N A	W/L L L W L L	\$core 54-65 61-84 79-73 62-78 55-88 62-80	Pt. Diff11 -23 +6 -16 -33 -18
3/18/82 3/20/82 1982-83 Date 1/30/83 2/5/83 2/9/83 2/16/83 2/18/83	Tennessee So. Carolina La. Tech 3 (5-3) Opponent Georgia ODU Tennessee Rutgers Auburn	14 14 7 7 4 7	12 1 10 6 6 13 14	Site H H H A	W L W L W W W	73-69 60-82 Score 66-59 80-66 85-95 89-80 77-55	+4 -22 Pt. Diff. +7 +14 -10 +9 +22	2/14/89 2/25/89 1989-90 Date 1/7/90 1/11/90 1/22/90 2/3/90 2/24/90	Auburn (0-5) Opponent Vanderbilt LSU Tennessee Georgia Auburn	NR NR NR NR NR	1 Opp. 20 16 3 4	A N Site A H H	W/L L L L	72-86 70-89 Score 70-79 79-80 60-76 75-78	-19 Pt. Diff. -9 (OT) -1 -16 -3	3/1/96 1996-97 Date 1/8/97 1/12/97 1/22/97 1/25/97 2/8/97 2/13/97	Auburn (1-7) Opponent Vanderbilt Tennessee Western Ky. Alabama Arkansas Georgia Florida	NR NR NR NR NR NR NR NR	0pp. 8 9 18 4 13 6 10	Site H A H N A H	W/L L L W L L L	\$core 54-65 61-84 79-73 62-78 55-88 62-80 53-77	Pt. Diff11 -23 +6 -16 -33 -18 -24
3/18/82 3/20/82 1982-83 Date 1/30/83 2/5/83 2/9/83 2/16/83 2/18/83 2/20/83	Tennessee So. Carolina La. Tech 3 (5-3) Opponent Georgia ODU Tennessee Rutgers Auburn Georgia	14 14 7 7 4 7 8	12 1 Opp. 10 6 6 13 14 12	N A Site H H H A	W/L W/L W W L W U	73-69 60-82 Score 66-59 80-66 85-95 89-80 77-55 81-99	+4 -22 Pt. Diff. +7 +14 -10 +9 +22 -18	2/14/89 2/25/89 1989-90 Date 1/7/90 1/11/90 1/22/90 2/3/90 2/24/90 1990-91	Auburn (0-5) Opponent Vanderbilt LSU Tennessee Georgia Auburn (0-5)	NR NR NR NR NR NR	Opp. 20 16 3 4 11	A N Site A H H A A	W/L L L L L	72-86 70-89 Score 70-79 79-80 60-76 75-78 60-68	-19 Pt. Diff9 (OT) -1 -16 -3 -8	3/1/96 1996-97 Date 1/8/97 1/12/97 1/14/97 1/22/97 1/25/97 2/8/97	Auburn (1-7) Opponent Vanderbilt Tennessee Western Ky. Alabama Arkansas Georgia	NR NR NR NR NR NR NR	0pp. 8 9 18 4 13 6 10	Site H A H N A	W/L L L W L L	\$core 54-65 61-84 79-73 62-78 55-88 62-80	Pt. Diff11 -23 +6 -16 -33 -18
3/18/82 3/20/82 11982-83 Date 1/30/83 2/5/83 2/9/83 2/16/83 2/18/83 2/20/83 2/20/83	Tennessee So. Carolina La. Tech 3 (5-3) Opponent Georgia ODU Tennessee Rutgers Auburn Georgia Tennessee	14 14 7 7 4 7 8 6	12 1 0pp. 10 6 6 13 14 12 8	Site H H H A A A	W/L W/L W U U W U W U W U U W	73-69 60-82 Score 66-59 80-66 85-95 89-80 77-55 81-99 81-69	+4 -22 Pt. Diff. +7 +14 -10 +9 +22 -18 +12	2/14/89 2/25/89 1989-90 Date 1/7/90 1/11/90 1/22/90 2/3/90 2/24/90 1990-91 Date	Auburn (0-5) Opponent Vanderbilt LSU Tennessee Georgia Auburn (0-5) Opponent	NR NR NR NR NR NR NR	Opp. 20 16 3 4 11 Opp.	Site A H A A	W/L L L L L W/L	72-86 70-89 Score 70-79 79-80 60-76 75-78 60-68	-19 Pt. Diff. -9 (OT) -1 -16 -3 -8 Pt. Diff.	3/1/96 1996-97 Date 1/8/97 1/12/97 1/12/97 1/22/97 1/25/97 2/8/97 2/13/97 2/28/97	Auburn (1-7) Opponent Vanderbilt Tennessee Western Ky. Alabama Arkansas Georgia Florida Arkansas	NR NR NR NR NR NR NR NR	0pp. 8 9 18 4 13 6 10	Site H A H N A H	W/L L L W L L L	\$core 54-65 61-84 79-73 62-78 55-88 62-80 53-77	Pt. Diff11 -23 +6 -16 -33 -18 -24
3/18/82 3/20/82 1982-83 Date 1/30/83 2/5/83 2/9/83 2/16/83 2/18/83 2/20/83 2/20/83	Tennessee So. Carolina La. Tech 3 (5-3) Opponent Georgia ODU Tennessee Rutgers Auburn Georgia	14 14 7 7 4 7 8	12 1 Opp. 10 6 6 13 14 12	N A Site H H H A	W/L W/L W W L W U	73-69 60-82 Score 66-59 80-66 85-95 89-80 77-55 81-99	+4 -22 Pt. Diff. +7 +14 -10 +9 +22 -18	2/14/89 2/25/89 1989-90 Date 1/7/90 1/11/90 1/22/90 2/3/90 2/24/90 1990-91 Date 1/6/91	Auburn (0-5) Opponent Vanderbilt LSU Tennessee Georgia Auburn (0-5) Opponent LSU	NR NR NR NR NR NR NR	1 Opp. 20 16 3 4 11	A N Site A H H A A	W/L L L L L	72-86 70-89 Score 70-79 79-80 60-76 75-78 60-68 Score 74-78	-19 Pt. Diff. -9 (OT) -1 -16 -3 -8 Pt. Diff4	3/1/96 1996-97 Date 1/8/97 1/12/97 1/14/97 1/25/97 1/25/97 2/8/97 2/13/97 2/28/97 1997-98	Auburn (1-7) Opponent Vanderbilt Tennessee Western Ky. Alabama Arkansas Georgia Florida Arkansas (2-4)	NR UK NR NR NR NR NR NR NR NR	Opp. 8 9 18 4 13 6 10 23	Site H A H N A H H	W/L L W L L L L	\$core 54-65 61-84 79-73 62-78 55-88 62-80 53-77 60-71	Pt. Diff11 -23 +6 -16 -33 -18 -24
3/18/82 3/20/82 1982-83 Date 1/30/83 2/5/83 2/9/83 2/16/83 2/18/83 2/20/83 2/27/83 3/3/83	Tennessee So. Carolina La. Tech 3 (5-3) Opponent Georgia ODU Tennessee Rutgers Auburn Georgia Tennessee Auburn Georgia	14 14 7 7 4 7 8 6	12 1 0pp. 10 6 6 13 14 12 8	Site H H H A A A	W/L W/L W U U W U W U W U U W	73-69 60-82 Score 66-59 80-66 85-95 89-80 77-55 81-99 81-69	+4 -22 Pt. Diff. +7 +14 -10 +9 +22 -18 +12	2/14/89 2/25/89 1989-90 Date 1/7/90 1/11/90 1/22/90 2/3/90 2/24/90 1990-91 Date 1/6/91 1/12/91	Auburn (0-5) Opponent Vanderbilt LSU Tennessee Georgia Auburn (0-5) Opponent LSU Tennessee	NR UK NR NR NR NR NR NR	1 Opp. 20 16 3 4 11 Opp.	Site A H A A Site A A	W/L L L L L L L L L L L L L L L L L L L	72-86 70-89 Score 70-79 79-80 60-76 75-78 60-68 Score 74-78 70-80	-19 Pt. Diff. -9 (OT) -1 -16 -3 -8 Pt. Diff. -4 -10	3/1/96 1996-97 Date 1/8/97 1/12/97 1/14/97 1/22/97 1/25/97 2/8/97 2/13/97 2/28/97 1997-98 Date	Auburn (1-7) Opponent Vanderbilt Tennessee Western Ky. Alabama Arkansas Georgia Florida Arkansas (2-4) Opponent	UK NR NR NR NR NR NR NR	Opp. 8 9 18 4 13 6 10 23	Site H A H N A H H N	W/L L L L L L L L L L L	\$core 54-65 61-84 79-73 62-78 55-88 62-80 53-77 60-71 \$core	Pt. Diff11 -23 +6 -16 -33 -18 -24 -11
3/18/82 3/20/82 1982-83 Date 1/30/83 2/5/83 2/16/83 2/16/83 2/20/83 2/20/83 2/27/83 3/3/83	Tennessee So. Carolina La. Tech 3 (5-3) Opponent Georgia ODU Tennessee Rutgers Auburn Georgia Tennessee Auburn 4 (2-8)	14 14 7 7 4 7 7 8 6 6	12 1 10 6 6 13 14 12 8 14	Site H H A A N	W/L W/L W W L W L	73-69 60-82 Score 66-59 80-66 85-95 89-80 77-55 81-99 81-69 70-85	+4 -22 Pt. Diff. +7 +14 -10 +9 +22 -18 +12 -15	2/14/89 2/25/89 1989-90 Date 1/7/90 1/11/90 1/22/90 2/3/90 2/24/90 1990-91 Date 1/6/91 1/12/91 1/30/91	Auburn (0-5) Opponent Vanderbilt LSU Tennessee Georgia Auburn (0-5) Opponent LSU Tennessee Auburn	NR NR NR NR NR NR NR NR	Opp. 20 16 3 4 11 Opp. 17 4 7	Site A H A A Site A H H A A	W/L L L L L L L L L L L L L L L L L L L	72-86 70-89 Score 70-79 79-80 60-76 75-78 60-68 Score 74-78 70-80 65-72	-19 Pt. Diff. -9 (OT) -1 -16 -3 -8 Pt. Diff. -4 -10 -7	3/1/96 1996-97 Date 1/8/97 1/12/97 1/12/97 1/25/97 2/8/97 2/13/97 2/28/97 1997-98 Date 12/8/97	Auburn (1-7) Opponent Vanderbilt Tennessee Western Ky. Alabama Arkansas Georgia Florida Arkansas (2-4) Opponent Western Ky.	UK NR NR NR NR NR NR NR	Opp. 8 9 18 4 13 6 10 23 Opp. 14	Site H A H N A H H N	W/L L L L L L W L W L L W L W L L W L W	\$core 54-65 61-84 79-73 62-78 55-88 62-80 53-77 60-71 \$core 66-64 ((_Pt. Diff11 -23 +6 -16 -33 -18 -24 -11 _Pt. Diff. OT) +2
3/18/82 8/20/82 1982-83 Date 1/30/83 2/5/83 2/9/83 2/18/83 2/18/83 2/20/83 3/3/83 1983-84 Date	Tennessee So. Carolina La. Tech 3 (5-3) Opponent Georgia ODU Tennessee Rutgers Auburn Georgia Tennessee Auburn 4 (2-8) Opponent	14 14 7 7 4 7 7 8 6 6	12 1 10 6 6 13 14 12 8 14	Site H H A N Site	W/L W W L W L W L W L	73-69 60-82 Score 66-59 80-66 85-95 89-80 77-55 81-99 81-69 70-85	+4 -22 Pt. Diff. +7 +14 -10 +9 +22 -18 +12 -15	2/14/89 2/25/89 1989-90 Date 1/7/90 1/11/90 1/22/90 2/3/90 2/24/90 1990-91 Date 1/6/91 1/12/91 1/30/91 2/3/91	Auburn (0-5) Opponent Vanderbilt LSU Tennessee Georgia Auburn (0-5) Opponent LSU Tennessee Auburn Georgia	NR NR NR NR NR NR NR NR NR	Opp. 20 16 3 4 11 Opp. 17 4 7 4	Site A H A A Site A H H H H H H H H H H H H H H H H H H	W/L L L L L L L L L L L L L L L L L L L	72-86 70-89 70-79 79-80 60-76 75-78 60-68 Score 74-78 70-80 65-72 71-87	Pt. Diff	3/1/96 1996-97 Date 1/8/97 1/12/97 1/22/97 1/25/97 2/8/97 2/13/97 2/28/97 1997-98 Date 12/8/97 12/14/97	Auburn (1-7) Opponent Vanderbilt Tennessee Western Ky. Alabama Arkansas Georgia Florida Arkansas (2-4) Opponent Western Ky. Auburn	UK NR NR NR NR NR NR NR NR	Opp. 8 9 18 4 13 6 10 23 Opp. 14 16	Site H A H N A H H Site A	W/L L L L L W L L W W W W W W	\$core 54-65 61-84 79-73 62-78 55-88 62-80 53-77 60-71 \$ccore 66-64 (68-67)	Pt. Diff11 -23 +6 -16 -33 -18 -24 -11 Pt. Diff. OT) +2 +1
2/18/82 8/20/82 1982-83 Date 1/30/83 2/5/83 2/9/83 2/16/83 2/216/83 2/20/83 2/27/83 3/3/83 1983-84 Date 12/2/83	Tennessee So. Carolina La. Tech 3 (5-3) Opponent Georgia ODU Tennessee Rutgers Auburn Georgia Tennessee Auburn 4 (2-8) Opponent Ohio State	14 14 7 7 4 7 8 6 6 6	12 1 0pp. 10 6 6 13 14 12 8 14	N A Site H H A A A N Site A	W L W W L W L W L W L W L W L W L W L W	73-69 60-82 Score 66-59 80-66 85-95 89-80 77-55 81-99 81-69 70-85	+4 -22 Pt. Diff. +7 +14 -10 +9 +22 -18 +12 -15	2/14/89 2/25/89 1989-90 Date 1/7/90 1/11/90 1/22/90 2/3/90 2/24/90 1990-91 Date 1/6/91 1/12/91 1/30/91	Auburn (0-5) Opponent Vanderbilt LSU Tennessee Georgia Auburn (0-5) Opponent LSU Tennessee Auburn	NR NR NR NR NR NR NR NR NR	Opp. 20 16 3 4 11 Opp. 17 4 7	Site A H A A Site A H H A A	W/L L L L L L L L L L L L L L L L L L L	72-86 70-89 Score 70-79 79-80 60-76 75-78 60-68 Score 74-78 70-80 65-72	-19 Pt. Diff. -9 (OT) -1 -16 -3 -8 Pt. Diff. -4 -10 -7	3/1/96 1996-97 Date 1/8/97 1/12/97 1/22/97 1/25/97 2/8/97 2/13/97 2/28/97 1997-98 Date 12/8/97 12/14/97 1/4/98	Auburn (1-7) Opponent Vanderbilt Tennessee Western Ky. Alabama Arkansas Georgia Florida Arkansas (2-4) Opponent Western Ky. Auburn Florida	NR	0pp. 8 9 18 4 13 6 10 23 0pp. 14 16 12	Site H A H N A H N Site A H A	W/L W L L L W W L W L L L L L L L L L L	\$core 54-65 61-84 79-73 62-78 55-88 62-80 53-77 60-71 \$core 66-64 (68-67 58-100)	_Pt. Diff11 -23 +6 -16 -33 -18 -24 -11 _Pt. Diff. OT) +2 +1 -42
3/18/82 3/20/82 11982-83 Date 11/30/83 2/5/83 2/16/83 2/18/83 2/20/83 2/27/83 3/3/83 11983-84 Date 11/2/83	Tennessee So. Carolina La. Tech 3 (5-3) Opponent Georgia ODU Tennessee Rutgers Auburn Georgia Tennessee Auburn 4 (2-8) Opponent Ohio State B Alabama	14 14 UK 7 7 8 6 6 6 UK NR 20	12 1 10 6 6 13 14 12 8 14 Opp.	Site H H A A N Site A H	W L W L W L W L W L W L L W L W L L W L W L L W L W L L W L	73-69 60-82 Score 66-59 80-66 85-95 89-80 77-55 81-99 81-69 70-85 Score 73-68 49-78	+4 -22 Pt. Diff +7 +14 -10 +9 +22 -18 +12 -15 Pt. Diff +5 -29	2/14/89 2/25/89 1989-90 Date 1/7/90 1/11/90 1/22/90 2/34/90 2/24/90 1990-91 Date 1/6/91 1/12/91 1/30/91 2/3/91 3/2/91	Auburn (0-5) Opponent Vanderbilt LSU Tennessee Georgia Auburn (0-5) Opponent LSU Tennessee Auburn Georgia LSU	NR NR NR NR NR NR NR NR NR	Opp. 20 16 3 4 11 Opp. 17 4 7 4	Site A H A A Site A H H H H H H H H H H H H H H H H H H	W/L L L L L L L L L L L L L L L L L L L	72-86 70-89 70-79 79-80 60-76 75-78 60-68 Score 74-78 70-80 65-72 71-87	Pt. Diff	3/1/96 1996-97 Date 1/8/97 1/12/97 1/22/97 1/25/97 2/8/97 2/13/97 2/28/97 1997-98 Date 12/8/97 1/2/4/98 1/7/98	Auburn (1-7) Opponent Vanderbilt Tennessee Western Ky. Alabama Arkansas Georgia Florida Arkansas (2-4) Opponent Western Ky. Auburn Florida Vanderbilt	NR	0pp. 8 9 18 4 13 6 10 23 0pp. 14 16 12 6	Site H A H N A H N Site A H A A	W/L W L L W W L L L L	\$\frac{\score}{54-65}\$ 61-84 79-73 62-78 55-88 62-80 53-77 60-71 \$\frac{\score}{66-64 ((68-67))}\$ 58-100 54-64	Pt. Diff11 -23 +6 -16 -16 -33 -18 -24 -11 Pt. Diff. OT) +2 +1 -42 -10
2/18/82 3/20/82 1982-83 Date 1/30/83 2/5/83 2/16/83 2/18/83 2/20/83 2/27/83 3/3/83 1983-84 Date 12/2/83 12/20/83 1/7/84	Tennessee So. Carolina La. Tech 3 (5-3) Opponent Georgia ODU Tennessee Rutgers Auburn Georgia Tennessee Auburn 4 (2-8) Opponent Ohio State Alabama Georgia	14 14 7 7 4 7 7 8 6 6 6 WK NR 20 NR	12 1 10 6 6 13 14 12 8 14 Opp. 16 16 3	Site H H A A N Site A H H H A H A H A H A H A H A H A H A	W L W L W L L L L L L L L L L L L L L L	73-69 60-82 Score 66-59 80-66 85-95 81-99 81-69 70-85 Score 73-68 49-78 68-69	+4 -22 Pt. Diff. +7 +14 -10 +9 +22 -18 +12 -15 Pt. Diff. +5 -29 -1	2/14/89 2/25/89 1989-90 Date 1/7/90 1/11/90 1/22/90 2/3/90 2/24/90 1990-91 Date 1/6/91 1/12/91 1/30/91 2/3/91 3/2/91	Auburn (0-5) Opponent Vanderbilt LSU Tennessee Georgia Auburn (0-5) Opponent LSU Tennessee Auburn Georgia LSU	UK NR NR NR NR NR NR NR	Opp. 20 16 3 4 11	Site A H A A Site A H N N	W/L L L L L L L L L L L L L L L L L L L	72-86 70-89 Score 70-79 79-80 60-76 60-76 60-68 Score 74-78 70-80 65-72 71-87 79-96	-19 Pt. Diff. -9 (OT) -1 -16 -3 -8 Pt. Diff. -4 -10 -7 -16 -17	3/1/96 1996-97 Date 1/8/97 1/12/97 1/22/97 1/25/97 2/8/97 2/13/97 2/28/97 1997-98 Date 12/8/97 12/14/97 1/4/98 1/7/98 1/18/98	Auburn (1-7) Opponent Vanderbilt Tennessee Western Ky. Alabama Arkansas Georgia Florida Arkansas (2-4) Opponent Western Ky. Auburn Florida Vanderbilt Tennessee	NR N	Opp. 8 9 18 4 13 6 10 23 Opp. 14 16 12 6 1	Site H A H N A H H N Site A H A H H A	W/L W L L W W L L L L	\$\$\frac{\$\score}{54-65}\$\$61-84\$\$62-80\$\$53-77\$\$60-71\$\$\$\frac{\$\score}{66-64}\$\$(68-67\$\$58-100\$\$54-64\$\$65-93\$\$\$\$	_Pt. Diff11 -23 +6 -16 -33 -18 -24 -11 _Pt. Diff. OT) +2 +2 -42 -10 -28
2/18/82 3/20/82 1982-83 Date 1/30/83 2/5/83 2/16/83 2/18/83 2/20/83 2/27/83 3/3/83 1983-84 Date 12/2/83 1/7/84 1/17/84	Tennessee So. Carolina La. Tech 3 (5-3) Opponent Georgia ODU Tennessee Rutgers Auburn Georgia Tennessee Auburn 4 (2-8) Opponent Ohio State Alabama Georgia Rutgers	14 14 7 7 4 7 7 8 6 6 6 WK NR 20 NR NR	12 1 10 6 6 13 14 12 8 14 14 16 16 3 20	Site H H A A N Site A H H H H A H A A N	W L W L W L L W L L W W L L W W L L W W L L W W L L W W L L W W M M M M	73-69 60-82 Score 66-59 80-66 85-95 81-99 81-69 70-85 Score 73-68 49-78 68-69 74-45	+4 -22 Pt. Diff. +7 +14 -10 +9 +22 -18 +12 -15 Pt. Diff. +5 -29 -1 +29	2/14/89 2/25/89 1989-90 Date 1/7/90 1/11/90 1/22/90 2/3/90 2/24/90 1990-91 Date 1/12/91 1/30/91 2/3/91 3/2/91 1991-92 Date	Auburn (0-5) Opponent Vanderbilt LSU Tennessee Georgia Auburn (0-5) Opponent LSU Tennessee Auburn Georgia LSU (2-7) Opponent	UK NR	Opp. 20 16 3 4 11 17 4 7 4 12 Opp. Opp.	Site A H H A A Site N Site Site Site Site N	W/L L L L L L L L L L L L L L L L L L L	72-86 70-89 Score 70-79 79-80 60-76 75-78 60-68 Score 74-78 70-80 65-72 71-87 79-96	-19 Pt. Diff. -9 (OT) -1 -16 -3 -8 Pt. Diff. -4 -10 -7 -16 -17	3/1/96 1996-97 Date 1/8/97 1/12/97 1/22/97 1/25/97 2/8/97 2/13/97 2/28/97 1997-98 Date 12/8/97 1/2/4/98 1/7/98	Auburn (1-7) Opponent Vanderbilt Tennessee Western Ky. Alabama Arkansas Georgia Florida Arkansas (2-4) Opponent Western Ky. Auburn Florida Vanderbilt	NR	Opp. 8 9 18 4 13 6 10 23 Opp. 14 16 12 6 1	Site H A H N A H N Site A H A A	W/L W L L W W L L L L	\$\frac{\score}{54-65}\$ 61-84 79-73 62-78 55-88 62-80 53-77 60-71 \$\frac{\score}{66-64 ((68-67))}\$ 58-100 54-64	Pt. Diff11 -23 +6 -16 -16 -33 -18 -24 -11 Pt. Diff. OT) +2 +1 -42 -10
2/18/82 3/20/82 1982-83 Date 1/30/83 2/5/83 2/9/83 2/16/83 2/218/83 2/20/83 2/27/83 3/3/83 1983-84 Date 12/2/83 1/7/84 1/17/84 1/17/84	Tennessee So. Carolina La. Tech 3 (5-3) Opponent Georgia ODU Tennessee Rutgers Auburn Georgia Tennessee Auburn 4 (2-8) Opponent Ohio State 3 Alabama Georgia Rutgers Vanderbilt	14 14 7 7 4 7 7 8 6 6 6 WK NR 20 NR NR NR	12 1 10 6 6 13 14 12 8 14 14 16 16 3 20 20	Site H H A A A N Site A H H A	W L W L W L W L W L L W	73-69 60-82 Score 66-59 80-66 85-95 81-99 81-69 70-85 Score 73-68 49-78 68-69 74-45 74-77	+4 -22 Pt. Diff. +7 +14 -10 +9 +22 -18 +12 -15 Pt. Diff. +5 -29 -1 +29 -3	2/14/89 2/25/89 1989-90 Date 1/7/90 1/11/90 1/22/90 2/3/90 2/24/90 1990-91 Date 1/12/91 1/30/91 2/3/91 3/2/91 1991-92 Date 11/23/91	Auburn (0-5) Opponent Vanderbilt LSU Tennessee Georgia Auburn (0-5) Opponent LSU Tennessee Auburn Georgia LSU (2-7) Opponent lowa	UK NR	Opp. 20 16 3 4 11 Opp. 17 4 7 4 12	Site A H A A Site N Site H N Site H N	W/L L L L L L L L L L L L L L L L L L L	72-86 70-89 Score 70-79 79-80 60-76 75-78 60-68 Score 74-78 70-80 65-72 71-87 79-96	Pt. Diff	3/1/96 1996-97 Date 1/8/97 1/12/97 1/12/97 1/25/97 2/8/97 2/13/97 2/28/97 1997-98 Date 12/8/97 12/14/97 1/4/98 1/18/98 1/18/98	Auburn (1-7) Opponent Vanderbilt Tennessee Western Ky. Alabama Arkansas Georgia Florida Arkansas (2-4) Opponent Western Ky. Auburn Florida Vanderbilt Tennessee Florida	NR N	Opp. 8 9 18 4 13 6 10 23 Opp. 14 16 12 6 1	Site H A H N A H H N Site A H A H H A	W/L W L L W W L L L L	\$\$\frac{\$\score}{54-65}\$\$61-84\$\$62-80\$\$53-77\$\$60-71\$\$\$\frac{\$\score}{66-64}\$\$(68-67\$\$58-100\$\$54-64\$\$65-93\$\$\$\$	_Pt. Diff11 -23 +6 -16 -33 -18 -24 -11 _Pt. Diff. OT) +2 +2 -42 -10 -28
2/18/82 3/20/82 1982-83 Date 1/30/83 2/5/83 2/9/83 2/16/83 2/20/83 2/20/83 2/27/83 3/3/83 1983-84 Date 112/2/83 12/20/83 1/7/84 1/17/84 1/17/84 1/17/84 1/12/84 1/12/84	Tennessee So. Carolina La. Tech 3 (5-3) Opponent Georgia ODU Tennessee Rutgers Auburn Georgia Tennessee Auburn 4 (2-8) Opponent Ohio State B Alabama Georgia Rutgers Vanderbilt Tennessee	14 14 7 7 4 7 7 8 6 6 6 WK NR 20 NR NR NR NR NR NR	12 1 10 6 6 13 14 12 8 14 14 0 0 16 16 3 20 20 11	Site H H A A N N Site A H H A A H H A A H	W L W L L W L L L L L L	73-69 60-82 Score 66-59 80-66 85-95 81-99 81-69 70-85 Score 73-68 49-78 68-69 74-45 74-77 63-75	+4 -22 Pt. Diff. +7 +14 -10 +9 +22 -18 +12 -15 Pt. Diff. +5 -29 -1 +29 -3 -12	2/14/89 2/25/89 1989-90 Date 1/7/90 1/11/90 2/3/90 2/24/90 1990-91 Date 1/6/91 1/12/91 1/30/91 2/3/91 3/2/91 1991-92 Date 11/23/91	Auburn (0-5) Opponent Vanderbilt LSU Tennessee Georgia Auburn (0-5) Opponent LSU Tennessee Auburn Georgia LSU (2-7) Opponent lowa Western Ky.	UK NR	Opp. 20 16 3 4 11 17 4 7 4 12 Opp. 9 8	Site A H H A A Site A H H N Site A A H H N	W/L L L L L L L L L L L L L L L L L L L	72-86 70-89 Score 70-79 79-80 60-76 75-78 60-68 Score 74-78 70-80 65-72 71-87 79-96	-19 Pt. Diff. -9 (OT) -1 -16 -3 -8 Pt. Diff. -4 -10 -7 -16 -17	3/1/96 1996-97 Date 1/8/97 1/12/97 1/14/97 1/25/97 2/8/97 2/13/97 2/28/97 1997-98 Date 12/8/97 12/14/97 1/4/98 1/7/98 1/18/98 1/28/98	Auburn (1-7) Opponent Vanderbilt Tennessee Western Ky. Alabama Arkansas Georgia Florida Arkansas (2-4) Opponent Western Ky. Auburn Florida Vanderbilt Tennessee Florida (3-6)	UK NR	Opp. 8 9 18 4 13 6 10 23 Opp. 14 16 12 6 1 14	Site H A H N A H H N Site A H A H H A	W/L U U U U U U U U U U U U U	\$core 54-65 61-84 79-73 62-78 62-80 53-77 60-71 \$core 66-64 (168-67 58-100 54-65-93 63-70	Pt. Diff11 -23 +6 -16 -33 -18 -24 -11 Pt. Diff. OT) +2 +1 -42 -10 -28 -7
2/18/82 3/20/82 1982-83 1982-83 1982-83 1/30/83 2/9/83 2/16/83 2/16/83 2/16/83 2/27/83 3/3/83 1983-84 12/2/83 12/2/83 1/17/84 1/17/84 1/17/84 1/17/84 1/22/84 1/25/84	Tennessee So. Carolina La. Tech 3 (5-3) Opponent Georgia ODU Tennessee Rutgers Auburn Georgia Tennessee Auburn 4 (2-8) Opponent Ohio State 3 Alabama Georgia Rutgers Vanderbilt Tennessee Georgia	14 14 7 7 4 7 7 8 6 6 6 WK NR 20 NR NR NR NR NR NR NR NR NR NR	12 1 10 6 6 6 13 14 12 8 14 14 20 20 11 4	Site H H A A A N Site A H H A A H A A H A A H A A H A A H A A H A A H A A H A A H A A H A A H A A A H A A A H A A A H A A A H A A A H A A A H A	W L W L L L L L L L	73-69 60-82 Score 66-59 80-66 85-95 89-80 77-55 81-99 81-69 70-85 Score 73-68 49-78 68-69 74-45 74-77 63-75 61-87	+4 -22 Pt. Diff. +7 +14 -10 +9 +22 -18 +12 -15 Pt. Diff. +5 -29 -1 +29 -3 -12 -26	2/14/89 2/25/89 1989-90 Date 1/7/90 1/11/90 1/22/90 2/24/90 1990-91 Date 1/6/91 1/12/91 1/30/91 2/3/91 3/2/91 1991-92 Date 11/23/91 12/11/91 12/14/91	Auburn (0-5) Opponent Vanderbilt LSU Tennessee Georgia Auburn (0-5) Opponent LSU Tennessee Auburn Georgia LSU (2-7) Opponent lowa	UK NR	Opp. 20 16 3 4 11	Site A H A A Site N Site H N Site H N	W/L L L L L L L L L L L L L L L L L L L	72-86 70-89 Score 70-79 70-79 70-79 60-76 75-78 60-68 Score 74-78 70-80 65-72 71-87 79-96 Score 74-68 67-66	-19 Pt. Diff. -9 (OT) -1 -16 -3 -8 Pt. Diff. -4 -10 -7 -16 -17 Pt. Diff. -6 +1	3/1/96 1996-97 Date 1/8/97 1/12/97 1/22/97 1/25/97 2/8/97 2/13/97 2/28/97 1997-98 Date 12/8/97 12/14/98 1/1/98 1/18/98 1/18/98 1/28/98 1998-99 Date	Auburn (1-7) Opponent Vanderbilt Tennessee Western Ky. Alabama Arkansas Georgia Florida Arkansas (2-4) Opponent Western Ky. Auburn Florida Vanderbilt Tennessee Florida (3-6) Opponent	UK NR	Opp. 8 9 18 4 13 6 10 23 Opp. 14 16 12 6 1 14 Opp.	Site H A H N A H H N Site H A H A H A H A H A H A A H H H H H H	W/L W L L L W L L L L W W W L L	Score 54-65 61-84 79-73 62-78 55-88 62-80 53-77 60-71 Score 66-64 (68-67 58-100 54-64 65-93 63-70 Score	Pt. Diff11 -23 +6 -16 -33 -18 -24 -11 Pt. Diff. OT) +2 -10 -28 -7
2/18/82 3/20/82 11982-83 Date 11/30/83 2/5/83 2/16/83 2/16/83 2/16/83 2/27/83 3/3/83 11983-84 Date 11/2/84 1/17/84 1/17/84 1/12/84 1/12/84 1/25/84 2/12/84	Tennessee So. Carolina La. Tech 3 (5-3) Opponent Georgia ODU Tennessee Rutgers Auburn Georgia Tennessee Auburn 4 (2-8) Opponent Ohio State 3 Alabama Georgia Rutgers Vanderbilt Tennessee Georgia Tennessee	14 14 7 7 7 8 6 6 6 WK NR 20 NR NR NR NR NR NR NR NR NR	12 1 10 6 6 6 13 14 12 8 14 14 	N A Site H H A A N N Site A H H A A A A A A A A A A A A A A A A	W/L W U W U W U W U U U U U U U U U U U U	73-69 60-82 Score 66-59 80-66 85-95 89-80 77-55 81-99 81-69 70-85 Score 73-68 49-78 68-69 74-45 74-77 63-75 61-87 65-67	+4 -22 Pt. Diff. +7 +14 -10 +9 +22 -18 +12 -15 Pt. Diff. +5 -29 -1 +29 -3 -12 -26 -2	2/14/89 2/25/89 1989-90 Date 1/7/90 1/11/90 1/22/90 2/24/90 1990-91 Date 1/6/91 1/12/91 1/30/91 2/3/91 3/2/91 1991-92 Date 11/23/91 12/11/91 12/14/91	Auburn (0-5) Opponent Vanderbilt LSU Tennessee Georgia Auburn (0-5) Opponent LSU Tennessee Auburn Georgia LSU (2-7) Opponent lowa Western Ky. George Wash	UK NR	Opp. 20 16 3 4 11	A N Site A A A H H N Site H A A A	W/L L L L L L L L L L L L L	72-86 70-89 70-79 70-79 70-79 60-76 75-78 60-68 Score 74-78 70-96 Score 71-87 79-96	-19 Pt. Diff. -9 (OT) -1 -16 -3 -8 Pt. Diff. -4 -10 -7 -16 -17 Pt. Diff. -6 +1 -9	3/1/96 1996-97 Date 1/8/97 1/12/97 1/22/97 1/25/97 2/8/97 2/13/97 2/28/97 1997-98 Date 12/8/97 1/4/98 1/7/98 1/18/98 1/18/98 1/28/98 1998-99 Date 11/29/98	Auburn (1-7) Opponent Vanderbilt Tennessee Western Ky. Alabama Arkansas Georgia Florida Arkansas (2-4) Opponent Western Ky. Auburn Florida Vanderbilt Tennessee Florida (3-6) Opponent UCLA	UK NR	Opp. 8 9 18 4 13 6 10 23 Opp. 14 16 12 6 1 14 Opp. 12	Site H A H N A H H N Site H A A H H A A H H N	W/L L L L L L L L L L L W/L W W L L L L	Score 54-65 61-84 79-73 62-78 55-88 62-80 53-77 60-71 Score 66-64 (68-67 58-100 54-64 65-93 63-70 Score 54-64	Pt. Diff11 -23 +66 -16 -33 -18 -24 -11 Pt. Diff. OT) +2 -10 -28 -7 Pt. Diff10
3/18/82 3/20/82 1982-83 Date 1/30/83 2/5/83 2/16/83 2/16/83 2/16/83 2/20/83 2/27/83 3/3/83 1983-84 Date 12/2/83 12/20/83 1/7/84 1/17/84 1/17/84 1/17/84 1/22/84 1/25/84 1/25/84 2/5/84 2/12/84	Tennessee So. Carolina La. Tech 3 (5-3) Opponent Georgia ODU Tennessee Rutgers Auburn Georgia Tennessee Auburn 4 (2-8) Opponent Ohio State 3 Alabama Georgia Rutgers Vanderbilt Tennessee Georgia Tennessee Auburn	14 14 7 7 7 8 6 6 6 WK NR 20 NR NR NR NR NR NR NR NR NR NR NR	12 1 10 6 6 13 14 12 8 14 12 8 14 16 16 3 20 20 11 4 6	Site H H A A N Site A H H A A A A A A A	W/L W U W U W U U U U U U U U U U U U U U	73-69 60-82 Score 66-59 80-66 85-95 89-80 77-55 81-99 81-69 70-85 Score 73-68 49-78 68-69 74-75 63-75 61-87 63-75 61-87 65-67 63-83	+4 -22 Pt. Diff +7 +14 -10 +9 +22 -18 +12 -15 Pt. Diff +5 -29 -1 +29 -3 -12 -26 -2 -20	2/14/89 2/25/89 1989-90 Date 1/7/90 1/11/90 2/3/90 2/24/90 1990-91 Date 1/6/91 1/12/91 1/30/91 2/3/91 3/2/91 1991-92 Date 11/23/91 12/11/91 12/14/91 12/14/91 12/14/92 2/8/92	Auburn (0-5) Opponent Vanderbilt LSU Tennessee Georgia Auburn (0-5) Opponent LSU Tennessee Auburn Georgia LSU (2-7) Opponent lowa Western Ky. George Wash Connecticut Alabama Tennessee	UK NR	Opp. 20 16 3 4 11 7 4 12 Opp. 9 8 12 19 24 4	Site A H A A Site A H H A A A H H A A H H A A A A A H A A A A H	W/L L L L L L L L L L L L L L L L L L L	72-86 70-89 Score 70-79 70-79 70-79 60-76 75-78 60-68 Score 74-78 79-96 Score 74-68 67-66 62-71 81-53 81-53 52-77	Pt. Diff	3/1/96 1996-97 Date 1/8/97 1/12/97 1/22/97 1/25/97 2/8/97 2/13/97 2/28/97 1997-98 Date 12/8/97 1/4/98 1/18/98 1/18/98 1/18/98 1/98 1998-99 Date 11/29/98 1/3/99	Auburn (1-7) Opponent Vanderbilt Tennessee Western Ky. Alabama Arkansas Georgia Florida Arkansas (2-4) Opponent Western Ky. Auburn Florida Vanderbilt Tennessee Florida (3-6) Opponent UCLA Florida	UK NR	Opp. 8 9 18 4 13 6 10 23 Opp. 14 16 12 6 1 14 Opp. 12 20	Site H A H N A H H N Site A H A H H H H H H H H H H H H H H H H	W/L L L L L L L L L L L L L L L L L L L	Score 54-65 61-84 79-73 62-78 55-88 62-80 53-77 60-71 Score 66-64 (68-67 58-100 54-64 65-93 63-70 Score 54-64 63-77	Pt. Diff11 -23 +6 -16 -16 -33 -18 -24 -11 Pt. Diff. OT) +2 -10 -28 -7 Pt. Diff10 -14
3/18/82 3/20/82 1982-83 Date 1/30/83 2/5/83 2/9/83 2/16/83 2/18/83 2/20/83 3/3/83 1983-84 Date 12/2/83	Tennessee So. Carolina La. Tech 3 (5-3) Opponent Georgia ODU Tennessee Rutgers Auburn Georgia Tennessee Auburn 4 (2-8) Opponent Ohio State 3 Alabama Georgia Rutgers Vanderbilt Tennessee Georgia Tennessee	14 14 7 7 7 8 6 6 6 WK NR 20 NR NR NR NR NR NR NR NR NR	12 1 10 6 6 13 14 12 8 14 12 8 14 16 16 3 20 20 11 4 6	N A Site H H A A N N Site A H H A A A A A A A A A A A A A A A A	W/L W U W U W U W U U U U U U U U U U U U	73-69 60-82 Score 66-59 80-66 85-95 89-80 77-55 81-99 81-69 70-85 Score 73-68 49-78 68-69 74-45 74-77 63-75 61-87 65-67	+4 -22 Pt. Diff. +7 +14 -10 +9 +22 -18 +12 -15 Pt. Diff. +5 -29 -1 +29 -3 -12 -26 -2	2/14/89 2/25/89 1989-90 Date 1/7/90 1/11/90 2/3/90 2/24/90 1990-91 Date 1/6/91 1/12/91 1/30/91 2/3/91 3/2/91 1991-92 Date 11/23/91 12/11/91 12/14/91 12/14/91 12/14/92 2/8/92	Auburn (0-5) Opponent Vanderbilt LSU Tennessee Georgia Auburn (0-5) Opponent LSU Tennessee Auburn Georgia LSU (2-7) Opponent lowa Western Ky. George Wash Connecticut Alabama	UK NR	Opp. 20 16 3 4 11 Opp. 17 4 7 4 12 Opp. 8 12 19 24	A N Site A A A H H N Site H A A A A A A	W/L L L L L L L L L L L L L L L L L L L	72-86 70-89 Score 70-79 79-80 60-76 75-78 60-68 Score 74-78 70-80 65-72 71-87 79-96 Score 74-68 67-66 62-71 72-78	Pt. Diff	3/1/96 1996-97 Date 1/8/97 1/12/97 1/22/97 1/25/97 2/8/97 2/13/97 2/28/97 1997-98 Date 12/8/97 1/4/98 1/18/98 1/18/98 1/18/98 1/98 1998-99 Date 11/29/98 1/3/99	Auburn (1-7) Opponent Vanderbilt Tennessee Western Ky. Alabama Arkansas Georgia Florida Arkansas (2-4) Opponent Western Ky. Auburn Florida Vanderbilt Tennessee Florida (3-6) Opponent UCLA	UK NR	Opp. 8 9 18 4 13 6 10 23 Opp. 14 16 12 6 1 14 Opp. 12 20	Site H A H N A H H N Site H A A H H A A H H N	W/L L L L L L L L L L L W/L W W L L L L	Score 54-65 61-84 79-73 62-78 55-88 62-80 53-77 60-71 Score 66-64 (68-67 58-100 54-64 65-93 63-70 Score 54-64	Pt. Diff11 -23 +66 -16 -33 -18 -24 -11 Pt. Diff. OT) +2 -10 -28 -7 Pt. Diff10

N

W

95-87

+8

NR 17

NR 2

3/7/92

3/8/92

Alabama

Tennessee

NR 18 H

NR 19

W

Н L 76-72

67-68

1/24/99 Alabama

Auburn

2/4/99

+4





IS

	AR-		_	•			
2/7/99	Georgia	NR	8	Н	W	80-76	+4
2/26/99	LSU	NR	17	N	W	81-71	+10
2/27/99	Georgia	NR	14	Н	L	62-68	-(
3/14/99	UCLA	NR	15	N	L	63-87	-24
1999-00							
Date	Opponent	UK	Opp.	Site	W/L	Score	Pt. Diff
11/24/99	Connecticut	NR	1	A	L	62-68	-(
12/18/99	Purdue	NR	12	N	L	40-48	-8
1/6/00	Auburn	NR	5	Н	W	71-69	+2
1/20/00	LSU	NR	14	Н	L	59-66	-7
1/23/00	Tennessee	NR	2	Н	L	65-71	-(
1/30/00	Tennessee	NR	4	Α	L	48-77	-29
2/17/00	Georgia	NR	3	Н	L	69-73	-4
2/27/00	Miss. State	NR	20	Н	L	46-63	-17
3/3/00	Georgia	NR	2	N	L	45-63	-18
2000-01							
Date	Opponent	UK	Орр.	Site	W/L	Score	Pt. Diff
12/1/00	Purdue	NR	6	Н	L	67-87	-20
12/6/00	Xavier	NR	19	Α	L	62-80	-18
1/4/01	Auburn	NR	20	Α	L	40-73	-33
1/7/01	Florida	NR	14	Н	L	48-85	-3
1/11/01	Vanderbilt	NR	18	Н	L	61-91	-30
1/18/01	LSU	NR	12	Α	L	64-87	-23
1/21/01	Tennessee	NR	2	Н	L	38-110	-72
1/27/01	Tennessee	NR	3	Α	L	39-83	-44
2/15/01	Georgia	NR	5	Α	L	58-91	-33
3/1/01	LSU	NR	16	N	L	57-72	-1!
2001-02	2 (0-8)						
Date	Opponent	UK	Орр.	Site	W/L	Score	Pt. Diff
11/28/01	UNC	NR	24	Α	L	64-102	-38
1/10/02	Vanderbilt	NR	8	Α	L	54-71	-17
1/13/02	Auburn	NR	19	Н	L	66-70	-4
2/10/02	So. Carolina	NR	9	Н	L	73-74	-:
2/14/02	Florida	NR	14	Α	L	59-81	-22
2/19/02	Cincinnati	NR	25	Α	L	57-73	-10
0/04/	Vanderbilt	NR	6	Н	L	57-73	-10
2/21/02	variuerbiit				L		
	Tennessee	NR	4	Α	_	64-89	-2!
2/24/02	Tennessee	NR	4	Α	L	64-89	-2!
2/24/02 2002-03	Tennessee	NR UK	4 Opp.	A Site	W/L	64-89 Score	
2/24/02 2002-0 3 Date	Tennessee 3 (0-8)						Pt. Diff
2/24/02 2002-03 Date 1/16/03 1/19/03	Tennessee 3 (0-8) Opponent	UK	Орр.	Site	W/L	Score	Pt. Diff -43
2/24/02 2002-03 Date 1/16/03 1/19/03	Tennessee 3 (0-8) Opponent LSU	UK NR	Орр. 2	Site A	W/L L	Score 39-82	Pt. Diff -43
2/24/02 2002-03 Date 1/16/03 1/19/03 1/26/03	Tennessee 3 (0-8) Opponent LSU Vanderbilt	UK NR NR	Opp. 2 17	Site A A	W/L L L	Score 39-82 50-84	Pt. Diff -43 -34 -13
2/24/02 2002-03 Date 1/16/03 1/19/03 1/26/03 2/9/03	Tennessee 3 (0-8) Opponent LSU Vanderbilt Georgia	UK NR NR NR	Opp. 2 17 24	Site A A A	W/L L L L	Score 39-82 50-84 59-71	Pt. Diff -4: -34 -1: -2:
2/24/02 2002-03 Date 1/16/03 1/19/03 1/26/03 2/9/03 2/13/03	Tennessee 3 (0-8) Opponent LSU Vanderbilt Georgia Vanderbilt	UK NR NR NR	Opp. 2 17 24 18	Site A A A H	W/L L L L	Score 39-82 50-84 59-71 63-85	Pt. Difff -43 -34 -13 -22
2/24/02 2002-03 Date 1/16/03 1/19/03 1/26/03 2/9/03 2/13/03 2/16/03	Tennessee 3 (0-8) Opponent LSU Vanderbilt Georgia Vanderbilt Arkansas	UK NR NR NR NR	Opp. 2 17 24 18 13	Site A A A H H	W/L L L L L	Score 39-82 50-84 59-71 63-85 60-70	Pt. Diffi -4; -3; -1: -2; -10
2/24/02 2002-03 Date 1/16/03 1/19/03 1/26/03 2/9/03 2/13/03 2/16/03 2/27/03	Tennessee 8 (0-8) Opponent LSU Vanderbilt Georgia Vanderbilt Arkansas Miss. State	NR NR NR NR NR NR	Opp. 2 17 24 18 13 16	Site A A A H H	W/L L L L L L	39-82 50-84 59-71 63-85 60-70 46-96	-25 Pt. Difff -43 -34 -13 -22 -10 -50 -46 -15
2/21/02 2/24/02 2002-03 Date 1/16/03 1/19/03 2/9/03 2/13/03 2/16/03 2/27/03 3/2/03	Tennessee 3 (0-8) Opponent LSU Vanderbilt Georgia Vanderbilt Arkansas Miss. State So. Carolina Tennessee	UK NR NR NR NR NR NR	Opp. 2 17 24 18 13 16 16 3	Site A A A H H A A	W/L L L L L L L	39-82 50-84 59-71 63-85 60-70 46-96 51-97 69-84	Pt. Difff -43 -34 -13 -22 -10 -50 -46 -15
2/24/02 2002-03 Date 1/16/03 1/19/03 1/26/03 2/9/03 2/13/03 2/16/03 2/27/03 3/2/03 2003-04 Date	Tennessee 3 (0-8) Opponent LSU Vanderbilt Georgia Vanderbilt Arkansas Miss. State So. Carolina Tennessee 1 (0-7) Opponent	UK NR NR NR NR NR NR NR NR NR	Opp. 2 17 24 18 13 16 16 3	Site A A H H A A H	W/L L L L L L L W/L	\$core 39-82 50-84 59-71 63-85 60-70 46-96 51-97 69-84 \$core	Pt. Diffi -4: -31: -22 -11 -540 -1!
2/24/02 2002-03 Date 1/16/03 1/19/03 1/26/03 22/9/03 22/13/03 22/13/03 32/16/03 22/27/03 33/2/03 2003-04 Date 11/25/03	Tennessee 3 (0-8) Opponent LSU Vanderbilt Georgia Vanderbilt Arkansas Miss. State So. Carolina Tennessee 4 (0-7) Opponent UNC	UK NR	Opp. 2 17 24 18 13 16 16 3 Opp. 13	Site A A H H A A H H H H H	W/L L L L L L L	\$core 39-82 50-84 59-71 63-85 60-70 46-96 51-97 69-84 \$core 59-75	Pt. Diff -4: -31: -22 -10 -50 -44 -1: Pt. Diff -10
2/24/02 2002-03 Date 1/16/03 1/19/03 1/26/03 2/9/03 2/13/03 2/16/03 2/27/03 3/2/03 2003-04 Date 11/25/03 1/11/04	Tennessee 3 (0-8) Opponent LSU Vanderbilt Georgia Vanderbilt Arkansas Miss. State So. Carolina Tennessee 4 (0-7) Opponent UNC Georgia	UK NR NR NR NR NR NR NR NR NR	Opp. 2 17 24 18 13 16 16 3 Opp. 13 12	Site A A H H A A H H H H H H H H H H H H H	W/L L L L L L L L L	\$core 39-82 50-84 59-71 63-85 60-70 46-96 51-97 69-84 \$core 59-75 53-74	Pt. Difff -43 -34 -13 -22 -10 -50 -46 -15 Pt. Difff -16 -22
2/24/02 2002-03 Date 1/16/03 1/19/03 1/26/03 2/9/03 2/13/03 2/16/03 2/27/03 3/2/03 2003-04 Date 11/25/03 1/11/04 1/18/04	Tennessee 3 (0-8) Opponent LSU Vanderbilt Georgia Vanderbilt Arkansas Miss. State So. Carolina Tennessee 1 (0-7) Opponent UNC Georgia LSU	UK NR	Opp. 2 17 24 18 13 16 16 3 Opp. 13 12 14	Site A A H H A H H H H H H H H	W/L L L L L L L L L L L L L L L L L L L	\$core 39-82 50-84 59-71 63-85 60-70 46-96 51-97 69-84 \$\$ \$\$ \$\$ \$\$ \$\$ \$\$ \$\$ \$\$ \$\$ \$\$ \$\$ \$\$ \$\$	Pt. Difff -43 -34 -13 -22 -10 -50 -46 -15 -16 -16 -16 -22 -17
2/24/02 2002-03 Date 1/16/03 1/19/03 1/26/03 2/9/03 2/13/03 2/16/03 2/27/03 3/2/03 2003-04 Date 11/25/03 1/11/04 1/18/04 1/29/04	Tennessee 3 (0-8) Opponent LSU Vanderbilt Georgia Vanderbilt Arkansas Miss. State So. Carolina Tennessee 1 (0-7) Opponent UNC Georgia LSU Tennessee	UK NR	Opp. 2 17 24 18 13 16 16 3 Opp. 13 12 14 1	Site A A H H A H H H H H H H H	W/L L L L L L L L L L L L L L L L L L L	\$core 39-82 50-84 59-71 63-85 60-70 46-96 51-97 69-84 \$\$ \$59-75 53-74 69-70 72-81 \$\$ \$\$	Pt. Difff -43 -34 -13 -22 -10 -50 -46 -15 Pt. Difff -16 -22 -5
2/24/02 2002-03 Date 1/16/03 1/19/03 1/26/03 2/9/03 2/13/03 2/16/03 2/27/03 3/2/03 2003-04 Date 11/25/03 1/11/04 1/18/04 1/29/04 2/5/04	Tennessee 3 (0-8) Opponent LSU Vanderbilt Georgia Vanderbilt Arkansas Miss. State So. Carolina Tennessee 1 (0-7) Opponent UNC Georgia LSU Tennessee Auburn	UK NR	Opp. 2 17 24 18 13 16 16 3	Site A A H A A H H H H H H H H H	W/L L L L L L L L L L L L L L L L L L L	\$core 39-82 50-84 59-71 63-85 60-70 46-96 51-97 69-84 \$\$ \$59-75 53-74 69-70 72-81 54-71 \$\$ \$\$	Pt. Diffi -4: -3-4: -2: -1: -5: -4: -1: -1: -1: -1: -1: -1: -1: -1: -1: -1
2/24/02 2002-03 Date 1/16/03 1/19/03 1/26/03 2/13/03 2/16/03 2/27/03 3/2/03 2003-04 Date 11/25/03 1/11/04 1/18/04 1/29/04 2/5/04 2/8/04	Tennessee 3 (0-8) Opponent LSU Vanderbilt Georgia Vanderbilt Arkansas Miss. State So. Carolina Tennessee 4 (0-7) Opponent UNC Georgia LSU Tennessee Auburn Florida	UK NR	Opp. 2 17 24 18 13 16 16 3	Site A A H H A A H H H H H H H H H H H	W/L L L L L L L L L L L L L L L L L L L	\$core 39-82 50-84 59-71 63-85 60-70 46-96 51-97 69-84 \$\$ \$59-75 53-74 69-70 72-81 54-71 56-76 \$\$ \$\$	Pt. Diffil
2/24/02 2002-03 Date 1/16/03 1/19/03 1/26/03 2/9/03 2/13/03 2/16/03 2/27/03 3/2/03 2003-04 Date 11/25/03 1/11/04 1/18/04 1/18/04 1/29/04 2/8/04 2/8/04	Tennessee 3 (0-8) Opponent LSU Vanderbilt Georgia Vanderbilt Arkansas Miss. State So. Carolina Tennessee 4 (0-7) Opponent UNC Georgia LSU Tennessee Auburn Florida Georgia	UK NR	Opp. 2 17 24 18 13 16 16 3	Site A A H A A H H H H H H H H H	W/L L L L L L L L L L L L L L L L L L L	\$core 39-82 50-84 59-71 63-85 60-70 46-96 51-97 69-84 \$\$ \$59-75 53-74 69-70 72-81 54-71 \$\$ \$\$	Pt. Diffil
2/24/02 2002-03 Date 1/16/03 1/26/03 2/9/03 2/13/03 2/16/03 2/27/03 3/2/03 2003-04 Date 11/25/03 1/11/04 1/18/04 1/18/04 2/5/04 2/8/04 2/29/04	Tennessee 3 (0-8) Opponent LSU Vanderbilt Georgia Vanderbilt Arkansas Miss. State So. Carolina Tennessee 4 (0-7) Opponent UNC Georgia LSU Tennessee Auburn Florida Georgia Georgia	UK NR	Opp. 2 17 24 18 13 16 16 3 Opp. 13 12 14 1 19 24	Site A A A H A A H H A A H A A A A A A A A	W/L L L L L L L L L L	\$core 39-82 50-84 59-71 63-85 60-70 46-96 51-97 69-84 \$\$ \$59-75 53-74 69-70 72-81 54-71 56-76 62-73 \$\$ \$\$	Pt. Diffi -4: -3: -3: -1: -2: -1: -1: -1: -1: -1: -1: -1: -1: -1: -1
2/24/02 2002-03 Date 1/16/03 1/19/03 1/26/03 2/9/03 2/13/03 2/16/03 2/27/03 3/2/03 2003-04 Date 11/25/03 1/11/04 1/18/04 1/18/04 2/2/9/04 2/8/04 2004-05 Date	Tennessee 3 (0-8) Opponent LSU Vanderbilt Georgia Vanderbilt Arkansas Miss. State So. Carolina Tennessee 4 (0-7) Opponent UNC Georgia LSU Tennessee Auburn Florida Georgia 5 (1-5) Opponent	UK NR	Opp. 2 17 24 18 13 16 16 3 3 12 14 1 19 24 19 Opp.	Site A A H H A A H H H H A Site	W/L L L L L L L L L L L L L	\$core 39-82 50-84 59-71 63-85 60-70 46-96 51-97 69-84 \$\$ \$59-75 53-74 69-70 72-81 54-71 56-76 62-73 \$\$ \$\$ \$\$ \$\$ \$\$ \$\$ \$\$ \$\$ \$\$ \$\$ \$\$ \$\$ \$\$	Pt. Diffi -4: -3: -1: -1: -5: -4: -1: -1: -1: -2: -2: -2: -1: -2: -2: -1: -2: -2: -1: -2: -2: -1: -2: -1: -1: -2: -1: -1: -1: -1: -1: -1: -1: -1: -1: -1
2/24/02 2002-03 Date 1/16/03 1/19/03 1/26/03 2/9/03 2/13/03 2/16/03 2/27/03 3/2/03 2003-04 Date 11/25/03 1/11/04 1/18/04 1/29/04 2/5/04 2/8/04 2/29/04 2004-05 Date 11/27/04	Tennessee 3 (0-8) Opponent LSU Vanderbilt Georgia Vanderbilt Arkansas Miss. State So. Carolina Tennessee 1 (0-7) Opponent UNC Georgia LSU Tennessee Auburn Florida Georgia 5 (1-5) Opponent Rutgers	UK NR	Opp. 2 17 24 18 13 16 16 3 Opp. 13 12 14 1 19 24 19 Opp. 17	Site A A H H A A H H H H A Site N	W/L L L L L L L L L L L L L	\$core 39-82 50-84 59-71 63-85 60-70 46-96 51-97 69-84 \$\$ \$59-75 53-74 69-70 72-81 54-71 56-76 62-73 \$\$ \$core 60-75 \$\$ \$\$	Pt. Diffi -44 -33 -11 -11 -11 -5(-44 -11 -11 -11 -11 -11 -11 -11 -11 -11
2/24/02 2002-03 Date 1/16/03 1/19/03 1/26/03 2/9/03 2/13/03 2/16/03 2/27/03 3/2/03 2003-04 Date 11/25/03 1/11/04 1/18/04 1/29/04 2/5/04 2/8/04 2/29/04 2004-05 Date 11/27/04 1/13/05	Tennessee 3 (0-8) Opponent LSU Vanderbilt Georgia Vanderbilt Arkansas Miss. State So. Carolina Tennessee 1 (0-7) Opponent UNC Georgia LSU Tennessee Auburn Florida Georgia 5 (1-5) Opponent Rutgers Georgia	UK NR	Opp. 2 17 24 18 13 16 16 3 Opp. 3 12 14 1 19 24 19 Opp. 17 18	Site A A H A A H H A A H H A C Site N H	W/L L L L L L L L L L L L L	\$core 39-82 50-84 59-71 63-85 60-70 46-96 51-97 69-84 \$\$ \$59-75 53-74 69-70 72-81 54-71 56-76 62-73 \$\$ \$core 60-75 71-63 \$\$ \$\$	Pt. Diffi -44 -33 -11 -12 -11 -15 -56 -40 -11 -12 -112 -112 -112 -11-
2/24/02 2002-03 Date 1/16/03 1/19/03 1/26/03 2/9/03 2/13/03 2/16/03 2/27/03 3/2/03 2003-04 Date 11/25/03 1/11/04 1/18/04 1/29/04 2/8/04 2/8/04 2/9/04 2004-05 Date 11/27/04 1/13/05 1/23/05	Tennessee 3 (0-8) Opponent LSU Vanderbilt Georgia Vanderbilt Arkansas Miss. State So. Carolina Tennessee 1 (0-7) Opponent UNC Georgia LSU Tennessee Auburn Florida Georgia 5 (1-5) Opponent Rutgers Georgia Tennessee	UK NR	Opp. 2 17 24 18 13 16 16 3 Opp. 12 14 1 19 24 19 Opp. 17 18 7	Site A A H H A A H H H A A H H H H H H A A Site N H A	W/L L L L L L L L L L L L L	\$core 39-82 50-84 59-71 63-85 60-70 46-96 51-97 69-84 \$\$\$ \$59-75 53-74 69-70 72-81 54-71 56-76 62-73 \$\$\$\$ \$\$\$ \$\$\$ \$\$\$ \$\$\$ \$\$\$ \$\$\$ \$\$\$ \$\$\$	Pt. Diffi -44 -34 -34 -11 -27 -11 -15 -55 -46 -15 -15 -16 -17 -27 -27 -17 -27 -17 -27 -17 -18 -18 -18 -18 -18 -18
2/24/02 2002-03 Date 1/16/03 1/19/03 1/26/03 2/9/03 2/13/03 2/16/03 2/27/03 3/2/03	Tennessee 3 (0-8) Opponent LSU Vanderbilt Georgia Vanderbilt Arkansas Miss. State So. Carolina Tennessee 1 (0-7) Opponent UNC Georgia LSU Tennessee Auburn Florida Georgia 5 (1-5) Opponent Rutgers Georgia	UK NR	Opp. 2 17 24 18 13 16 16 3 Opp. 3 12 14 1 19 24 19 Opp. 17 18	Site A A H A A H H A A H H A C Site N H	W/L L L L L L L L L L L L L	\$core 39-82 50-84 59-71 63-85 60-70 46-96 51-97 69-84 \$\$ \$59-75 53-74 69-70 72-81 54-71 56-76 62-73 \$\$ \$core 60-75 71-63 \$\$ \$\$	Pt. Difff -43 -34 -13 -22 -10 -50 -46

5. ŀ	RAN	K	Œ	D	C	PI	20
2005-06	. ,	ш	0	Site	W/L	Score	Dr D:ff
Date 12/18/05	Opponent LSU	UK NR	Opp. 3	Н	L L	36-66	Pt. Diff. -30
1/26/06	Tennessee	NR	1	Н	W	66-63	-30 +3
2/2/06	Georgia	21	14	А	L	57-91	-34
2/23/06	Vanderbilt	NR	23	A	L	55-72	-34 -17
3/3/06	Florida	NR	23	A N	W	55-72 88-70	+18
3/4/06	LSU	NR	3	N	L	52-79	+18 -17
3/20/06	Michigan St.	NR	16	N	L	63-67	-4
2006-07	(0-7)						
Date	Opponent	UK	Орр.	Site	W/L	Score	Pt. Diff.
12/3/06	Louisville	24	19	Α	L	75-83	-8
1/6/07	Ohio State	NR	7	Α	L	51-53	-2
1/18/07	LSU	NR	8	Α	L	58-76	-18
2/1/07	Vanderbilt	NR	15	Н	L	62-63	-1
2/11/07	Tennessee	NR	3	Α	L	62-84	-22
2/15/07	Georgia	NR	11	Н	L	72-82 (O	T) -10
3/2/07	Georgia	NR	10	N	L	40-72	-32
2007-08	· - /	,	_				D: D:#
Date	• • •	UK	Opp.	Site	W/L		Pt. Diff.
11/14/07 -10	George Wash	1.	NR	14	Α	L	65-75
11/24/07	Toyas	NR	21	N	L	60-72	-12
12/28/07	Texas ODU	NR	23	Н	L	62-71	-12 -9
1/17/08	Tennessee	NR	23	Н	L	40-65	-25
1/20/08	Auburn	NR	20	Н	W	62-55	-23 +7
1/20/08	LSU	NR	9	Н	L	46-72	-26
1/31/08		NR	9 17	А	W	40-72 47-44	-20 +3
	Georgia		2	A	L		
2/3/08	Tennessee	NR NR	2 25	A	L	51-79	-28 -17
2/14/08 2/21/08	Vanderbilt LSU	NR	25 6	A	L	49-66 48-52	-17 -4
3/07/08		NR	23	A N	W	46-52 57-50	-4 +7
3/07/08	Georgia LSU	NR	23 7	N	L	49-66	+7 -17
3/00/00	130	ININ	,	IN	-	49-00	-17
2008-09	(1-6)						
Date	Opponent	UK	Орр.	Site	W/L		Pt. Diff.
12/2/08	Xavier	NR	23	Α	L	44-67	-23
12/2/08 12/14/08	Xavier Louisville	NR NR	23 12	A A	L L	44-67 59-75	-23 -16
12/2/08 12/14/08 1/8/09	Xavier Louisville Tennessee	NR NR NR	23 12 13	A A A	L L L	44-67 59-75 64-69	-23 -16 -5
12/2/08 12/14/08 1/8/09 1/29/09	Xavier Louisville Tennessee Florida	NR NR NR NR	23 12 13 12	A A A	L L L	44-67 59-75 64-69 59-74	-23 -16 -5 -15
12/2/08 12/14/08 1/8/09 1/29/09 2/8/09	Xavier Louisville Tennessee Florida Vanderbilt	NR NR NR NR	23 12 13 12 20	A A A H	L L L L L	44-67 59-75 64-69 59-74 62-72	-23 -16 -5 -15 -10
12/2/08 12/14/08 1/8/09 1/29/09 2/8/09 2/12/09	Xavier Louisville Tennessee Florida Vanderbilt Auburn	NR NR NR NR NR	23 12 13 12 20 5	A A A H A		44-67 59-75 64-69 59-74 62-72 69-81	-23 -16 -5 -15 -10
12/2/08 12/14/08 1/8/09 1/29/09 2/8/09	Xavier Louisville Tennessee Florida Vanderbilt	NR NR NR NR	23 12 13 12 20	A A A H	L L L L L	44-67 59-75 64-69 59-74 62-72	-23 -16 -5 -15 -10
12/2/08 12/14/08 1/8/09 1/29/09 2/8/09 2/12/09 2/19/09	Xavier Louisville Tennessee Florida Vanderbilt Auburn Tennessee	NR NR NR NR NR NR	23 12 13 12 20 5 13	A A A H A	L L L L W	44-67 59-75 64-69 59-74 62-72 69-81 66-56	-23 -16 -5 -15 -10 -12 +10
12/2/08 12/14/08 1/8/09 1/29/09 2/8/09 2/12/09 2/19/09 2009-10 Date	Xavier Louisville Tennessee Florida Vanderbilt Auburn Tennessee (5-5) Opponent	NR NR NR NR NR NR	23 12 13 12 20 5 13	A A A H A H	L L L L W	44-67 59-75 64-69 59-74 62-72 69-81 66-56	-23 -16 -5 -15 -10 -12 +10
12/2/08 12/14/08 1/8/09 1/29/09 2/8/09 2/12/09 2/19/09 2009-10 Date 1/7/10	Xavier Louisville Tennessee Florida Vanderbilt Auburn Tennessee (5-5) Opponent Georgia	NR NR NR NR NR NR	23 12 13 12 20 5 13 Opp.	A A A H A H	L L L L W	44-67 59-75 64-69 59-74 62-72 69-81 66-56 Score 61-50	-23 -16 -5 -15 -10 -12 +10
12/2/08 12/14/08 1/8/09 1/29/09 2/8/09 2/12/09 2/19/09 2009-10 Date 1/7/10 1/10/10	Xavier Louisville Tennessee Florida Vanderbilt Auburn Tennessee (5-5) Opponent Georgia Vanderbilt	NR NR NR NR NR NR NR	23 12 13 12 20 5 13 Opp.	A A A H A H Site A	L L L L W	44-67 59-75 64-69 59-74 62-72 69-81 66-56 Score 61-50 63-53	-23 -16 -5 -15 -10 -12 +10 Pt. Diff. -1 +10
12/2/08 12/14/08 1/8/09 1/29/09 2/8/09 2/12/09 2/19/09 2009-10 Date 1/7/10 1/10/10 1/28/10	Xavier Louisville Tennessee Florida Vanderbilt Auburn Tennessee (5-5) Opponent Georgia Vanderbilt LSU	NR NR NR NR NR NR NR	23 12 13 12 20 5 13 Opp. 8 17 18	A A A H A H Site A H A	L L L L W	44-67 59-75 64-69 59-74 62-72 69-81 66-56 Score 61-50 63-53 71-62	-23 -16 -5 -15 -10 -12 +10 Pt. Diff. -1 +10 +9
12/2/08 12/14/08 1/8/09 1/29/09 2/8/09 2/12/09 2/19/09 2009-10 Date 1/7/10 1/10/10 1/28/10 2/11/10	Xavier Louisville Tennessee Florida Vanderbilt Auburn Tennessee (5-5) Opponent Georgia Vanderbilt LSU Georgia	NR NR NR NR NR NR NR	23 12 13 12 20 5 13 Opp. 8 17 18 19	A A A H A H Site A H A	L L L L W W/L LOT W W	44-67 59-75 64-69 59-74 62-72 69-81 66-56 Score 61-50 63-53 71-62 64-48	-23 -16 -5 -15 -10 -12 +10 Pt. Diff. -1 +10 +9 +16
12/2/08 12/14/08 1/8/09 1/29/09 2/8/09 2/12/09 2/19/09 2009-10 Date 1/7/10 1/28/10 2/11/10 2/15/10	Xavier Louisville Tennessee Florida Vanderbilt Auburn Tennessee (5-5) Opponent Georgia Vanderbilt LSU Georgia Vanderbilt	NR NR NR NR NR NR NR NR 17	23 12 13 12 20 5 13 Opp. 8 17 18 19 NR	A A A H A H A H A A H A A H A A H A A H A A H A A H A A H A A H A	L L L L W W/L LOT W W W L	44-67 59-75 64-69 59-74 62-72 69-81 66-56 Score 61-50 63-53 71-62 64-48 55-68	-23 -16 -5 -15 -10 -12 +10 Pt. Diff. -1 +10 +9 +16 -13
12/2/08 12/14/08 1/8/09 1/29/09 2/12/09 2/12/09 2/19/09 2009-10 Date 1/7/10 1/10/10 1/28/10 2/11/10 2/15/10	Xavier Louisville Tennessee Florida Vanderbilt Auburn Tennessee (5-5) Opponent Georgia Vanderbilt LSU Georgia Vanderbilt Tennessee	NR NR NR NR NR NR NR 17 17	23 12 13 12 20 5 13 Opp. 8 17 18 19 NR 4	A A A H A H A H A A H A A A	L L L L L W	44-67 59-75 64-69 59-74 62-72 69-81 66-56 Score 61-50 63-53 71-62 64-48 55-68 65-81	-23 -16 -5 -15 -10 -12 +10 Pt. Diff -1 +10 +9 +16 -13 -16
12/2/08 12/14/08 1/8/09 1/29/09 2/12/09 2/12/09 2/19/09 2009-10 Date 1/7/10 1/10/10 1/28/10 2/11/10 2/15/10 2/25/10 3/7/10	Xavier Louisville Tennessee Florida Vanderbilt Auburn Tennessee (5-5) Opponent Georgia Vanderbilt LSU Georgia Vanderbilt Tennessee Tennessee	NR NR NR NR NR NR NR 17 17 16 19	23 12 13 12 20 5 13 Opp. 8 17 18 19 NR 4	A A A H A A H A A A N	L L L L L W W/L LOT W W W L L	44-67 59-75 64-69 59-74 62-72 69-81 66-56 Score 61-50 63-53 71-62 64-48 55-68 65-81 62-70	-23 -16 -5 -15 -10 -12 +10 Pt. Diff -1 +10 +9 +16 -13 -16 -8
12/2/08 12/14/08 1/8/09 1/29/09 2/12/09 2/12/09 2/19/09 2009-10 Date 1/7/10 1/10/10 1/28/10 2/11/10 2/15/10 3/7/10 3/22/10	Xavier Louisville Tennessee Florida Vanderbilt Auburn Tennessee (5-5) Opponent Georgia Vanderbilt LSU Georgia Vanderbilt Tennessee Tennessee Michigan St.	NR NR NR NR NR NR 17 17 16 19	23 12 13 12 20 5 13 Opp. 8 17 18 19 NR 4 4 24	A A A H A H H A A H H A A N N	L L L L L W W/L LOT W W W L L	44-67 59-75 64-69 59-74 62-72 69-81 66-56 Score 61-50 63-53 71-62 64-48 55-68 65-81 62-70 70-52	-23 -16 -5 -15 -10 -12 +10 Pt. Diff. -1 +10 +9 +16 -13 -16 -8 +18
12/2/08 12/14/08 1/8/09 1/29/09 2/12/09 2/12/09 2/19/09 2009-10 Date 1/7/10 1/10/10 1/28/10 2/11/10 2/15/10 2/25/10 3/7/10	Xavier Louisville Tennessee Florida Vanderbilt Auburn Tennessee (5-5) Opponent Georgia Vanderbilt LSU Georgia Vanderbilt Tennessee Tennessee	NR NR NR NR NR NR NR 17 17 16 19	23 12 13 12 20 5 13 Opp. 8 17 18 19 NR 4	A A A H A A H A A A N	L L L L L W W/L LOT W W W L L	44-67 59-75 64-69 59-74 62-72 69-81 66-56 Score 61-50 63-53 71-62 64-48 55-68 65-81 62-70	-23 -16 -5 -15 -10 -12 +10 Pt. Diff -1 +10 +9 +16 -13 -16 -8
12/2/08 12/14/08 1/8/09 1/29/09 2/8/09 2/12/09 2/19/09 2009-10 Date 1/7/10 1/10/10 1/28/10 2/11/10 2/15/10 3/7/10 3/22/10 3/30/10	Xavier Louisville Tennessee Florida Vanderbilt Auburn Tennessee (5-5) Opponent Georgia Vanderbilt LSU Georgia Vanderbilt Tennessee Michigan St. Nebraska Oklahoma	NR NR NR NR NR NR 17 17 16 19 19	23 12 13 12 20 5 13 Opp. 8 17 18 19 NR 4 4 24 4	A A A H A H H A A H H A A N N N	L L L L W W/L LOT W W U L L	44-67 59-75 64-69 59-74 62-72 69-81 66-56 Score 61-50 63-53 71-62 64-48 55-68 65-81 62-70 70-52 76-67	-23 -16 -5 -15 -10 -12 +10 Pt. Diff. -1 +10 +9 +16 -13 -16 -8 +18 +9
12/2/08 12/14/08 1/8/09 1/29/09 2/8/09 2/12/09 2/19/09 2009-10 Date 1/7/10 1/10/10 1/28/10 2/11/10 2/15/10 3/22/10 3/30/10 2010-11	Xavier Louisville Tennessee Florida Vanderbilt Auburn Tennessee (5-5) Opponent Georgia Vanderbilt LSU Georgia Vanderbilt Tennessee Michigan St. Nebraska Oklahoma (1-5)	NR NR NR NR NR NR NR 17 17 16 19 19 19	23 12 13 12 20 5 13 Opp. 8 17 18 19 NR 4 4 24 4	A A A H A H A H A N N N N	L L L L W W/L LOT W W L L W W	44-67 59-75 64-69 59-74 62-72 69-81 66-56 Score 61-50 63-53 71-62 64-48 55-68 65-81 62-70 70-52 76-67 68-88	-23 -16 -5 -15 -10 -12 +10 -1 +10 +9 +16 -13 -16 -8 +18 +9 -20
12/2/08 12/14/08 1/8/09 1/29/09 2/12/09 2/12/09 2/19/09 2009-10 Date 1/7/10 1/10/10 1/28/10 2/11/10 2/15/10 3/7/10 3/22/10 3/30/10 2010-11 Date	Xavier Louisville Tennessee Florida Vanderbilt Auburn Tennessee (5-5) Opponent Georgia Vanderbilt LSU Georgia Vanderbilt Tennessee Michigan St. Nebraska Oklahoma	NR NR NR NR NR NR 17 17 16 19 19 19	23 12 13 12 20 5 13 Opp. 8 17 18 19 NR 4 4 24 4	A A A H A H H A A H H A A N N N	L L L L W W/L LOT W W L L W W	44-67 59-75 64-69 59-74 62-72 69-81 66-56 Score 61-50 63-53 71-62 64-48 55-68 65-81 62-70 70-52 76-67 68-88	-23 -16 -5 -15 -10 -12 +10 Pt. Diff1 +10 +9 +16 -13 -16 -8 +18 +9 -20
12/2/08 12/14/08 1/8/09 1/29/09 2/8/09 2/12/09 2/19/09 2009-10 Date 1/7/10 1/10/10 1/28/10 2/11/10 2/15/10 3/22/10 3/30/10 2010-11	Xavier Louisville Tennessee Florida Vanderbilt Auburn Tennessee (5-5) Opponent Georgia Vanderbilt LSU Georgia Vanderbilt Tennessee Michigan St. Nebraska Oklahoma (1-5) Opponent	NR NR NR NR NR NR NR 17 17 16 19 19 19	23 12 13 12 20 5 13 Opp. 8 17 18 19 NR 4 4 4 24 4 12	A A A H A H A H A N N N N N Site	L L L L W W/L LOT W W L L L W W	44-67 59-75 64-69 59-74 62-72 69-81 66-56 Score 61-50 63-53 71-62 64-48 55-68 65-81 62-70 70-52 76-67 68-88	-23 -16 -5 -15 -10 -12 +10 -1 +10 +9 +16 -13 -16 -8 +18 +9 -20
12/2/08 12/14/08 1/8/09 1/29/09 2/12/09 2/12/09 2/19/09 2009-10 Date 1/7/10 1/128/10 2/15/10 3/7/10 3/22/10 3/30/10 2010-11 Date 11/21/10	Xavier Louisville Tennessee Florida Vanderbilt Auburn Tennessee (5-5) Opponent Georgia Vanderbilt LSU Georgia Vanderbilt Tennessee Michigan St. Nebraska Oklahoma (1-5) Opponent Notre Dame Duke	NR NR NR NR NR NR NR 17 17 16 19 19 19 19	23 12 13 12 20 5 5 13 Opp. 8 17 18 19 NR 4 4 24 4 12	A A A H A A H A A A N N N N N N N Site H	L L L L W W/L LOT W W W L L L W W W W	44-67 59-75 64-69 59-74 62-72 69-81 66-56 Score 61-50 63-53 71-62 64-48 55-68 65-81 62-70 70-52 76-67 68-88	-23 -16 -5 -15 -10 -12 +10 Pt. Diff. -1 +10 +9 +16 -13 -16 -8 +18 +9 -20 Pt. Diff. +5
12/2/08 12/14/08 1/8/09 1/29/09 2/12/09 2/12/09 2/19/09 2009-10 Date 1/7/10 1/28/10 2/11/10 3/21/10 3/28/10 3/30/10 2010-11 Date 11/21/10 1/4/11	Xavier Louisville Tennessee Florida Vanderbilt Auburn Tennessee (5-5) Opponent Georgia Vanderbilt LSU Georgia Vanderbilt Tennessee Michigan St. Nebraska Oklahoma (1-5) Opponent Notre Dame	NR NR NR NR NR NR 17 17 16 19 19 19 19	23 12 13 12 20 5 5 13 Opp. 8 17 18 19 NR 4 4 24 4 12	A A A H A A H A A N N N N N Site H A	L L L L L W W L L L W W L L L W W L L L W W L L L W W L L L W W L W W L W W L W W L W W L W W L W W L W W L W W W L W W W L W W W L W W W L W W W L W	44-67 59-75 64-69 59-74 62-72 69-81 66-56 Score 61-50 63-53 71-62 64-48 55-68 65-81 62-70 70-52 76-67 68-88 Score 81-76 48-54 67-78	-23 -16 -5 -15 -10 -12 +10 Pt. Diff1 +10 +9 +16 -13 -16 -8 +18 +9 -20 Pt. Diff. +5 -6
12/2/08 12/14/08 1/8/09 1/29/09 2/12/09 2/12/09 2/19/09 2009-10 Date 1/7/10 1/28/10 2/11/10 3/21/10 3/28/10 3/30/10 2010-11 Date 11/21/10 1/4/11 1/28/10	Xavier Louisville Tennessee Florida Vanderbilt Auburn Tennessee (5-5) Opponent Georgia Vanderbilt LSU Georgia Vanderbilt Tennessee Michigan St. Nebraska Oklahoma (1-5) Opponent Notre Dame Duke Arkansas	NR NR NR NR NR NR NR 17 16 19 19 19 19 19	23 12 13 12 20 5 13 Opp. 8 17 18 19 NR 4 4 4 12	A A A H A A H A A A N N N N N N N N N N	L L L L L L L L L L	44-67 59-75 64-69 59-74 62-72 69-81 66-56 Score 61-50 63-53 71-62 64-48 55-68 65-81 62-70 70-52 76-67 68-88	-23 -16 -5 -15 -10 -12 +10 Pt. Diff. -1 +10 +9 +16 -13 -16 -8 +18 +9 -20 Pt. Diff. +5 -6 -11
12/2/08 12/14/08 1/8/09 1/29/09 2/12/09 2/19/09 2009-10 Date 1/7/10 1/28/10 2/15/10 3/22/10 3/28/10 3/30/10 2010-11 Date 1/21/10 1/28/10 2/11/10 2/11/10 2/11/10 2/11/10	Xavier Louisville Tennessee Florida Vanderbilt Auburn Tennessee (5-5) Opponent Georgia Vanderbilt LSU Georgia Vanderbilt Tennessee Michigan St. Nebraska Oklahoma (1-5) Opponent Notre Dame Duke Arkansas Tennessee	NR NR NR NR NR NR NR 17 16 19 19 19 19 19 19	23 12 13 12 20 5 13 Opp. 8 17 18 19 NR 4 4 4 12 Opp. 12 3 25 4	A A A H A A A A N N N N N N N N N N N N	L L L W W L L W W L L	44-67 59-75 64-69 59-74 62-72 69-81 66-56 Score 61-50 63-53 71-62 64-48 55-68 65-81 62-70 70-52 76-67 68-88 Score 81-76 48-54 67-78 67-73	-23 -16 -5 -15 -10 -12 +10 Pt. Diff1 +10 +9 +16 -13 -16 -8 +18 +9 -20 Pt. Diff. +5 -6 -11 -6
12/2/08 12/14/08 1/8/09 1/29/09 2/12/09 2/19/09 2/19/09 2009-10 Date 1/7/10 1/128/10 2/15/10 3/22/10 3/30/10 2010-11 Date 11/21/10 1/4/11 1/28/10 2/15/10 2/15/10 2/25/10	Xavier Louisville Tennessee Florida Vanderbilt Auburn Tennessee (5-5) Opponent Georgia Vanderbilt LSU Georgia Vanderbilt Tennessee Michigan St. Nebraska Oklahoma (1-5) Opponent Notre Dame Duke Arkansas Tennessee Tennessee Tennessee N. Carolina	NR NR NR NR NR NR NR 17 16 19 19 19 19 19 19 10 10 15 16	23 12 13 12 20 5 13 Opp. 8 17 18 19 NR 4 4 4 24 4 12 Opp. 24 4 12	A A A H A H A A H A A N N N N N N N N N	W/L W W/L LOT W W L L W W L L L L L L L	44-67 59-75 64-69 59-74 62-72 69-81 66-56 Score 61-50 63-53 71-62 64-48 55-68 65-81 62-70 70-52 76-67 68-88	-23 -16 -5 -15 -10 -12 +10 Pt. Diff1 +10 +9 +16 -13 -16 -8 +18 +9 -20 Pt. Diff. +5 -6 -11 -6 -25
12/2/08 12/14/08 1/29/09 2/12/09 2/12/09 2/19/09 2009-10 Date 1/7/10 1/128/10 2/15/10 3/22/10 3/30/10 2010-11 Date 11/21/10 1/4/11 1/28/10 2/15/10 2/15/10 2/15/10 2/15/10 2/15/10 2/15/10 2/15/10 2/15/10 2/15/10 2/15/10 2/15/10 2/15/10	Xavier Louisville Tennessee Florida Vanderbilt Auburn Tennessee (5-5) Opponent Georgia Vanderbilt LSU Georgia Vanderbilt Tennessee Michigan St. Nebraska Oklahoma (1-5) Opponent Notre Dame Duke Arkansas Tennessee N. Carolina	NR NR NR NR NR NR NR 17 16 19 19 19 19 19 10 15 16 17	23 12 13 12 20 5 5 13 6 7 18 19 NR 4 4 4 24 4 12 0 0 0 18 19 19 19 19 19 19 19 19 19 19 19 19 19	A A A A H A A H A A A N N N N N N N N N	W/L LOT W W L L W W L L L L L L L L L L L L L	44-67 59-75 64-69 59-74 62-72 69-81 66-56 Score 61-50 63-53 71-62 64-48 55-68 65-81 62-70 70-52 76-67 68-88 Score 81-76 48-54 67-73 65-90 74-86	-23 -16 -5 -15 -10 -12 +10 Pt. Diff1 +10 +9 +16 -13 -16 -8 +18 +9 -20 Pt. Diff. +5 -6 -11 -6 -25 -12
12/2/08 12/14/08 1/29/09 2/12/09 2/12/09 2/19/09 2009-10 Date 1/7/10 1/28/10 2/15/10 3/28/10 3/30/10 2010-11 Date 11/21/10 1/28/10 2/15/10 2/15/10 2/15/10 2/15/10 2/15/10 2/15/10 2/15/10 2/15/10 2/15/10 2/15/10 2/15/10 2/15/10 2/15/10 2/15/10 2/15/10 2/15/10 2/15/10 2/15/10	Xavier Louisville Tennessee Florida Vanderbilt Auburn Tennessee (5-5) Opponent Georgia Vanderbilt LSU Georgia Vanderbilt Tennessee Michigan St. Nebraska Oklahoma (1-5) Opponent Notre Dame Duke Arkansas Tennessee Tennessee N. Carolina	NR NR NR NR NR NR NR 17 16 19 19 19 19 10 10 15 16 17	23 12 13 12 20 5 5 13 Opp. 8 17 18 19 NR 4 4 24 4 12 Opp. 12 3 25 4 4 14	A A A H A A H A A A N N N N N Site H A A A H N N N N N N N N N N N N N N N	W/L W/L LOT W W L L W L W L W L W L W L L	44-67 59-75 64-69 59-74 62-72 69-81 66-56 Score 61-50 63-53 71-62 64-48 55-68 65-81 62-70 70-52 76-67 68-88 Score 81-76 48-54 67-78 67-73 65-90 74-86	-23 -16 -5 -15 -10 -12 +10 Pt. Diff1 +10 +9 +16 -13 -16 -8 +18 +9 -20 Pt. Diff5 -6 -11 -6 -25 -12
12/2/08 12/14/08 1/29/09 2/12/09 2/12/09 2/19/09 2009-10 Date 1/7/10 1/128/10 2/15/10 3/22/10 3/30/10 2010-11 Date 11/21/10 1/4/11 1/28/10 2/15/10 2/15/10 2/15/10 2/15/10 2/15/10 2/15/10 2/15/10 2/15/10 2/15/10 2/15/10 2/15/10 2/15/10	Xavier Louisville Tennessee Florida Vanderbilt Auburn Tennessee (5-5) Opponent Georgia Vanderbilt LSU Georgia Vanderbilt Tennessee Michigan St. Nebraska Oklahoma (1-5) Opponent Notre Dame Duke Arkansas Tennessee N. Carolina (6-3) Opponent Louisville	NR NR NR NR NR NR NR 17 16 19 19 19 19 19 10 15 16 17	23 12 13 12 20 5 5 13 6 7 18 19 NR 4 4 4 24 4 12 0 0 0 18 19 19 19 19 19 19 19 19 19 19 19 19 19	A A A A H A A H A A A N N N N N N N N N	W/L LOT W W L L W W L L L L L L L L L L L L L	44-67 59-75 64-69 59-74 62-72 69-81 66-56 Score 61-50 63-53 71-62 64-48 55-68 65-81 62-70 70-52 76-67 68-88 Score 81-76 48-54 67-73 65-90 74-86	-23 -16 -5 -15 -10 -12 +10 Pt. Diff1 +10 +9 +16 -13 -16 -8 +18 +9 -20 Pt. Diff. +5 -6 -11 -6 -25 -12

IEN	ITC						
			_				_
	Notre Dame		3	A	L	83-92	-9
1/12/12	Tennessee	8	6	Н	W	61-60	+1
1/15/12	So. Carolina		24	Α	W	66-58	+8
1/19/12	Georgia	6	15	Α	W	69-64	+5
2/13/12	Tennessee	7	13	A	L	54-91	-37
3/19/12	Green Bay	12	10	N	W	65-62	+3
3/27/12	Connecticut	12	3	N	L	65-80	-15
2012-13			_			_	
Date	Opponent	UK	Орр.		-	Score	Pt. Diff.
11/13/12		6	1	A	L	51-85	-34
12/2/12	Louisville	9	7	Α	W	48-47	+1
1/10/13	Texas A&M	6	20	Н	W	65-62	+3
1/24/13	So. Carolina	5	18	A	L	50-55	-5
2/3/13	Georgia	8	13	Н	L	71-75	-4
2/14/13	So. Carolina	9	16	Н	W	78-74	+4
2/18/13	Texas A&M	9	10	Α	W	70-66	+4
3/3/13	Tennessee	10	8	Н	W	78-65	+13
3/9/13	Georgia	7	12	N	W	60-38	+22
3/10/13	Texas A&M	7	19	N	L	67-75	-8
3/26/13	Dayton	7	18	N	W	84-70	+14
3/30/13	Delaware	7	15	N	W	69-62	+7
4/1/13	UConn	7	3	N	L	53-83	-30
2013-14	(6-5)						
Date	Opponent	UK	Opp.	Site	W/L	Score	Pt. Diff.
12/1/13	Louisville	7	3	Н	W	69-64	+5
12/6/13	Baylor	5	9	N	W	133-130	(4OT)+3
12/22/13	Duke	5	2	Н	L	61-69	-8
1/9/14	So. Carolina	9	10	Α	L	59-68	-9
2/2/14	LSU	13	14	Н	W	63-56	+7
2/16/14	Tennessee	18	8	Α	W	75-71	+4
2/20/14	So. Carolina	16	4	Н	L	58-81	-23
2/23/14	Texas A&M	15	16	Α	W	83-74	+9
3/8/14	So. Carolina	12	5	N	W	68-58	+10
3/9/14	Tennessee	12	6	N	L	70-71	-1
3/29/14	Baylor	10	5	N	L	72-90	-18
2014-15	(6-6)						
Date	Opponent	UK	Орр.	Site	W/L	Score	Pt. Diff.
11/17/14	Baylor	11	8	Н	W	74-64	+10
12/7/14	Louisville	13	7	Α	W	77-68	+39
12/21/14	Duke	8	9	Α	L	68-89	-21
1/11/15	So. Carolina	10	1	Α	L	50-59	-9
1/29/15	Tennessee	10	6	Н	L	72-73	-1
2/1/15	Georgia	10	20	Н	W	80-72	+8
2/12/15	Miss. State	10	13	Н	W	92-90 2	2OT +2
2/15/15	Tennessee	10	6	Α	L	58-72	+14
2/19/15	Texas A&M		15	Н	L	69-81	-12
3/1/15	So. Carolina		2	Н	w	67-56	+11
		12	11	N	W	76-67	+9
3/6/15	Muss State					64-75	-11
3/6/15 3/7/15	Miss. State	12	5	N			
3/6/15 3/7/15	Tennessee	12	5	N	L	04-73	
		12	5	N	L	04-73	
		12	5	N	L	04-73	
		12	5	N	L	04-73	
		12	5	N	L	04-73	
		12	5	N	L	04-73	
		12	5	N	L	04-73	
		12	5	N		04-73	
		12	5	N		04-73	
		12	5	N		04-73	
		12	5	N		04-73	
		12	5	N		04-73	
		12	5	N		04-73	
		12	5	N		04-73	
		12	5	N		04-73	





REGULAR-SEASON TOURNAMENTS

The Wildcats are 87-37 in regular-season tournaments with 29 tournament titles.

<u> 1975-76</u>

Christmas Tournament W, Gulf Coast, 79-77 L. Delta State, 89-40

L, Anderson College, 81-71

Tennessee Tech Tournament Cookeville, Tenn.

L, Tennessee, 70-67 W, Austin Peay, 76-61

Louisville Classic Louisville, Ky.

W. Bellarmine, 72-52 L, Eastern Kentucky, 70-54

1976-77

Christmas Tournament

L, Belhaven, 74-56 W, Indiana, 57-46 W, Pittsburgh, 74-67 W, Central Missouri, 74-67

Tennessee Tech Tournament Cookeville, Tenn.

W, UT-Chattanooga, 75-58 W, UT-Martin, 63-56 L, Tennessee Tech, 92-69

1977-78

*MTSU Tournament Murfreesboro, Tenn.

W, Memphis State, 101-94 W, Miss. U. for Women, 78-75

All-Tournament Team

Debbie Mack, Geri Grigsby

Lady Kat Invitational Lexington, Ky.

L, Alabama, 66-62 W, Indiana, 73-34

All-LKIT

Linda Edelman, Kentucky Debra Oden, Kentucky (Chandler-Blanding Cup recipient)

1978-79

MTSU Tournament Murfreesboro, Tenn.

I. MTSU, 90-87

L, Miss. U. for Women, 81-76 OT

Lady Kat Invitational

Lexington, Ky. W, Florida, 80-69

L, Dayton, 72-52

1979-80

*Lady Kat Invitational Lexington, Ky.

Liz Lukschu, Kentucky

W, Georgia, 82-61 W, Mississippi State, 86-68 **All-Tournament Team**

Patty Jo Hedges, Kentucky Mary Boatwright, Miss. State Bernadette Locke, Georgia Vicki McCall, Miss. State

1980-81

*Lady Kat Invitational Lexington, Ky.

W. James Madison, 72-54 W, Indiana State, 93-80

All-Tournament Team

Maria Donhoff, Kentucky Patty Jo Hedges, Kentucky MVP – Valerie Still, Kentucky Judy Ellner, Indiana State Peggy Jackson, Indiana State Donna Firebaugh, James Madison

1981-82

Detroit Classic Tournament Detroit, Mich.

L, N.C. State, 77-67 W, Seton Hall, 90-62

All-Tournament Team

Patty Jo Hedges, Kentucky Valerie Still, Kentucky

*Lady Kat Invitational

Lexington, Ky. W, Cincinnati, 79-66 W, Southern Illinois, 74-56

All-Tournament Team

MVP-Valerie Still, Kentucky Patty Jo Hedges, Kentucky Lea Wise, Kentucky Cheryl Cook, Cincinnati D.D. Plab, Southern Illinois

1982-83

*Lady Kat Invitational

Lexington, Ky. W, South Florida, 93-65 W, Arkansas, 77-43

All-Tournament Team

Patty Jo Hedges, Kentucky Valerie Still, Kentucky MVP - Lea Wise, Kentucky Maxine Farmer, Georgia State Bettye Fiscus, Arkansas

1983-84

*Lady Kat Dial Classic Lexington, Ky.

W, Eastern Kentucky, 77-67 W, Valdosta State, 89-69

- Won the tournament title

All-Tournament Team

MVP - Karen Mosley, Kentucky Lisa Collins, Kentucky Tina Cottle, Eastern Kentucky Janet Huff, Wisconsin Gina Bozeman, Valdosta State

*Lady Kat Dial Classic

W, Morehead State, 77-66 W, West Virginia, 70-63

All-Tournament Team

MVP - Leslie Nichols, Kentucky Diane Stephens, Kentucky

Georgeann Wells, West Virginia Olivia Breadley, Morehead St. Connie Applelman, Morehead St.

C.Q. Data Systems Tournament at N.C. State Raleigh, N.C. (Reynolds Coliseum)

W, N.C. State, 78-69 L, Old Dominion, L, 66-59

All-Tournament Team

Leslie Nichols, Kentucky Sandy Harding, Kentucky

1985-86

*Lady Kat Dial Classic

Lexington, Ky. W, Cleveland State, 101-63 W, MTSU, 85-77

MVP - Leslie Nichols, Kentucky Debbie Miller, Kentucky Jodie Whitaker, Kentucky Kim Webb, MTSU Janet Knight, Clemson

1986-87

*Lady Kat Invitational Lexington, Ky.

W, Bowling Green St., 74-62 W, Illinois State, 78-70

All-Tournament Team

MVP – Bebe Croley, Kentucky Sandy Harding, Kentucky Ellen McGrew, Illinois State Susan Willman, Illinois State Jackie Motycka, Bowling Green

St. John's Christmas Tournament Jamaica, N.Y. (Alumni Hall)

W. Howard, 65-62 L, Duke, 68-63

1987-88

*Lady Kat Invitational Lexington, Ky.

W, Louisville, 98-77 W, East Carolina, 93-75

All-Tournament Team

Belitta Croley, Kentucky Pam Shrum, Kentucky MVP - Jodie Whitaker Sue Niessen, Central Michigan Monique Pompili, East Carolina Alma Bethea, East Carolina

1988-89

*Lady Kat Invitational Lexington, Ky.

W, American University, 84-46 W, Radford, 89-83

All-Tournament Team

MVP - Jodie Whitaker, Kentucky Kristi Cushenberry, Kentucky Patrinda Toney, Radford Stephanie Howard, Radford Polly Innerarity, Florida A&M

REGULAR SEASON TOURNAMENTS

1989-90

Lady Kat Invitational

Lexington, Ky.
W, Kentucky State, 121-44 W, Missouri, 102-84

All-Tournament Team

MVP - Kristi Cushenberry, Kentucky Vanessa Foster-Sutton, Kentucky Tracye Davis, Kentucky Lisa Sanbothe, Missouri Amy Humphries, Evansville

*Michigan State Holiday Classic East Lansing, Mich. (Jack Breslin Student Events Center) W, Michigan State, 89-72

All-Tournament Team Kristi Cushneberry, Kentucky

W, Miami (Fla.), 80-71

1990-91

*Lady Kat Invitational Lexington, Ky.

W, Kent State, 114-83 W, Duquesne, 101-56

All-Tournament Team

MVP - Jocelyn Mills, Kentucky Stacy McIntyre, Kentucky Stephanie Greer, Valparaiso Ann Forbes, Kent State Darcie Vincent, Duquense

*Nevada-Reno New Year's Classic Reno, Nevada (Old Gym)

W, Northeast Louisiana, 73-66 W, Indiana, 78-71

All-Tournament Team

Stacy McIntyre, Kentucky Kristi Cushenberry, Kentucky

<u>1991-92</u>

Lady Kat Invitational Lexington, Ky.

W, Wichita State, 79-58 L, Houston, 76-70

All-Tournament Team

Tedra Eberhart, Kentucky MVP - Stacy McIntyre, Kentucky Darla Simpson, Houston LaShawn Johnson, Houston Tami Varnado, Alcorn State

Kansas Dial Classic Lawrence, Kan. (Allen Fieldhouse)

W, St. John's, 83-77 L, Kansas, 62-51

St. John's Cahill Classic Jamaica, N.Y. (Alumni Hall)

W. Holy Cross, 87-69 L, St. John's, 73-64

All-Tournament Team

Stacy McIntyre, Kentucky

1992-93

*Lady Kat Invitational Lexington, Ky.

W, Murray State, 89-55 W. Connecticut, 75-54

All-Tournament Team

MVP - Jocelyn Mills, Kentucky Mia Daniel, Kentucky Darlene Saar, George Washington Jennifer Rizzotti, Connecticut Jennifer Parker, Murray State

Iowa Amana Hawkeye Classic Iowa City, Iowa (Carver-Hawkeye Arena)

L, UNC-Charlotte, 57-54 W, West Virginia, 73-63 All-Tournament Team Jocelyn Mills, Kentucky

Wichita State Pizza Hut Classic Wichita, Kan. (Levitt Arena)

L, Oklahoma State, 61-57 W, Chicago State, 95-33 **All-Tournament Team** Stacey Reed, Kentucky

1993-94

*Lady Kat Invitational Lexington, Ky.

W, Marist, 96-65 W, Georgetown, 87-82

All-Tournament Team

MVP - Tedra Eberhart, Kentucky Stacey Reed, Kentucky Christe Jordan, Kentucky Nadira Ricks, Georgetown Jean-Marie Lesko, Marist

*Citrus Sports Travel Holiday Classic Orlando, Fla. (UCF Arena)

W, Central Florida, 87-45 W, Florida State, 58-55

All-Tournament Team

Stacey Reed, Kentucky

1994-95

Lady Kat Invitational Lexington, Ky.

W, UMass, 73-55 W, St. John's, 67-54

All-Tournament Team MVP - Stacey Reed, Kentucky Vonda Jackson, Kentucky Tawana Jackson, St. John's Traci Parsons, Eastern Michigan Melissa Gurile, UMass

<u> 1995-96</u>

*UK Invitational Tournment

Lexington, Ky. W, UNC-Asheville, 98-76

W, Toledo, 88-76

All-Tournament Team

Tiffany Wait, Kentucky

Northwestern Inv. Tournament Evanston, Ill. (Welsh-Ryan Arena)

W, Loyola (Md.), 67-54 L, Northwestern, 78-42

All-Tournament Team

Shaunda Roberts, Kentucky

Big Four ACC Classic Greensboro, N.C.

L, Duke, 73-54 L, N.C. State, 66-62

All-Tournament Team

Kim Denkins, Kentucky

1996-97

Western Michigan Tournament Kalamazoo, Mich. (University Arena) L, Michigan, 68-54

W, Western Michigan, 61-44

*Villanova Wildcat Classic Villanova, Penn. (duPont Pavilion)

W, Alaska-Anchorage, 76-41 W, Villanova, 63-54

All-Tournament Team

MVP - Nikki Hay, Kentucky

1997-98

Nebraska CableVision Classic Lincoln, Neb. (Bob Devaney Sports Center)

W, Illinois-Chicago, 60-46 L, Nebraska, 68-59

All-Tournament Team

Laura Meadows, Kentucky Tiffany Wait, Kentucky

*Citizen's Bank Dartmouth Classic Hanover, N.H. (Leede Arena)

W, UMass, 57-51 W, Northeastern, 76-39

All-Tournament Team

MVP - Jaye Barnes, Kentucky Laura Meadows, Kentucky

1998-99

Rainbow Wahine Classic Honolulu, Hawaii (Stan Sheriff Center)

W, Louisville, 73-62 W, Hawaii, 66-57 L, UCLA, 64-54

All-Tournament Team

Jaye Barnes, Kentucky

*Wichita State Shocker Shootout Wichita, Kan. (Levitt Arena)

W, Eastern Illinois, 90-71 W, Wichita State, 58-51

All-Tournament Team

MVP - Jaye Barnes, Kentucky Tiffany Wait, Kentucky

1999-00

Coaches vs. Cancer Challenge Hartford, Conn. (Hartford Civic Center)

L, Connecticut, 68-62 L, Clemson, 70-65

All-Tournament Team

Erica Jackson, Kentucky



REGULAR SEASON TOURNAMENTS

2000-01

Pepperdine Classic Malibu, Calif. (Firestone Fieldhouse) L, Missouri, 86-51 L, Houston, 78-77

Baptist Health Systems Women's Fab Four Classic Miami, Fla. (Golden Panther Arena) W, Florida International, 60-58

2001-02

Lady Tiger Classic Memphis, Tenn. (Elma Roane Field House) W, Sam Houston State, 100-55 L, Memphis, 63-55

All-Tournament Team

Rita Adams, Kentucky SeSe Helm, Kentucky Charity Clay, UMKC Princess Swilley, Memphis MVP – Shannon Hamp, Memphis

*Dartmouth Blue Sky Restaurant Group Classic Hanover, N.H. (Edward Leede Arena) W, Southern Mississippi, 59-44 W, Lafayette, 83-60

All-Tournament Team

MVP – SeSe Helm, Kentucky LaTonya McDole, Kentucky Katherine Hanks, Dartmouth Jennifer Bayer, Lafayette Lana Lewis, Southern Mississippi La'Tasha Summerall, Southern Mississippi

2002-03

Seattle Times Husky Classic Seattle, Wash. (Bank of America Arena) W, Pacific, 77-61 L, Washington, 88-56

All-Tournament Team

MVP - Giuliana Mendiola, Washington Sara Potts, Kentucky Loree Payne, Washington Andrea Lalum, Washington Nancy Dinges, Pacific Caitlin Crist, Saint Bonaventure

Hawaii Invitational Honolulu, Hawaii (Stan Sheriff Center)

L, Hawaii, 70-59 W, Long Island, 72-64

All-Tournament Team

Co-MVP - Christen Roper, Hawaii - (Co-MVP) Co-MVP - Natasja Allen, Hawaii Jenny Pfeiffer, Kentucky Tamika Dudley, Long Island Constance Jinks, UNLV Jade Abele, Hawaii

2003-04

Odwalla Classic San Francisco, Calif. (War Memorial Gym) W, Duquesne, 90-83 L, San Francisco, 67-59

All-Tournament Team MVP - SeSe Helm, Kentucky Keiko Tate, Kentucky Carey Souer, San Francisco Toni Russell, San Francisco Ashley Hallstead, Davidson

2004-05

Paradise Jam (St. John Bracket - Round Robin) St. Thomas, US Virgin Islands (UVI Sports and Fitness Center) W, Duquesne, 73-70

L, South Dakota State, 55-57 L, #17/18 Rutgers, 60-75

All-Tournament Team

MVP - Michelle Campbell, Rutgers Sara Potts, Kentucky Chelsea Newton, Rutgers Matee Ajavon, Rutgers Shannon Howell, Oregon State Shannon Schlagel, South Dakota State

Pepperdine Thanksgiving Classic Malibu, Calif. (Firestone Fieldhouse)

W, Indiana State 68-58 W, Hofstra 67-54

All-Tournament Team

MVP - Sarah Elliott, Kentucky Samantha Mahoney, Kentucky Jasmane Clarendon, Pepperdine Melanie Boeglin, Indiana State Cigi McCollin, Hofstra Lizanne Murphy, Hofstra

2005-06

Pepperdine Thanksgiving Classic Malibu, Calif. (Firestone Fieldhouse) W, Indiana State 68-58 W, Hofstra 67-54

All-Tournament Team

MVP - Sarah Elliott, Kentucky Samantha Mahoney, Kentucky Jasmane Clarendon, Pepperdine Melanie Boeglin, Indiana State Cigi McCollin, Hofstra Lizanne Murphy, Hofstra

2006-07

Women's Sports Foundation Tournament Lexington, Ky. (Memorial Coliseum) W, Washington State 80-51 L, Indiana 51-54

All-Tournament Team

MVP - Jamie Braun, Indiana Sarah Elliott, Kentucky Samantha Mahoney, Kentucky Kim Roberson, Indiana Alex Tchangoue, Wake Forest

Odwalla Classic

San Francisco, Calif. (War Memorial Gym) L, Delaware 70-86 W, Southern Illinois 78-59

All-Tournament Team

MVP -Tyresa Smith, Delaware Sarah Elliott, Kentucky Dominique Carter, San Francisco Chrissy Fisher, Delaware Carlai Moore, Southern Illinois Wells Fargo New Year's Classic San Antonio, Texas (USTA Convocation Center) W, Kent State 82-47 W, Memphis 86-51

All-Tournament Team

Sarah Elliott, Kentucky Vivian Ewalefo, UTSA Lynsey Freeman, UTSA Jamilah Humes, Kent State Aroha Jennings, Memphis

2007-08

Rainbow Wahine Classic Honolulu, Hawaii (Stan Sheriff Center) L, Minnesota 80-92

L, #21/22 Texas 60-72 W, Lipscomb 76-55

All-Tournament Team

MVP – Danielle Hood, Hartford Brittainey Raven, Texas Emily Fox, Minnesota Ashley Ellis-Milan, Minnesota Lyndra Littles, Virginia Monica Wright, Virginia Diana Delva, Hartford Marylynne Schaefer, Hartford

2008-09

Courtyard LaGuardia Turkey Classic Brooklyn, N.Y. (Wellness, Recreating and Athletic Center) W, Yale, 87-82

W, Yale, 87-82 W, Long Island, 46-43

All-Tournament Team

MVP - Carly Ormerod, Kentucky Amber Smith, Kentucky Connie James, Long Island Ashley Palmer, Long Island Melissa Colborne, Yale

2010-11

Lady Eagle Thanksgiving Classic sponsored by LaQuinta Inn

Hattiesburg, Miss. (Reed Green Coliseum) W, Murray State, 91-59

W, Southern Miss, 79-60

All-Tournament Team

MVP - A'dia Mathies, Kentucky Kastine Evans, Kentucky Jamierra Faulkner, Southern Miss Rachel Vigers, Southern Miss Mercedes Johnson, Louisiana-Lafayette Kayla Lowe, Murray State

2014-15

Paradise Jam (Reef Division)
St. Thomas, Virgin Islands (UVI Sports and Fitness
Center)

L, vs. Illinois 71-77 W, vs. Oklahoma, ot, 92-88 W, vs. USF, 61-57

All-Tournament Team

MVP – Makayla Epps, Kentucky Jennifer O'Neill, Kentucky Courtney Williams, USF Ivory Crawford, Illinois Sharane Campbell-Olds, Oklahoma

CATS IN THE SOUTHEASTERN CONFERENCE

KENTUCKY AND THE SEC

Women's basketball first came under the auspices of the Southeastern Conference for the 1982-83 season. Games played between SEC teams before that time are not counted in the all-time SEC standings, since there was no uniform number of conference games played each season prior to that time. From 1980-85, the SEC champion was the winner of the SEC Tournament. Since 1986, the SEC champion has been determined by a round robin schedule. The tournament continues to be held to decide the recipient of the league's automatic NCAA tournament bid.

Ten Kentucky players have been named to the SEC All-Tournament team:

Valerie Still (1980, 1981, 1982*)

Patty Jo Hedges (1982)

Jodie Whitaker (1988)

Stacy McIntyre (1992)

Victoria Dunlap (2010, 2011)

A'dia Mathies (2010, 2012, 2013)

Keyla Snowden (2012)

Jennifer O'Neill (2014)

DeNesha Stallworth (2014)

Makayla Epps (2015)

*Tournament MVP

Makayla Epps had a great performance in last year's SEC Tournament, becoming the 10th player in school history to be named to the event's all-tournament team.



ANNUAL SOUTHEASTERN CONFERENCE CHAMPIONS

Year	Overall	SEC O		Coach	UK Seed/Finish	Tournament
	Champion					Champion (Site)
1980	Tennessee		33-5	Pat Head	Semifinals	Tennessee (Knoxville, Tenn.)
1981	Auburn		26-7	Joe Ciampi	Semifinals	Auburn (Baton Rouge, La.)
1982	Kentucky		24-8	Terry Hall	Finals	Kentucky (Lexington, Ky.)
1983	Georgia	4-4	27-7	Andy Landers	E2/Quarterfinals	
1984	Georgia	7-1	30-3	Andy Landers	E3/Quarterfinals	5 , ,
1985	Tennessee	4-4	22-10	•	E4/1st Round	Tennessee (Oxford, Miss.)
1986	Georgia	9-0	30-2	Andy Landers	6/Quarterfinals	Georgia (Athens, Ga.)
1987	Auburn	8-1	31-2	Joe Ciampi	7/Quarterfinals	Auburn (Albany, Ga.)
1988	Auburn	9-0	32-3	Joe Ciampi	10/Quarterfinals	
1989	Auburn	9-0	32-2	Joe Ciampi	8/1st Round	Tennessee (Albany, Ga.)
1990	Tennessee	8-1	27-6	Pat Summitt	8/1st Round	Auburn (Albany, Ga.)
1991	Georgia	9-0	28-4	Andy Landers	5/Quarterfinals	LSU (Albany, Ga.)
1992	Ole Miss	11-0	29-3	Van Chancellor	6/Semifinals	Tennessee (Albany, Ga.)
1993	Tennessee	11-0	29-3	Pat Summitt	6/Quarterfinals	Vanderbilt (Chattanooga, Tenn.)
1994	Tennessee	11-0	31-2	Pat Summitt	7/Quarterfinals	Tennessee (Chattanooga, Tenn.)
1995	Tennessee	11-0	34-3	Pat Summitt	9/Quarterfinals	Vanderbilt (Chattanooga, Tenn.)
1996	Georgia	10-1	28-5	Andy Landers	12/1st Round	Tennessee (Chattanooga, Tenn.)
1997	Georgia	11-1	25-6	Andy Landers	10/1st Round	Auburn (Chattanooga, Tenn.)
1998	Tennessee	14-0	39-0	Pat Summitt	8/1st Round	Tennessee (Columbus, Ga.)
1999	Tennessee	13-1	31-3	Pat Summitt	7/Semifinals	Tennessee (Chattanooga, Tenn.)
2000	Georgia	13-1	32-4	Andy Landers	9/Quarterfinals	Tennessee (Chattanooga, Tenn.)
	Tennessee	13-1	33-4	Pat Summitt		
2001	Tennessee	14-0	31-3	Pat Summitt	12/1st Round	Georgia (Memphis, Tenn.)
2002	Tennessee	13-1	29-5	Pat Summitt	12/Quarterfinals	Vanderbilt (Nashville, Tenn.)
2003	Tennessee	14-0	33-5	Pat Summitt	9/1st Round	LSU (North Little Rock, Ark.)
2004	Tennessee	14-0	30-3	Pat Summitt	11/1st Round	Vanderbilt (Nashville, Tenn.)
2005	LSU	14-0	33-3	Pokey Chatman	10/1st Round	Tennessee (Greenville, S.C.)
2006	LSU	13-1	31-4	Pokey Chatman	4/Semifinals	Tennessee (North Little Rock, Ark.)
2007	Tennessee	14-0	34-3	Pat Summitt	7/Quarterfinals	Vanderbilt (Duluth, Ga.)
2008	LSU	14-0	31-6	Van Chancellor	4/Semifinals	Tennessee (Nashville, Tenn.)
2009	Auburn	12-2	30-4	Nell Fortner	10/1st Round	Vanderbilt (North Little Rock, Ark.)
2010	Tennessee	15-1	32-3	Pat Summitt	2/Finals	Tennessee (Duluth, Ga.)
2011	Tennessee	16-0	34-3	Pat Summitt	2/Finals	Tennessee (Nashville, Tenn.)
2012	Kentucky	13-3	28-7	Matthew Mitchell	1/Semifinals	Tennessee (Nashville, Tenn.)
2013	Tennessee	13-3	30-6	Pat Summitt	2/Finals	Texas A&M (Duluth, Ga.)
2014	South Carolina	14-2	29-5	Dawn Staley	4/Finals	Tennessee (Duluth, Ga.)
2015	South Carolina		34-3	Dawn Staley	6/Semifinals	South Carolina (Little Rock, Ark.)
	Tennessee	15-1	30-6	Holly Warlick		

Note: From 1980-85, the SEC champion was the winner of the SEC Tournament. Since 1986, the SEC champion has been determined by a roundrobin schedule. The tournament continues to be held to decide the recipient of the league's automatic NCAA tournament bid.

The 2016 SEC Women's Tournament will be held at Veterans Memorial Arena in Jacksonville, Fla., on March 2-6. Seeds 11 through 14 will compete in the opening games of the bracket on Wednesday, with the rest of the event continuing on Thursday.

Future SEC Tournament Dates & Sites

2017 - March 1-5 TBD

2018 - Feb. 28 - March 4, Bridgestone Arena, Nashville, Tenn.





UK IN THE SEC TOURNAMENT

SEC TOURNAMENT RECORDS

TEAM RECORDS

Most Points In a Game UK: 106 vs. Mississippi State 1/30/1981 Opp: 100 (Tennessee) 3/5/1988

Fewest Points In a Game

UK: 40 vs. Georgia 3/2/2007 Opp: 38 (Georgia) 3/9/2013

Most Rebounds

UK: 57 vs. Arkansas 3/6/1992 Opp: 61 (Florida) 3/2/1990

Fewest Rebounds

UK: 25 vs. LSU 3/4/2006 and vs. Alabama 2/26/1982 Opp: 26 (Mississippi State) 2/28/2002

Highest Field Goal Percentage

UK: 66.7% vs. Mississippi State 1/30/1981 Opp: 58.0% (LSU) 3/1/2001

Lowest Field Goal Percentage UK: 20.0% vs. Georgia 3/2/2007

Opp: 22.2% (Georgia) 3/9/2013

Highest Free Throw Percentage UK: 90.5% vs. Vanderbilt 3/5/1994

Opp: 93.3% (Auburn) 3/3/2005

Lowest Free Throw Percentage

UK: 30.4% (7-of-23) vs. Florida 3/2/1990 Opp: 40.0% (Mississippi St.) 2/23/1985, (LSU) 3/4/11

Highest 3-Point Field Goal Percentage UK: 62.5% vs. Vanderbilt 3/4/1988 Opp: 77.8% (UGA) 3/5/2009

Lowest 3-Point Field Goal Percentage

UK: 0.0% vs. LSU 3/1/2001 Opp: 0.0% (Tennessee) 3/4/1995

Field Goals Made

UK: 37 vs. Alabama 2/26/1982 Opp: 37 (Tennessee) 3/5/1988

10 Team Format UK Seed

1996 Chattanooga 12

1997 Chattanooga 10

1998 Columbus

1999 Chattanooga

Knoxville

UK: 85 vs. Alabama 3/7/1992 Opp: 82 (Tennessee) 3/5/1988

3-Point Field Goals Made

UK: 10 vs. Auburn 3/3/1995 Opp: 16 (Tennessee) 3/6/11

3-Point Field Goals Attempted

UK: 24 vs. Texas A&M 3/10/2013 Opp: 33 (South Carolina) 3/4/1994

Free Throws Made

UK: 30 vs. LSU 2/26/1999 Opp: 34 (LSU) 3/3/2012

Free Throws Attempted

UK: 40 vs. LSU 2/26/1999 Opp: 43 (LSU) 3/3/2012

UK: 29 vs 1SU 2/27/1982 Opp: 29 (Tennessee) 3/28/1982

UK: 14 vs. Vanderbilt 3/8/2013; LSU 2/26/1999; Auburn 1/31/1981

Opp: 13 (Alabama) 3/7/1992

UK: 8 vs. Texas A&M 3/10/13; LSU 2/26/1999 Opp: 10 (Tennessee) 3/6/11

Turnovers- High

UK: 25 vs. Mississippi State 2/23/1985 Opp: 28 (Mississippi State) 3/6/2010

Turnovers- Low

UK: 5 vs. South Carolina 3/8/2014 Opp: 7 (Tennessee) 3/5/1988

Margin of Victory

24 vs. Auburn 3/4/1995 and MSU 1/30/1981

Margin of Defeat

34 (Tennessee) 3/5/1988

INDIVIDUAL RECORDS BY KENTUCKY

Valerie Still vs. LSU 2/27/1982

Rebounds

Jennifer Humphrey vs. Arkansas 3/1/2007

Field Goals Made

Valerie Still vs. Tennessee 2/28/1982

Valerie Still vs. Mississippi State 1/30/1981

Field Goals Attempted

Jodie Whitaker vs. Tennessee 3/5/1988

Free Throws Made

Stacey Reed vs. South Carolina 3/4/1994

A'dia Mathies vs. Mississippi St. 3/6/2010

Free Throws Attempted

Stacey Reed vs. South Carolina 3/4/1994

3-Point Goals Made

Sara Potts vs. Auburn 3/6/2003

Keyla Snowden vs. LSU 3/3/2012

3-Point Goals Attempted

Shaunda Roberts vs. Auburn 3/1/1996

Keyla Snowden vs. LSII 3/3/2012

Jennifer O'Neill vs. Texas A&M 3/10/2013

Assists

Patty Jo Hedges vs. LSU 2/27/1982 15

Steals

Leslie Nichols vs. LSU 3/1/1986

Valerie Still vs. Auburn 1/31/1981

Victoria Dunlap vs. Mississippi St. 3/6/2010

vs vs vs vs vs vs

Sandy Harding vs. Georgia 3/8/1987 Laurie Hudgens vs. Mississippi State

62-68

INDIVIDUAL RECORDS BY OPPONENTS Seimone Augustus (LSU) 3/4/2006

Rebounds Lori Monroe (Auburn) 3/3/1983

Field Goals Made

17 Tiffany Clarke (Vanderbilt) 3/5/2011

13 Sonya Meadows (Mississippi State) 1/30/1981

Seimone Augustus (LSU) 3/4/2006

Field Goals Attempted

Daisy Casher (MSU) 2/23/1985

Free Throws Made

Shannon Johnson (South Carolina) 3/4/1994

Free Throws Attempted

Shannon Johnson (South Carolina) 3/4/1994

3-Point Goals Made

Angie Bjorklund (Tennessee) 3/6/2011

Jasmine Lister (Vanderbilt) 3/8/2013

3-Point Goals Attempted

12 Christi Timmons (USC) 3/4/1994

12 Lea Henry (UT) 2/28/1982

Armelie Lumanu (MSU) 3/6/2010

Carla Thomas (Vanderbilt) 3/4/2004

Bonita Branch (LSU) 3/1/1986

Armelie Lumanu (MSU) 3/6/2010

KENTUCKY'S SEC TOURNAMENT HISTORY

77-69

			Ole Miss (SF)	62-79	L
1981	Baton Rouge		Miss. State (QF)	106-82	W
			Auburn (SF)	66-70	L
			Georgia (Con.)	62-72	L
1982	Lexington		Florida (1st)	89-87	W
			Alabama (QF)	82-76	W
			LSU (SF)	85-71	W
			Tennessee (F)	80-74	W
1983	Knoxville	E2	Auburn (QF)	70-85	L
1984	Athens	E3	LSU (QF)	81-91	L
1985	Lexington	E4	Miss. State (1st)	55-58	L
1986	Athens	6	LSU (QF)	66-67	L
1987	Albany	7	Florida (1st)	75-53	W
			Georgia (QF)	64-67	L
1988	Albany	10	Vanderbilt (1st)	75-67	W
			Tennessee (QF)	66-100	L
1989	Albany	8	Florida (1st)	64-67	L
1990	Albany	8	Florida (1st)	54-70	L
1991	Albany	5	LSU (QF)	79-96	L
12 Tea	ım Format	UK S	Seed		
1992	Albany	6	Arkansas (1st)	79-63	W
			Alabama (QF)	95-87	W
			Tennessee (SF)	84-90	L
1993	Chattanooga	6	Miss. State (1st)	84-73	W
			Vanderbilt (QF)	61-68	L
1994	Chattanooga	7	South Carolina (1s	t) 83-80	W
			Vanderbilt (QF)	67-72	L
1995	Chattanooga	9	Auburn (1st)	75-51	W
			Tennessee (QF)	62-74	L

Auburn (1st)

Arkansas (1st)

Ole Miss (1st)

Miss. State (1st)

43-58

60-71

48-67

75-59

W

Alabama (QF)

2000	Chattanooga	9	Alabama (1st)	67-63	W
			Georgia (QF)	45-63	L
2001	Memphis	12	LSU (1st)	57-72	L
2002	Nashville	12	Miss. State (1st)	75-72	W
			LSU (QF)	62-74	L
2003	N. Little Rock	9	Auburn (1st)	62-68	L
2004	Nashville	11	Vanderbilt (1st)	41-60	L
2005	Greenville	10	Auburn (1st)	57-62	L
2006	N. Little Rock	4	Florida (QF)	88-70	W
			LSU(SF)	52-79	L
2007	Duluth, Ga.	7	Arkansas (1st)	72-57	W
			Georgia (QF)	40-72	L
2008	Nashville	4	Georgia (QF)	57-50	W
			LSU (SF)	49-66	L
2009	N. Little Rock	10	Georgia (1st)	64-82	L
2010	Duluth, Ga.	2	Auburn (QF)	65-54	W
			Miss.State (SF)	76-65	W
			Tennessee (F)	62-70	L
2011	Nashville	2	LSU (QF)	60-58	W
			Vanderbilt (SF)	69-56	W
			Tennessee (F)	65-90	L
2012	Nashville	1	Florida (QF)	71-67	W
			LSU (SF)	61-72	L
2013	Duluth, Ga.	2	Vanderbilt (QF)	76-65	W
			Georgia (SF)	60-38	W
			Texas A&M (F)	67-75	L
2014	Duluth, Ga.	4	Florida (QF)	75-70	W
			South Carolina (SF)	68-58	W
			Tennessee (F)	70-71	L
2015	Little Rock, Ark	ι.6	Vanderbilt (2nd)	67-61	W
			Miss. State (QF)	76-67	W
			Tennessee (SF)	75-64	L

Georgia (SF)

KENTUCKY IN THE SEC TOURNAMENT (1980-2015)

SEC TOURNAMENT RECORD: 31-36 (.463)

First Round Games: 11-11 (.500) Second Round Games: 1-0 (1.000) Quarterfinal Games: 13-12 (.520) Semifinal Games: 5-8 (.384) Consolation Game: 0-1 (.000) Championship Games: 1-4 (.200) 1982 - W, Tennessee, 80-74 (H)

2010 - L, Tennessee, 70-62 (N) 2011 - L, Tennessee, 90-65 (N) 2013 - L, Texas A&M, 75-67 (N) 2014 - L, Tennessee, 71-70 (N)

SEC Championship Titles: 1 - 1982 (UK 80, UT 74)

	UK vs. SEC	MM Era
Alabama:	4-0	
Arkansas:	2-1	
Auburn:	2-5	1-0
Florida:	5-2	2-0
Georgia:	2-6*	2-1
LSU:	3-8	1-2
Ole Miss:	1-1	
Mississippi St.:	5-2	2-0
South Carolina:	2-0	1-0
Tennessee:	1-7	0-4
Texas A&M:	0-1	0-1
/andorbilts	4.2	2.0

*Includes 1981 consolation game vs. Georgia





UK IN THE NCAA TOURNAMENT

NCAA TOURNAMENT RECORDS

TEAM RECORDS

Most Points In a Game

UK: 106 vs. Wright State 3/22/2014 Opp: 99 (Dayton) 3/20/2015

Fewest Points In a Game

UK: 60 vs. Louisiana Tech 3/20/1982 Opp: 41 (Navy) 3/24/2013

Most Rebounds

UK: 67 vs. Wright State 3/22/2014 Opp: 55 (North Carolina) 3/21/2011

Fewest Rebounds

UK: 25 vs. Louisiana Tech 3/20/1982 Opp: 25 (Nebraska) 3/28/2010

Highest Field Goal Percentage

UK: 59.1% (39-of-66) vs. Illinois 3/14/1982 Opp: 64.6% (31-of-48) (Indiana) 3/18/1983

Lowest Field Goal Percentage

UK: 31.1% vs. Connecticut 3/27/2012 Opp: 22.9% (19-of-83) (Wright State) 3/22/2014

Highest Free Throw Percentage

UK: 100% (4-of-4) vs. Michigan State 3/20/2006 Opp: 95.0% (19-of-20) (Delaware) 3/30/2013

Lowest Free Throw Percentage

UK: 0.0% (0-1) vs. Drake 3/12/1986 Opp: 28.6% (6-21) (Louisiana Tech) 3/20/1982

Highest 3-Point Field Goal Percentage

UK: 63.6% (7-of-11) vs. Liberty 3/20/2010 Opp: 61.1% (11-of-18) (Dayton) 3/22/2015

Lowest 3-Point Field Goal Percentage

UK: 11.1% (1-of-9) vs. Chattanooga 3/18/2006 Opp: 16.7% (2-of-12) (Michigan State) 3/22/2010, Gonzaga (1-of-6) 3/25/2012 and Delaware (1-of-6) 3/13/2013 and Wright State (3-of-18) 3/22/2014

Field Goals Made

UK: 44 vs. Wright State 3/22/2014 Opp: 38 (Louisiana Tech) 3/20/1982

Field Goals Attempted

UK: 81 vs. North Carolina 3/21/2011 Opp: 83 (Wright State) 3/22/2014

3-Point Field Goals Made

UK: 12 vs. Gonzaga 3/25/2012 Opp: 11 (Dayton) 3/22/2015

3-Point Field Goals Attempted

UK: 24. twice, vs. Delaware 3/30/2013 and Dayton 3/26/2013

Opp: 27 (Chattanooga) 3/18/2006

Free Throws Made

UK: 31 vs. Nebraska 3/13/1999 and Tennessee State 3/20/2015

Opp: 32 (UCLA) 3/15/1999

Free Throws Attempted

UK: 42 vs. Tennessee State 3/20/2015 Opp: 35 (Nebraska) 3/13/1999, UCLA 3/15/1999 and UConn 3/27/2012

UK: 27 vs. Drake 3/12/1986 Opp: 24 (Louisiana Tech) 3/20/1982

UK: 18 vs. Tennessee State 3/20/2015 Opp: 21 (Green Bay) 3/19/2012

Blocked Shots

UK: 12 vs. Wright State 3/22/2014 Opp: 10 (Connecticut) 4/1/2013

Turnovers- High

UK: 34 vs. Green Bay 3/19/2012 Opp: 26 (South Carolina 3/18/1982, Tennessee State 3/20/2015)

Turnovers- Low

UK: 5 vs. Dayton 3/22/2015 Opp: 9 (Baylor) 3/29/2014

Largest Margin of Victory

46 vs. Wright State 3/22/2014

Largest Margin of Defeat

24 (UCLA) 3/15/1999

INDIVIDUAL RECORDS BY KENTUCKY

Points (30 or more)

- 34 A'dia Mathies vs. Dayton 3/26/2013
- 32 A'dia Mathies vs. Liberty 3/20/2010
- Victoria Dunlap vs. Oklahoma 3/30/2010
- Lea Wise vs. Illinois 3/14/1982

Rebounds

- 14 Samarie Walker vs. Wright State 3/22/2014
- 13 Valerie Still vs. Illinois 3/14/1982
- Valerie Still vs. South Carolina 3/18/1982 13
- Valerie Still vs. Indiana 3/18/1983
- 13 Victoria Dunlan vs. Oklahoma 3/30/2010
- 13 Samarie Walker vs. McNeese State 3/17/2012
- Samarie Walker vs. Green Bay 3/19/2012

Field Goals Made (10 or more made)

- Lea Wise vs. Illinois 3/14/1982
- A'dia Mathies vs. Dayton 3/26/2013

Field Goals Attempted

Valerie Still vs. South Carolina 3/18/1982

Free Throws Made

12 A'dia Mathies vs. Liberty 3/20/2010

Free Throws Attempted

17 A'dia Mathies vs. Liberty 3/20/2010

3-Point Goals Made

A'dia Mathies vs. Dayton 3/26/2013

3-Point Goals Attempted

Keyla Snowden vs. North Carolina 3/21/2011

Assists

Patty Jo Hedges vs. Illinois 3/14/1982 13

Steals

- Victoria Dunlap vs. Liberty 3/20/2010 5
- Jennifer O'Neill vs. Dayton 3/22/2015

Blocked Shots

DeNesha Stallworth vs. Wright State 3/22/2014

Lea Wise vs. Louisiana Tech 3/20/1982

INDIVIDUAL RECORDS BY OPPONENTS

Wanda Ford (Drake) 3/12/1986

Sheila Foster (South Carolina) 3/18/1982

Field Goals Made

Wanda Ford (Drake) 3/12/1986

Field Goals Attempted

Elena Delle Donne (Delaware) 3/30/2013

Free Throws Made

Maylana Martin (UCLA) 3/15/1999

Free Throws Attempted

15 Maylana Martin (UCLA) 3/15/1999

3-Point Goals Made

- Choicetta McMillian (Hampton) 3/19/2011
- Amber Deane (Dayton) 3/22/2015 4
- Brianna Lawrence (Tennessee State) 3/20/2015

3-Point Goals Attempted

Choicetta McMillian (Hampton) 3/19/2011

Assists

11 Niya Johnson (Baylor) 3/29/2014

Steals

Jule Wojta (Green Bay) 3/19/2012

Blocked Shots

- Jodie Cornelie (Dayton) 3/22/2015 6
- Jessica Breland (North Carolina) 3/21/2011

Turnovers

- Samantha MacKay (Dayton) 3/26/2013
- Megan Lukan (Green Bay) 3/19/2012
- Amber Mays (Liberty) 3/20/2010

KENTUCKY IN THE NCAA TOURNAMENT

Appearances: 12, including six consecutive Overall Record: 17-12, 13-6 under Matthew Mitchell First Round Games: 9-3, 6-0 under Mitchell Second Round Games: 4-4, 4-2 under Mitchell Regional Semifinals: 4-1, 3-1 under Mitchell

vs. North Carolina: 0-1

vs. South Carolina: 1-0

vs. Tennessee State: 1-0

vs. Wright State: 1-0

vs. Oklahoma: 0-1

vs. Syracuse: 1-0

vs. UCLA: 0-1

Regional Finals: 0-4, 0-3 under Mitchell

- vs. Baylor: 0-1
- vs. Chattanooga: 1-0
- vs. Connecticut: 0-2
- vs. Dayton: 1-1 vs. Delaware: 1-0

- vs. Gonzaga: 1-0 vs. Green Bay: 1-0
- vs. Hampton: 1-0
- vs. Indiana: 0-1
- vs. Illinois: 1-0
- vs. James Madison: 0-1
- vs. Liberty: 1-0 vs. Louisiana Tech: 0-1
- vs. McNeese State: 1-0
- vs. Michigan State: 1-1
- vs. Navy: 1-0
- vs. Nebraska: 2-0





NCAA TOURNAMENT GAME-BY-GAME STATISTICS

1 L / 4 2015	ia io	UK	117	•••		•		Ar			Y-	U A	1848			A			• • •			
ate /20/15	Opponent Kentucky Tennessee State	1st Rd	Attend 3,223	FG 29 18	FGA 59 69	Pct .492 .261	3FG 8 7	FGA 19 24	Pct .421 .292	FT 31 9	FTA 42 13	Pct .738 .692	Off 16 15	Def 36 19	Tot 52 34	Avg 52.0 34.0	PF 19 27	A 17 12	TO 17 26	Blk 7 1	Stl 18 9	P 1
/22/13	Kentucky Dayton	2nd Rd	3,320	33 30	76 53	.434	4 11	13 18	.308	24 28	38 31	.632	15 15 5	19 19 37	34 42	34.0 42.0	25 31	12 12 16	5 24	4	11 1	9
014 ate	Opponent		Attend	EG	FGA	Pct	3FG	FGA	Pct	FT	FTA	Pct	Off	Def	Tot	Avg	PF	Α	то	Blk	Stl	Pi
/22/14	Kentucky Wright State	1st Rd	5,404	44 19	80 83	.550	7 3	14 18	.500	11 19	15 32	.733 .594	18 21	49 19	67 40	67.0 40.0	22 14	19 2	22 13	12 4	4	10
/24/14	Kentucky Syracuse	2nd Rd	4,661	21 21	58 63	.362 .333	4 5	12 25	.333	18 12	28 16	.643 .750	16 18	22 23	38 41	52.5 40.5	19 24	12 6	15 23	6 4	15 4	
29/13	Kentucky #5/6 Baylor	Sweet 16	8,774	24 32	69 67	.348 .478	3 4	12 10	.250 .400	21 22	26 27	.808 .815	16 15	23 32	39 47	48.0 42.7	25 17	10 23	8 9	4 4	5 6	•
013																						
24/13	Kentucky Navy	1st Rd	2,717	23 15	60 47	.383 .319	3 6	11 22	.273 .273	12 5	15 13	.800 .385	15 7	28 23	43 30	43.0 30.0	11 14	10 9	19 25	4 2	16 7	
26/13	Kentucky #18/15 Dayton	2nd Rd	1,144	32 21	68 47	.471 .447	8 4	24 13	.333	12 24	16 30	.750 .800	13 8	21 24	34 32	38.5 31.0	23 15	12 12	16 23	2	12 9	
30/13	Kentucky #15/16 Delawa	Sweet 16 re	6,031	25 21	62 53	.403 .396	7 1	24 6	.292 .167	12 19	19 20	.632 .950	18 16	17 24	35 40	37.3 34.0	18 21	9 7	11 19	2 1	10 4	
1/13	Kentucky #3/3 Connectic	Elite Eight ut	8,594	19 29	62 56	.306 .518	4 4	16 11	.250 .364	11 21	15 23	.733 .913	11 7	22 34	33 41	36.2 35.8	20 18	9 12	21 18	5 10	9 11	
012																						
17/12	Kentucky McNeese State	1st Rd	4,695	25 21	63 70	.397 .300	2 2	17 9	.118 .222	16 18	28 25	.571 .720	22 18	36 22	58 40	58.0 40.0	25 21	15 9	20 13	8 2	6 12	
19/12	Kentucky	2nd Rd	3,254	25	49	.510	4	10	.400	11	16	.688	11	28	39	48.5	16	15	34	4	11	
25/12		Sweet 16	6,031	27	60 61	.350	5 12	17 21	.294	15 13	17 22	.882	12 17	18 27	30 44	35.0 47.0	19 14	14	24 14	2	9	
27/12	RV/#24 Gonzag Kentucky #3/3 Connectic	Elite Eight	5,184	27 19 23	67 61 45	.403 .311 .511	1 6 4	6 21 15	.167 .286 .267	7 21 30	9 22 35	.778 .955 .857	14 14 12	20 12 28	34 26 40	34.7 41.8 36.0	19 23 19	12 8 21	10 10 18	1 1 3	8 8 7	
011																						
19/11	Kentucky	1st Rd	3,934	22 23	64 63	.344 .365	8 6	19 15	.421 .400	14 10	19 13	.737 .769	15 17	25 28	40 45	40.0 45.0	17 16	14 11	13 17	6 6	8 4	
21/11	Hampton (OT) Kentucky # 14 North Card	2nd Rd	4,014	28 28	81 58	.346	5	23 7	.400	13 27	17 30	.765 .900	15 15	16 40	31 55	35.5 50.0	23 21	10 19	8 22	3	8	
010									7120			10.00										
010 20/10	Kentucky	1st Rd	3,560	25	49	.510	7	11	.636	26	36	.722	9	17	26	26.0	17	15	15	2	16	
22/10	Liberty Kentucky	2nd Rd	3,361	32 25	64 59	.500 .424	2	9	.222	11 17	16 28	.688 .607	17 11	21 29	38 40	38.0 33.0	25 13	8 13	22 11	1	8	
28/10	#24/25 Michiga			19 31	55 62	.345 .500	2 8	12 16	.167 .500	12 6	15 12	.800 .500	8 13	29 23	37 36	37.5 34.0	21 21	9 15	18 16	5	8 10	
·	#4 Nebraska			24	51	.471	5	12	.417	14	20	.700	7	18	25	33.3	15	10	16	2	5	
30/10	Kentucky #12 Oklahoma	Elite Eigh	t 4,021	23 32	70 52	.329 .615	2 5	17 15	.118	20 19	22 21	.909 .905	20 8	14 28	34 36	34.0 34.0	17 18	6 15	14 21	0 2	12 8	
006																						
18/06	Kentucky Chattanooga	1st Rd	3,396	23 24	50 63	.460 .381	1 6	9 27	.111 .222	22 5	31 8	.710 .625	13 14	27 17	40 31	40.0 31.0	14 19	13 13	20 19	5 2	11 9	
20/06	Kentucky #16/17 Michiga	2nd Rd an State	3,212		62 59	.419	7	20 12	.350	4	4 19	1.000	10 14	23 26	33 40	36.5 35.5	16 5	15	14 13	7 4	8	
999																						
13/99	Kentucky Nebraska	1st Rd	2,390	31 30	59 60	.525 .500	5 5	12 11	.416 .454	31 27	40 35	.775 .771	18 16	19 15	37 31		26 29	13 11	24 22	2 0	12 12	
15/99	Kentucky UCLA	2nd Rd	2,604	21 26	64 55	.328	5	23 11	.217	16 32	25 35	.64 .914	14 12	19 33	33 45		26 18	63	17 20	1 3	10	
991				_0					,_	J.								10				
13/91	Kentucky James Madison	1st Rd	-	24 28	48 59	.500 .475	3 1	9 8	.333 .125	11 13	16 19	.688 .684	4 1	24 2	28 3		18 15	8 16	21 13	0 2	4 11	





NCAA TOURNAMENT GAME-BY-GAME STATISTICS

1986 3/12/86	Kentucky	1st Rd	_	35	71	.493	_	_		0	1	.000	_		31	16	27	13	0	7	70
3/12/60	Drake	1st Nu	-	32	53	.604	_	_	_	9	16	.563	_	_	30	9	20	13	3	7	73
1983																					
3/18/83	Kentucky	1st Rd	-	28	75	.373	-	-	-	20	30	.667	-	-	42	24	14	19	2	5	76
	Indiana			31	48	.646	-	-	-	25	31	.806	-	-	35	24	18	20	5	5	87
1982																					
3/14/82	Kentucky	1st Rd	-	39	66	.591	-	-	-	10	24	.417	-	-	47	19	24	24	1	1	88
	Illinois			37	80	.463	-	-	-	6	9	.667	-	-	37	23	21	15	2	17	80
3/18/82	Kentucky	2nd Rd	-	33	74	.446	-	-	-	7	16	.438	-	-	35	14	17	12	0	12	73
	South Caro	lina		32	67	.478	-	-	-	5	9	.556	-	-	50	17	18	26	4	6	69
3/20/82	Kentucky	Regional Final	s -	26	58	.448	-	-	-	8	9	.889	-	-	25	19	15	21	0	4	60
	Louisiana T	ech		38	68	.559	-	-	-	6	21	.286	-	-	42	19	24	16	4	14	82

Year	Region	Site	UK (Seed)	Opponent (Seed)	Round	Result
1982	Midwest	Lexington, Ky.	Kentucky (2)	Illinois (7)	1st	W, 88-80
		Ruston, La.		South Carolina (3)	Regional Semifinals	W, 73-69
				Louisiana Tech (1)	Regional	Finals L, 60-82
1983	Mideast	Lexington, Ky.	Kentucky (3)	Indiana (6)	1st	L, 76-87
1986	Midwest	Des Moines, Iowa	Kentucky (7)	Drake (10)	1st	L, 70-73
1991	East	Harrisonburg, Va.	Kentucky (9)	James Madison (8)	1st	L, 62-70
1999	West	Los Angeles, Calif.	Kentucky (6)	Nebraska (11)	1st	W, 98-92
				UCLA (3)	2nd	L, 63-87
2006	Bridgeport	Chicago, III.	Kentucky (5)	Chattanooga (12)	1st	W, 69-59
				Michigan State (4)	2nd	L, 63-67
2010	Kansas City	Louisville, Ky.	Kentucky (4)	Liberty (13)	1st	W, 83-77
				Michigan State (5)	2nd	W, 70-52
		Kansas City, Mo.		Nebraska (1)	Regional Semifinals	W, 76-67
				Oklahoma (3)	Regional Finals	L, 68-88
2011	Spokane	Albuquerque, N.M.	Kentucky (4)	Hampton (13)	1st	W, 66-62 (OT)
				North Carolina (5)	2nd	L, 74-86
2012	Kingston	Ames, Iowa	Kentucky (2)	McNeese State (15)	1st	W, 68-62
				Green Bay (7)	2nd	W, 65-62
		Kingston, R.I.		Gonzaga (11)	Regional Semifinals	W, 79-62
2040		O N.V.	14 1 (2)	Connecticut (1)	Regional Finals	L, 65-80
2013	Bridgeport	Queens, N.Y.	Kentucky (2)	Navy (15)	1st	W, 61-41
		Duideanant Cana		Dayton (7)	2nd	W, 84-70
		Bridgeport, Conn.		Delaware (6) Connecticut (1)	Regional Semifinals Regional Finals	W, 69-62 L, 53-84
				Connecticut (1)	ivegional i mais	L, 33-64
2014	South Bend	Lexington, Ky.	Kentucky (3)	Wright State (14)	1st	W, 106-60
				Syracuse (6)	2nd	W, 64-59
		South Bend, Ind.		Baylor (2)	Regional Semifinals	L, 72-90
2015	Albany	Lexington, Ky.	Kentucky (2)	Tennessee State (15) Dayton (7)	1st	W, 97-52 L, 99-94





Back Row (L-R): Morgan Jett (Mgr.), Abby Newton (Student Athletic Trainer), Courtney Jones (Senior Athletic Trainer), Beth Price (Staff Support Associate), John Spurlock (Strength & Conditioning Coach), Tiffany Hayden (Academic Counselor), Will Alton (Video Coordinator), Eric Huster (Mgr.), Alex Day (Mgr.). Middle Row (L-R): Amani Franklin (Staff Support Associate), Crystal Riley ((Staff Support Associate), Tamika Williams (Assistant Coach), Christian Stefanopoulos (Assistant Coach), Back Row (L-R): Alyssa Rice, Jelleán Sidney, Alexis Jennings, Ivana Jakubcova, Azia Bishop, Kyvin Goodin-Rogers, Adeniyi Amadou (Assistant Coach), Amy Tilley (Asst. ADWomen's Basketball), Kortez Wilson (Equipment Mgr.), Storm Dickerson (Mgr.). Front Row (L-R): Jaycee Coe, Janee Thompson, Bria Goss, Head Coach Matthew Mitchell, Jennifer O'Neill, Linnae Harper, Makayla Epps.

2014-15Overall Record: 24-10

NCAA First & Second Rounds . Lexington, Ky.

1st • #11/11 Kentucky 97, Tennessee State 52 2nd • #11/11 Kentucky 94, Dayton 99

- Matthew Mitchell led UK to its school-record sixth consecutive and 11th overall NCAA Tournament.
- UK earned a No. 2 seed in the tournament for the fourth time in program history and the third in the last four seasons.
- UK set a new school record for free throws attempted in a NCAA Tournament game against Tennessee State with 42, while it had 18 steals against TSU, which also set a school record for most steals in a NCAA Tournament game.
- Against Dayton, UK set a program record for fewest turnovers in a game with five, while Jennifer O'Neill had five steals to tie the program record for most steals in a NCAA Tournament game.



Back Row (L-R): Danielle Santos (Assistant Coach), Jeff House (Assistant Coach), J., Shalon Pillow (Assistant Coach), Storm Dickerson (Mgr.), Morgan Jett (Mgr.), Brice Littlepage (Mgr.), Tiffany Hayden (Academic Counselor), Justin Mathis (Mgr.), Courtney Jones (Senior Athletic Trainer), Beth Price (Staff Support Associate), Amy Tilley (Administrative Support Associate). Middle Row (L-R): Bob Dunn (Video Coordinator), Kyvin Goodin-Rogers, Jelléah Sidney, DeNesha Stallworth, Samantha Drake, Azia Bishop, Samarie Walker, Bernisha Pinkett, Ukari Figgs (Asst. AD/Women's Basketball), John Spurlock (Strength & Conditioning Coach), Crystal Riley (Staff Support Associate). Front Row (L-R): Linnae Harper, Bria Goss, Kastine Evans, Matthew Mitchell (Head Coach), Jennifer O'Neill, Janee Thompson, Makayla Epps.

2013-14Overall Record: 26-9

NCAA First & Second Rounds • Lexington, Ky. NCAA South Bend Regional

1st • #10/11 Kentucky 106, Wright State 60 2nd • #10/11 Kentucky 64, Syracuse 59 Sweet 16 • #5/6 Baylor 90, #10/11 Kentucky 72

- Matthew Mitchell led UK to its school-record fifth consecutive and 11th overall NCAA Tournament.
- The No. 3 seed was the second in school history for the Wildcats, the first since 1983.
- UK advanced to the Sweet 16 for the third consecutive season and fourth in the last five years.
- UK tied an NCAA record for rebounds in an NCAA Tournament game with 67 vs. Wright State. The Duke vs. Alabama game which went into four overtimes on March 18, 1995 also had 67 rebounds.
- The 67 rebounds were a school record for the Cats.
- Against Wright State, UK set program record for most points (106), rebounds (67), field goals made (44), blocks (12), largest margin of victory in an NCAA Tournament game.



Back Row (L-R): Morgan Jett (Mgr.), Amy Tilley (Staff Support Associate), Courtney Jones (Senior Athletic Trainer), Angela Schoenherr (Staff Support Associate), Tiffany Hayden (Academic Counselor), Brian Sensibaugh (Mgr.), Brice Littlepage (Mgr.), Justin McKinley (Mgr.), Storm Dickerson (Mgr.). Middle Row (L-R): 80b Dunn (Video Coordinator), Crystal Riley (Student Assistant), Shalon Pillow (Assistant Coach), Danielle Santos (Assistant Coach), Brittany Henderson, Jelleah Sidney, Denesha Stallworth, Samantha Drake, Azia Bishop, Samarie Walker, Maegan Conwright, Matt Insell (Assistant Coach), Ukari Figgs (Asst. AD/Women's Basketball), Stephanie Tracey-Simmons, Strength & Conditioning Coach. Front Row (L-R): Bernisha Pinkett, Jennifer O'Neill, Bria Goss, Matthew Mitchell (Head Coach), A'dia Mathies, Kastine Evans and Janee Thompson.

2012-13Overall Record: 30-6

NCAA First & Second Rounds • Queens, N.Y. NCAA Bridgeport (Conn.) Regional

1st • #7/7 Kentucky 61, Navy 41 2nd • #7/7 Kentucky 84, #18/15 Dayton 70 Sweet 16 • #7/7 UK 69, #15/16 Delaware 62 Elite Eight • #3/3 Connecticut 83, #7/7 UK 53

- Matthew Mitchell led UK to its school-record fourth consecutive and 10th overall NCAA Tournament.
- The Wildcats' No. 2 seed tied the highest ever in the NCAA Tournament. UK was also the No. 2 seed in 2012 and 1982.
- UK advanced to the Elite Eight for the second straight time and third in the last four years.

 Jennifer O'Neill was named to the Bridgeport All-Regional Tourna-
- ment Team.

 UK's 20-point win over Navy marked the largest margin of victory for
- UK's 20-point win over Navy marked the largest margin of victory for Kentucky in a NCAA Tournament game and Navy's 41 points were the fewest by a UK opponent in an NCAA Tournament game.



Back Row (L-R): Sarah Gerichs (Student Athletic Trainer), Amy Tilley (Staff Support Associate), Karen Hewitt (Video Coordinator), Angela Schoenherr (Staff Support Associate), Stephanie Tracey-Simmons (Strength & Conditioning Coach), Courtney Jones (Senior Athletic Trainer), Kalee Robertson (Mgr.), Bachel Smith (Mgr.), Storm Dickerson (Mgr.), Middle Row (L-R): Brian Sensibaugh (Mgr.), Kevin Stewart (Mgr.), Kastine Evans, Maegan Conwright, Brittany Henderson, DeNesha Stallworth, Samantha Drake, Azia Bishop, Samarie Walker, Bra'Shey Ali, Bria Goss, Donovan Rogers (Mgr.), David Stefanopoulos (Mgr.). Front Row (L-R): Ukari Figgs (Asst. AD/Women's Basketball), Kyra Elzy (Associate Head Coach), Bernisha Pinkett, Crystal Riley, Amber Smith, Matthew Mitchell (Head Coach), Keyla Snowden, Jennifer O'Neill, A'dia Mathies, Matt Insell (Assistant Coach), Shalon Pillow (Assistant Coach).



Back Row (L-R): Kyra Elzy (Associate Head Coach), Sarah Gerichs (Student Athletic Trainer), Karen Hewitt (Video Coordinator), Stephanie Campbell (Admin. Assistant), Nikki Stewart (Recruiting Assistant), Phillip Smith (Mgr.), David Stefanopoulos (Mgr.), Brian Sensibaugh (Mgr.), Donovan Rogers (Mgr.), Shalon Pillow (Assistant Coach). Middle Row (L-R): Assistant Coach Matt Insell, Stephanie Tracey-Simmons (Strength Coach), Amber Smith, Carly Morrow, Brittany Henderson, Samantha Drake, Sarah Beth Barnette, Victoria Dunlap, A'dia Mathies, Courtney Jones (Senior Athletic Trainer), Pam Stackhouse (Asst. AD/Women's Basketball). Front Row (L-R): Maegan Conwright, Jennifer O'Nelli, Crystal Riley, Matthew Mitchell (Head Coach), Keyla Snowden, Bernisha Pinkett, Kastine Evans.



Back Row (L-R): Stephanie Campbell (Admin. Assistant), Brian Sensibaugh (Mgr.), B.J. Hazelwood (Mgr.), Stephanie Tracey-Simmons (Strength Coach), Christian Stefanopoul los (Video Coordinator), Donovan Rogers (Mgr.), David Stefanopoulos (Mgr.), Amy Tilley (Recruiting Assistant). Middle Row (L-R): Assistant Coach Mart Insell, Assistant Coach Marin Franklin, Brittany Henderson, Anna Cole, Lydia Watkins, Victoria Dunlap, Assistant Coach Kyra Elzy, Pam Stackhouse (Asst. AD/Women's Basketball). Front Row (L-R): A'dia Wathies, Rebecca Gray, Crystal Riley, Matthew Mitchell (Head Coach), Amber Smith, Carly Morrow, Keyla Snowden.

2011-12Overall Record: 28-7

NCAA First & Second Rounds • Ames, Iowa NCAA Kingston (R.I.) Regional • Kingston, R.I.

1st • #12/11 Kentucky 68, McNeese State 62 2nd • #12/11 UK 65, #10/10 Green Bay 62 Sweet 16 • #12/11 UK 79, RV/#24 Gonzaga 62 Elite Eight • #3/3 Connecticut 80, #12/11 UK 65

- Matthew Mitchell led UK to its school-record third consecutive and ninth overall NCAA Tournament.
- The Wildcats' No. 2 seed tied the highest ever in the NCAA Tournament. UK was also the No. 2 seed in 1982.
- UK advanced to the Elite Eight for the second time in three years.
- UK hit 12 threes vs. Gonzaga, the most ever by the Cats in an NCAA Tournament game.
- UK grabbed a season-high 58 rebounds vs. McNeese State, the most for UK in the Big Dance at that time.
- Samarie Walker was named to the All-Regionial Tournament Team-

2010-11Overall Record: 25-9

NCAA First & Second Rounds • Albuquerque, N.M.

1st • #17/16 Kentucky 66, Hampton 62 (OT) 2nd • #14 North Carolina 86, #17/16 Kentucky

- Matthew Mitchell led the Wildcats to their eighth all-time appearance in the NCAA Tournament and back-to-back appearances in the "Big Dance" for the first time since the 1981-82 and 1982-83 seasons.
- UK received the No. 4 seed for the second straight season.
- UK played its first overtime game in the NCAA Tournament, defeating Hampton in the first round, 66-62. Victoria Dunlap notched her ninth and final double-double of her career with 13 points and 12 rehounds.

2009-10Overall Record: 28-8

NCAA First & Second Rounds • Louisville, Ky.
NCAA Kansas City Regional • Kansas City, Mo.

1st • #19/15 Kentucky 83, Liberty 77 2nd • #19/15 UK 70, #24/25 Michigan State Sweet 16 • #19/15 UK 76, #4/4 Nebraska 67 Elite Eight • #12/12 Oklahoma 88, #19/15 UK 68

- Matthew Mitchell led the Wildcats to their seventh all-time appearance in the NCAA Tournament and their first bid since 2006.
- UK's No. 4 seed was its highest seed since the 1983 season and its first No. 4 seed in NCAA Tournament history.
- UK's appearance in the Elite Eight was its first since the very first NCAA Tournament in 1982.
- Victoria Dunlap was named to Kansas City All-Region Team after averaging 21.0 points and 9.0 rebounds in four games. She became the first UK player to be named to a regional all-tournament team in school history.





Back Row (L-R): Matt Brigance (Mgr.), Aaron Webber (Mgr.), Freddie Perry (Mgr.), Justin Scott (Video Coordinator), Jason Nehring (Strength & Conditioning Coach), Trisha Matysak (Athletic Trainer), Emily Jones (Mgr.), Beth Davis (Head Mgr.). Second Row (L-R): LaQwesha "Moe" Gamble, Jenn'e Jackson, Jennifer "Lanky" Humphrey, Sarah Elliott, Eleia Roddy, Afton Perry, Stephanie Stumbo, Chante' Bowman. Front Row (L-R): Assistant Coach Vonn Read, Head Coach Mickie DeMoss, Carly Ormerod, Oreonna Taylor, Samantha Mahoney, Nastassia Aklius, Jenny Pfeiffer, Assistant Coach Niya Butts, Assistant Coach Pam Stackhouse.


2005-06Overall Record: 22-9

NCAA Bridgeport (Conn.) Regional • Rosemont, III.

1st • Kentucky 69, Chattanooga 59 2nd • Michigan State 67, Kentucky 63

- Mickie DeMoss led the Wildcats to their sixth all-time appearance in the NCAA Tournament and their first bid to the 'Big Dance" since 1999.
- UK's No. 5 seed was its highest seed since the 1983 season and its first No. 5 seed in NCAA Tournament history.
- first No. 5 seed in NCAA Tournament history.

 UK's 10-point win (69-59) over Chattanooga in the first round marked UK's largest margin of victory in an NCAA Tournament game.



Back Row (L-R): Strength Coach Chris Rounds, Manager LaTrice Hogan, Manager Trey Clark, Head Coach Bernadette Mattox, Assistant Coach Lesile Nichols, Katie Wieth, Shantia Owens, Laura Meadows, Tanesha Seaton, Stephanie Christman, Assistant Coach Meghan Burke, Assistant Coach Rick Griffith, Manager Wes Thompson, Manager Erica Lynch, Athletic Trainer Amy Plas. Seated (L-R): Natalie Martinez, Rae Keith, Carolyn Alexander, Tiffany Wait, Jaye Barnes, Kenya Young, Erica Jackson, LaTonya McDole.

1998-99 Overall Record: 21-11

NCAA West Regional • Los Angeles, Calif.

1st • Kentucky 98, Nebraska 92 2nd • UCLA 87, Kentucky 63

- For the first time in 17 years, the UK women's basketball team won a first round game in the NCAA Tournament, defeating Nebraska 98-92 in 1999.
- The Cats' 64 second-half points were the most scored by a team in a half in the history of the West Regional first or second round.
- Kentucky's 98 points vs. Nebraska in 1999 were the most by the Wildcats in a NCAA Tournament game in school history.



Back Row (L-R): Ilene Hauser, Grad. Asst.; Lisa Bressman, Grad Asst.; Jennifer Gray, Christe Jordan, Cathy Proctor, Tedra Eberhart, Coach Sharon Fanning, Jocelyn Mills, Rebekah Reasor, Tiundra Love, Pattresa Leonard, Karen Booker, Asst.; Jerny McLaughlin, Asst. Coach. Seated (L-R): Lucresia Hunter, Trainer; Diana Pardee, Manager; Mia Daniel, Statey Michtyre, Jamie Hobgood, Tracyc Davis, Kristi Cushenberry, Kayla Campbell, Karen Killen, Jennifer Johnson, Manager; Statey Buzzanca, Manager.

1990-91 Overall Record: 20-9

NCAA East Region • Harrisonburg, Va.

1st • James Madison 70, Kentucky 62

- Under the direction of head coach Sharon Fanning, the Wildcats made their first appearance in the NCAA Tournament since 1985-86.
- It marked Coach Fanning's first-ever trip to the Big Dance.
- UK narrowly fell to James Madison, a team that later went on to defeat

top-seeded Penn State in the second round.




Back Row (L-R): Terry Hall, Coach; Sue Stanley, Trainer; Laurie Hudgens, Shell Miller, Karen Mosley, Melanie Warren, Debbie Miller, Leslie Nichols, Cindy Noble, Asst. Coach; Donna Murphy, Asst. Coach. Seated (L-R): Michele Pennie, Monique Tarantini, Pam Shrum, Jodie Whitaker, Bebe Croley, Lynne Elbert, Sandy Harding.

1985-86 Overall Record: 18-11

NCAA Midwest Region • Des Moines, Iowa

1st • Drake 73, Kentucky 70

- The 1985-86 team, led by Coach Terry Hall, defeated four Top 20 teams en route to the NCAA Tournament.
- The Cats lost a three-point heartbreaker despite a career-high 24 points and 10 assists from junior Sandy Harding. Drake hit 9-of-16 free throws compared to UK's 0-of-1.



Back Row (L-R): Terri Naiser, Valerie Still, Jody Runge, Sally Loughton, Karen Mosley, Leslie Nichols, Lisa Collins. Seated (L-R): Diane Stephens, Donna Martin, Patty Jo Hedges, Lea Wise, Audre Andrew, Lynnette Lewis.

1982-83Overall Record: 23-5

NCAA Mideast Region • Lexington, Ky.

1st • Indiana 87, Kentucky 76

- The Wildcats were ranked as high as No. 4 nationally during the 1982-83 season but were upset by Indiana in the first round of the NCAA Tournament.
- All-American Valerie Still had 28 points and 13 rebounds but the Wildcats couldn't overcome the hot-shooting Hoosiers. IU shot 64.6 percent for the game, including 82.4 percent (14-of-17) in the second half. Three IU players scored over 20 points.



Back Row (L-R): Terry Hall, Coach; Lynn Norenberg, Grad. Asst.; Kathy Lokie, Valerie Still, Jody Runge, Grace Odrick, Terri Naiser, Tayna Fogle, Dottie Berry, Asst. Coach; Mimi Porter, Trainer. Seated (L-R): Michele Oberst, Manager; Lisa Collins, Donna Martin, Patty Jo Hedges, Lori Edgington, Lea Wise, Diane Stephens, Gary Loyd, Manager.

1981-82 Overall Record: 24-8

NCAA Midwest Regionals • Ruston, La.

1st • Kentucky 88, Illinois 80

2nd • Kentucky 73, South Carolina 69

3rd • Louisiana Tech 82, Kentucky 60

- Coach Terry Hall led the Lady Kats to their finest season ever, a 24-8 campaign that ended in the Midwest Regional championship, where UK fell to No. 1-ranked and eventual national champion Louisiana Tech on the Lady Techsters' home floor.
- By the end of the season, UK was playing so well that Hall proclaimed, "If we had been in any other region, we would have been in the Final Four."



CATS IN THE POSTSEASON WNIT



Back Row (L-R): Coach Debbie Yow, Maria Donhoff, Pam Browning, Laura Upton, Liz Lukschu, Jeannine Mjoseth, Janet Timperman, Assistant Coach Diane Beauchamp. Front Row (L-R): Manager Margaret LaFontaine, Debra Oden, Linda Edelman, Geri Grigsby, Debbie Mack, Terry Boyd, Mitzi Combs, Trainer Mimi Porter.

1977-78

Overall Record: 23-12

March 16, 1978

W, Kentucky 92, Kansas 87 (2OT)

Amarillo, Texas

March 17, 1978

L, Texas 75, Kentucky 60

Amarillo, Texas

March 18, 1978

W, Kentucky 79, Cal St. Long Beach 69

Amarillo, Texas

Vanessa Foster-Sutton scored in double-figures throughout the 1990 NWIT Tournament and was named to the All-Tournament team along with teammate Kristi Cushenberry.



Front Row (L-R): Kris Miller, Stacy McIntyre, Tracye Davis, Kristi Cushenberry, Tammy Dowdell, Jennifer Johnson, Malinka Salhi. Back Row (L-R): Assistant Coach Karen Booker, Graduate Asst. Lisa Bressman, Graduate Asst. Jane Dalton, Asst. Coach Jerry McLaughlin, Mia Daniel, Vanessa Foster-Sutton, Cathy Proctor, Lisa Ellis, Pattresa Leonard, Josh Mills, Associate Trainer Sue Stanley, Head Manager Susan Crabtree, Manager Tracy Livingston, Head Coach Sharon Fanning

1989-90 **NWIT Champions**

Overall Record: 23-12

March 22, 1990

W, Kentucky 76, Maine 66

Amarillo, Texas (n/a)

March 23, 1990

W, Kentucky 80, Miami (FL) 68

Amarillo, Texas (400)

March 24, 1990

W, Kentucky 85, Toledo 76

Sara Potts was named to the 2005 WNIT All-Tournament team after averaging 27.8 points per game during the four-game postseason run. Potts tallied two 30-plus point games vs. UTC and Xavier.



Back Row (L-R): Chante' Bowman, Keiko Tate, Eleia Roddy, Jennifer Humphrey, Sarah Elliott, Afton Perry, Stephanie Stumbo, Sade Buley. Front Row (L-R): Assistant Coach Matthew Mitchell, Coach Mickie DeMoss, Angela Phillips, Nastassia Alcius, Danyelle Payne, Sara Potts, Samantha Mahoney, Assistant Coach Pam Stackhouse, Assistant Coach Niva Butts

2004-05 **WNIT Final Four** Overall Record: 23-12

March 18, 2005

W, Kentucky 79, Eastern Michigan 68 Lexington, Ky. (2,125)

March 20, 2005

W, Kentucky 91, Chattanooga 54

Lexington, Ky. (2,035) March 24, 2005

W, Kentucky 67, Xavier 62

Lexington, Ky. (3,531)

March 28, 2005

L, West Virginia 80, Kentucky 75 (2OT) Lexington, Ky. (3,452)

Sara Potts was named to the WNIT All-Tournament team after averaging 27.8 points during the four-game postseason run. Potts tallied two 30-plus point games vs. UTC and Xavier in the tournament.

CATS IN THE POSTSEASON WNIT

2006-07

Overall Record: 20-14

March 15, 2007

W, Kentucky 65, Oakland 56 Rochester, Mich. (1,030)


March 19, 2007

W, Kentucky 85, Ball State 82 Muncie, Ind. (3,581)

March 22, 2007

L, Wisconsin 67, Kentucky 61 Madison, Wisc. (2,420)

Jenny Pfeiffer nailed five 3-pointers against Oakland in the first round of the 2007 WNIT. She finished with a game-high 21 points. Jennifer Humphrey also pulled down a game-high 10 boards.



Back Row (L-R): Brittany Edelen, Jenn'e Jackson, Jennifer Humphrey, Sarah Elliott, Eleia Roddy, Lydia Watkins, Amani Franklin. Front Row (L-R): Assistant Coach Vonn Read, Head Coach Mickie DeMoss, Carly Ormerod, Chante' Bowman, Nastassia Alcius, Samantha Mahoney, Jenny Pfeiffer, Moe Gamble, Assistant Coach Pam Stackhouse, Assistant Coach Niya Butts.

2007-08Overall Record: 17-16

March 21, 2008

W, Kentucky 68, Middle Tennessee 66 (OT) Lexington, Ky. (1,608)

March 26, 2008

W, Kentucky 84, James Madison 76 Lexington, Ky. (1,703)

March 30, 2008

L, Marquette 69, Kentucky 64 Lexington, Ky. (2,102)

Lydia Watkins came off the bench to score 16 points and grab a game-high 16 rebounds in the 68-66 overtime win over Middle Tennessee. UK advanced all the way to the quarterfinals of the 2008 WNIT before falling to eventual champion Marquette, 69-64.



Back Row (L-R): Christian Stefanopoulos (Video Coordinator), Leslie Lusk (Student Trainer), Melinda Redinger (Mgr.), Stephanie Tracey-Simmons (Strength Coach), Tricia Matysak (Head Trainer), Katie Kaiser (Mgr.), Beth Davis (Administrative Assistant). Middle Row (L-R): Assistant Coach Wendy Palmer, Assista

2008-09Overall Record: 16-16

March 19, 2009

W, Kentucky 81, Chattanooga 76 (OT) Lexington, Ky. (1,037)

March 22, 2009

L, Wisconsin 49, Kentucky 45 Madison, Wis. (1,169)

Amber Smith – who tied a career high with 17 points – sank eight free throws in the overtime period and Victoria Dunlap scored a career-high 24 points to lead UK to an 81-76 overtime victory over Chattanooga in the first round of the 2009 WNIT.



Back Row (L-R): Lindsay Halligan (Mgr.), Dr. Robert Hosey (Team Doctor), Dean DiMarco (Mgr.), Melinda Redinger (Mgr.), Stephanie Tracey-Simmons (Strength Coach) Tricia Matysak (Head Trainer), David Stefanopoulos (Mgr.), Donovan Rogers (Mgr.), Angelique Moss (Student Trainer). Middle Row (L-R): Pam Stackhouse (Asst. AD/Women's Basketball), Sarah Rowe, Amani Franklin, Jenn'e Jackson, Jackie Sanders, Catina Bett, Eleia Roddy, Lydia Watkins, Victoria Dunlap, Rebecca Gray, Keyla Snowden, Christian Stefanopoulos (Video Coordinator). Front Row (L-R): Assistant Coach Kyra Elzy, Matthew Mitchell (Head Coach), Brittany Edelen, Carly Ormerod, Amber Smith, Carly Morrow, Assistant Coach Matt Insell, Assistant Coach Wendy Palmer.



MEMORIAL COLISEUM RECORDS

YEAR-BY-YEAR IN MEMORIAL (SINCE 1975-76)

1975-76	6-4	1996-97	4-6
1976-77	8-3	1997-98	7-5
1977-78	13-2	1998-99	7-3
1978-79	5-7	1999-2000	7-5
1979-80	12-1	2000-01	5-7
1980-81	15-0	2001-02	3-8
1981-82	16-2	2002-03	7-5
1982-83	15-2	2003-04	6-6
1983-84	11-6	2004-05	12-4
1984-85	10-5	2005-06	9-2
1985-86	13-2	2006-07	8-3
1986-87	8-5	2007-08	9-4
1987-88	12-4	2008-09	11-6
1988-89	9-4	2009-10	17-0
1989-90	11-3	2010-11	13-2
1990-91	10-3	2011-12	17-0
1991-92	9-4	2012-13	15-1
1992-93	10-3	2013-14	14-3
1993-94	9-4	2014-15	13-3
1994-95	7-5	Total: 399-14	7 (.730)
1995-96	6-5		

TOP 20 SINGLE-GAME ATTENDANCE RECORDS

1. 10,622	Old Dominion	2/05/83
2. 8,429	Tennessee	1/29/04
3. 8,223	Auburn	2/18/83
4. 8,200	Tennessee	2/09/83
5. 8,130	Tennessee	1/23/00
6. 7,965	Tennessee	3/3/13
7. 7,963	Louisville	12/11/13
8. 7,961	Tennessee	1/12/12
9. 7,951	Louisville	12/4/11
10. 7,888	Florida	1/22/12
11. 7,871	Alabama	1/29/12
12. 7,742	South Carolina	2/2/10
13. 7,646	LSU	2/13/11
14. 7,643	Mississippi State	2/20/05
15. 7,565	Ole Miss	1/14/07
16. 7,560	South Carolina	3/1/2015
17. 7,429	Ole Miss	2/2/12
18. 7,407	Tennessee	1/29/2015
19. 7,278	Tennessee	1/17/08
20. 7,126	Tennessee	2/7/11
! - SEC Tourn	nament Championship	

HOME COURT WINNING STREAKS

	Games	Began	Ended
1.	34	Feb. 13, 2011	Feb. 3, 2013
2.	30	Feb. 12, 1980	Jan. 31, 1982
3.	25	March 19, 2009	Jan. 9, 2010
4.	19	Feb. 23, 1982	Feb. 9, 1983
5.	14	Feb. 27, 2014	Jan. 29, 2015
	14	Jan. 31, 1990	Jan. 27, 1991
7.	13	Jan. 30, 1984	Jan. 13, 1985
8.	11	Feb. 7, 1987	Jan. 7, 1988
	11	Feb. 10, 1979	Feb. 2, 1980
10.	10	Nov. 19, 2004	Jan. 27, 2005

TEAM

Kentucky	Opponent	
Points in a game	121 vs. Kentucky State - 11/24/89	102, Miami (OH) - 12/21/02
Points in a half	64 (2nd) vs. Miami - 2/8/86	64 (2nd), Tennessee - 2/18/88
Margin of victory	77 vs. Kentucky State - 11/24/89	72, Tennessee - 1/21/01
Field goals	53 vs. Kentucky State - 11/24/89	42, Tennessee - 1/21/01
Field goals att.	92 vs. Kentucky State - 11/24/89	90, Memphis State, 1/31/82
Field goal pct.	71.4 vs. Alabama - 2/7/87	70.2, Vanderbilt - 1/11/01
3-PT goals	14 vs. Mississippi State - 1/8/12	11, 2X, last Dayton - 3/22/15
3-PT goals att.	32 vs. Southern Miss - 11/19/11	30, Mississippi State - 2/17/96; MVSU - 12/19/06
3-PT goal pct.	85.7 vs. Florida - 2/11/89	75.0 (3-of-4), Mississippi State - 1/17/13
Free throws	36 vs. Louisville - 12/20/09	31, Austin Peay - 11/15/98
Free throws att.	52 vs. Louisville - 12/20/09	49, Austin Peay - 11/15/98
Free throw pct.	100.0 (11-11) vs. Furman - 12/6/08	100.0, Louisville - 2/22/00
Rebounds	67 vs. Wright State - 3/22/14	63, Tennessee - 1/21/01
Assists	33 vs. Michigan - 1/23/82	29, Louisville - 2/23/82; Tennessee - 2/28/82
Turnovers	35 vs. Tennessee - 1/14/96	49, Arkansas-Pine Bluff - 12/11/11
Blocked shots	19 vs. North Carolina A&T - 12/6/05	11, IUPUI - 12/30/08; UTC - 11/30/81; Dayton - 2/24/87
Steals	25 vs. Jacksonville St 11/15/11, Arkansas P	rine-Bluff - 12/21/10 20, Memphis State - 12/4/93
Personal fouls	33 vs. Indiana - 12/7/93	36, Marquette - 12/2/89

INDIVIDUAL

Kentucky	Opponent							
Points in a game	42, Valerie Still vs. Charleston - 12/19/82	39, Cornelia Gayden, LSU - 2/26/94						
	42, Makayla Epps vs. Mississippi State - 2/12/15	39, Victoria Vivians, Mississippi State - 2/12/15						
FG	18, Makayla Epps vs. Mississippi State - 2/12/15	16, Tanya Haave, Tennessee - 2/9/83						
FGA	30, Makayla Epps vs. Mississippi State - 2/12/15	29, Daphne Smith, Detroit - 2/26/86						
	29, Victoria Vivians, Mississippi State - 2/12/15							
3-PT goals	7, Sara Potts vs. High Point -1/06/04	6, Sandy Brown, Tennessee - 2/25/88,						
	7, Sara Potts vs. Chattanooga - 3/20/05	6, Jean-Marie Lesko, Marist 11/26/93						
3-PT goals att.	17, Shandra Roberts vs. USC - 1/24/96	17, Sandy Brown, Tennessee- 2/25/88						
3-PT goals pct.	100.0, Kristi Cushenberry (5-of-5) vs. Alabama - 2/17,	/89 100.0, Kristi Green (3-of-3), IU- 12/15/96						
(min. 3 made)	100.0, Carly Ormerod (4-of-4) vs. LSU - 12/18/05 100.0, Courtney Boylan, Michigan (4-of4) - 11/15/0							
	100.0 Keyla Snowden (5-of-5) vs. Florida - 2/18/10							
	100.00 Rebecca Gray (3-of-3) vs. Florida A&M - 12/13/09, Miami (Ohio) - 12/1/09							
	100.00 Keyla Snowden (4-of-4) vs. Mississippi Valley	State - 11/27/11						
	100.00 Bria Goss (3-of-3) vs. Alcorn State - 12-28-12							
	100.00 Jennifer O'Niell (3-of-3) vs. Tennessee State -	3/20/15						
	100.00 Makayla Epps (3-of-3) vs. Tennessee - 1/29/1	5						
FT	15, Bernisha Pinkett (15-of-18) vs. Vanderbilt	15, Druecilla Conners, Morehead St 12/20						
		1/23/11						
FT att.	18, Bernisha Pinkett (15-of-18) vs. Vanderbilt	19, Druecilla Conners, Morehead St 12/20/87						
		1/23/11						
Rebounds	27, Valerie Still vs. National College - 2/9/82	25, Anne Donovan, ODU - 2/5/83						
Assists	16, P.J. Hedges vs. Cincinnati - 1/15/82	12, Lea Henry, Tennessee - 2/28/82						
Blocked shots	6, Jody Runge vs. Memphis State - 1/31/82	6, several times, last -						
	6, Azia Bishop vs. Tenn. St - 12/28/14	Jodie Cornelie, Dayton - 3/21/15						

MISCELLANEOUS

Steals

MISCELLANEOUS		
Most Home Wins In Season		:
18 - 2011-12 (17-0 Memorial and 1-0 Rupp Arena)		
Largest Attendance in Memorial:	10,622 vs. Old Dominion, 2/5/83	3

Note: Memorial Coliseum Records (since 1980-81); UK holds a 23-13 record in Rupp Arena

11, Leslie Nichols vs. U of L - 2/14/86

11, M. Marciniak, Tennessee - 1/14/96

RUPP ARENA RECORDS

Team

Points in a Game Points in a Half Margin of Victory Field Goals

Field Goal Attempts

Field Goal Percentage 3-Point Field Goals

3-Point Field Goal Attempts3-Point Field Goal Percentage

Free Throws

Free Throw Attempts Free Throw Percentage

Rebounds Turnovers Blocked Shots Steals

Personal Fouls

Assists

Individual

Points Field Goals

Field Goal Attempts

3-Point Field Goals3-Point Field Goal Attempts

Free Throws

Free Throw Attempts

Rebounds Assists Blocked Shots Steals Kentucky

106 vs. Nicholls State - 12/21/04 60 (1st) vs. Nicholls State - 12/21/04 55 vs. Nicholls State - 12/21/04 43 vs. Carson-Newman - 12/13/80

79 twice, vs. DePaul - 12/7/12 and Carson-Newman - 12/13/80

60.9 vs. Nicholls State - 12/21/04

9, twice, vs. DePaul - 12/7/12 and Marshall - 1/2/03

22, twice, vs. DePaul - 12/7/12 and vs. Florida - 1/4/95

69.2 vs. Marshall - 1/2/03 31 vs. Rutgers - 1/12/80 47 vs. Rutgers - 1/12/80

95.8 vs. Wake Forest - 12/30/04

65 vs. Rutgers - 1/12/80

22, twice, last vs. Dayton - 12/15/90 9 vs. Nicholls State - 12/21/04 21 vs. Carson-Newman - 12/13/80

27 (twice) vs. Dayton - 12/15/90, Rutgers - 1/12/80

20 vs. Ohio State - 11/27/84

Kentucky

32, Valerie Still vs. Rutgers - 1/12/80 13, Valerie Still vs. Rutgers - 1/12/80 27, Valerie Still vs. Rutgers - 1/12/80

6, Jenny Pfeiffer vs. Alabama - 2/26/06 12, Jenny Pfeiffer vs. Alabama - 2/26/06 10, Patty Jo Hedges vs. Rutgers - 1/12/80

11, Vanessa Foster-Sutton vs. Ole Miss - 1/27/90

11, Jennifer O'Neill, vs. Baylor - 11/17/14 25, Valerie Still vs. Rutgers - 1/12/80

11, Sandy Harding vs. Ohio State - 11/27/84 5, Sarah Elliott vs. Louisville – 12/20/07

8, Malinka Salhi vs. Indiana - 12/4/89

Jan. 25

Opponent

89, Northern Kentucky - 2/14/77 47, Louisville (1st) – 12/20/07

, Louisville (1st) – 12/20/0

26, LSU - 1/27/08

32, North Carolina - 11/25/03

79, Rutgers - 1/12/80 51.9, Auburn - 1/19/06

11, Wake Forest - 12/30/04

32, Louisville - 12/3/03

47.4, Alabama - 2/26/06 24 (twice) Rutgers - 1/12/80, Georgia - 2/15/07

35, Dayton - 12/15/90

94.7, Georgia - 1/13/05

52, Dayton - 12/15/90 39, Carson-Newman - 12/8/79

13, Auburn - 1/19/06

13, Carson-Newman - 12/8/79

13, Indiana - 12/4/89 34, Rutgers - 1/12/80

21, Ole Miss - 1/27/90

11, 0.0 1, 2, 7, 50

Opponent

32, Jennifer Gillom, Ole Miss - 1/8/86

13, Jennifer Gillom, Ole Miss - 1/8/86

22 (twice) Jennifer Gillom, Ole Miss - 1/8/86

Tasha Humphrey, Georgia - 2/15/07

6, Cotella Bond-Young, Wake Forest - 12/30/04

15, Sara Nord, Louisville - 12/3/03

10, Shawn Goff, Ole Miss - 2/7/08

15, Shawn Goff, Ole Miss - 2/7/08

15, Vikki Craig, Ole Miss - 1/8/86

10, Jackie Martin, Ole Miss - 1/27/90

7, Marita Payne, Auburn - 1/19/06

6, Holly Warlick, Tennessee - 1/28/78

RUPP ARENA ALL-TIME RESULTS - 23-13 (.638)

1977 (0-1)			
Feb. 14	Northern	83-89	Lost
1979 (1-0	١		
	•		
Feb. 10	Detroit-Mercy	80-61	Won
1979-80 (3-0)		
Dec. 8	Carson-Newman	96-58	Won
Dec. 15	Indiana	102-52	Won
Jan. 12	Rutgers	97-78	Won
1980 (1-0)		
	Carson-Newman	93-54	Won
200. 20	Carson reminar	33 3 .	
1981 (1-0)		
Dec. 8	Indiana	83-68	Won
1984 (1-0)			
	Ohio State	74-61	Won
<u>1986 (0-1</u>)		
Jan. 8	Ole Miss	69-72	Lost
1989-90 (1-1)			
Dec. 4		76-48	Won
Jan. 27	Ole Miss	64-71	Lost

Dec. 15 Dayton 95-68 Won 1995 (1-0) Jan. 4 Florida 63-55 Won 2002-03 (1-0) Jan. 2 Marshall 75-42 Won 2003-04 (1-1) Nov. 25 North Carolina 59-75 Lost Dec. 3 Louisville 84-80 (OT) Won 2004-05 (3-0) Dec. 21 Nicholls State 106-51 Won Dec. 30 Wake Forest 66-61 Won Jan. 13 Georgia 71-63 Won 2005-06 (2-2) Dec. 28 Louisville 55-64 Lost Jan. 19 Auburn 57-71 Lost Jan. 26 Tennessee 66-63 Won Feb. 26 Alabama 80-60 Won	1990 (1-0)				
Jan. 4 Florida 63-55 Won 2002-03 (1-0) Jan. 2 Marshall 75-42 Won 2003-04 (1-1) Nov. 25 North Carolina 59-75 Lost Dec. 3 Louisville 84-80 (OT) Won 2004-05 (3-0) Dec. 21 Nicholls State 106-51 Won Dec. 30 Wake Forest 66-61 Won Jan. 13 Georgia 71-63 Won 2005-06 (2-2) Dec. 28 Louisville 55-64 Lost Jan. 19 Auburn 57-71 Lost Jan. 26 Tennessee 66-63 Won Feb. 26 Alabama 80-60 Won	Dec. 15	Dayton	95-68	Won	
Jan. 4 Florida 63-55 Won 2002-03 (1-0) Jan. 2 Marshall 75-42 Won 2003-04 (1-1) Nov. 25 North Carolina 59-75 Lost Dec. 3 Louisville 84-80 (OT) Won 2004-05 (3-0) Dec. 21 Nicholls State 106-51 Won Dec. 30 Wake Forest 66-61 Won Jan. 13 Georgia 71-63 Won 2005-06 (2-2) Dec. 28 Louisville 55-64 Lost Jan. 19 Auburn 57-71 Lost Jan. 26 Tennessee 66-63 Won Feb. 26 Alabama 80-60 Won					
2002-03 (1-0) Jan. 2 Marshall 75-42 Won 2003-04 (1-1) Nov. 25 North Carolina 59-75 Lost Dec. 3 Louisville 84-80 (OT) Won 2004-05 (3-0) Dec. 21 Nicholls State 106-51 Won Dec. 30 Wake Forest 66-61 Won Jan. 13 Georgia 71-63 Won 2005-06 (2-2) Dec. 28 Louisville 55-64 Lost Jan. 19 Auburn 57-71 Lost Jan. 26 Tennessee 66-63 Won Feb. 26 Alabama 80-60 Won	<u>1995 (1-0</u>)			
Jan. 2 Marshall 75-42 Won 2003-04 (1-1) Nov. 25 North Carolina S9-75 Lost B4-80 (OT) Won 2004-05 (3-0) Von Von Dec. 21 Nicholls State Dec. 30 Wake Forest G6-61 Won Mon Jan. 13 Georgia 71-63 Won 2005-06 (2-2) Dec. 28 Louisville 55-64 Lost Jan. 19 Jan. 19 Auburn 57-71 Lost Jan. 26 Tennessee 66-63 Won Feb. 26 Alabama 80-60 Won 2006-07 (2-2)	Jan. 4	Florida	63-55	Won	
2003-04 (1-1) Nov. 25 North Carolina 59-75 Lost Dec. 3 Louisville 84-80 (OT) Won 2004-05 (3-0) Dec. 21 Nicholls State 106-51 Won Dec. 30 Wake Forest 66-61 Won Jan. 13 Georgia 71-63 Won 2005-06 (2-2) Dec. 28 Louisville 55-64 Lost Jan. 19 Auburn 57-71 Lost Jan. 26 Tennessee 66-63 Won Feb. 26 Alabama 80-60 Won	2002-03 ((1-0)			
Nov. 25 North Carolina 59-75 Lost Dec. 3 Louisville 84-80 (OT) Won 2004-05 (3-0) Dec. 21 Nicholls State 106-51 Won Dec. 30 Wake Forest 66-61 Won Jan. 13 Georgia 71-63 Won 2005-06 (2-2) Dec. 28 Louisville 55-64 Lost Jan. 19 Auburn 57-71 Lost Jan. 26 Tennessee 66-63 Won Feb. 26 Alabama 80-60 Won	Jan. 2	Marshall	75-42	Won	
Nov. 25 North Carolina 59-75 Lost Dec. 3 Louisville 84-80 (OT) Won 2004-05 (3-0) Dec. 21 Nicholls State 106-51 Won Dec. 30 Wake Forest 66-61 Won Jan. 13 Georgia 71-63 Won 2005-06 (2-2) Dec. 28 Louisville 55-64 Lost Jan. 19 Auburn 57-71 Lost Jan. 26 Tennessee 66-63 Won Feb. 26 Alabama 80-60 Won	2002 04 /	(1.1)			
Dec. 3 Louisville 84-80 (OT) Won 2004-05 (3-0) Von Dec. 21 Nicholls State 106-51 Won Dec. 30 Wake Forest 66-61 Won Jan. 13 Georgia 71-63 Won 2005-06 (2-2) Dec. 28 Louisville 55-64 Lost Jan. 19 Auburn 57-71 Lost Jan. 26 Tennessee 66-63 Won Feb. 26 Alabama 80-60 Won 2006-07 (2-2)					
2004-05 (3-0) Dec. 21 Nicholls State 106-51 Won Dec. 30 Wake Forest 66-61 Won Jan. 13 Georgia 71-63 Won 2005-06 (2-2) Dec. 28 Louisville 55-64 Lost Jan. 19 Auburn 57-71 Lost Jan. 26 Tennessee 66-63 Won Feb. 26 Alabama 80-60 Won					
Dec. 21 Nicholls State 106-51 Won Dec. 30 Wake Forest 66-61 Won Jan. 13 Georgia 71-63 Won 2005-06 (2-2) Dec. 28 Louisville 55-64 Lost Jan. 19 Auburn 57-71 Lost Jan. 26 Tennessee 66-63 Won Feb. 26 Alabama 80-60 Won	Dec. 3	Louisville	84-80 (OT) Won		
Dec. 21 Nicholls State 106-51 Won Dec. 30 Wake Forest 66-61 Won Jan. 13 Georgia 71-63 Won 2005-06 (2-2) Dec. 28 Louisville 55-64 Lost Jan. 19 Auburn 57-71 Lost Jan. 26 Tennessee 66-63 Won Feb. 26 Alabama 80-60 Won	2004 05 /	(2.0)			
Dec. 30 Wake Forest 66-61 Won Jan. 13 Georgia 71-63 Won 2005-06 (2-2) Dec. 28 Louisville 55-64 Lost Jan. 19 Auburn 57-71 Lost Jan. 26 Tennessee 66-63 Won Feb. 26 Alabama 80-60 Won 2006-07 (2-2)					
Jan. 13 Georgia 71-63 Won 2005-06 (2-2) Dec. 28 Louisville 55-64 Lost Jan. 19 Auburn 57-71 Lost Jan. 26 Tennessee 66-63 Won Feb. 26 Alabama 80-60 Won 2006-07 (2-2)	Dec. 21	Nicholls State	106-51	Won	
2005-06 (2-2) Dec. 28 Louisville 55-64 Lost Jan. 19 Auburn 57-71 Lost Jan. 26 Tennessee 66-63 Won Feb. 26 Alabama 80-60 Won 2006-07 (2-2)	Dec. 30	Wake Forest	66-61	Won	
Dec. 28 Louisville 55-64 Lost Jan. 19 Auburn 57-71 Lost Jan. 26 Tennessee 66-63 Won Feb. 26 Alabama 80-60 Won 2006-07 (2-2)	Jan. 13	Georgia	71-63	Won	
Dec. 28 Louisville 55-64 Lost Jan. 19 Auburn 57-71 Lost Jan. 26 Tennessee 66-63 Won Feb. 26 Alabama 80-60 Won 2006-07 (2-2)	2005 06 (2.2)				
Jan. 19 Auburn 57-71 Lost Jan. 26 Tennessee 66-63 Won Feb. 26 Alabama 80-60 Won 2006-07 (2-2)			55.64	Loct	
Jan. 26 Tennessee 66-63 Won Feb. 26 Alabama 80-60 Won 2006-07 (2-2)					
Feb. 26 Alabama 80-60 Won 2006-07 (2-2)					
2006-07 (2-2)	Jan. 26	Tennessee	66-63	Won	
	Feb. 26	Alabama	80-60	Won	
	2006-07 (2-2)				
Dec. 17 Ark-Pine Bluff 83-46 Won	Dec. 17	Ark-Pine Bluff	83-46	Won	

Mississippi State 75-83 (2OT)Lost

Feb. 15	Georgia	72-82 (C	T) Lost	
Feb. 18	Arkansas	87-60	Won	
2007-08	(1-4)			
Nov. 30	WKU	74-78 (C	T) Lost	
Dec. 20	Louisville	65-80	Lost	
Jan. 27	LSU	46-72	Lost	
Feb. 7	Ole Miss	69-54	Won	
March 2	South Carolina	57-65	Lost	
2011-12	(1-0)			
Dec. 8	Duke	72-65	Won	
2012-13	(1-0)			
Dec. 7	DePaul	96-64	Won	
2013-14	(0-1)			
Dec. 22	Duke	61-69	Lost	
2014-15	(1-0)			
Nov. 17	Baylor	74-64	Won	



INDIVIDUAL HONORS



All-American Pam Browning



All-American Kristi Cushenberry



All-American Maria Donhoff



All-American Valerie Still



All-American Vanessa Foster-Sutton



All-American Victoria Dunlap

KENTUCKY ALL-AMERICANS

KENTOCKTA	LL-AIVIERICANS
	Pam Browning (First team, Street & Smith's)
1978	Maria Donhoff (NWIT)
1980	Valerie Still (HM, Street & Smith's)
1981	Valerie Still (Third team, Kodak)
1981	
1982	
1982	Valerie Still (First team, Kodak)
1982	. Valerie Still (First team, American Women's Sports Federation)
1982	Valerie Still (First team, Street & Smith's)
1982	Valerie Still (Basketball Weekly)
1983	
	Valerie Still (First team, Kodak)
1983	Valerie Still (Basketball Weekly)
1990	Vanessa Foster-Sutton (NWIT)
1990	Kristi Cushenberry (NWIT)
2010	Victoria Dunlap (First team, WBCA)
2010	Victoria Dunlap (USBWA)
	Victoria Dunlap (Third team, AP)
	Victoria Dunlap (Second team, Full Court Press)
2010	Victoria Dunlap (Second team, NetScouts Basketball)
2012A'c	Victoria Dunlap (Third team, AP) dia Mathies (Fourth team, College Sports Madness All-American)
2012	A'dia Mathies (Third team, AP)
2012	A'dia Mathies (Second team, Full Court)
2012	A'dia Mathies (USBWA)
	A'dia Mathies (Second team, Sporting News)
2013	A'dia Mathies (Second team, AP)
2013	A'dia Mathies (Second team, Full Court)
2013	A'dia Mathies (Honorable Mention, WBCA)

WBCA ALL-REGION 3 TEAM

2010	Victoria Dunlap
2011	
2012	A'dia Mathies
2013	A'dia Mathies
2014	DeNesha Stallworth

FRESHMAN ALL-AMERICANS

1980	Valerie Still
2010	A'dia Mathies (Second team, Full Court Press)
2010	A'dia Mathies (Gballmag.com)
2012	Bria Goss (First team, Full Court)



Two-time AP SEC Player of the Year, Victoria Dunlap (2010 and 2011)

Over the last six years, UK has had a league-high 27 SEC award winners.



On, on, U of K we are right for the **fight** today

INDIVIDUAL HONORS



ACADEMIC IIO	11010
1999	.Tiffany Wait (Second team, GTE CoSIDA)
2000	.Tiffany Wait (Second team, GTE CoSIDA)
2008	Chelsea Chowning (District 4 Third team,
	ESPN The Magazine)
2011 Carly M	orrow (District 4 Third team, Capital One)
2014	Kastine Evans (District 2, CoSIDA)

SEC ACADEMIC HONOR ROLL

2015 A-i- Di-k
2015
2015 Makayla Epps
2015 Bira Goss
2015Linnae Harper
2015 Jelleah Sidney
2015Janee Thompson
2014 Azia Bishop
2014 Samantha Drake
2014 Kastine Evans
2014 Jelléah Sidney
2014 DeNesha Stallworth
2014Janee Thompson
2013 Kastine Evans
2013 Brittany Henderson
2013 DeNesha Stallworth
2012 Kastine Evans
2012Amber Smith
2012 Keyla Snowden
2011 Carly Morrow
2011 Keyla Snowden
2010 Carly Morrow
2010 Keyla Snowden
2010 Anna Cole
2009 Carly Morrow
2009 Carly Ormerod
2009 Eleia Roddy
2008Chanté Bowman
2008 Chelsea Chowning
2008Sarah Elliott
2008 Carly Morrow
2008 Carly Ormerod
2008 Eleia Roddy
2008 Amber Smith
2007Chanté Bowman
2007Jennifer Humphrey
2007Samantha Mahoney
2007 Carly Ormerod
2007 Jenny Pfeiffer
2006Jennifer Humphrey
2006Samantha Mahoney
2006
2006

2006Oreonna Taylor
2005 Sara Potts
2005Jennifer Humphrey
2004Jenerrie Everette
2004Jennifer Goin
2004 Kristen Grassi
2004 Sara Potts
2003Kristin Connolly
2003Jennifer Schultz
2003 Jenny Pfeiffer
2001 Stephanie Christman
2001Tiffany Wait
2001Katie Vieth
2001Natalie Martinez
2001 Laura Meadows
2000 Carolyn Alexander
2000Natalie Martinez
2000 Laura Meadows
2000Katie Vieth
2000Tiffany Wait
1999 Laura Meadows
1999Katie Vieth
1999Tiffany Wait
1998Tiffany Wait
1997Tiffany Wait
1996 Julie Swarens- Beickman
1995 Karri Koach
1995Julie Swarens-Beickman
1994Jennifer Gray
1994 Karri Koach
1994Julie Swarens
1994Stacey Reed
1993Jennifer Gray
1993 Karri Koach
1993 Cathy Proctor
1992 Kristi Cushenberry
1992Jennifer Gray
1992Stacy McIntyre
1992 Rebekah Reasor
1991 Mia Daniel
1991
1990Vanessa Foster-Sutton
1986Laurie Hudgens
1986Michelle Miller
1985Michelle Miller
1985
1984
1984Jody Runge
130 Jody Range

BOYD MCWHORTER SCHOLAR-ATHLETE OF THE

YEAR	
2000	. Tiffany Wait (Finalist)

Tiffon, Moit

SEC COMMUNITY SERVICE TEAM

1999 Ππany Wait
2000 Laura Meadows
2001 LaTonya McDole
2002 SeSe Helm
2003 SeSe Helm
2004 Shambrica Jones
2005 Afton Perry
2006 Stephanie Stumbo
2007 Eleia Roddy
2008 Samantha Mahoney
2009 Carly Ormerod
2010 Carly Morrow
2011 Victoria Dunlap
2012 Keyla Snowden
2013 Kastine Evans
2014 Kastine Evans
2015 Bria Goss

2015	Bria Goss
SEC PLAYERS OF THE WEEK	
. 27 4007	6 1 11 1

Feb. 13, 1989 Jodie Whitaker March 1, 1993 Jocelyn Mills
Jan. 24, 1994Stacey Reed
Dec. 15, 1998 Jaye Barnes
Feb. 8, 1999 Tiffany Wait
Jan. 3, 2000 LaTonya McDole
Nov. 24, 2003 SeSe Helm
Jan. 17, 2005
Jan. 5, 2009 Victoria Dunlap
Dec. 14, 2009 Victoria Dunlap
Jan. 25, 2010 Victoria Dunlap
Feb. 1, 2010 Victoria Dunlap
Feb. 15, 2010
Nov. 22, 2010 Victoria Dunlap
Dec. 13, 2010
Dec. 27, 2010 Keyla Snowden
Nov. 28, 2011 A'dia Mathies
Dec. 6, 2011 A'dia Mathies
Jan. 9, 2011 A'dia Mathies
Dec. 10, 2012 DeNesha Stallworth
Jan. 21, 2013 A'dia Mathies
Feb. 11, 2013 A'dia Mathies
Dec. 2, 2013 DeNesha Stallworth
Dec. 9, 2013 Jennifer O'Neill
Feb. 17, 2014 Jennifer O'Neill
Dec. 8, 2014Janee Thompson
Jan. 5, 2015
Feb. 16, 2015 Makayla Epps

SEC FRESHMAN OF THE WEEK

Dec. 12, 2005 Carly Ormero	od
Feb. 13, 2006 Carly Ormero	od
Nov. 25, 2007 Victoria Dunla	ар
Dec. 30, 2007	th
Jan. 13, 2008Victoria Dunla	ар
Feb. 10, 2008 Victoria Dunla	ар
Nov. 30, 2009	es
Jan. 25, 2010 A'dia Mathi	es
Feb. 15, 2010 A'dia Mathi	es
Jan. 17, 2011 Bernisha Pinke	ŧtt
Jan. 24, 2011Jennifer O'Ne	ill
Nov. 14, 2011	SS
Dec. 6, 2011	SS
Jan. 16, 2012	SS
Feb. 20, 2012 Bria Go	SS
Dec. 16, 2013 Linnae Harpe	
Dec. 29, 2014 Alexis Jenning	gs
The SEC began a Freshman of the Week in 2005-06	

SEC 1ST YEAR ACADEMIC HONOR ROLL

2005 Carly Ormerod
2005Oreonna Taylor
2008Amber Smith
2008 Carly Morrow
2011 Katine Evans
2011Jennifer O'Neill
2013Janee Thompson
2014 Makayla Epps
2014Linnae Harper
2015Jaycee Coe
2015Ivana Jakubcova
2015 Alexis Jennings
2015 Alvssa Rice

FRANK HAM SOCIETY OF CHARACTER

1999Tiffany Wai
2000 Katie Vieth
2006 Stephanie Stumbo
2008Chanté Bowmar
2008 Carly Ormerod
2010 Carly Morrow
2013 Kastine Evans
2015 Rria Gos

SEC COACH OF THE YEAR

2006	Mickie DeMoss (AP and Coaches)
2010	Matthew Mitchell (AP and Coaches)



INDIVIDUAL HONORS

2012	Matthew Mitchell (AP)
SEC PLAYER OF TH	E YEAR
2010	Victoria Dunlap (AP and Coaches)
2011	Victoria Dunlap (AP)
2012	A'dia Mathies (AP and Coaches)
2013	A'dia Mathies (AP and Co-Coaches)

|--|

2010	A'dia Mathies (Coaches)
2012	Bria Goss (AP and Coaches)

SEC 6TH WOMAN PLAYER OF THE YEAR

2012 Keyla Snowden*	
2014Jennifer O'Neill*	
2015 Jennifer O'Neill	

^{*} Co-Player of the Year

SEC DEFENSIVE PLAYER OF THE YEAR

2011	Victoria Dunlap
------	-----------------


2010Victoria Dunla	ар
2011Victoria Dunla	ар
2011 A'dia Mathi	es
2012 A'dia Mathi	es
2013Samarie Walk	er


SEC SCHOLAR-ATHLETE OF THE YEAR

2008..... Chelsea Chowning

ALL-SEC (COACHES)

ALL-SEC (COACHES)	
1982	
1982	Lea Wise (First team)
	Valerie Still (First team)
1983	Patty Jo Hedges (First team)
1984	Leslie Nichols (First team)
1985	Leslie Nichols (First team)
1986	Leslie Nichols (First team)
1987	Sandy Harding (First team)
1988	Belitta Croley (First team)
1988	Jodie Whitaker (Second team)
1989	Jodie Whitaker (Second team)
1990	Vanessa Foster-Sutton (First team)
1990	Tracye Davis (Second team)
1991	Stacy McIntyre (HM)
1992	Stacy McIntyre (HM)
1993	Jocelyn Mills (First team)
1993	Stacey Reed (Second team)
	Stacey Reed (First team)
1994	Tedra Eberhart (Second team)
1995	Stacey Reed (Second team)
1996	Kim Denkins (Second team)
1998	Jaye Barnes (Second team)
1999	Laura Meadows (Second team)
1999	Tiffany Wait (Second team)
2002	SeSe Helm (Second team)
2004	
	. Samantha Mahoney (Second team)
2007	. Samantha Mahoney (Second team)
	Sarah Elliott (Second team)
	. Samantha Mahoney (Second team)
2008	Sarah Elliott (Second team)
	Victoria Dunlap (Second team)
	Eleia Roddy (Second team)
	Victoria Dunlap (First team)
	A'dia Mathies (Second team)
	Victoria Dunlap (First team)
	A'dia Mathies (Second team)
	A'dia Mathies (First team)
	A'dia Mathies (First team)
	DeNesha Stallworth (First team)
2013	Samarie Walker (Second team)
	Jennifer O'Neill (Second team)
	. DeNesha Stallworth (Second team)
	Makayla Epps (First team)
2015	Jennifer O'Neill (Second team)







HONORABLE MENTION (COACHES)

1991	 Stacy McIntyre
1992	 Stacy McIntyre

ALL-SEC (AP)	
1982	Valerie Still (First team)
1983	Valerie Still (First team)
1983	Patty Jo Hedges (First team)
1984	Leslie Nichols (First team)
1985	Leslie Nichols (First team)
1986	Leslie Nichols (First team)
1987	Sandy Harding (First team)
1988	Belitta Croley (First team)
1990	Vanessa Foster-Sutton (First team)
1993	Jocelyn Mills (First team)
1994	Stacey Reed (First team)
2001	LaTonya McDole (HM)
2003	Rita Adams (Third team)
2004	
2005	

2006Sarah Elliott (HM)
2006Jennifer Humphrey (HM)
2006 Samantha Mahoney (HM)
2007Sarah Elliot (Second team)
2007Jennifer Humphrey (HM)
2007 Samantha Mahoney (HM)
2008 Samantha Mahoney (HM)
2009 Victoria Dunlap (Second team)
2009 Eleia Roddy (HM)
2010 Victoria Dunlap (First team)
2011 Victoria Dunlap (First team)
2011 A'dia Mathies (HM)
2012A'dia Mathies (First team)
2012 Bria Goss (HM)
2013A'dia Mathies (First team)
2013 DeNesha Stallworth (Second team)
2014 Jennifer O'Neill (HM)
2014 DeNesha Stallworth (HM)
2015 Makayla Epps (First team)
2015 Jennifer O'Neill (HM)

Note: From 1989 to 1997 the Coaches All-SEC team was sponsored by The Tennessean. The Associated Press started their own All-SEC

SEC ALL-FRESHMAN TEAM

SEC MEETINESTIMANTIC	7-11-1
1989	Kristi Cushenberry (First Team)
1990	Jocelyn Mills (HM)
1998	Laura Meadows
2001	Selia "SeSe" Helm
2005	Sarah Elliott
2005	Samantha Mahoney
2006	Carly Ormerod
2008	Victoria Dunlap *
2008	Amber Smith *
2010	A'dia Mathies *
2011	Bernisha Pinkett
2012	Bria Goss
2014	Linnae Harper
2015	Alexis Jennings
* Unanimous selection	

Note: The Tennessean sponsored the All-Freshman team from 1987 to 1997. The SEC did not honor a freshman team in 1999.

SEC ALL-TOURNAMENT TEAM

1980 Valerie Stil
1981 Valerie Stil
1982Valerie Still (MVP)
1982Patty Jo Hedges
1988 Jodie Whitakei
1992 Stacy McIntyre
2010Victoria Dunlar
2010 A'dia Mathies
2011Victoria Dunlar
2012 A'dia Mathies
2012 Keyla Snowder
2013 A'dia Mathies
2014Linnae Harpei
2014 DeNesha Stallworth
2015 Makayla Epps

NCAA TOURNAMENT REGIONAL TEAMS

2010	. Victoria Dunlap (Kansas City)
2012	Samarie Walker (Kingston)
2013	Jennifer O'Neill (Bridgeport)

In 2010, UK swept the SEC awards by the league coaches as Matthew Mitchell was named SEC Coach of the Year, Victoria Dunlap was SEC Player of the Year and A'dia Mathies was SEC Freshman of the Year. It marked just the second time in SEC history that one team won all three of the top honors. Tennessee's Pat Summitt, Chamique Holdsclaw and Tamika Catchings also accomplished the feat in 1998 en route to its sixth NCAA Championship title.





1,000 POINT CLUB



1. VALERIE STILL (6-1, CENTER, 1980-83) - 2,763												
Year	GP/GS	FG-FGA	PCT	FT-FTA	PCT	REB-AVG	PTS-AVG	Blocks	Steals	Assists		
1979-80	29-29	256-463	55.3	129-183	70.0	403-13.9	641-22.1	46	43	32		
1980-81	30-30	260-447	58.1	108-154	70.1	329-10.9	628-20.9	53	64	37		
1981-82	32-32	329-565	58.2	136-199	68.3	457-14.3	794-24.8	39	56	46		
1982-83	28-28	273-456	59.9	154-212	72.6	336-12.0	700-25.0	18	38	24		
Career	119-119	1118-1931	57.8	527-748	70.0	1525-12.8	2763-23.2	156	201	139		



2. A'DIA MATHIES (5-9, GUARD, 2010-2013) - 2,014												
Year	GP/GS	FG-FGA	PCT	3P-3PA	PCT	FT-FTA	PCT	REB-AVG	PTS-AVG	Blocks	Steals	Assists
2009-10	36/36	178-439	.405	31-107	.290	104-149	.698	174-4.8	491-13.6	22	93	87
2010-11	34-33	146-337	.433	22-66	.333	121-178	.680	159-4.7	435-12.8	12	71	89
2011-12	34-34	181-424	.427	51-135	.378	96-141	.681	175-5.1	509-15.0	21	87	93
2012-13	36-36	207-487	.425	73-173	.422	92-122	.754	162-4.5	579-16.1	15	69	80
Career	140-139	712-1687	.422	177-481	.368	413-590	.700	670-4.8	2014-14.4	70	320	349



3. VICTORIA DUNLAP (6-1, FORWARD, 2008-2011) - 1,846												
Year	GP/GS	FG-FGA	PCT	3P-3PA	PCT	FT-FTA	PCT	REB-AVG	PTS-AVG	Blocks	Steals	Assists
07-08	33-33	100-228	.439	0-7	.000	40-101	.396	228-6.9	240-7.3	25	43	26
08-09	32-32	162-336	.482	2-8	.250	85-153	.556	290-9.1	411-12.8	38	57	32
09-10	35-35	228-459	.497	2-7	.286	175-254	.689	293-8.4	633-18.1	66	107	48
10-11	33-33	206-450	.458	5-12	.417	145-206	.704	288-8.7	562-17.0	49	100	49
Career	133-133	696-1473	.473	9-34	.265	445-714	.623	1099-8.3	1846-13.9	178	307	155



4. LESLIE NICHOLS (6-0, FORWARD, 1983-86) - 1,797											
Year	GP/GS	FG-FGA	PCT	FT-FTA	PCT	REB-AVG	PTS-AVG	Blocks	Steals	Assists	
1982-83	28-28	130-247	52.6	58-88	67.0	197-7.0	318-11.3	38	36	59	
1983-84	27-25	208-379	54.9	80-97	82.5	218-8.0	496-18.4	11	64	80	
1984-85	27-26	211-423	49.9	75-96	78.1	247-9.1	497-18.4	23	74	68	
1985-86	29-29	208-399	52.1	70-87	80.4	215-7.4	486-16.7	30	104	116	
Career	111-108	757-1448	52.3	283-368	76.9	877-7.9	1797-18.2	102	278	323	



5. SAMANTHA MAHONEY (5-10, GUARD, 2005-2008) - 1,601													
Year	GP/GS	FG-FGA	PCT	3P-3PA	PCT	FT-FTA	PCT	REB-AVG	PTS-AVG	Blocks	Steals	Assists	
2004-05	34-27	127-296	.429	17-38	.447	91-145	.628	109-3.2	362-10.6	17	30	67	
2005-06	31-27	134-346	.387	25-97	.258	77-103	.748	81-2.6	370-11.9	11	38	75	
2006-07	34-34	148-388	.381	31-107	.290	94-136	.691	121-3.6	421-12.4	23	40	86	
2007-08	33-33	151-406	.372	40-113	.354	106-161	.658	100-3.0	448-13.6	6	32	74	
Career	132-121	560-1436	.390	113-355	.318	368-545	.675	411-3.1	1601/12.1	57	140	302	



6. PAM	6. PAM BROWNING (6-0, CENTER, 1975-78) - 1,598													
Year	GP/GS	FG-FGA	PCT	FT-FTA	PCT	REB-AVG	PTS-AVG	Steals	Assists					
1974-75	26	Stats Not Available					297-11.4							
1975-76	20	Stats Not Available					268-13.4							
1976-77	26	_	_	196-263	74.5	13.5	663-25.5	_	_					
1977-78	35-31	127-293	43.3	112-160	70.0	229-7.4	366-11.8	_	52					
Career	107						1598-14.9							



7. SAR	7. SARA POTTS (6-0, GUARD, 2002-05) - 1,563														
Year	GP/GS	FG-FGA	PCT	3P-3PA	PCT	FT-FTA	PCT	REB-AVG	PTS-AVG	Blocks	Steals	Assists			
2001-02	28-15	82-221	.371	50-147	.340	24-33	.727	63-2.3	238-8.5	3	22	39			
2002-03	27-27	118-293	.403	74-163	.454	16-27	.593	104-3.9	326-12.1	6	33	46			
2003-04	28-28	166-429	.387	66-186	.355	71-91	.780	183-6.5	469-16.8	2	38	51			
2004-05	34-34	186-446	.417	81-223	.363	77-89	.865	179-5.3	530-15.6	6	40	40			
Career	117-104	552-1389	.397	271-719	.377	188-240	.783	529-4.5	1563-13.4	17	133	176			

We'll fight, fight, fight for the **blue and white**







8. SARA	8. SARAH ELLIOTT (6-6, CENTER, 2005-2008) - 1,502														
Year	GP/GS	FG-FGA	PCT	3P-3PA	PCT	FT-FTA	PCT	REB-AVG	PTS-AVG	Blocks	Steals	Assists			
2004-05	34-11	149-267	.558	0-0	.000	56-83	.675	185-5.4	354-10.4	49	11	13			
2005-06	31-26	149-273	.546	0-1	.000	49-73	.671	183-5.9	347-11.2	40	13	34			
2006-07	34-33	208-372	.559	0-0	.000	44-69	.638	237-7.0	460-13.5	50	10	26			
2007-08	33-29	151-309	.489	0-0	.000	39-52	.750	195-5.9	341/10.3	56	16	29			
Career	132-99	657-1221	.538	0-1	.000	88-277	.679	800-6.1	1502/11.4	195	50	102			



9. ELIS	9. ELISABETH LUKSCHU (6-4, CENTER, 1978-81) - 1,488													
Year	GP/GS	FG-FGA	PCT	FT-FTA	PCT	REB-AVG	PTS-AVG	Blocks	Steals	Assists				
1977-78	35-23	100-182	55.0	42-70	58.6	142-6.2	242-10.5	-	_	3				
1978-79	27-23	156-275	56.7	88-122	72.1	192-7.1	400-14.8	22	34	35				
1979-80	29-29	169-274	61.7	104-147	71.0	201-6.9	442-15.2	13	23	24				
1980-81	28-26	161-268	60.0	82-121	67.7	187-6.6	404-14.7	20	20	20				
Career	119-101	586-999	58.7	316-460	68.7	722-6.0	1488-12.5	-	-	82				



10. SELIA "SESE" HELM (6-4, CENTER, 2001-2004) - 1,487													
Year	GP/GS	FG-FGA	PCT	3P-3PA	РСТ	FT-FTA	PCT	REB-AVG	PTS-AVG	Blocks	Steals	Assists	
2000-01	24-21	115-246	.467	2-7	.286	62-72	.861	112-4.7	294-12.3	5	14	7	
2001-02	29-29	198-388	.510	4-11	.364	92-115	.800	194-6.7	492-17.0	9	24	17	
2002-03	27-26	122-251	.486	7-18	.389	58-79	.734	176-6.5	309-11.4	12	16	27	
2003-04	28-27	155-310	.500	3-15	.200	79-103	.767	190-6.8	392-14.0	21	11	18	
Career	108-103	590-1195	.494	16-51	.314	291-369	.789	672/6.2	1487-13.8	37	75	9	



11. STA	11. STACEY REED (5-7, GUARD, 1992-95) - 1,482													
Year	GP/GS	FG-FGA	PCT	3P-3PA	PCT	FT-FTA	PCT	REB-AVG	PTS-AVG	Steals	Assists			
1991-92	30-26	88-266	33.1	30-114	26.3	62-83	74.7	88-2.9	268-8.9	69	90			
1992-93	28-28	104-264	39.4	65-168	38.7	45-56	80.4	112-4.0	318-11.4	68	101			
1993-94	28-28	171-411	41.6	44-135	32.6	123-162	75.9	191-6.8	509-18.2	97	138			
1994-95	28-28	149-377	39.5	37-131	28.2	52-69	75.4	190-6.8	387-13.8	75	113			
Career	114-110	512-1318	38.0	176-548	32.0	282-370	76.0	581-5.1	1482-13.0	309	442			



12. JEN	12. JENNIFER O'NEILL (5-6, GUARD, 2010-15) - 1,449														
Year	GP/GS	FG-FGA	PCT	3P-3PA	PCT	FT-FTA	PCT	REB-AVG	PTS-AVG	Blocks	Steals	Assists			
2010-11	30-3	49-146	.336	21-58	.362	34-46	.739	39-1.3	153-5.1	1	14	26			
2012-13	35-32	132-335	.394	67-188	.356	50-70	.714	82-2.3	381-10.9	2	47	99			
2013-14	35-3	138-358	.385	55-151	.364	110-157	.701	84-2.4	441-12.6	2	35	99			
2014-15	33-20	153-416	.368	54-167	.323	114-158	.722	113-3.4	474-14.4	7	46	68			
TOTAL	133-58	472-1255	.376	197-564	.349	308-431	.715	318-2.4	1449-10.9	12	142	292			



13. TIFF	13. TIFFANY WAIT (5-11, GUARD/FORWARD, 1996-2000) - 1,445												
Year	GP/GS	FG-FGA	PCT	3P-3PA	PCT	FT-FTA	PCT	REB-AVG	PTS-AVG	Steals	Assists		
1995-96	6-2	19-38	50.0	8-22	36.4	24-32	75.0	10-1.7	70-11.7	8	10		
1996-97	27-26	118-271	43.5	16-41	39.0	82-110	75.5	107-4.0	335-12.4	42	103		
1997-98	28-28	105-259	40.5	16-51	31.4	98-119	82.4	81-2.9	324-11.6	48	75		
1998-99	32-32	135-338	39.9	46-110	41.8	121-149	81.2	103-3.2	437-13.7	33	93		
1999-2000	29-29	90-236	38.1	29-95	30.5	70-90	77.8	72-2.5	279-9.6	44	58		
Career	122-117	467-1142	41.0	115-319	36.1	396-500	79.2	383-3.1	1445-11.8	175	339		



14. JODIE WHITAKER (5-7, GUARD, 1986-89) - 1,433												
Year	GP/GS	FG-FGA	PCT	3P-3PA	PCT	FT-FTA	PCT	REB-AVG	PTS-AVG	Steals	Assists	
1985-86	26-20	123-234	52.6	_	-	33-39	84.6	56-2.1	279-10.7	40	119	
1986-87	28-28	152-330	46.1	_	-	36-43	83.7	103-3.7	340-12.1	41	90	
1987-88	29-29	164-419	39.1	48-126	38.1	80-92	87.0	133-4.6	456-15.7	44	177	
1988-89	28-23	132-334	39.5	32-91	35.2	62-85	72.9	107-3.8	358-128	33	78	
Career	111-100	571-1317	43.0	80-217	36.8	211-259	81.0	399-3.6	1433-12.9	158	464	



15. KRISTI CUSHENBERRY (5-9, GUARD/FORWARD, 1989-92) - 1,358													
Year	GP/GS	FG-FGA	PCT	3P-3PA	PCT	FT-FTA	PCT	REB-AVG	PTS-AVG	Steals	Assists		
1988-89	28-26	129-268	48.1	18-35	51.4	85-100	85.0	109-3.9	361-12.9	2	52		
1989-90	31-23	134-290	46.2	22-51	43.1	66-91	72.5	81-2.6	356-11.5	25	49		
1990-91	29-29	108-258	41.9	36-99	36.4	67-86	77.9	88-3.0	319-11.0	31	63		
1991-92	30-29	94-234	40.2	34-92	37.0	100-130	76.9	90-3.0	322-10.7	37	62		
Career	118-107	465-1050	44.0	110-277	39.7	318-407	78.0	368-3.11	1358-11.5	95	226		





16. BELITTA CROLEY (5-10, FORWARD, 1985-88) - 1,339													
Year	GP/GS	FG-FGA	PCT	3P-3PA	PCT	FT-FTA	PCT	REB-AVG	PTS-AVG	Blocks	Steals	Assists	
1984-85	16-3	44-103	42.7	-	-	26-32	81.2	65-4.1	114-7.1	3	21	14	
1985-86	27-22	150-314	47.8	-	-	28-51	54.9	146-5.4	328-12.1	10	45	57	
1986-87	28-28	209-409	51.1	-	-	77-98	78.6	198-7.1	495-17.7	16	73	56	
1987-88	23-20	166-322	51.6	1-1	100.0	69-87	79.3	190-8.3	402-17.5	16	43	73	
Career	94-73	569-1148	49.0	1-1	100.0	200-268	74.0	599-6.4	1339-14.2	45	182	200	



17. BRIA GOSS (5-10, GUARD, 2011-15) - 1,318												
Year	GP/GS	FG-FGA	PCT	3P-3PA	PCT	FT-FTA	PCT	REB-AVG	PTS-AVG	Blocks	Steals	Assists
2011-12	35-35	126-339	.372	34-103	.330	98-134	.731	141-4.0	384-11.0	2	50	52
2012-13	36-22	102-265	.385	28-100	.280	86-102	.843	105-2.9	318-8.8	4	57	44
2013-14	35-34	99-250	.396	32-90	.356	127-141	.901	143-4.1	357-10.2	10	39	46
2014-15	28-28	77-192	.401	18-73	.247	87-109	.798	111-4.0	259-9.3	8	40	34
Career	134-119	404-1046	.386	112-366	.306	398-486	.819	500-3.7	1318-9.8	24	186	176



18. STA	18. STACY MCINTYRE (5-8, FORWARD, 1989-92) - 1,215											
Year	GP/GS	FG-FGA	PCT	3P-3PA	PCT	FT-FTA	PCT	REB-AVG	PTS-AVG	Steals	Assists	
1988-89	26-2	22-61	36.1	-	-	18-36	50.0	93-3.6	62-2.4	15	19	
1989-90	31-24	88-230	38.3	2-13	15.4	58-90	64.4	147-4.7	236-7.6	44	71	
1990-91	29-29	155-350	44.3	28-101	27.7	96-130	73.8	149-5.1	434-15.0	68	72	
1991-92	30-30	162-337	48.1	35-99	35.4	124-160	77.5	148-4.9	483-16.1	62	49	
Career	116-85	427-978	43.0	65-213	30.5	296-416	71.0	537-4.6	1215-10.5	189	211	



19. MARIA DONHOFF (5-11, GUARD, 1978-81) - 1,187												
Year	GP/GS	FG-FGA	PCT	FT-FTA	PCT	REB-AVG	PTS-AVG	Blocks	Steals	Assists		
1977-78	33-35	165-370	45.0	83-131	63.4	199-6.0	413-12.5	-	-	35		
1978-79	29-13	115-267	43.1	72-105	68.6	174-6.0	302-10.4	9	27	38		
1979-80	29-29	86-205	42.0	52-71	73.2	152-5.2	224-7.7	7	28	42		
1980-81	30-30	103-224	45.9	42-70	60.0	167-5.5	248-8.2	3	27	82		
Career	121-107	469-1066	44.0	249-377	66.0	692-5.7	1187-9.8	-	-	197		



20. LATONYA MCDOLE (6-1, FORWARD, 1999-2002) - 1,180											
Year	GP/GS	FG-FGA	PCT	3P-3PA	PCT	FT-FTA	PCT	REB-AVG	PTS-AVG	Steals	Assists
1998-99	32-17	99-219	.452	5-21	.238	62-99	.626	175-5.5	265-8.3	40	44
1999-2000	29-29	127-292	.435	0-2	.000	81-129	.628	175-6.0	335-11.6	57	45
2000-01	27-25	140-292	.479	2-7	.286	63-116	.543	345/12.8	193-7.1	77	55
2001-02	29-29	104-235	.443	1-7	.143	26-62	.419	168-5.8	235-8.1	69	57
Career	117-100	470-1038	.453	8-37	.216	232-406	.571	711-6.1	1180-10.1	243	201



21. LEA WISE (5-7, GUARD, 1980-83) - 1,179										
Year	GP/GS	FG-FGA	PCT	FT-FTA	PCT	REB-AVG	PTS-AVG	Blocks	Steals	Assists
1979-80	29-29	101-232	43.5	36-52	69.2	65-2.2	238-8.2	2	32	101
1980-81	31-29	96-224	42.8	39-51	76.4	63-2.0	231-7.4	5	47	104
1981-82	32-30	162-333	48.6	46-63	73.0	79-2.5	370-11.6	6	43	134
1982-83	28-28	139-295	47.1	62-77	80.5	66-2.3	340-12.1	3	36	125
Career	120-116	498-1084	45.0	183-243	75.3	273-2.3	1179-9.8	16	158	464



22. PATTY JO HEDGES (5-7, GUARD, 1980-83) - 1,176											
GP/GS	FG-FGA	PCT	FT-FTA	PCT	REB-AVG	PTS-AVG	Blocks	Steals	Assists		
29-19	88-212	41.5	40-53	75.5	63-2.2	216-7.4	16	60	141		
31-31	107-259	41.3	69-94	73.4	111-3.5	283-9.1	10	78	181		
32-31	122-322	37.8	80-116	68.9	134-4.2	324-10.1	8	61	209		
28-28	141-296	47.6	71-102	69.6	133-4.7	353-12.6	10	73	200 731		
	GP/GS 29-19 31-31 32-31 28-28	GP/GS FG-FGA 29-19 88-212 31-31 107-259 32-31 122-322 28-28 141-296	GP/GS FG-FGA PCT 29-19 88-212 41.5 31-31 107-259 41.3 32-31 122-322 37.8 28-28 141-296 47.6	GP/GS FG-FGA PCT FT-FTA 29-19 88-212 41.5 40-53 31-31 107-259 41.3 69-94 32-31 122-322 37.8 80-116 28-28 141-296 47.6 71-102	GP/GS FG-FGA PCT FT-FTA PCT 29-19 88-212 41.5 40-53 75.5 31-31 107-259 41.3 69-94 73.4 32-31 122-322 37.8 80-116 68.9 28-28 141-296 47.6 71-102 69.6	GP/GS FG-FGA PCT FT-FTA PCT REB-AVG 29-19 88-212 41.5 40-53 75.5 63-2.2 31-31 107-259 41.3 69-94 73.4 111-3.5 32-31 122-322 37.8 80-116 68.9 134-4.2	GP/GS FG-FGA PCT FT-FTA PCT REB-AVG PTS-AVG 29-19 88-212 41.5 40-53 75.5 63-2.2 216-7.4 31-31 107-259 41.3 69-94 73.4 111-3.5 283-9.1 32-31 122-322 37.8 80-116 68.9 134-4.2 324-10.1 28-28 141-296 47.6 71-102 69.6 133-4.7 353-12.6	GP/GS FG-FGA PCT FT-FTA PCT REB-AVG PTS-AVG Blocks 29-19 88-212 41.5 40-53 75.5 63-2.2 216-7.4 16 31-31 107-259 41.3 69-94 73.4 111-3.5 283-9.1 10 32-31 122-322 37.8 80-116 68.9 134-4.2 324-10.1 8 28-28 141-296 47.6 71-102 69.6 133-4.7 353-12.6 10	GP/GS FG-FGA PCT FT-FTA PCT REB-AVG PTS-AVG Blocks Steals 29-19 88-212 41.5 40-53 75.5 63-2.2 216-7.4 16 60 31-31 107-259 41.3 69-94 73.4 111-3.5 283-9.1 10 78 32-31 122-322 37.8 80-116 68.9 134-4.2 324-10.1 8 61 28-28 141-296 47.6 71-102 69.6 133-4.7 353-12.6 10 73		



23. JOC	23. JOCELYN MILLS (6-0, CENTER, 1990-93) - 1,170											
Year	GP/GS	FG-FGA	PCT	3P-3PA	PCT	FT-FTA	PCT	REB-AVG	PTS-AVG	Steals	Assists	
1989-90	28-7	92-181	50.8	-	-	56-78	71.8	132-4.7	240-8.6	24	16	
1990-91	28-28	136-279	48.7	-	-	85-135	63.0	250-8.9	360-12.9	54	31	
1991-92	19-4	47-115	40.9	-	-	44-65	67.7	111-5.8	138-7.3	16	15	
1992-93	28-28	174-344	50.6	2-9	22.2	82-124	66.1	210-7.5	432-15.4	41	30	
Career	103-67	449-919	48.0	2-9	22.2	267-402	66.0	703-6.8	1170-11.4	135	92	

And we'll kick, pass and run, 'til the battle is won







24. KAF	REN MOS	LEY (6-3,	FORV	VARD/CE	NTER, 1	1983-86) - 1	,135			
Year	GP/GS	FG-FGA	PCT	FT-FTA	PCT	REB-AVG	PTS-AVG	Blocks	Steals	Assists
1982-83	28-0	44-82	53.6	33-51	65.0	94-3.3	121-4.3	2	12	6
1983-84	28-15	148-286	51.7	58-71	81.7	186-6.6	354-12.6	11	23	30
1984-85	26-26	142-293	48.4	53-77	68.8	179-6.9	337-12.9	18	29	21
1985-86	27-23	136-248	54.8	51-73	69.9	174-6.4	323-12.0	16	28	31
Career	109-64	470-909	51.0	195-272	71.0	633-5.8	1135-10.4	47	92	88



25. JAN	ET TIMPE	RMAN (5-10, 0	GUARD/	ORWARD	, 1976-79	9) - 1,080			
Year	GP/GS	FG-FGA	PCT	FT-FTA	PCT	REB-AVG	PTS-AVG	Steals	Assists
1975-76		Stats Not Available							
1976-77	_	_	_	_	_	9.5	12.6	_	_
1977-78	35-35	135-344	39.2	23-35	69.0	152-4.3	293.8.4	_	60
1978-79	29-27	112-284	39.4	31-40	77.5	136-4.7	255-8.8	52	52
Career: Com	nlata career stat	ts not available							



26. TED	RA EBER	HART (5	-11, Gl	JARD/F	ORWA	RD, 1991	-94) -	1,071				
Year	GP/GS	FG-FGA	PCT	3P-3PA	PCT	FT-FTA	PCT	REB-AVG	PTS-AVG	Blocks	Steals	Assists
1990-91	29-0	55-131	42.0	_	-	19-24	79.2	73-2.5	130-4.5	7	23	16
1991-92	29-1	77-173	44.5	_	-	38-51	74.5	84-2.9	211-7.3	4	38	15
1992-93	27-26	103-262	39.3	_	-	51-84	60.7	150-5.6	270-10.0	7	57	44
1993-94	28-28	168-367	45.8	38-101	37.6	86-113	76.1	180-6.4	460-16.4	11	70	64
Career	113-55	458-933	49.0	38-101	37.6	194-272	71.0	487-4.3	1071-9.5	29	188	139



27. KIN	I DENKIN	IS (6-3, C	ENTER	, 1995-98	3) - 1,05	7				
Year	GP/GS	FG-FGA	РСТ	FT-FTA	PCT	REB-AVG	PTS-AVG	Blocks	Steals	Assists
1994-95	27-9	56-131	42.7	35-48	72.9	142-5.3	147-5.4	16	25	17
1995-96	27-27	159-310	51.3	99-138	71.7	242-9.0	417-15.4	15	30	23
1996-97	25-21	88-199	44.2	71-94	75.5	193-7.7	247-9.9	13	25	31
1997-98	28-20	91-173	52.6	64-88	72.7	185-6.6	246-8.8	22	28	24
Career	107-77	394-813	48.0	269-368	73.0	762-7.1	1057-9.9	66	108	95



28. DEE	BIE MILI	LER (6-1,	GUAR	D, 1984-8	37) - 1,0	31				
Year	GP/GS	FG-FGA	PCT	FT-FTA	PCT	REB-AVG	PTS-AVG	Blocks	Steals	Assists
1983-84	24-0	24-46	52.1	21-25	84.0	74-3.0	69-2.9	2	9	11
1984-85	28-27	73-149	49.0	53-66	80.3	151-5.4	199-7.1	22	30	29
1985-86	29-23	138-229	60.3	84-108	77.8	168-5.8	360-12.4	20	36	16
1986-87	28-28	161-275	58.5	81-101	80.2	223-8.0	403-14.4	22	37	27
Career	109-78	396-699	56.0	239-300	79.0	616-5.7	1031-8.5	66	112	83



29. LAURA MEADOWS (6-3, FORWARD/GUARD, 1998-2000) - 1,024												
Year	GP/GS	FG-FGA	PCT	3P-3PA	PCT	FT-FTA	PCT	REB-AVG	PTS-AVG	Blocks	Steals	Assists
1997-98	28-27	114-329	.347	43-129	.333	39-54	.722	162-5.8	310-11.1	35	47	93
1998-99	32-32	147-339	.434	31-94	.330	67-97	.691	195-6.1	392-12.3	33	42	93
1999-2000	29-21	140-271	.517	3-15	.200	39-68	.574	188-6.5	322-11.1	27	39	62
Career	89-80	401-939	.427	77-238	.324	145-219	.662	545-6.1	1024-11.5	95	128	248



30. SANDY HARDING (5-10, GUARD, 1984-87) - 1,023									
Year	GP/GS	FG-FGA	PCT	FT-FTA	PCT	REB-AVG	PTS-AVG	Steals	Assists
1983-84	28-27	76-158	48.1	27-38	71.0	71-2.5	179-6.4	55	168
1984-85	27-25	84-181	46.4	60-74	81.1	58-2.1	228-8.4	52	170
1985-86	28-25	114-229	49.8	37-45	82.2	63-2.2	265-9.5	53	183
1986-87	28-28	151-287	52.6	49-67	73.1	99-3.5	351-12.5	64	185
Career	111-105	425-855	49.0	173-224	77.0	291-2.6	1023-9.2	224	70





KENTUCKY WOMEN'S BASKETBALL TIMELINE

Kentucky women's basketball has been recognized as having a spirited and winning tradition. It was in the early 1900s that women began playing the new game on "Miss Nettie's Lawn" in Lexington ... and so the tradition continues.

 ¬ 1902 — The very first University of Kentucky basketball team

 was organized. Women's basketball begins on the UK campus
 with its first game on Feb. 21, 1903.

1904 — C.P. St. John coached the 1904 team, leading it to a 2-0 record with victories vs. Georgetown (14-10) and Jessamine Female Institute (28-1).





1906 — The 1906 UK women's basketball team, then known as Kentucky State College. The team, coached by Thomson Bryant, played only one game vs. Georgetown and fell, 15-14.

P 1924 — The 1924 team, coached by Bart Peak, swept
 its 10-game schedule and claimed not only the
 championship of Kentucky, but the championship of
 the South.

1974 — After a 50-year absence,

at the turn of the 70s, women's

teams at UK once again began

playing intercollegiate games.





1903 — The 1903 UK women's basketball team was coached by Jane Todd Watson, finishing 1-0 by defeating KU (now Transylvania), 16-10.

1924 — The University Senate passed a bill to abolish women's basketball in part because according to state politicians basketball had proven to be a strenuous sport for boys and therefore was too strenuous for girls.

1974 — Sue Feamster coached UK from 1971-74 before it gained varsity status in 1974. Women's basketball finally reached varsity status and the team is given the nickname





KENTUCKY



♀ 1976 — Feamster handed over the coaching reins to Debbie Yow, who compiled a 79-40 record in four seasons from 1976-1980. In 1979, Yow recruited Valerie Still, Patty Jo Hedges and Lea Wise, one of the best recruiting classes in UK women's basketball history.



1980 — Terry Hall arrived at UK in 1980 and was named the Kentucky Women's Intercollegiate Conference Coach of the Year in her first season at UK. Q



1983 — With the talented trio of Hedges, Still and Wise, Kentucky was ranked fourth twice during the '82-83 season and broke the national record for attendance at a women's collegiate game when 10,622 fans saw the Cats defeat Old Dominion, 80-66, in Memorial Coliseum on Feb. 5, 1983.



○ 1977 — Lady Kat starting center Pam Browning became an All-American and compiled 1,598 points in her collegiate career. She ranks as the sixth-leading scorer at UK to this day.



1979 — The Lady Kats upset second-ranked Tennessee, 66-64, before 4,500 fans in Memorial Coliseum. The attendance got a big boost when the much-anticipated game between the school's men's teams later that evening was canceled because of snow.



1982 — The Cats captured the SEC Tournament title for the first time in school history with an 80-74 victory over Tennessee. Following the game, the huge home crowd stormed the court in a celebration that lasted nearly 30 minutes.

> 1982 - Lea Wise hit 15-of-16 outside shots against Illinois in an NCAA playoff game, helping the Cats win, 88-80. Wise, a Lexington product, also led the team in autograph and photo requests because of her flashy and productive court play and her resemblance to actress Farrah Fawcett.





Hold that ball and hit that line;



1983 — Valerie Still became the all-time leading scorer (among men and women) in Kentucky basketball history with 2,763 points in 119 games, a record that still stands.

P 1987 — The threepoint goal is introduced to the women's game, proving to
be an integral part of
Kentucky basketball
history for years to
come.

↑ 1990 — Under third-year coach Sharon Fanning, UK compiled a
 1 23-8 record, edged into the top 25, and won three tournament
 1 titles, including an 85-76 come-from-behind victory over Toledo in
 1 the NWIT Championship.



1991 — UK scores one of the biggest upsets in
 the program's history with a 67-66 victory over
 intrastate rival and eventual NCAA runner-up
 Western Kentucky in Bowling Green.



1987



JCATS

1986 — Kentucky served as the host to the NCAA women's Final Four in Rupp Arena.

1987 — Sharon Fanning is named the fourth head coach of the Lady Kats.



NT CRY V2

1991 — Kristi Cushenberry became a member of UK's 1,000-point club in 1991 and currently ranks 14th on the all-time scoring list.

5 1991 — One year after winning the NWIT, UK made its first NCAA appearance since 1985-86.





♀ 1993 — UK re-enters the AP Poll at No. 24 after claiming the Lady Kat Invitational title.

> **9** 1995 — Bernadette Locke-Mattox is chosen as the fifth head coach of the Cats.



1995 — Stacey Reed graduates after four successful seasons at UK, leading the Cats in scoring both her junior and senior seasons, and assists and steals during all four years at Kentucky. Reed also broke UK's all-time career steals record with 309.



1999 —The Cats shucked the Nebraska Cornhuskers, 98-92, in the first round of the 1999 NCAA Tournament West Region in Los Angeles, Calif. UK scored a record-breaking 64 second-half points.

♀ 1996 — Kim Denkins was an All-SEC selection as a sophomore and now ranks No. 21 on the all-time scoring list.

> **9** 1998 — Mattox is chosen to be an assistant coach for the USA Basketball World Championship team.





1991 — Togetherness proved to be a successful formula as UK posted a 20-9 record and made its first appearance in the NCAA Tournament since 1985-86.



1999 — Erica Jackson led the Cats in both assists and steals in her two seasons as a Wildcat.





1999 — The Cats turned heads by charting more than 6 20 wins for the first time in nine years and defeating three ranked opponents. After reaching the semifinals of the SEC Tournament, the Cats beat Nebraska in the first round of the NCAA Tournament before falling to UCLA in the second round.





2000 — Shantia Owens becomes the first player from UK to be taken in the WNBA draft, selected 53rd by the Phoenix Mercury.

♀ 2000 — Tiffany Wait broke a school record for most games played with 122, also surpassing Jodie Whitaker on the Cats' all-time scoring list with 1,445 points. She currently ranks 12th.




2003 — Valerie Still's jersey is retired at halftime of the UK-Alabama game at Memorial Coliseum, marking the first time in school history that a woman's jersey was retired.

2003 — Within months of her hire, Mickie DeMoss and her staff hit the recruiting trail and signed one of the most highly touted recruiting classes in school history. Many dubbed the 6th-ranked class as the "Fab Five".



♦ 2001 — The Wildcats took a summer tour of France and Switzerland and returned home with an unblemished 5-0 record.



2004 — Senior and Kentucky native Selia "SeSe" Helm ended her UK career etched in the record book in three different categories: scoring (5th), rebounding (8th) and field goals (3rd).

6 2004 — Kentucky celebrates 30 years of varsity women's basketball.





Q 2004 — Enthusiasm generated by the hiring of the wildly popular Mickie DeMoss, combined with a brilliant and well-funded marketing plan, resulted in a staggering fan craze. Kentucky fans bought tickets at an unprecendented rate. UK ranked No. 1 nationally in increased attendance (3,488 more than the 2002-03 average), ranked No. 2 (behind perennial power Tennessee) in Southeastern Conference attendance, and was 16th nationally (5,182) in attendance average.



2005 — Freshman center Sarah Elliott scored a team-high 15 points to lead UK to a 71-63 win over 18th-ranked Georgia in Rupp Arena. It was UK Hoops' first win over a ranked opponent in five seasons and the first under second-year coach Mickie DeMoss. Elliott was named SEC Freshman of the Week after that performance, the first freshman to receive the honor in Wildcat history.

2005 — UK Coach Mickie DeMoss makes her first return to Thompson-Boling Arena in Knoxville, Tenn., where she first made a name for herself as a coach. DeMoss is presented with a glass vase by UT Coach Pat Summitt before a standing ovation.



2005 — UK completed the longest postseason run in school history by advancing to the 2005 WNIT final four. Sara Potts, who averaged 27.8 points per game during the four-game run was named to the All-Tournament team.

2004 — UK set new season attendance records in 2003-04, averaging 5,182 fans per game.



2005 — Sara Potts concluded her illustrious career as the only player in UK women's basketball history to hit 200 or more 3-pointers in a career. She currently ranks eighth on the all-time scoring list (1,563 points).

b 2005 — For the second consecutive season, the Wildcats broke the school's attendance record. A total of 90,663 fans passed through the turnstiles during the 2004-05 season, smashing the school's previous single-season attendance total of 72,553 set during the 2003-04 campaign.





2005 — Valerie Still was of inducted into the charter class in the newly created UK Athletics Hall of Fame. She was the only female of the 88 inductees.





And we'll kick, pass and run, 'til the battle is won


Q 2006 — The Wildcats were ranked 21st in *The Associated* Press and 23rd in the USA Today/ESPN Coaches Poll for one week. UK's No. 21 ranking marked the highest ranking in the AP poll since receiving a No. 19 position on Feb. 10, 1985.





2006 — Kentucky became just the fourth unranked team in the history of NCAA women's basketball to knock off a No. 1 team when the Cats defeated top-ranked Tennessee, 66-63, on Jan. 26, 2006—Junior Jenny Pfeiffer led the Cats in scoring with 16 points, including 7-of-7 free-throws. Pfeiffer nailed the game-winning freethrows with 14.8 seconds remaining and junior Nastassia Alcius added two charity shots in the waning seconds of the game to ice the victory. It was Kentucky's first win over the Lady Vols in 20 years.





2006 — DeMoss piloted a team that went from winning a combined 20 games in ♂ the two years prior to her arrival in 2003, to a record-breaking regular season that included the most wins (22) since 1989-90, the most conference wins in school history (nine), the highest conference finish (fourth) in 23 years, an appearance in the SEC Tournament semifinals for the first time in seven years, and UK's first bid in the NCAA Tournament in seven years with its highest seed (fifth) since 1983.



2006 — Sophomore Samantha Mahoney was Kentucky's leading scorer in 2005-06, averaging 11.9 ppg. She currently ranks fifth on UK's all-time scoring list with 1,601 career points.



2006 — DeMoss **♦** was named the SEC Coach of the Year by the SEC coaches and The Associated Press, UK's first in school history.



KENTUCKY T



Q 2007 — During halftime of the UK vs. Ole Miss game on Jan. 17, a special ceremony took place as 571 fallen soldiers from Kentucky were honored. Since its completion in 1950, Memorial Coliseum has borne the names of thousands of Kentucky's war dead. But the lists of names – framed and hung on the walls of the ramps along two sides of the coliseum – had not been updated since the end of the Vietnam War. Their names were added to those of their predecessors during the ceremony. A season-high 7,565 fans and family members of the fallen soldiers witnessed the special event in Memorial Coliseum.

Q 2007 — After four seasons at the helm, Mickie DeMoss resigned April 11 as head coach. She compiled an overall record of 71-56 at Kentucky, including a 20-14 mark during the 2006-07 season.



2007 — Coach Matthew Mitchell earned his first win as the head coach at Kentucky when the Wildcats defeated USC-Upstate in the season opener, 74-59, on Nov. 10, 2007.

2007 — Matthew Mitchell was named the seventh head coach in UK Hoops history on April 23, 2007. He was welcomed by UK President Dr. Lee T. Todd, Jr. and Athletics Director Mitch Barnhart. 2008 — Kentucky charted eight wins during regular season Southeastern Conference play, marking the second-most league wins in school history. In his first season as head coach of the Wildcats, Matthew Mitchell's eight SEC wins were the most conference wins by a first-year head coach in UK Hoops history.

KENTUCKY WINDCATS



b 2007 — Jennifer Humphrey pulled down 964 career rebounds, becoming just the second Wildcat in UK history to chart over 900 rebounds in a career. Former All-American Valerie Still (1,525 rebounds) is the other Wildcat to accomplish the feat.

- O 2008 A school-record five Wildcats earned postseason SEC honors. Samantha Mahoney and Sarah Elliott were named to the second team, Victoria Dunlap and Amber Smith were selected to the All-Freshman Team and Chelsea Chowning was named the SEC Scholar Athlete of the Year. Elliott and Mahoney also were named honorable mention All-SEC by The Associated Press.
- **ò 2008** Chelsea Chowning became the first women's basketball player in school history to earn Academic All-America honors when she was named to the 2008 ESPN The Magazine Academic All-America Third Team as selected by the College Sports Information Directors of America (CoSIDA).



b 2008 — The Wildcats participated in a school-record fourth consecutive postseason tournament with a quartrfinals finish in the WNIT. UK received a first-round bye and defeated Middle Tennessee and James Madison in Memorial Coliseum before narrowly falling to eventual champion Marquette in the quarterfinals in Lexington.



Q 2008 — Senior center Sarah Elliott became UK's all-time leading blocker. She holds the school record for blocks in a game (6), season (56), and career (195).

2009 — Kentucky defeated No.
13/19 Tennessee, 66-56, on Feb.
19, 2009. It marked the Cats' first win over the Lady Vols in Memorial Coliseum in 23 years (Jan. 24, 1986).



Q 2009 — Senior Carly Ormerod ended her illustrioi
us career ranked on several career lists including,

3-pointers made (8th - 101), 3-pointers attempted

(7th - 315), 3-pt field goal percentage (10th- .321)

and assists per game (9th - 2.92).

♀ 2009 — Sophomore Victoria Dunlap totaled

I a team-high 290 rebounds which ranks sev
I enth on UK's single-season rebounding list.


P 2009 — Senior center Eleia Roddy
recorded 12 double-doubles during her
senior season. With seven consecutive
double-doubles, she become just the
fourth player in school history and first
since Jocelyn Mills in 1991 to record
double-doubles in four or more straight
games. She and former UK All-American Valerie Still are the only players in
school history to have recorded five or
more consecutive double-doubles.

2008 — Seniors Chanté Bowman, Sarah Elliott, and Samantha Mahoney will forever leave a mark on the program as they helped UK appear in four straight postseason tournaments and ink several "firsts" in UK Hoops history in their four-year career.





became the first Kentucky head coach since Terry Hall in the 80-81 & 81-82 seasons to advance to postseason in the first two years at the helm. 2009 — UK was the only school in the SEC to boast two or more graduates on its roster (Carly Ormerod and Eleia Roddy) during the 2008-09 season. Ormerod graduated an entire year early while Roddy graduated a semester ahead of schedule.



Hold that ball and hit that line;



KENTUCKY T



2009 — UK opened "Year Three" of the Matthew Mitchell era with the first game of the women's collegiate basketball season against first-time opponent Boston in Memorial Coliseum. The Cats went on to win 92-58, the first of a school-record tying 11 straight wins to start the 2009-10 season.



 Q 2009 — UK defeated intrastate rival Louisville,
 I 101-67, in front of the eighth-largest crowd
 in Memorial Coliseum. The Cats set the
 I school record for free throws made (36) and
 I attempted (52) in a game.

2010 — Hardly on anyone's radar in the preseason, UK quickly caught the rapt attention of Wildcat fans and foes alike on its way to rolling up a school-record 28 wins, including 11 in conference play, reaching the finals of the SEC Tournament and advancing to the NCAA Regional finals.



2010 — UK, which received a No. 4 seed, advanced to the NCAA Elite Eight for just the second time in program history after upsetting top-seeded and ninth-ranked Nebraska in the Sweet 16

♀ 2010 — Kentucky made its school-record sixth consecutive postseason
 appearance with their seventh overall bid to the NCAA Tournament.

Q 2010 — UK finished with a national ranking of ninth
 I in the USA Today/ESPN Coaches Poll and 19th in the
 I AP poll.

99

2010 — The Cats went undefeated at home (17-0) for just the second time in school history. The 17 wins in Memorial Coliseum were a school record.



2010 — Junior Victoria Dunlap was named UK's first SEC Player of the Year by the AP and league coaches. She also became just the second player in UK history to earn State Farm/WBCA (formerly Kodak) All-America honors, joining three-time All-American Valerie Still.

2010 — Freshman guard A'dia Mathies was named O'UK's first SEC Freshman of the Year by the league coaches. She also earned Full-Court Press Second Team Freshman All-America honors and was Second Team All-SEC as well as being a unanimous chose for the All-SEC Freshman Team.

2010 — UK ranked among the top 20 in four different **b** team categories in the NCAA statistical rankings, including third nationally in turnover margin (+7.33).



2010 — UK became just the second school in SEC history to sweep all three of the major SEC awards as Victoria Dunlap was SEC Player of the Year, A'dia Mathies was SEC Freshman of the Year and Matthew Mitchell was named SEC Coach of the Year. Tennessee did it prior to its 1998 national title.

KENTUCKY WOMEN'S BASKETBALL



Q 2011 — The Wildcats charted their second straight 20-win season, marking the first time UK accomplished that feat since the 2005-06 and 2006-07 seasons.

Q 2011 — UK finished second in the SEC regular season and
 I was runner-up in the SEC Tournament for the second
 I straight season.

2011 — The Wildcats made their school-record seventh consecutive postseason appearance with a second-round finish in the NCAA Tournament. It marked UK's first back-to-back NCAA appearances since the 1982-83 seasons.





2011 — Victoria Dunlap was the highest pick in the WNBA Draft in
 school history when she was selected in the first round as the 11th
 overall pick by the Washington Mystics in 2011.



b 2011 — The Cats finished No. 17 in the final AP poll and No. 16 in final USA Today/ESPN coaches' poll. It marked the highest final AP ranking since the Wildcats finished 11th in 1983.

b 2011 — Victoria Dunlap ended her career ranked in the top 10 of 14 career lists, including No. 1 in all-time games played and started (133) and No. 2 all-time in scoring (1,846), rebounding (1,099), blocks (178), steals (307), free-throws made (445) and free-throws attempted (714).



2011 — For the first time in three years, the Wildcats returned to Rupp Arena on Dec 8, 2011. The Wildcats looked comfortable in their second home as they upset No. 6/5 Duke, 72-65, in front of a school-record 14,508 fans. Freshmen Bria Goss and Azia Bishop teamed up to combine for 31 points, 14 rebounds, four blocks and four steals on 15-24 shooting from the field. After defeating No. 10/11 Louisville just days before, the Duke win gave the Wildcats their first back-to-back wins over top 10 teams in school history.



2012 — A'dia Mathies turned in one of the most impressive individual performances in UK Hoops history, netting a careerbest 34 points to go along with nine rebounds, two assists, two blocks and two steals in Kentucky's 61-60 win over No. 6/7 Tennessee in Memorial Coliseum. Mathies hit the game winner with 4.2 seconds remaining to snap the Lady Vols' 36-game SEC winning streak.





O 2012 — Kentucky completed one of the most successful seasons in school history with a 28-7 overall record, including an 18-0 mark at home, and an appearance in the Elite Eight for the second time in three years. The Wildcats defeated McNeese State, Green Bay and Gonzaga before falling to No. 3 Connecticut in the NCAA Regional Finals. Samarie Walker was named to the All-Regional Tournament team after averaging 13.3 points and 10.8 rebounds in four NCAA Tournament games.

Q 2012 — UK earned several postseason SEC honors as Matthew
 I Mitchell was named SEC Coach of the Year by The Associated
 Press, A'dia Mathies was named SEC Player of the Year (Coaches and AP), Bria Goss was SEC Freshman of the Year (Coaches and AP) and Keyla Snowden was Co-6th Woman of the Year (Coaches). UK is the only SEC school to ever win three consecutive AP
 SEC Players of the Year honors. Victoria Dunlap was the AP SEC
 Player of the Year in 2010 and 2011, while Mathies was the 2012
 AP SEC Player of the Year.

 Q 2012 — UK's defense, dubbed "40 minutes of dread,"
 I forced a school-record and NCAA-high 939 turnovers. The
 I Cats forced Arkansas-Pine Bluff into a school-record 49
 I miscues.







2012 — A'dia Mathies became the 28th member of UK's 1,000-point club and was named UK's third straight SEC Player of the Year.

2012 — Kentucky defeated Mississippi State on Feb. 26, 76-40, giving the Wildcats their school-record 13th conference win and the outright SEC regular season championship, their first since 1982. UK charted an SEC-high 20 steals in the game, while forcing 33 turnovers. Ten players scored at least two points, led by A'dia Mathies and Bernisha Pinkett with 13 points apiece.



finished No. 12 in the final AP poll & No. 8 in final USA Today/
ESPN coaches' poll. It marked the highest final AP ranking since finishing 11th in 1983 and the highest final ranking in the coaches' poll in school history.





As we roll to that **goal**, Varsity,



2012 — The attendance of 18,488 vs. DePaul in Rupp Arena on Dec. 7, 2012 set a new school record.

 Q 2013 — Mathies set UK's allitime steals record with 320.

 The previous record was 309 by Stacey Reed from 1991-95.

2013 — Three players were honored by the SEC, including Mathies, who was named the 2013 SEC Co-Player of the Year along with Tennessee's Meighan Simmons. Stallworth joined Mathies on the All-SEC First Team, while junior forward/center Samarie Walker was named to the All-SEC Second Team and All-Defensive Team. Mathies was also named AP SEC Player of the Year, becoming the first player to win back-to-back SEC Player of the Year honors from the league coaches since Seimone Augustus of LSU earned it in 2005 and 2006.



Q 2013 — A'dia Mathies and Brittany Henderson became the winningest class in school history with a 111-30 (.787) overall record, including a 64-3 (95.5) mark at home, and the first to go to four straight NCAA Tournaments.

2013 — Coach Matthew Mitchell became UK's all-time winningest coach on March 3 with a 78-65 win over No. 8 Tennessee.



O 2013 — UK set school records for consecutive wins (17), consecutive home wins (34), 3-point field goals made (240), 3-point field goals attempted (731), blocks (181) and steals (429) in a single season.



2013 — The Wildcats won a school-record 30 games, charted 25-plus wins for a school-record fourth straight season, advanced to the NCAA Tournament for a school-record fourth straight season, including second consecutive Elite Eight appearance and third in the last four seasons.

And we'll kick, pass and run, 'til the battle is won







2013 — Senior A'dia Mathies concluded her outstanding career ranked in the top 10 of 13 career lists, including second in scoring. She became just the fifth player in UK history, men or women, to reach 2,000 career points, joining Wildcat greats Dan Issel (2,138, 1967-70), Kenny "Sky" Walker (2,080, 1982-86), Jack "Goose" Givens (2,038, 1974-78) and UK Hoops' all-time leading scorer Valerie Still (2,763, 1979-83).



Q 2013 — Mathies was chosen as the 10th overall
 pick in the WNBA draft by the Los Angeles Sparks,
 becoming the highest draft pick in school history
 and UK's second first-round pick in the last three
 seasons.

Q 2013 — A school-record 23,706 fans attended UK's game vs.
No. 2 Duke on Dec. 22, 2013, besting the previous high of
18,422 set vs. DePaul on Dec. 7, 2012. The attendance marked
1 the largest crowd ever to see a college women's hoops game in
1 the Commonwealth and the fifth-largest crowd in NCAA history.
1 It marked the first sellout in Rupp Arena for a women's basket-ball and UK's second sellout of the season. UK's game vs. Louis-ville on Dec. 1 in Memorial Coliseum also was a sellout.



ENTUCKY VÄLLDCATS

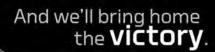
b 2014 — Junior point guard Jennifer O'Neill came off the bench vs. Baylor to net a school-record 43 points on 14-of-31 shooting, netting 33 in the second half and overtime periods. The Co-SEC 6th Woman of the Year led the team in scoring for the season with 12.6 ppg.



- **6 2013** UK ended the regular season at No. 7 in both The Associated Press poll and the 31-member Board of Coaches poll. It marked the highest rankings in the final polls in school history.
- **6 2013** Kentucky won a school-record tying 13 games in Southeastern Conference play and advanced to the SEC Tournament championship game for the third time in the last four years.

2014 — Playing in a double-header with the UK men's team in the Dallas Cowboys' AT&T Stadium in Arlington, Texas, the Wildcats defeated Baylor in a four overtime thriller, 133-130. The 263 combined points set a new NCAA record, besting the previous high for a Division I women's game of 252 points in SMU's 127-125 win over TCU, also in four overtimes, on Jan. 25, 1997. The Wildcats also won consecutive games against top-10 teams for the first time in school history and set school records for points (133), free-throws made (49) and free-throws attempted (66).





2014 — Junior point guard Jennifer O'Neill scored six of her gamehigh 24 points in the closing minutes of the game to give No. 18 Kentucky a 75-71 win over No. 8 Tennessee on Feb. 16, marking the Wildcats' first win in Knoxville since 1985 and first-ever win in Thompson-Boling Arena.



2014 — The Wildcats finished 26-9, becoming one of just 10 programs to chart 25 or more wins in five straight seasons.



2014 — With a school-record and NCAA Tournament record 67 rebounds vs. Wright State in the opening round and 38 rebounds vs. Syracuse, UK broke the school record for rebounds in a single season of 1,513, surpassing the 1977-78 team who grabbed 1,426.

2014 — Senior forward DeNesha Stallworth was selected as the 25th overall pick in the 2014 WNBA draft by the Connecticut Sun. She was the fourth Wildcat to be drafted in the WNBA, including third in the last four years.

2014

b 2014 — Kentucky advanced to its fourth Sweet 16 in the last five years with wins over Wright State and Syracuse in the opening rounds.





2014 — UK averaged a school-record 6,727 fans per game, a mark that ranked ninth nationally. UK also drew 121,089 fans for its 18 home games, the highest total attendance in school history.



ENTUCK

9 2014 — It was another epic battle between Kentucky and Baylor as the Wildcats clawed back from a 14-point, second-half deficit to defeat the Lady Bears in Rupp Arena in front of the school's second-highest crowd in school history (22,075) on Nov. 17.



2014 — Senior Jennifer O'Neill became the 30th member of UK's 1,000-point club on Nov. 17 vs. Baylor. She ended her career at No. 12 (1,449).



2014 — After falling to Illinois in the opening game, UK battled back from nine-point first-half deficits vs. Oklahoma and South Florida to win the 2014 Paradise Jam Reef Division in St. Thomas, Virgin Islands. Sophomore guard Makayla Epps was named Most Valuable Player of the round-robin event, while senior guard Jennifer O'Neill was named to the All-Tournament Team.


Q 2014 — Kentucky's 367-game streak with a 3-pointer came to an end vs. Illinois (0-of-6) on Nov. 27, 2014.

Q 2014 — Kentucky charted its fourth-straight victory over intrastate rival Louisville on Dec. 7, including second straight over the Cards in the KFC Yum! Center, 77-68.

2015 — UK ranked seventh nationally in average attendance with 6,379 fans per game, its second straight season in the top 10 and the highest since leading the nation in 1982-83.

• 2015 — Senior guard Bria Goss was named to the Allstate Women's Basketball Coaches Association Good Works Team, one of 10 student-athletes; five from the NCAA® Division I and five from NCAA Divisions II, III and the NAIA. She was the second Wildcat to be named to the team as Kastine Evans was honored in 2014.





o 2015 — UK's four seniors (Azia Bishop, Bria Goss, Jennifer O'Neill and Jelleah Sidney) became the winningest class in school history with 108 wins.

2015 — UK won 20-plus games for a school-record sixth straight season.



Hold that ball and hit that line;

2015 — Standing at just 5-foot-8, Linnae Harper was the shortest player to lead UK in rebounding in school history. She also was the only player in the nation to stand at 5-8 or under and average more than 7.0 rpg. She became the first guard to grab a team-high rebounding mark since Stacey Reed in 1994-95 and all seven of her career double-doubles came this season, including four in SEC play.



2015 — Four Wildcats earned SEC postseason awards as senior guard Jennifer O'Neill was SEC Sixth Woman of the Year for the second straight season, and was named to the All-SEC Second Team. Sophomore point guard Makayla Epps was an All-SEC First Team selection, while fellow sophomore Linnae Harper was named to the All-SEC Defensive Team. Freshman forward/ center Alexis Jennings was named to the SEC All-Freshman Team.



2015 — UK snapped a three-game losing skid to USC and defeated No. 2 South Carolina on Senior Day, 67-56. The Cats held USC to a season-low 32.3 percent shooting, marking UK's first win over the nation's No. 2 team. Senior Jennifer O'Neill led the team with 15 points and eight rebounds.

2015



2015 — Kentucky was selected to host the First and Second Rounds of the NCAA Tournament in Memorial Coliseum for the second straight season. The Cats defeated Tennessee State before falling to Dayton in the second round.

2015 — The Cats finished No. 11 in the final AP poll and No. 16 in the final USA Today Sports coaches' poll. UK has been ranked in the national polls for 102 consecutive weeks. UK was one of three programs (the others are Maryland and Notre Dame) to have both its men's and women's basketball teams ranked in top 15 of the AP poll.





FOR THE MEDIA



Ev'ry Wildcat star will **shine**



We'll fight, fight, fight for the **blue and white**

MEDIA POLICIES

CREDENTIAL REQUESTS

Current season credentials previously issued for football and/or men's basketball, will be accepted for use in covering home UK Hoops games. If you do not have season credentials for football or men's basketball but wish to cover UK Hoops throughout the season, e-mail your season credential requests to:

Evan Crane
Assistant Director of Media Relations
e-mail: wesley.crane@uky.edu

SEC CREDENTIAL POLICY

By accepting or using a media credential ("Credential") for access to any game or athletic contest sponsored or hosted by the Southeastern Conference (the "SEC") or by any one or more of its member institutions (herein an "Event" or the "Events") each person and entity issued such a Credential (herein referred to, along with the employer of each such person, collectively as a "Bearer") agrees to the following terms and conditions:

GENERAL

Each Bearer must be and hereby represents that he or she is acting on a specific assignment for an accredited media agency and has a legitimate working function in connection with the Event attended. The Credential is not transferable and may be revoked at any time.

The rights and privileges granted to Bearer may be terminated if any term or condition for use of the Credential is breached. The unauthorized use of the Credential subjects the Bearer to ejection from the Event.

While within the Event venue, Bearer shall, at all times, adhere to the policies in place for the Event, abide by and respect access limitations, and accept and follow directions provided by the SEC or the SEC member institution(s) hosting the Event.

Bearer assumes all risks incidental to the performance by the Bearer of Bearer's services in connection with the Event and assumes all risks incidental to each Event, whether occurring before, during or after the actual playing of the Event, and agrees that the SEC, its member institutions, and their respective agents, employees, directors, officers, student-athletes, coaches, and contractors shall not be liable for bodily injury, property damage or theft losses suffered or incurred by Bearer at the Event.

Bearer understands that sports contests are physical, and that in the normal course of play it is possible for balls, players, or other objects to leave the court, track, course, or field of play and impact spectators. Bearer hereby waives and releases any and all Claims (as defined below) against the SEC and its member institutions arising directly or indirectly from any such injury, including those attribut-

able to their negligence or that of their agents.

In the event that the name or likeness of Bearer is included in any broadcast, telecast, photograph, film, video or other media taken in connection with any Event, Bearer grants the SEC (or, if the media is controlled by a SEC member, grants such SEC member) the nonexclusive, transferable, perpetual right and license to use (and to sub-license the use of) such name and likeness in any media worldwide whether now known or thereafter devised.

Bearer agrees to indemnify and save harmless the SEC, its member institutions, and their respective agents, employees, directors, officers, student-athletes, coaches, and contractors, of and from any and all claims, liabilities, demands and causes of action asserted by persons and entities other than the SEC and its member institutions (jointly "Claims") arising out of any act or omission, or anything done or purported to have been done, by Bearer, including but not limited to Claims arising from Bearer's breach of any term or condition hereof. With respect to any Claim that might give rise to liability of the Bearer as an indemnitor, the indemnified party shall: (a) have the right to fully participate in the litigation of such claim with counsel selected by the indemnified party at the sole expense of the Bearer, and (b) not be obligated, without its consent, to participate in any settlement of such Claim.

SEC REAL-TIME INTERNET POLICY

By acceptance and use of an SEC media credential, the holder agrees to the following conditions for any and all athletic events hosted by the SEC and its member institutions:

- The SEC and its member institutions grant a media organization a limited license to use certain gathered information on the media organization's own Internet or online site beginning at the start of an athletic event and up to the conclusion of such event, all subject to the following limitations and conditions:
- (a) No more than 10 still photographs may be used for news coverage of the game and other editorial purposes during the event.

- (b) Video tape may only be shown as part of a single, non-archived, online "simulcast" of a television station's regularly-scheduled news program.
- (c) While a game is in progress, the use of textual statistical information is time-delayed and limited in amount (e.g., updates pertaining to score, injuries and national, conference or institutional record-breaking performances, a condensed half-time story) so that an organization's Internet or online game coverage does not undercut the authorized and rights-paying fee organization's rights to play-by-play accounts of the game and/or exclusivity as to such rights.
- 2. Any proposed media use on an Internet or online sight of the game information that is more detailed and/or more than described above will require separate written authorization by the SEC and/or its member institutions. However, such written authorization will not permit the use of game information in entertainment contexts and will not authorize game coverage that, due to immediacy or detail, constitutes or approaches a play-by-play account of a game.
- 3. Should any of these conditions be breached, the SEC and/or its member institutions will issue a written warning for the first violation. If this violation occurs during the last game of the institutions' regularly-scheduled season, the media organization may not be credentialed for the SEC Tournament. A second violation of this policy will result in revocation of credentials to cover future basketball games hosted by the SEC and/or its member institutions.





MEDIA PROCEDURES

MEDIA SERVICES

Interview Policies-General — All interviews with Kentucky women's basketball players or staff members must be arranged through the Media Relations office. Media should never contact a player or coach directly. Team locker rooms, and other team quarters are private team areas. Media members are not permitted in these areas unless accompanied by appropriate University personnel.

Practice — Practice will be in the afternoon during the fall semester on the women's court of the Joe Craft Center. Media planning to attend practice should call in advance due to changing practice schedules during the season. Player and coaches interviews can be conducted prior to or following each practice. Gameday shoot-arounds are closed to the media

News Conference — Coach Mitchell and selected players meet with members of the media in the Memorial Coliseum media room at schedule times to be appounced.

Telephone Player Interviews — Request telephone interviews at least 24 hours in advance through the Media Relations office. Telephone requests will be returned when players' schedules allow.

Postgame Interviews — Selected players and both head coaches will be available to the media following a 10-minute cooling off period at the end of the game in the Memorial Coliseum media room.

Approximately 10 minutes after the game ends, Coach Mitchell conducts his postgame press conference while a player is taken to the UK Sports Radio Network. Following Coach Mitchell's press conference and the visiting team's press conference, selected UK players are brought to the media interview room.

SIDs from each school should be asked to coordinate any other interview requests.

Quotes will be available for all working media in the UK Media Relations Office and on the official UK website, UKAthletics.com.

UKathletics.com — The official Web site for University of Kentucky Athletics is updated 24 hours before each game with the latest game notes and quotes from Coach Mitchell and selected players.

Following each game, the site will post a game box score with summary, postgame quotes and notes from all home games and updated season statistics.

Radio/TV Rights — Broadcasting rights to UK Hoops games are assigned exclusively to the UK Sports Network. Contact Neil Price, network coordinator, at (859) 940-0728 for questions. Two phone lines and an ISDN line are provided for visiting radio on press row.

Video Highlights/Feeds — UK Video Services can provide highlight footage of most UK games. Contact Shane Fannin at (859) 257-9863 to request assistance. Video highlight feeds for non-televised games will be announced prior the games.

GAME DAY MEDIA SERVICES

Media Parking — A limited number of parking spaces are available in the back of Memorial Coliseum off Rose Street and College Blvd. Requests for parking should be made when submitting press and/or photo credential requests.

Media Entrance/Will Call — The media entrance is located in the back of Memorial Coliseum (behind Papa John's and Qdoba Mexican Grill). The entrance is marked MEDIA ROOM. Credentials are not available at the public Will Call window on Euclid Avenue and will not be mailed.

Media Room — The media room is located in Memorial Coliseum and can be accessed through the hallway on the press row side of the Coliseum. Working facilities, with electrical outlets and a limited number of telephones, are available.

Media Services — The University of Kentucky uses a computerized statistics system. Working media will receive:

- Game program and notes
- Halftime statistics
- Final statistics
- Complete play-by-play
- Shot charts
- Coach and player quotes

Wireless Access — Memorial Coliseum offers free wireless Internet service to media members. In an effort to improve wireless service for the media we've made some changes to the wireless configuration.

Network: ukmedia | Password: gocats1516

For further questions, contact UK Media Relations Assistant Director Evan Crane

For more information about wireless access to UK computing systems, please see the Wireless Authentication page (http://www.uky.edu/Wireless/authentication.html).

Stats on Your Laptop — The University of Kentucky has partnered with BCS Stats Systems to provide stats technologies, namely its StatMonitr wireless stat monitors and online media stats, at Kentucky women's basketball home games this season.

To access live game stats on your personal laptop, go to: http://kentucky.bcsstats.com. Passwords, if applicable, will be distributed on game day.

Press Row Telephone — Working media not able to attend games at Memorial Coliseum may get score updates by dialing (859) 323-5900 or by logging on to the official website: UKAthletics.com

Photographers — The photo zones are located in each end zone of the playing floor. Some photo spots have been assigned. Because of safety concerns, no shooting is allowed on either sideline. See Chet White/Britney Howard at the site for technical assistance.

UK Athletics Event Parking these bots good feated a house prior to sevent start time Buildings Blue Shuttle Route Pick up/Drop Off Green Shuttle Route Pick up/Drop Off Again Content Control Cont

FOLLOWING THE CATS

CATS ON THE INTERNET

Want the latest and most up-to-date news on the UK Hoops team? No problem. You can see and hear all the sights and sounds of UK Hoops from a variety of ways on the Internet!



KENTUCKYWOMENSBASKETBALL.COM

The Kentucky women's basketball team has its very own interactive Web site for fans and recruits. The site features photos, videos, player bios, coaching bios and more. To visit the site, go to www.KentuckyWomensBasketball.com.



WILDCAT ALERT!

You can stay instantly connected to UK Hoops using Wildcat Alert.

Wildcat Alert keeps all fans up-to-date with scores and team updates using TextCaster. Sign up to receive, free of charge, the following types of information for only the sport they have selected:

Score Updates - Scores throughout each game, including the final score. Also, fans will be immediately alerted of UK game leaders.

Breaking News – Breaking news on your favorite UK sport.

Schedule Updates – Be the first to know if a game is delayed due to inclement weather.

To sign up for the new Wildcats Alerts, go here: http://mv.textcaster.com





CAT SCRATCHES

UKathletics.com launched Cat Scratches in January of 2009, the official blog of UK Athletics. The 24-hours-a-day, seven-days-a-week blog provides the most up-to-date news surrounding the UK program and offers the opportunity to take a behind-the-scenes look at what goes on inside the UK athletic program.



@ukhoopcats



@ukhoopcats

MEDIA OUTLETS

PRINT MEDIA

Associated Press (Gary Graves) (859) 254-2070

Email: GBGraves@ap.org

Danville Advocate-Messenger

(Larry Vaught) (859) 236-2551 ext. 353 Email: larry@amnews.com

The State Journal

(Brian Rickerd) (502) 227-4556 Email:

sports@state-journal.com

Kentucky Kernel

(859) 257-1915 Email: sports@kykernel.com

Kentucky New Era

(Chris Jung) (270) 886-4444 Email:

cjung@kentuckynewera.com

Lexington Herald-Leader

(Mat Graf, John Clay, beat writer Jen Smith) (859) 231-3237 Email:

mgraf@herald-leader.com; jsmith3@herald-leader.com

Louisville Courier-Journal

(Kyle Tucker, Jon Hale) (502) 582-4361 Email: sports@courier-journal.com

Murray Ledger & Times

(Edward Marlowe) (270) 753-1916 Email: sports@murrayledger.com

Paducah Sun

(Mike Stunson) (270) 575-8655 Email: sportsl@paducahsun.com

Winchester Sun

(TBA) (859) 744-3123 Email:

tba@winchestersun.com

RADIO

Big Blue Insider (Dick Gabriel) (859) 422-1063

Email: dickgabriel141@gmail.com

Kentucky News Network

(Nathan Butler) (502) 479-2248 Email: operations@kentuckynewsnetwork.com

Kentucky Sports Radio KentuckySportsRadio.com

(Matt Jones, Drew Franklin, Tyler Thompson) Email: matt.jones@kentuckysportsradio.com

Larry Glover Live

(Larry Glover) (859) 338-8863 Email:

larrygloverlive@gmail.com

Tom Leach Productions

(Tom Leach)
Radio Play-by-Play
(859) 368-8276
Email: tom@tomleachky.com;
leachreport@gmail.com

WHAS, 840 AM

(Will Clark, Kurt Darling) (502) 479-2060 Email: willclark@whas.com; kurtdarling@iheartmedia.com

WHBE, 680 AM

(Jason Anderson) (502) 396-6608 Email: jason@espnlouisville.com

WLAP, 630 AM

(Tim Ansted) (859) 422-1000 Email: timansted@clearchannel.com

WLW, 700 AM

(Bill Dennison) (513) 686-8300 Email: seg@700wlw.com

WLXG, 1300 AM

(Chris Cross, Mike Cameron, Matthew Laurence) (859) 338-1649 Email: huddle@wlxg.com

WNDA, 1570 AM

(Bob Domine) (502) 584-2400 Email:

bob@newstalk1570.com

WVLK, 590 AM

(Scott Johnson) (859) 253-5942 Email: news@WVLKam.com scottjohnson@cumulus.com





FOLLOWING THE CATS

MEDIA OUTLETS

SPECIALITY OUTLETS

AllWildcats.com (Scout.com Affiliate)

(Jeff Drummond) (859) 629-8158 Email: JDrumUK@gmail.com

Cats Illustrated

(Rivals.com Affiliate) (Justin Rowland, Derek Terry) (859) 523-0706 Email: jbr 09@yahoo.com

The Cats' Pause

(247sports.com Affiliate) (Darrell Bird, Alex Forkner) (859) 278-3474 Email: dbird@catspause.com;

Kentucky Alumni Communications

(Kelli Elam) (859) 257-7169 Email: kelli.elam@.uky.edu

Kentuckysports.co (Matt McCarthy)

(502) 889-1587 Email: mattm@kentuckysports.co

KentuckySportsReport.com

(Larry Vaught, Lonny Demaree) (859) 236-2551 ext. 253 Email: larry@amnews.com lonny.demaree@insightbb.com

KYForward.com

(Keith Taylor) (859) 200-9801

KY Newsgroup

(Philip Smith) (859) 432-5222 Email: philip@kynewsgroup.com

Sports in Kentucky

(Bob Watkins) (270) 369-6126 Email: sportsinky@aol.com

TELEVISION STATIONS

CN2-TV (T.J. Beisner)

(502) 357-4773 Email: tj.beisner@twcable.com

Red and Blue Review

(Garry Gupton) (502) 594-1100 Email: ggupton@redandbluereview.net

WAVE-TV (NBC)

(Kent Taylor, Kendrick Haskins, Mike Hartnett, Brian Winner) (502) 585-2201 (502) 561-4126 (502) 561-4150 Email: sports@wave3.com;

ktaylor@wave3.com WBKO-TV (ABC)

WBKU-TV (ABC) (Andrew Dawson, Brian Chojnacki, Chad Bishop) (270) 781-1313 Email: sports@wbko.com; andrew.dawson@wbko.com; brian.chojnacki@wbko.com; chad.bishoo@wbko.com

WDRB-TV (Fo

(Tom Lane, John Lewis, Rick Bozich, Eric Crawford, Mike Lacett) (502) 561-7704 Email: tlane@wdrb.com; jlewis@wdrb.com; rbozich@wdrb.com; ecrawford@wdrb.com; mlacett@wdrb.com

WHAS-TV (ABC)

(Kent Spencer, Jeff Woods) (502) 582-7252 Email: kspencer@whas11.com; jwoods@whas11.com

WIMC / WPRG-TV

(Wayne Fugate, Adam Gearheart) (606) 478-4200 Email: wfugate@gearheart.com; adam@gearheart.com

WKYT-TV (CBS)

(Rob Bromley, Brian Milam, Dave Baker, Lee K. Howard, Steve Moss) (859) 299-0411 Email: sportstip@wkyt.com; brian.milam@wkyt.com; rob.bromley@wkyt.com; lkhoward@wkyt.com; steve.moss@wkyt.com; dave.baker@wkyt.com

WLEX-TV (NBC)

(Alan Cutler, Keith Farmer, Dorian Draft) (859) 381-1801 Email: acutler@lex18.com; kfarmer@lex18.com

WLKY-TV (CBS)

(Fred Cowgill, Derek Forrest, Natalie Grise) (502) 891-4920 (502) 891-4917 Email: fcowgill@wlky.com; dforrest@wlky.com; ngrise@hearst.com

WPSD-TV (NBC)

(Jeff Bidwell, Adam Wells, Justin Beasley) (270) 415-1993 Email: Jbidwell@wpsdlocal6.com

WTVQ-TV (ABC)

(Alex Risen, Kennedy Hardman) (859) 299-3636 Email: arisen@wtvq.com; khardman@wtvq.com

WYMT-TV (CBS)

(Josh McKinney, Jamie McCracken, Lauren Cash) (606) 436-5757 Email: josh.mckinney@wymtnews.com; jamie.mccracken@ wymtnews.com; lauren.cash@wymtnews.com

THE MATTHEW MITCHELL TV SHOW

The Matthew Mitchell Show, featuring highlights of recent games and player profiles, is hosted by Coach Mitchell along with co-host Christi Thomas. The show can be seen on Lexington's WKYT Channel 27 (Cable 2), Fox Sports South and on UKAthletics.com. Check local listings for dates and times.















CATS ON THE RADIO

MEDIA OUTLETS



The Matthew Mitchell Call-In Radio Show will run each Monday night throughout the regular season from 8-8:30 p.m. ET on the UK Radio Network live from the Cellar Bar & Grille on 3265 Landsdowne Drive in Lexington, Ky. Neil Price will serve as the host of the women's basketball coaches show for the 11th consecutive season. Fans have the opportunity to ask Coach Mitchell questions in person, by calling into the show or on Twitter @UKRadioNetwork.

NEIL PRICE PLAY-BY-PLAY BROADCASTER





Neil Price, a 20-year radio veteran, enters his 11th season as the voice of UK Hoops on the UK Sports Network. He also serves as the host of the Coach Matthew Mitchell and the Coach Gary Henderson

radio show, the UK football pre-game show, the Wildcat Sports Update (a daily radio feature on the network, highlighting UK's Olympic sports programs), Big Blue Weekly (a one hour radio show focused on UK's Olympic sports programs), is the radio play-by-play announcer for UK Baseball and also provides play-by-play for the SEC Women's Basketball Tournament and SEC Baseball Tournament on the SEC Radio Network heard on XM Radio.

UK Hoops has advanced to postseason play in each of Price's 10 seasons, including six consecutive NCAA Tournaments and appearances in the Elite Eight in 2010, 2012 and 2013. He also has been a part of two SEC titles, calling the action for a UK baseball squad that completed an historic worst-to-first turnaround to claim their first SEC championship in 2006, as well as providing the play-by-play for UK Hoops' 2012 SEC regular season championship title, their first in 30 years.

Price, a native of Russellville, Tenn., joined the UK Radio Network from Middle Tennessee State, where he spent three seasons as the school's broadcast coordinator. He called the action for the Blue Raiders' women's basketball and baseball teams, and was the sideline reporter for football broadcasts.

Price, a 2003 graduate of MTSU, received his bachelor's degree in mass communications with an emphasis in electronic media journalism. While working at MTSU, he also began his master's degree in physical education with an emphasis in sport management. Prior to MTSU, he attended Walters State Community College in Morristown, Tenn., where he earned an associates degree in general studies with an emphasis in broadcasting.

At the young age of 15, Price began working in the broadcasting business at WCRK in Morristown. He learned everything from

UK SPORTS NETWORK AFFILIATES

Market	Frequency	Station
Cadiz	1110	WKDZ-AM
Dry Ridge	106.7	WNKR-FM
Harlan	105.1	WTUK-FM
Hopkinsville	1230	WHOP-AM
Lexington *	630	WLAP-AM
	105.5	WMJK-FM
Louisville	1080	WKJK-AM
	840	# WHAS-AM
Monticello	101.7	WKYM-FM
Morganfield	1550/101.3	WMSK-AM/FM
Whitesburg	920	WTCW-AM

* - ALL UK Hoops games

- Selected Sunday games only

serving as a studio producer for high school and college sports broadcasts to disc jockeying during morning and afternoon drives. He even worked as a part-time news anchor and reporter. It was also where he debuted as a radio sports broadcaster, serving as a play-byplay announcer and color commentator on Morristown East HS football, basketball, and baseball broadcasts.

Price resides in Lexington and is married to the former Beth Davis, a UK Hoops student manager (2002-06) and current staff support associate for women's basketball. Beth graduated with a bachelor's degree in exercise science in 2006 followed by a master's degree in sport leadership from UK in 2008.





OPPONENT MEDIA RELATIONS INFORMATION

RICE

WBB Contact: Kenny Bybee Office Phone: (713) 348-8874 Email: kab10@rice.edu Web site: www.riceowls.com Twitter: @RiceWBasketball Head Coach: Tim Langley

ARIZONA STATE

WBB Contact: Steve Rodriguez Office Phone: (480) 254-2489 Email: steve.rodriguez@asu.edu Web site: www.thesundevils.com Twitter: @SunDevilWBB

Head Coach: Charli Turner Thorne

MOREHEAD STATE

WBB Contact: Eric Mathews Office Phone: (606) 783-2500

Email: exmathews@moreheadstate.edu

Web site: www.msueagles.com Twitter: @MoreheadStWBB Head Coach: Greg Todd

COLORADO

WBB Contact: Ashley Braun
Office Phone: (03) 492-7525
Email: ashley.braun@colorado.edu
Web site: www.cubuffs.com
Twitter: @CUBuffsWBB
Head Coach: Linda Lappe

EASTERN MICHIGAN

WBB Contact: Greg Steiner Office Phone: (734) 487-0317 Email: gsteiner2@emich.edu Web site: www.emueagles.com

Twitter: @EMUWBB Head Coach: Tory Verdi

JACKSON STATE

WBB Contact: E. Jenae Jones Office Phone: (601) 979-5899 Email: wesley.peterson@jsums.edu Web site: www.jsutigers.com Twitter: @JStateTigers Head Coach: Surina Dixon

NORTHERN KENTUCKY

WBB Contact: Mike Anderson Office Phone: (859) 572-7659 Email: andersonm3@nku.edu Web site: www.nkunorse.com Twitter: @NKUNorse

Head Coach: Dawn Plitzuweit

LOUISVILLE

WBB Contact: Ira Green Office Phone: (502) 852-4857 Email: ira.green@louisville.edu Web site: www.uoflsports.com

Twitter: @uoflwbb Head Coach: Jeff Walz

MIDDLE TENNESSEE

WBB Contact: Tony Stinnett
Office Phone: (615) 898-5270
Email: stinnett@goblueraiders.com
Web site: www.goblueraiders.com

Twitter: @MT_WBB Head Coach: Rick Insell

DUKE

WBB Contact: Lindy Brown Office Phone: (919) 684-2614 Email: lbrown@duaa.duke.edu Web site: www.goduke.com Twitter: @Duke_WBB

Head Coach: Joanne P. McCallie

TENNESSEE STATE

WBB Contact: Zekeya Anderson Harrison Office Phone: (615) 963-1867 Email: zanderson01@tnstate.edu Web site: www.tsutigers.com Twitter: @TSULadyTigersBB

AUBURN

WBB Contact: Wes Todd Office Phone: (334) 844-9182 Email: wlt0006@auburn.edu Web site: www.auburntigers.com

Head Coach: Larry Joe Inman

Twitter: @AuburnWBB

Head Coach: Terri Williams-Flournoy

ALABAMA

WBB Contact: Jessica Paré Office Phone: (205) 348-6084 Email: jpare@ia.ua.edu Web site: www.RollTide.com Twitter: @AlabamaWBB Head Coach: Kristy Curry

GEORGIA

WBB Contact: Tray Littlefield Office Phone: (706) 542-1231 Email: trayl@sports.uga.edu Web site: www.georgiadogs.com

Twitter: @UGA_WBB Head Coach: Joni Taylor

SOUTH CAROLINA

WBB Contact: Diana Koval
Office Phone: (803) 777-5204
Email: dkoval@mailbox.sc.edu
Web site: www.gamecocksonline.com

Twitter: @GamecockWBB Head Coach: Dawn Staley

OLE MISS

WBB Contact: Jessica Poole Office Phone: (662) 915-7522 Email: jepoole1@olemiss.edu Web site: www.olemisssports.com

Twitter: @OleMissWBB Head Coach: Matt Insell

TENNESSEE

WBB Contact: Eric Trainer Office Phone: (865) 974-8173 Email: etrainer@utk.edu Web site: www.utsports.com Twitter: @LadyVol_Hoops Head Coach: Holly Warlick

VANDERBILT

WBB Contact: David Dawson
Office Phone: (615) 343-5823
Email: david.dawson@vanderbilt.edu
Web site: www.vucommodores.com

Twitter: @VandyWBB

Head Coach: Melanie Balcomb

FLORIDA

WBB Contact: Kathy Cafazzo
Office Phone: (352) 375-4683
Email: KathyC@gators.ufl.edu
Web site: www.gatorzone.com
Twitter: @GatorsWBK
Head Coach: Amanda Butler

LSU

WBB Contact: TBD Office Phone: (225) 578-1869

Email: TBD

Web site: www.LSUSports.net

Twitter: @LSUwbkb Head Coach: Nikki Caldwell

MISSISSIPPI STATE

WBB Contact: Brock Turnipseed Office Phone: (662) 325-7556

 $\textbf{Email:} \ bturnipseed@athletics.msstate.edu$

Web site: www.hailstate.com Twitter: @HailStateWBK Head Coach: Vic Schaefer

ARKANSAS

WBB Contact: Jeri Thorpe Office Phone: (479) 575-5037 Email: jthorpe@uark.edu

Web site: www.arkansasrazorbacks.com

Twitter: @RazorbackWBB Head Coach: Jimmy Dykes

MISSOURI

WBB Contact: Tyler Koonce Office Phone: (573) 882-0711 Email: davisshaw@missouri.edu Web site: www.mutigers.com Twitter: @MizzouWBB Head Coach: Robin Pingeton

TEXAS A&M

WBB Contact: David Waxman
Office Phone: (979) 862-5423
Email: dwaxman@athletics.tamu.edu
Web site: www.12thman.com

Twitter: @aggiewbb Head Coach: Gary Blair



2015-16 OPPONENTS

QUICK FACTS Location: Houston, Texas Enrollment: 6,621 Founded: 1891 Conference: Conference USC Nickname: Owls Colors: Blue and Gray Arena (Capacity): Tudor Fieldhouse (5,750) President: David W. Leebron Sr. Assoc. AD/SWA: Stacy Mosely

Head Coach:	Tina Langley
Record at Rice:	First season
Overall Record:	First season
Assistant Coaches:	Josh Hutchinson,
Angie N	elp, Sydeny Colson

OPPONENT TEAM INFO	
2014-15 Record:	9-21
Conference Record (Place):4-14 (1	2th)
Starters Returning/Lost:	3/2
Letterwinners Returning/Lost:	9/6
Postseason:	lone

ARIZONA STATE

QUICK FACTS
Location:Tempe, Ariz.
Enrollment:82,060
Founded:1885
Conference:Pac-12
Nickname: Sun Devils
Colors: Maroon and Gold
Arena (Capacity): Wells Fargo Arena
(10,734)
President:Dr. Michael Crow
Athletics Director:Ray Anderson
COACHING STAFF
Head Coach: Charlie Turner Thorne
Record at Arizona State: 354-213 (18 yrs)
Overall Record:394-243 (20 years)
Assistant Coaches: Meg Sanders,
Amanda Levens, Jackie Moore
OPPONENT TEAM INFO
2014-15 Record:29-6
Conference Record (Place): 15-3 (2nd)
Starters Returning/Lost: 4/1
Letterwinners Returning/Lost: 9/3

MOREHEAD STATE

QUICK FACTS
Location: Morehead, Ky.
Enrollment:10,951
Founded:1887
Conference: Ohio Valley Conference
Nickname:Eagles
Colors: Blue and Gold
Arena (Capacity): Ellis T. Johnson Arena
(6,500)
President: Dr. Wayne D. Andrews
Athletics Director: Brian Hutchinson
COACHING STAFF
Head Coach:Greg Todd
Record at Morehead State: 12-18 (1 year)
Overall Record:181-99
Assistant Coaches:Jim Brown,
Brittany Parker, Lazar Milinkovic
OPPONENT TEAM INFO

COLORADO

QUICK FACTS		
Location: Boulder, Colo.		
Enrollment:29,882		
Founded:1876		
Conference: Pac-12		
Nickname:Buffs		
Colors: Silver, Gold and Black		
Arena (Capacity): Coors Events Center		
(11,064)w		
President:Bruce Benson		
Athletics Director:Rick George		
COACHING STAFF		
Head Coach:Linda Lappe		
Record at Colorado:98-69 (5 years)		
Overall Record:148-105 (8 years)		
Assistant Coaches:Julian Assibey,		
Jamie Carey, Kelly Rae Finley		
OPPONENT TEAM INFO		

2014-15 Record:15-17
Conference Record (Place):6-12 (t9th)
Starters Returning/Lost: 2/3
Letterwinners Returning/Lost: 7/5
Postseason:None

EAST. MICHIGAN

QUICK FACTS
Location: Ypsilanti, Mich.
Enrollment:22,430
Founded:1849
Conference: Mid-American
Nickname: Eagles
Colors: Green and White
Arena (Capacity): Convocation Center
(8,754)
President: Kim Schatzel, Ph.D.
Athletics Director:Heather Lyke
COACHING STAFF
Head Coach:Tony Verdi
Record at EMU:50-49 (3 years)
Overall Record:53-56 (3+ years)
Assistant Coaches: Mike Groulx,
Candice Finley, Carly Thibault
OPPONENT TEAM INFO
2014-15 Record:24-13

Conference Record (Place):11-7 (t2nd)

Starters Returning/Lost: 5/0

Letterwinners Returning/Lost: 4/ 3

Postseason:WNIT Third Round

JACKSON STATE

Location: Jackson, Miss.

QUICK FACTS

Postseason:NCAA Sweet 16

Enrollment: 8,416
Founded:1877
Conference: Southwestern Athletic
Nickname: Tigers
Colors:Blue and White
Arena (Capacity):Lee E. Williams
Athletics and Assembly Center (8,000)
President: Dr. Carolyn W. Meyers
Athletics Director:Wheeler Brown
COACHING STAFF
COACHING STAFF Head Coach:Surina R. Dixon
Head Coach: Surina R. Dixon
Head Coach:
Head Coach: Surina R. Dixon Record at Jackson State:41-48 (3 years) Overall Record:82-162 (8 years)
Head Coach: Surina R. Dixon Record at Jackson State:41-48 (3 years) Overall Record:82-162 (8 years) Assistant Coaches:Terrence L. Johnson,
Head Coach: Surina R. Dixon Record at Jackson State:41-48 (3 years) Overall Record:82-162 (8 years) Assistant Coaches:Terrence L. Johnson,
Head Coach:
Head Coach:

Starters Returning/Lost: 1/4

Letterwinners Returning/Lost: 6/9

Postseason:None

NORTHERN KENTUCKY

QUICK FACTS
Location:Highlands Heights, Ky.
Enrollment: 15,650
Founded: 1968
Conference: Atlantic Sun
Nickname:Norse
Colors:Black, Gold and White
Arena (Capacity): . The Bank of KY Center
(9,400)
President: Geoff Mearns
Athletics Director: Ken Bothof
COACHING STAFF
Head Coach: Dawn Plitzuweit
Record at NKU: 34-27 (2 years)
Overall Record:151-66 (7 years)
Assistant Coaches: Lynn Plett,
Karmen Graham, Russ Rose
OPPONENT TEAM INFO
2014-15 Record: 19-14
Conference Record:8-6
Postseason: WBI First Round

LOUISVILLE

QUICK FACTS
Location: Louisville, Ky.
Enrollment:22,000
Founded:1798
Conference: ACC
Nickname:Cardinals
Colors: Red and Black
Arena (Capacity):KFC Yum! Center
(22,000)
President:Dr. James Ramsey
Athletics Director: Tom Jurich
COACHING STAFF
Head Coach: Jeff Walz
Record at Louisville:208-77 (8 years)
Overall Record:208-77 (8 years)
Assistant Coaches:Stephanie Norman,
Assistant Coaches:Stephanie Norman, Samantha Williams, Sam Purcell
'
'
Samantha Williams, Sam Purcell
OPPONENT TEAM INFO
Samantha Williams, Sam Purcell OPPONENT TEAM INFO 2014-15 Record:27-7
OPPONENT TEAM INFO 2014-15 Record: 27-7 Conference Record: 12-4





2015-16 OPPONENTS

MIDDLE TENNESSEE

QUICK FACTS	
Location: Murfreesboro, Tenr	n.
Enrollment:25,39	4
Founded:191	.1
Conference:Sun Be	lt
Nickname:Blue Raider	۲S
Colors: Royal Blue and Whit	e
Arena (Capacity): Murphy Center	er
(11,520))
President: Dr. Terry Whitesid	e
Athletics Director: Chris Massar	0

COACHING STAFF

Head Coach:	Rick Insell
Record at MTSU:	252-77 (10 years)
Overall Record:	252-77 (10 years)
Assistant Coaches:	Kim Brewton
Tom	Hodges, Shalon Pillow

OPPONENT TEAM INFO

2014-15 Record:	24-10
Conference Record: .	14-4
Postseason:	WNIT Quarterfinals

DUKE

QUICK FACTS
Location:Durham, N.C.
Enrollment: 6,471
Founded: 1838
Conference:ACC
Nickname:Blue Devils
Colors:Duke Blue and White
Arena (Capacity):Cameron Indoor
Stadium (9,314)
President: Dr. Richard H. Brodhead
Athletics Director:Kevin White

COACHING STAFF

Head Coach:	Joanne P. McCallie
Record at Duke:	225-53 (8 years)
Overall Record:	541-201 (23 years)
Assistant Coaches:	Al Brown,
Hernando P	lanells, Rene Haynes

OPPONENT TEAM INFO

2014-15 Record:	23-11
Conference Record (Place):	. 11-5 (4th)
Starters Returning/Lost:	3/2
Letterwinners Returning/Lost:	8/3
Postseason:	None

TENNESSEE STATE

QUICK FACTS
Location: Nashville, Tenn.
Enrollment:9,165
Founded:1912
Conference: Ohio Valley
Nickname:Tigers
Colors:Reflex Blue and White
Arena (Capacity): .Gentry Center (10,600)
President:Dr. Glenda Glover
Athletics Director: Teresa L. Phillips

COACHING STAFF

Head Coach:	Larry Joe Inman
Record at Tennessee S	State:43-46 (3 yrs)
Overall Record:	523-363 (31 years)
Assistant Coaches:	Joe Bonham,
Chelsia Lymon	ı, Le'coe Willingham

OPPONENT TEAM INFO

2014-15 Record:18-13
Conference Record (Place):12-4 (3rd)
Starters Returning/Lost:2/3
Letterwinners Returning/Lost: 7/5
Postseason: NCAA First Round

AUBURN

QUICK FACTS
Location:Auburn, Ala
Enrollment:27,287
Founded:1856
Conference:SEC
Nickname: Tigers
Colors: Burnt Orange and Navy Blue
Arena (Capacity): Auburn Arena (9,121)
President:Dr. Jay Gogue
Athletics Director: Jay Jacobs

COACHING STAFF

Head Coach: Terri Williams-Flournoy
Record at Auburn:51-48 (3 years)
Overall Record:194-152 (11 years)
Assistant Coaches:Ty Evans
Adrian Walters and Sherill Baker

OPPONENT TEAM INFO

2014-15 Record:13-18
Conference Record (Place):3-13 (13th)
Starters Returning/Lost: 5/0
Letterwinners Returning/Lost: 9/3
Postseason: None

ALABAMA

QUICK FACTS	
Location:	Tuscaloosa, Ala.
Enrollment:	36,155
Founded:	1831
Conference:	SEC
Nickname:	Crimson Tide
Colors:	Crimson and White
Arena (Capacity):	Foster Auditorium
	(3,800)
President:	Dr. Stuart Bell
Athletics Director:	Bill Battle

COACHING STAFF

Head Coach:	Kristy Curry
Record at Alabama:	27-35 (2 years)
Overall Record:	336-184 (16 years)
Assistant Coaches:	Kelly Curry,
	Shereka Wright

OPPONENT TEAM INFO

2014-15 Record: 13-19
Conference Record (Place): 2-14 (14th)
Starters Returning/Lost: 4/1
Letterwinners Returning/Lost:9/3
Postseason:None

GEORGIA

QUICK FACTS
Location: Athens, Ga.
Enrollment:35,197
Founded:1785
Conference:SEC
Nickname: Bulldogs
Colors: Red and Black
Arena (Capacity): Stegeman Coliseum
(10,523)
President: Dr. Jere W. Morehead
Athletics Director: Greg McGarity

COACHING STAFF

Head Coach:	Joni Taylor
Record at Georgia:	First season
Overall Record:	First season
Assistant Coaches:	Karen Lange,
Robert M	osley, Chelsea Newton

OPPONENT TEAM INFO

201	.4-15 Record:	.19-12
Con	nference Record (Place):6-10	(10th)
Star	rters Returning/Lost:	4/1
Lett	terwinners Returning/Lost:	10/5
Pos	tseason:	. None

SOUTH CAROLINA

COACHING STAFF

Head Coach:Dawn Stale
Record at South Carolina:155-74 (7 yrs
Overall Record:327-154 (15 years
Assistant Coaches:Lisa Boyer
Nikki McCray-Penson, Fred Chmie

OPPONENT TEAM INFO

2014-15 Record:34-3
Conference Record (Place): 15-1 (T1st)
Starters Returning/Lost: 3/2
Letterwinners Returning/Lost: 11/3
Postseason:NCAA Final Four

OLE MISS

QUIC	K FACTS	
Locati	ion:	Oxford, Miss.
Enroll	ment:	22,286
Found	ded:	1848
Confe	rence:	SEC
Nickn	ame:	Rebels
Color	s: Cardinal	Red and Navy Blue
Arena	(Capacity):	C.M. Smith Tad
		Coliseum (8,867)
Chan	ellor:	Dr. Morris Stocks
Athle	tics Director:	Ross Bjork

COACHING STAFF

Head Coach:	Matt Insell
Record at Ole Miss:	31-34 (2 years)
Overall Record:	31-34 (2 years)
Assistant Coaches:	Alex Simmons,
Brittany Hude	on Todd Schaefer

OPPONENT TEAM INFO

2014-15 Record:19-14
Conference Record (Place): 7-9 (T7th
Starters Returning/Lost:2/3
Letterwinners Returning/Lost: 7/5
Postseason: WNIT Third Round



2015-16 OPPONENTS

TENNESSEE

QUICK FACTS	
Location:	Knoxville, Tenn.
Enrollment:	27,410
Founded:	1794
Conference:	SEC
Nickname:	Lady Volunteers
Colors:	Orange and White
Arena (Capacity): Tho	mpson-Boling Arena
	(21,678)
President:	Dr. Joe DiPietro
Athletics Director:	Dave Hart

COACHING STAFF

Head Coach:	Holly Warlick
Record at Tennessee:	86-20 (3 years)
Overall Record:	86-20 (3 years)
Assistant Coaches: .Ky	ra Elzy, Jolette Law,
	Dean Lockwood

OPPONENT TEAM INFO

2014-13 Necoru50-
Conference Record (Place): 15-1 (T1s
Starters Returning/Lost:3/
Letterwinners Returning/Lost: 9/
Postseason:NCAA Elite Eigh

VANDERBILT

QUICK FACTS
Location: Nashville, Tenn.
Enrollment:6,738
Founded:1873
Conference:SEC
Nickname:Commodores
Colors: Black & Gold
Arena (Capacity): Memorial Gymnasium
(14,316)
Chancellor:Nicholas S. Zeppos
Athletics Director: David Williams II
COACHING STAFF
Head Coach:Melanie Balcomb
Record at Vanderbilt: .292-135 (13 years)
Overall Record:455-239 (22 years)
Assistant Coaches: Ashley Earley,

OPPONENT TEAM INFO

2014-15 Record:15-16
Conference Record (Place):5-11 (T11th)
Starters Returning/Lost: 3/2
Letterwinners Returning/Lost: 8/4
Postseason: None

.....Kim Rosamond, Wendale Farrow

FLORIDA

QUICK FACTS
Location:Gainesville, Fla.
Enrollment:49,785
Founded:1853
Conference:SEC
Nickname:Gators
Colors: Orange and Blue
Arena (Capacity):Stephen C. O'Connell
Center (11,373)
President:Dr. W. Kent Fuchs
Athletics Director: Jeremy N. Foley

COACHING STAFF

Head Coach:	Amanda Butler
Record at Florida:	153-112 (8 years)
Overall Record:	193-134 (10 years)
Assistant Coaches:	Bill Ferrara,
Shimmy Gray	-Miller, Murriel Page

OPPONENT TEAM INFO

2014-15 Record:13-17
Conference Record (Place):5-11 (T11th)
Starters Returning/Lost: 4/1
Letterwinners Returning/Lost: 9/3
Postseason:None

LSU

QUICK FACTS
Location: Baton Rouge, La.
Enrollment: 29,549
Founded: 1860
Conference: SEC
Nickname:Tigers
Colors: Purple and Gold
Arena (Capacity):Pete Maravich
Assembly Center (13,215)
President:Dr. F. King Alexander
Athletics Director: Joe Alleva

COACHING STAFF

Head Coach:	Nikki Caldwell
Record at LSU:	83-50 (5 years)
Overall Record:	155-82 (8 years)
Assistant Coaches:	Tasha Butts,
Tony Perotti, Charler	ne Thomas-Swinson

OPPONENT TEAM INFO

2014-15 Record:17-	-1
Conference Record:10	0-
Postseason:NCAA First Rou	ır

MISSISSIPPI STATE

QUICK FACTS

Location:	Starkville, Miss.
Enrollment:	20,873
Founded:	1878
Conference:	SEC
Nickname:	Bulldogs
Colors:	Maroon and White
Arena (Capacity):	Humphrey Coliseum
	(10,500)
President:	Dr. Mark Keenum
Athletics Director:	Scott Stricklin

COACHING STAFF

OPPONENT TEAM INFO

2014-15 Record:27-7
Conference Record (Place):11-5 (3rd)
Starters Returning/Lost: 4/2
Letterwinners Returning/Lost: 10/4
Postseason: NCAA Second Round

ARKANSAS

QUICK FACTS
Location: Fayetteville, Ark.
Enrollment: 26,754
Founded: 1871
Conference: SEC
Nickname: Razorbacks
Colors: Cardinal and White
Arena (Capacity):Bud Walton Arena
(19,200)
President: Dr. Donald R. Bobbitt
Athletics Director:Jeff Long

COACHING STAFF

OPPONENT TEAM INFO

2014-15 Record: 18-14
Conference Record (Place): 6-10 (T9th)
Starters Returning/Lost:3/2
Letterwinners Returning/Lost:4/6
Postseason:NCAA Second Round

MISSOURI

QUICK FACTS
Location:Columbia, Mo.
Enrollment: 34,748
Founded: 1839
Conference: SEC
Nickname:Tigers
Colors:Old Gold and Black
Arena (Capacity): .Mizzou Arena (15,061)
President: Dr. Timothy M. Wolfe
Athletics Director: Mack Rhoades

COACHING STAFF

Head Coach:	Robin Pingeton
Record at Missouri:	79-79 (5 years)
Overall Record:	. 405-232 (20 years)
Assistant Coaches:	Jenny Putnam,
Michael Port	er, RaeShara Brown

OPPONENT TEAM INFO

2014-15 Record:19-14
Conference Record:7-9
Starters Returning/Lost4/1
Letterwinners Returning/Lost11/2
Postseason: WNIT Third Round

TEXAS A&M

QUICK FACTS

Location:	. College Station, Texas
Enrollment:	64,000
Founded:	1872
Conference:	SEC
Nickname:	Aggies
Colors:	Maroon and White
Arena (Capacity): .	Reed Arena (12,989)
President:	Michael K. Young
Athletics Director:	Eric Hyman

COACHING STAFF

Head Coach:Gary Blair
Record at Texas A&M: 287-119 (12 years)
Overall Record: 695-282 (30 years)
Assistant Coaches: Belly Bond-White,
Bob Starkey, Amy Wright

OPPONENT TEAM INFO

2014-15 Record:23-1
Conference Record (Place): 10-6 (T4th
Starters Returning/Lost:4/
Letterwinners Returning/Lost:8/4
Postseason:NCAA First Roun



HONESTY



HARD WORK

DISCIPLINE




COACHABILITY

ACCOUNTABILITY



KENTICKY

RESILIENCE



2015-16 UNIVERSITY OF KENTUCKY WOMEN'S BASKETBALL SCHEDULE

NOVEMBER				
8 (Sun)	Union University (EXH)	SEC Network+	LEXINGTON	5 p.m.
13 (Fri)	RICE	SEC Network+	LEXINGTON	7 p.m.
15 (Sun)	at Arizona State	PAC-12 Network	Tempe, Ariz. 5:	30 p.m.
18 (Wed)	MOREHEAD STATE	SEC Network+	LEXINGTON	7 p.m.
22 (Sun)	COLORADO	SEC Network+	LEXINGTON	2 p.m.
25 (Wed)	EASTERN MICHIGAN	SEC Network+	LEXINGTON	Noon
29 (Sun)	JACKSON STATE	SEC Network+	LEXINGTON	2 p.m.
DECEMBER				
2 (Wed)	at Northern Kentucky		Highland Heights, Ky.	7 p.m.
10 (Thurs)	LOUISVILLE	SEC Network	LEXINGTON (Rupp Arena)	7 p.m.
13 (Sun)	at Middle Tennessee	323.1131.1131.11	Murfreesboro, Tenn.	3 p.m.
20 (Sun)	DUKE	SEC Network	LEXINGTON (Rupp Arena)	7 p.m.
28 (Mon)	TENNESSEE STATE	SEC Network	LEXINGTON	7 p.m.
JANUARY				
3 (Sun)	at Auburn	SEC Network+	Auburn, Ala.	2 n m
7 (Thurs)	ALABAMA	SEC Network#	LEXINGTON	3 p.m. 7 p.m.
10 (Sun)	at Georgia	SEC Network+	Athens, Ga.	2 p.m.
14 (Thurs)	SOUTH CAROLINA	SEC Network	LEXINGTON	2 μ.m. 7 μ.m.
17 (Sun)	AUBURN	SEC Network	LEXINGTON	1 p.m.
21 (Thurs)	at Ole Miss	SEC Network	Oxford, Miss.	9 p.m.
25 (Mon)	TENNESSEE	ESPN2	LEXINGTON	7 p.m.
28 (Thurs)	VANDERBILT	SEC Network+	LEXINGTON	7 p.m.
31 (Sun)	at Florida	SEC Network	Gainesville, Fla.	1 p.m.
FEBRUARY				_
4 (Thurs)	at South Carolina	SEC Network	Columbia, S.C.	7 p.m.
7 (Sun)	LSU	SEC Network	LEXINGTON	Noon
14 (Sun)	at Vanderbilt	SEC Network	Nashville, Tenn.	4 p.m.
18 (Thurs)	at Mississippi State	SEC Network	Starkville, Miss.	7 p.m.
21 (Sun)	ARKANSAS	SEC Network	LEXINGTON	3 p.m.
25 (Thurs)	MISSOURI	SEC Network#	LEXINGTON	7 p.m.
28 (Sun)	at Texas A&M	ESPN/2/ESPNU	College Station, Texas	TBA
MARCH				
2-6	SEC Tournament (N1)		Jacksonville, Fla.	TBA
18-21	NCAA First & Second Rounds (N2)		Top 16 seeds sites	TBA
25-28	NCAA Regionals (N3)		Predetermined sites	TBA
APRIL				
3 & 5	NCAA Final Four (N4)		Indianapolis	TBA

All game times are EASTERN STANDARD TIME and subject to change.
All home games will be played in Memorial Coliseum except for Dec. 10 vs. Louisville and Dec. 20 vs. Duke



^{# -} SEC Network Whip Around Coverage highlighting all seven SEC games; game will be available on SEC Network+ in its entirety

N1 – SEC Tournament – Jacksonville, Fla. (Veterans Memorial Arena)
N2 – NCAA First & Second Rounds – TBA
N3 – NCAA Regionals – Bridgeport, Conn. (Webster Bank Arena); Dallas (American Airlines Center); Lexington, Ky. (Rupp Arena);
Sioux Falls, S.D. (Denny Sanford Premier Center)
N4 – NCAA Final Four – Indianapolis (Bankers Life Fieldhouse)